

OUR STATE. OUR TEAM. OUR ICE.





## **STEVE RUANE**

1954-2019

The State of Hockey lost an enigmatic legend with the passing of Steve Ruane on May 22, 2019.

Despite his many nicknames and aliases, Steve was well known by employees throughout the Minnesota Wild organization.

One of the Wild's longest tenured employees, Ruane spent 19 years with the company serving in a variety of roles in the security department. Whether it was a Wild game or a concert, Steve could always be found inside Xcel Energy Center, doing his best to get things done.

"Stevie was a loyal, caring and dependable employee," said Minnesota Wild Owner Craig Leipold. "He did everything for us, but sharpen the skates."

Steve worked in a variety of roles at a number of Twin Cities professional sports facilities including Met Stadium, Met Center and The Saint Paul Civic Center before joining the Wild and Xcel Energy Center full-time. While with the Wild, he worked closely with Bob Naegele, Jr. and Craig Leipold, and developed a strong relationship to both.

Steve made a lasting impression on numerous local and national celebrities during his career including Hubert Humphrey, Stevie Nicks, Former President Bill Clinton, Wayne Gretzky and Mike Modano.

A native of Bloomington, he graduated from Kennedy High School in 1972 and worked in accounting until joining the Wild in 2000.

 $\label{lem:conditional} \textbf{Ruane is survived by his son, Jonathan, mother, Marlee and brother, Randy.}$ 



# CONTENTS

# CONTENTS



# 2019-2020 MINNESOTA WILD TEAM GUIDE OFFICIAL PUBLICATION OF THE MINNESOTA WILD

VICE PRESIDENT, BRAND, BROADCAST & PRODUCTION JOHN MAHER

DICAST & PRODUCTION

OHN MAHER

AGRING FRITTER

DISTRIBUTED

DISTRIBUT

MANAGING EDITOR AARON SICKMAN

CONTENT DESIGN MEGAN KOGUT **PHOTOGRAPHY**BRUCE KLUCKHOHN, ANDY KING, GETTY IMAGES

SPECIAL THANKS

COPYRIGHT © 2019 MINNESOTA WILD

The information contained in this publication was compiled by the Minnesota Wild and is provided as a courtesy to our fans and the media, and may be used for personal and editorial purposes only. Any commercial use of this information is prohibited without the prior written consent of the Minnesota Wild Hockey Club.

All NHL and team insignias depicted in this publication are the property of NHL Enterprises, Inc. and the respective teams and may not be reproduced for commercial purposes without the prior written consent of NHL Enterprises, Inc.

Staff Directory	4
Xcel Energy Center	8
Team Identity	9
Wild in the Community	10
Minnesota Wild Foundation	12
TEAM MANAGEMENT	
Craig Leipold	14
Executive Management	15
Bill Guerin/Tom Kurvers	21
Hockey Operations	22
Bruce Boudreau	28
Assistant Coaches	30
Equipment & Training Staff	32
Medical Team	34
THE PLAYERS	
Jonas Brodin	38
J.T. Brown	40
Ryan Donato	42
Devan Dubnyk	44
Matt Dumba	46
Joel Eriksson Ek	48
Kevin Fiala	50
Marcus Foligno	52
Jordan Greenway	54
Ryan Hartman	56
Brad Hunt	58
Mikko Koivu	60
Luke Kunin	62
Zach Parise	64

Greg Pateryn	66
Victor Rask	68
Nick Seeler	70
Jared Spurgeon	72
Eric Staal	74
Alex Stalock	76
Ryan Suter	
Mats Zuccarello	80
Jason Zucker	82
In The System	84
Future Wild	97
How the Wild Was Built	103
lowa Wild	104
Allen Americans	
TEAM LICTORY	
ICAM NIGIONY	
TEAM HISTORY 2018-19 Season Notes	
	108
2018-19 Season Notes	108
2018-19 Season Notes	108 109 110
2018-19 Season Notes	108 109 110
2018-19 Season Notes         2018-19 Game-By-Game         2018-19 Stat Breakdown         2018-19 Final Stats	
2018-19 Season Notes         2018-19 Game-By-Game         2018-19 Stat Breakdown         2018-19 Final Stats         2018-19 Home/Road Splits	
2018-19 Season Notes         2018-19 Game-By-Game         2018-19 Stat Breakdown         2018-19 Final Stats         2018-19 Home/Road Splits         2018-19 Season Highs & Lows	
2018-19 Season Notes         2018-19 Game-By-Game         2018-19 Stat Breakdown         2018-19 Final Stats         2018-19 Home/Road Splits         2018-19 Season Highs & Lows         2018-19 Injury Report	
2018-19 Season Notes	

2012-13 Minnesota Wild	.130
2011-12 Minnesota Wild	.132
2010-11 Minnesota Wild	.134
2009-10 Minnesota Wild	.136
2008-09 Minnesota Wild	.138
2007-08 Minnesota Wild	
2006-07 Minnesota Wild	.142
2005-06 Minnesota Wild	.144
2003-04 Minnesota Wild	.146
2002-03 Minnesota Wild	
2001-02 Minnesota Wild	
2000-01 Minnesota Wild	
Draft History	
All-Time Awards and Accolades	
All-Time Streaks	
All-Time Sweater Numbers	
AII-Time Roster	
AII-Time Roster By Country	.166
RECORDS	
Record Book	.168
Year-By-Year Results	179
Team Records	.180
All-Time Leaders	
Single-Season Leaders	.184
All-Time Overtime Results	
All-Time Shootout Results	189
All-Time Shutouts	.192
Individual Milestones	.194
All-Time Hat Tricks/Penalty Shots	
All-Time Leaders vs. Wild	
THE PLAYOFFS	
2018 Playoffs	.198
2017 Playoffs	
2016 Playoffs	
2015 Playoffs	
2014 Playoffs	
2013 Playoffs	
2008 Playoffs	
2007 Playoffs	
2003 Playoffs	
Playoff Record Book	
All-Time Playoff Scoring & Goaltending	
All-Time Playoff Leaders	
Playoff Firsts	
1 ayon 1 noto	

THE NHL	
NHL Directory	23
All-Time Record vs. Opponents	
Anaheim Ducks	23
Arizona Coyotes	23
Boston Bruins	23
Buffalo Sabres	23
Calgary Flames	238
Carolina Hurricanes	23
Chicago Blackhawks	240
Colorado Avalanche	24
Columbus Blue Jackets	24
Dallas Stars	243
Detroit Red Wings	24
Edmonton Oilers	24
Florida Panthers	240
Los Angeles Kings	24
Montreal Canadiens	248
Nashville Predators	
New Jersey Devils	
New York Islanders	25
New York Rangers	25
Ottawa Senators	25
Philadelphia Flyers	
Pittsburgh Penguins	25
San Jose Sharks	
St. Louis Blues	
Tampa Bay Lightning	25
Toronto Maple Leafs	
Vancouver Canucks	
Vegas Golden Knights	26
Washington Capitals	
Winnipeg Jets	
NHL Critical Dates	
NHL Officals	26
TEAM MEDIA	
Media Policies and Procedures	268
Media Relations Team	
Television Information	
Television Announcers	
Radio Information	
Wild Radio Network	
Radio Announcers	

2019-20 Schedule ......276



# STAFF DIRECTORY

# STAFF DIRECTORY



# MINNESOTA WILD HOCKEY CLUB 317 WASHINGTON STREET | SAINT PAUL, MN 55102 PHONE: (651) 602-6000 | FAX: (651) 222-1055 | TICKETS: (651) 222-WILD (9453) | WILD.COM

#### **Board Members:**

Craig Leipold (Owner/Governor), Kyle Leipold, Quinn Martin, Mark Pacchini

#### Limited Partners:

Robert Hubbard, Stanley E. Hubbard, Stanley S. Hubbard, Horace H Irvine III, Robert Marvin, Jr., Ford Nicholson, Todd Nicholson, Vance Opperman and Michael Reilly

### **EXECUTIVE MANAGEMENT**

Owner/Governor	Craig Leipold
General Manager	
President and Alternate Governor	Matt Majka
Chief Financial Officer and Executive Vice President	Jeff Pellegrom
Executive Advisor	Mike Modano
Executive Vice President, Business Development	Jamie Spencer
Senior Vice President, Corporate Partnerships and Retail Management	Carin Anderson
Senior Vice President, Marketing and Ticket Sales	Mitch Helgerson
Vice President, Brand, Broadcast and Production	John Maher
Vice President, Customer Service and Retention	Maria Troje
Vice President, Facility Administration/General Manager, RiverCentre	Jim Ibister
Vice President, General Counsel	Steve Weinreich
Vice President/General Manager, Xcel Energy Center	Jack Larson
President, Iowa Wild	Todd Frederickson
Executive Assistant	
Executive Assistant	
HOCKEY OPERATIONS	,
Assistant General Manager	
Senior Advisor to the General Manager	
Head Coach	Bruce Boudreau
Assistant Coach	Dean Evason
Assistant Coach	Bob Woods
Assistant Coach	Darby Hendrickson
Goaltending Coach	Bob Mason
Strength and Conditioning Coach M.Ed., C.S.C.S.	Sean Skahan
Video Coach	
Skating and Skills Coach	Andy Ness
Director of Player Development	Brad Bombardir
Assistant Director of Player Development	
Director of Team Operations and Player Relations	
Director Media Relations	
Director of Hockey Operations.	
Director of Hockey Analytics	
Video Scouting Coordinator	TJ Tindra
Hockey Operations Administrator	
Media Relations Specialist	Megan Kngut
Publicist	
Director of Pro Scouting	
Pro Scouts	
Director of European Scouting	
European Scouts	
Co-Directors of Amateur Scouting	
Amateur ScoutsPatrick Baum, David Chiarelli, Joe Cucci, Christopher Hamel, I	
Head Athletic Trainer	
Head Equipment Manager	Tony DaCosta
Assistant Athletic Trainer and Massage Therapist	
Assistant Athletic Trainer and Massage Therapist	
Assistant Equipment Managers	
Medical Director	
moulou Director	

Assert Action of the Control of the	
	Dr. Dan Peterson
	Dr. Joel Boyd, Dr. Brad Nelson
	Dr. David Hamlar Dr. Sonia Coelho Mosch
	Dr. Sonia Coenio Wosch
BRAND AND GAME PRODUCTION	
	Devillancia
	Paul Loomis 
	Jim Vanek
	Sean Zeller
	Hank Dolan
Senior Graphic Designer	Allison ThompsonDakota Perock
Digital Granhic Design Specialist	Hayes Schneider
	Chad Gilmour
	Brandon McCauley Robert Hathaway
	Jeremy Vallin
	Roger Godin
BROADCASTING	
Senior Manager Broadcasting and Production	
	Kevin Falness
Radio Play-By-Play	Bob Kurtz
	Tom Reid
	Anthony LaPanta
Tolovicion Analysts	Puon Cartar Mika Craanlay Lay Nanna Was Walz
-	Ryan Carter, Mike Greenlay, Lou Nanne, Wes Walz
COMMUNITY RELATIONS	
COMMUNITY RELATIONS  Director, Community Relations and Hockey Partnership:	sWayne Petersen
COMMUNITY RELATIONS  Director, Community Relations and Hockey Partnership Coordinators, Community Relations and Hockey Partner	
COMMUNITY RELATIONS  Director, Community Relations and Hockey Partnership: Coordinators, Community Relations and Hockey Partner Learn To Play Manager	
COMMUNITY RELATIONS  Director, Community Relations and Hockey Partnership: Coordinators, Community Relations and Hockey Partnet Learn To Play Manager	S
COMMUNITY RELATIONS  Director, Community Relations and Hockey Partnership: Coordinators, Community Relations and Hockey Partnet Learn To Play Manager	S
COMMUNITY RELATIONS  Director, Community Relations and Hockey Partnership: Coordinators, Community Relations and Hockey Partnet Learn To Play Manager	
COMMUNITY RELATIONS  Director, Community Relations and Hockey Partnership: Coordinators, Community Relations and Hockey Partnel Learn To Play Manager Community Relations and Hockey Partnerships Intern  CORPORATE PARTNERSHIPS & SUITE SALE  Director, Corporate Partnerships	S
COMMUNITY RELATIONS  Director, Community Relations and Hockey Partnership Coordinators, Community Relations and Hockey Partnerships Learn To Play Manager.  Community Relations and Hockey Partnerships Intern  CORPORATE PARTNERSHIPS & SUITE SALE  Director, Corporate Partnerships  Director, Corporate Partnership Activation	S
COMMUNITY RELATIONS  Director, Community Relations and Hockey Partnership: Coordinators, Community Relations and Hockey Partner Learn To Play Manager Community Relations and Hockey Partnerships Intern CORPORATE PARTNERSHIPS & SUITE SALE Director, Corporate Partnerships Director, Corporate Partnership Activation Senior Account Executive Account Executive Account Executive	S
COMMUNITY RELATIONS  Director, Community Relations and Hockey Partnership: Coordinators, Community Relations and Hockey Partner Learn To Play Manager	S
COMMUNITY RELATIONS  Director, Community Relations and Hockey Partnership. Coordinators, Community Relations and Hockey Partnet Learn To Play Manager Community Relations and Hockey Partnerships Intern  CORPORATE PARTNERSHIPS & SUITE SALE  Director, Corporate Partnerships Director, Corporate Partnership Activation Senior Account Executive Account Executive Account Executive Sr. Partnership Activation Coordinator Partnership Activation Coordinator	S
COMMUNITY RELATIONS  Director, Community Relations and Hockey Partnership Coordinators, Community Relations and Hockey Partnerships Learn To Play Manager.  Community Relations and Hockey Partnerships Intern  CORPORATE PARTNERSHIPS & SUITE SALE  Director, Corporate Partnerships  Director, Corporate Partnership Activation	S
COMMUNITY RELATIONS  Director, Community Relations and Hockey Partnership: Coordinators, Community Relations and Hockey Partnership: Learn To Play Manager Community Relations and Hockey Partnerships Intern CORPORATE PARTNERSHIPS & SUITE SALE Director, Corporate Partnerships. Director, Corporate Partnership Activation Senior Account Executive Account Executive Sr. Partnership Activation Coordinator Partnership Activation Coordinator Partnership Fulfillment Coordinator Senior Manager, Premium Sales	S
COMMUNITY RELATIONS  Director, Community Relations and Hockey Partnership: Coordinators, Community Relations and Hockey Partnetern To Play Manager Community Relations and Hockey Partnerships Intern  CORPORATE PARTNERSHIPS & SUITE SALE  Director, Corporate Partnerships Director, Corporate Partnership Activation Senior Account Executive Account Executive Account Executive Sr. Partnership Activation Coordinator Partnership Activation Coordinator Partnership Fulfillment Coordinator Senior Manager, Premium Sales Suite Sales Account Executive	Silips Wayne Petersen Schips Kalli Funk, Georgia Heller Keith Ballard Tali Ziegler  S  Bryan Bellows Ed Souter Dan Caldwell Trent Michaels Trevor Wallace Tim Groth Erika Lone, Katie Amys Rich Sanislo Mark Fasching Stefan Driedger
COMMUNITY RELATIONS  Director, Community Relations and Hockey Partnership Coordinators, Community Relations and Hockey Partnership Learn To Play Manager. Community Relations and Hockey Partnerships Intern.  CORPORATE PARTNERSHIPS & SUITE SALE  Director, Corporate Partnerships.  Director, Corporate Partnership Activation.  Senior Account Executive.  Account Executive.  Account Executive.  Sr. Partnership Activation Coordinator.  Partnership Activation Coordinator.  Partnership Fulfillment Coordinator.  Senior Manager, Premium Sales.  Suite Sales Account Executive.  DIGITAL AND SOCIAL MEDIA	S. Wayne Petersen Ships Kalli Funk, Georgia Heller Keith Ballard Tali Ziegler  S  Bryan Bellows Ed Souter Dan Caldwell Trent Michaels Trevor Wallace Jim Groth Erika Lone, Katie Amys Rich Sanislo Mark Fasching
COMMUNITY RELATIONS  Director, Community Relations and Hockey Partnership: Coordinators, Community Relations and Hockey Partner Learn To Play Manager Community Relations and Hockey Partnerships Intern CORPORATE PARTNERSHIPS & SUITE SALE Director, Corporate Partnerships Director, Corporate Partnership Activation. Senior Account Executive Account Executive Account Executive Sr. Partnership Activation Coordinator Partnership Activation Coordinator Partnership Fulfillment Coordinator Senior Manager, Premium Sales. Suite Sales Account Executive  DIGITAL AND SOCIAL MEDIA  Media/Content Advisor Digital Content Coordinator Digital Content Coordinator	S
COMMUNITY RELATIONS  Director, Community Relations and Hockey Partnership: Coordinators, Community Relations and Hockey Partner Learn To Play Manager Community Relations and Hockey Partnerships Intern CORPORATE PARTNERSHIPS & SUITE SALE Director, Corporate Partnerships Director, Corporate Partnership Activation. Senior Account Executive Account Executive Account Executive Sr. Partnership Activation Coordinator Partnership Activation Coordinator Partnership Fulfillment Coordinator Senior Manager, Premium Sales. Suite Sales Account Executive  DIGITAL AND SOCIAL MEDIA  Media/Content Advisor Digital Content Coordinator Digital Content Coordinator	S. Wayne Petersen Ships Kalli Funk, Georgia Heller Keith Ballard Tali Ziegler  S  Bryan Bellows Ed Souter Dan Caldwell Trent Michaels Trevor Wallace Tim Groth Erika Lone, Katie Amys Rich Sanislo Mark Fasching Stefan Driedger
COMMUNITY RELATIONS  Director, Community Relations and Hockey Partnership: Coordinators, Community Relations and Hockey Partner Learn To Play Manager Community Relations and Hockey Partnerships Intern CORPORATE PARTNERSHIPS & SUITE SALE Director, Corporate Partnerships Director, Corporate Partnership Activation. Senior Account Executive Account Executive Account Executive Sr. Partnership Activation Coordinator Partnership Activation Coordinator Partnership Fulfillment Coordinator Senior Manager, Premium Sales. Suite Sales Account Executive  DIGITAL AND SOCIAL MEDIA  Media/Content Advisor Digital Content Coordinator Digital Content Coordinator	S
Director, Community Relations and Hockey Partnership: Coordinators, Community Relations and Hockey Partnership: Coordinators, Community Relations and Hockey Partnerships. Learn To Play Manager Community Relations and Hockey Partnerships Intern  CORPORATE PARTNERSHIPS & SUITE SALE Director, Corporate Partnerships Director, Corporate Partnership Activation Senior Account Executive Account Executive Account Executive Sr. Partnership Activation Coordinator Partnership Activation Coordinator Partnership Fulfillment Coordinator Senior Manager, Premium Sales. Suite Sales Account Executive  DIGITAL AND SOCIAL MEDIA  Media/Content Advisor Digital Content Coordinator Digital and Social Media Intern  FAN RELATIONS  Director, Customer Service and Retention	S
COMMUNITY RELATIONS  Director, Community Relations and Hockey Partnership: Coordinators, Community Relations and Hockey Partnership: Learn To Play Manager	S
COMMUNITY RELATIONS  Director, Community Relations and Hockey Partnership Coordinators, Community Relations and Hockey Partnership Coordinators, Community Relations and Hockey Partnerships Learn To Play Manager  Community Relations and Hockey Partnerships Intern  CORPORATE PARTNERSHIPS & SUITE SALE  Director, Corporate Partnerships  Director, Corporate Partnership Activation  Senior Account Executive  Account Executive  Account Executive  Sr. Partnership Activation Coordinator  Partnership Activation Coordinator  Partnership Activation Coordinator  Senior Manager, Premium Sales  Suite Sales Account Executive  DIGITAL AND SOCIAL MEDIA  Media/Content Advisor  Digital Content Coordinator  Digital and Social Media Intern  FAN RELATIONS  Director, Customer Service and Retention  Senior Account Executive, Fan Relations  Event Administrator	Ships Kalli Funk, Georgia Heller Keith Ballard Tali Ziegler  S  Bryan Bellows Ed Souter Dan Caldwell Trent Michaels Trevor Wallace Tim Groth Erika Lone, Katie Amys Rich Sanislo Mark Fasching Stefan Driedger  Ryan Carter Dan Myers Tyler Savitsky  Erica McKenzie  Caitlin Anderson, Tyler Johnson Tawnya Vidnovic
COMMUNITY RELATIONS  Director, Community Relations and Hockey Partnership: Coordinators, Community Relations and Hockey Partnership: Learn To Play Manager Community Relations and Hockey Partnerships Intern  CORPORATE PARTNERSHIPS & SUITE SALE  Director, Corporate Partnerships Director, Corporate Partnership Activation Senior Account Executive Account Executive  Account Executive Sr. Partnership Activation Coordinator Partnership Activation Coordinator Partnership Fulfillment Coordinator Senior Manager, Premium Sales Suite Sales Account Executive  DIGITAL AND SOCIAL MEDIA  Media/Content Advisor Digital Content Coordinator Digital and Social Media Intern  FAN RELATIONS  Director, Customer Service and Retention Senior Account Executive, Fan Relations Event Administrator Account Executive, Fan Relations	S
Director, Community Relations and Hockey Partnership: Coordinators, Community Relations and Hockey Partnership: Coordinators, Community Relations and Hockey Partnerships Learn To Play Manager Community Relations and Hockey Partnerships Intern.  CORPORATE PARTNERSHIPS & SUITE SALE Director, Corporate Partnerships Director, Corporate Partnership Activation Senior Account Executive Account Executive Account Executive Account Executive Sr. Partnership Activation Coordinator Partnership Activation Coordinator Partnership Fulfillment Coordinator Senior Manager, Premium Sales Suite Sales Account Executive  DIGITAL AND SOCIAL MEDIA  Media/Content Advisor Digital Content Coordinator Digital and Social Media Intern  FAN RELATIONS  Director, Customer Service and Retention Senior Account Executive, Fan Relations Event Administrator Account Executives, Fan Relations Senior Premium Service Executive, Fan Relations	Ships Kalli Funk, Georgia Heller Keith Ballard Tali Ziegler  S  Bryan Bellows Ed Souter Dan Caldwell Trent Michaels Trevor Wallace Tim Groth Erika Lone, Katie Amys Rich Sanislo Mark Fasching Stefan Driedger  Ryan Carter Dan Myers Tyler Savitsky  Erica McKenzie  Caitlin Anderson, Tyler Johnson Tawnya Vidnovic



# STAFF DIRECTORY

# STAFF DIRECTORY



## PREMIUM SERVICE EXECUTIVE, FAN RELATIONS

Fan Relations Intern	Allison Kremer
Loyalty Program Intern	Emma Dufault
Loyalty Program Manager	Logan Haen

### FINANCE & ACCOUNTING

Controller	Trevor Shannon
Accounting Manager	Ryan Stevens
Senior Accountant	Jon Ball
Payroll Administrator	Jenny Fleigle
Payroll Accountant & Wild Foundation Accounting Manager	Brenda Reeves
Accounts Payable Administrator	Sandra Willson
Accounts Receivable Administrator	Emily Pink
Accounting Associate	Ellie Ťhang

## HUMAN RESOURCES

Director, Human Resources and Organizational Development	Monica Laurent
Human Resources Generalist	Cynthia Dappert
Human Resources Representative	Stephanie Kohn

### INFORMATION TECHNOLOGY

Senior IT Manager	Mike Vevea
IT Generalist Rick Jacobson,	Jim Malone

## LEGAL

Manager of	Legal Affairs	Joshua Siski	n
------------	---------------	--------------	---

### MINNESOTA WILD FOUNDATION

Executive Director	l Schuldt
Development Assistant	ica Blum

### MARKETING

Director of Marketing	Sarah Leeth
Senior Marketing Manager	
Senior Business Analyst	
Senior Business Analyst	
Business Intelligence Systems Analyst	
Email Marketing Specialist	

## **RETAIL OPERATIONS**

Senior Manager, Retail Operations	Scott Sarkis
Senior Buyer	
Manager, Retail Warehouse	Mitch Krueger
Store Manager, Xcel Energy Center Hockey Lodge	Emily Casey Hare
Store Manager, Southdale Hockey Lodge	
Website Store Manager	Ryan Geris
Retail Sales Leads	Missy Krohn, Shelby Rasmussen
Retail Warehouse Lead	Bob Wallum

## TICKET OPERATIONS

Director, Ticket Operations & Business Analytics	
Senior Manager, Ticket Sales	
Ticket Operations, Business Analyst	
Senior Account Executive, New Business Development	
Senior Account Executive, New Business Development	
Account Executives, New Business Development	
Inside Sales Representatives	

## **SAINT PAUL ARENA COMPANY**

	Mark Stoffel
	Bill Huepenbecker
	Matt Fujinaka
Director, Event Development	Bryan Miller
Director, Sales, Booking & Office Administration	Susan Hubbard
	retingKate Setley
Director, Guest Experience	Rachael Johnson
	Kristina Meier
	Keri Johnson
Senior Manager, Digital, Public & Media Relation	ns XEC, RC & RWAJora Bart
Senior Sales Manager, RiverCentre	Gabe Clendenen
Senior Box Office Manager, Operations	Micki Tschida
Senior Manager, Suite Service & Premium Opera	tionsBree Oslin
Senior Manager, Guest Experience	Tracy Peters
Manager, Guest Experience	
Marketing Media Specialist	Nellie Gosh
Administrative Assistant Xcel Energy Center	Shannon Belflower
	e
Administrative Assistant, Saint Faur Rivercentit Administrator Spacial Projects	Sharon Roberts
Manager Guest Experience	Tera Welch, Spencer Larson
	EC, RC & RWA
Coordinator, Suite Service & Freiiliuiii Operationi	sAly Limberis
Coordinator, Group Sales	
	Zach Foster
	Pat Lealos
	Kalen Graf, Jon Koehler, Paige Lucking, Kristine Miners, Tina Misenor, Brandon Tucker
	Emmie Faure, Megan Greenlee
Senior Manager, Ice Operations and Event Mana	gerTravis Larson
	Melissa Alicea
	Judy Bartolett, Jon Johansen
	Joe Scanlon
Senior Operations Managers	Scott Eichstadt, Luke Krueger
Assistant Operations Managers	Stephanie Garza, Alonzo Romo
	Cesar Barrera, Jim Flanders, Paul Hitchcock, John Jensen, Randy Olmstead
Lead Custodians TRIA Rink	
CustodiansEnsaul Anzaldo, Ky	le Blass, Salvador Cordoso, Mark Carlson, Karen Ferlas, Ronald Gustafson, Jesus Ibarra-Amaya
Davey McQuar	de, Patricia Mendez-Nolasco, John Moreno, Matthew Norland, Michael Olmstead, Paul Patterson,
Andrea Sanchez-S	algado, John Schlottke, Gary Stasny, Robert Thompson, Debbie Thorsen, Monty Tohm, Trent Wolfe
	Todd Brochman, Gregg Gramse, Jacob Setley, Wayne Stock
	Tim Sliva
	Jeremy Jacobs, Andy Ohmann
	Ariel Adolphsen, Alice Chambers, Jeremy Jacobs, Andrew Levine, Walter Licht, Jr., Justin Loun,
	artinez, Lorenzo Martinez, Tony Martinez, Andy Ohmann, Zach Shanley, Joe Smith, Terreea Wright
	artinez, corenzo martinez, rony martinez, Andy Onniann, zach Shaney, die Sinith, refreea Wright
	Patrick Molitor Dave Gajeski, Chris Hoy, Jeff Simonett
rainter	Tim Staack
	David Mulline
	Larry Novotny, Eric Waldner, Greg Black
Handyman-General Laborer	John Evans
317 ON RICE PARK	
Director, Facilities Services	Tim Wolfgram

Director, Facilities Services	Tim Wolfgram
Receptionists, 317 on Rice Park	
Guest Service Attendant, 317 on Rice Park	Ryan Schuldt
	<b>3</b> · · · · · ·



# **XCEL ENERGY CENTER**

# **TEAM IDENTITY**





Xcel Energy Center is consistently recognized as one of the best venues worldwide for sporting events, concerts and family shows. The one-of-a-kind, multi-purpose facility home to more than 150 events and approximately 1.7 million visitors each year. The venue opened its doors on Sept. 29, 2000, when the new National Hockey League franchise Minnesota Wild played their first preseason game followed the next night by the arena's first concert featuring Barenaked Ladies.

In addition to perennial favorites such as the Minnesota State High School League's Boys' and Girls' Hockey and Wrestling Tournaments, the venue has played host to several world-renowned events in its history including the Super Bowl LII Opening Night and Media Day events, 2008 Republican National Convention, NCAA Men's Frozen Four (2018, 2011, 2002), U.S. Figure Skating Championships (2016, 2008). USA Gymnastics' National Championships (2011, 2006), as

well as some of entertainment's most legendary performers including Adele, Madonna, Bruno Mars, Rolling Stones, Taylor Swift, Bruce Springsteen, Elton John and Minnesota native and favorite son, Prince. Additionally, the National Collegiate Hockey Conference championship tournament, the Frozen Faceoff, makes its home at Xcel Energy Center.

Xcel Energy Center and adjacent Saint Paul RiverCentre are known for being passionate about creating the best experiences imaginable for their guests, and that includes providing a setting that is a model of sustainable practices. Our efforts have been designed to integrate into our daily operations and our culture. Xcel Energy Center and Saint Paul RiverCentre are honored to have been recognized as leaders in sustainability and are certified by LEED, APEX/ASTM and Green Globes.

Xcel Energy Center is managed by the Saint Paul Arena Company.



To reserve your spot on the Season Ticket waiting list or to receive more information on Season Tickets, Partial Season Ticket Plans, Group Tickets and Suites visit:

TICKETS.WILD.COM | 651.222.WILD



Minnesota Sports & Entertainment (MSE) was originally formed in 1997 by majority owner Bob Naegele, Jr., and a group of investors when they were awarded the rights to an expansion National Hockey League (NHL) franchise for the City of Saint Paul.

On June 25, 1997, the NHL officially approved expansion to 30 teams by the year 2000 with the announcement of new clubs in Atlanta, Columbus, Minnesota and Nashville. The Nashville Predators entered the League in 1998-99, the Atlanta Thrashers in 1999-2000. The Minnesota Wild and Columbus Blue Jackets began play in 2000-01.

On Jan. 22, 1998, Minnesota and hockey fans all over the world were introduced to the Minnesota Wild. During a historic ceremony at Maplewood, Minnesota's Aldrich Arena, the organization revealed the name which was chosen from thousands of suggestions offered by Minnesota hockey fans over a six-month period.

In front of a capacity crowd of hockey fans young and old, the logo was unveiled on the side of a large puck which descended from above at center ice. The mark depicted the word "Wild" designed in an organic, naturalist form and included the team's official colors of Iron Range Red, Forest Green, Harvest Gold and Minnesota Wheat.

"We think it [Wild] represents what Minnesota hockey fans hold most dear — our rugged natural wilderness, the premier brand of hockey that's native to Minnesota and the great enthusiasm of all our hockey fans," said Minnesota Wild CEO Jac Sperling.

The Wild continued to honor the history and naturalistic tradition of the state of Minnesota when it unveiled its sweater on Nov. 18, 1999. Again, the club turned to its hockey roots by holding a ceremony to reveal the sweater at the Roseville Skating Center in front of a sold-out crowd of season ticket deposit holders. The crest of the jersey, one of the most unique and striking marks in all of professional sports, is a Minnesota Wilderness pictogram including a wild animal, the North Star, evergreen trees, a red sky, the sun and/or moon and a stream. It now appears on the front of the road sweaters. The road jersey is white, trimmed in Iron Range Red, Harvest Gold and Forest Green. The numbering and lettering on the jersey is tri-color with an organic design, which also ties into the overall wilderness theme the club has established.

On June 20, 2017, the Minnesota Wild Brand Content and Creative Services team worked with designers from the NHL and adidas to unveil the new ADIZERO Authentic NHL jerseys and uniforms that debuted for the 2017-18 season. The new home jersey gives a vintage feel that pays tribute to some of the best sweaters from the long history of our game in the State of Hockey. The primary color of the home jersey is Forest Green with a distinctive wheat-colored horizontal chest stripe that sets off the primary logo crest on the front of the jersey. A wheat stripe is also included at the bottom of the jersey. The new shoulder patch takes its design from the Wild script wordmark that had been a part of the green alternate sweaters that were worn from 2009 until last season. That distinctive "M" was also featured on the Stadium Series uniform worn by the Wild on Feb. 21, 2016. The new home uniform also includes Iron Range Red stripes on the sleeves and socks, and the numbers on the back of the jersey are outlined in Iron Range Red. The new adidas road jersey carries on the popular look and clean design first introduced on the white jersey for the 2013-14 season.

The state of the s



# WILD IN THE COMMUNITY

# **WILD IN THE COMMUNITY**



We pledge to continue raising funds and awareness for many worthy causes, while being inspired by our shared passion for hockey and our compassion for those in need.

For more information about Minnesota Wild community relations and hockey partnerships, visit wild.com or contact us at community@wild.com.

### **CHARITY OF THE MONTH**

The Minnesota Wild and Innovative Office Solutions highlights designated charities each month during the season through its Charity of the Month program. The chosen nonprofit organizations are featured at a Wild home game with in-arena announcements and a concourse table where they can engage with fans. Each charity is also highlighted through the month via Wild social media posts, season ticket holder newsletter and wild.com.

### FACEOFF FOR FITNESS SCHOOL ASSEMBLY PROGRAM

The Minnesota Wild Faceoff for Fitness School Assembly Program is a great way to energize elementary school students, help them understand the importance of a healthy and active lifestyle and learn more about the great sport of hockey through a partnership with the Minnesota Wild. The Minnesota Wild have pledged to bring Faceoff for Fitness to every public elementary school in Minneapolis and St. Paul by the end of the 2019-2020 NHL season.



#### **FUTURE GOALS**

The Minnesota Wild, the NHL and the NHLPA have partnered to launch the Future Goals program. Future Goals is an online learning course that leverages the fast-paced, exciting game of hockey as a learning vehicle for students to understand the real-world application of science, technology, engineering and math (STEM) concepts. The course is for students in grades 4-7 and is available to schools across the State of Hockey at no cost.

#### **GIRLS HOCKEY WEEKEND**

The Minnesota Wild, in conjunction with Freschetta, Minnesota Hockey and the Minnesota Whitecaps, will celebrate its fourth annual Girls Hockey Weekend on December 20-21, 2019, at Xcel Energy Center. A special ticket pack is made available for female youth hockey players attending the Wild. vs. Winnipeg Jets on Dec. 21. The ticket pack includes a game ticket, postgame on-ice clinic and a hockey jersey.

### **HOCKEY DAY MINNESOTA**

Hockey Day Minnesota was originated in 2007 by the Minnesota Wild to celebrate the game that has made Minnesota the "State of Hockey." It is produced in partnership with FOX Sports North, Minnesota Hockey and the respective local community that serves as the host each year. The city of Minneapolis will be the host for the 14th annual Hockey Day Minnesota on Jan. 18, 2020. Minneapolis' festivities will be part of a day-long television event broadcast on FOX Sports North, designed as a celebration of the game from peewees to pros. Proceeds of the event will benefit DinoMights. Minneapolis Park and Recreation Youth Hockey, Minneapolis Storm Youth Hockey and Minneapolis Titans Youth Hockey. Previous locations include Baudette Bay (2007, 2008), Phalen Park (2009), Hermantown (2010), Moorhead (2011), Minnetonka (2012), Grand Rapids (2013), Elk River (2014), Saint Paul (2015), Duluth (2016), Stillwater (2017), St. Cloud (2018) and Bemidji (2019). For more information, visit wild.com/HockeyDay.



### HOSPITAL VISITS

Wild players and their families are also committed to creating a Greater State of Hockey by visiting sick children in hospitals, embracing specific causes, donating tickets or suites to local charities or providing autographed merchandise for fundraising purposes. Players' wives and girlfriends get into the action as well by regularly volunteering at local hospitals and assisting with various community programs and events.

### **LEADERSHIP SUMMIT**

The Minnesota Wild hosted its third annual Minnesota Wild Leadership Summit, presented by West Bend Mutual, on June 26, 2019 in conjunction with the Minnesota Wild Development Camp. Over 300 coaches and boys and girls hockey captains from 65 Minnesota high schools and college teams had the opportunity to hear from various keynote speakers, Bruce Boudreau. Luke Kunin. Minnesota Wild President Matt Maika



and other influential sports industry leaders on what it takes to become a great leader. All attendees were invited to attend an all-access tour of the state of the art Minnesota Wild Practice Facility, TRIA Rink at Treasure Island Center.

### LITTLE WILD LEARN TO PLAY

The Wild is also proud to offer the Little Wild Learn to Play program. The program, which is co-sponsored by Minnesota Hockey, Pure Hockey, CCM, Hy-Vee, the NHL and NHLPA, provides

an introduction to the game of hockey for kids ages 5-8 by offering a full set of gear and four 1-hour on-ice training sessions with Minnesota Hockey coaches at a nominal cost. Since its inaugural season in 2014. over 4.000 kids have been introduced to hockey through the program. Little expanded six locations in 2014 to 20 locations in 2019, including clinics throughout the metro and greater Minnesota.



### TICKET ASSIST DONATION PROGRAM

Thanks to the generous donations of our season ticketholders, families are given the opportunity to attend Wild games at Xcel Energy Center at no cost. When fans are unable to utilize their suites or game tickets, ticketholders have the option to donate their tickets through the Ticket Assist program. All donated tickets are distributed to local charities who fit our giving guidelines.

### WILD ABOUT READING

The Minnesota Wild also lends its support to various educational initiatives. Since 2003, K-6 classrooms across the

State of Hockey have been invited to participate in the Wild About Reading program. The program supports the importance of reading and increasing student literacy by encouraging kids to read outside of the classroom.

### YOUTH HOCKEY REFEREE SPOTLIGHT PROGRAM

The Minnesota Wild Youth Hockey Referee Spotlight Program honors one male and one female Minnesota youth hockey referee per month, October through March. Honorees are selected by Minnesota Hockey Officials Association (MHOA). Each referee receives two game tickets and is invited to meet the NHL referees before the game.

### YOUTH HOCKEY SPOTLIGHT GAMES

The Minnesota Wild Youth Hockey Spotlight Games, presented by US Bank, are a unique community initiative that travels across the state of Minnesota to give youth hockey players a once-in-a-lifetime NHL experience. Unbeknownst to the youth hockey players, the Wild arrange a full in-game experience reminiscent of the show put on at Xcel Energy Center for the NHL squad. Among the festivities are special appearances from Minnesota Wild public address announcer, Adam Abrams; FOX Sports North rinkside reporter, Kevin Gorg; Minnesota Wild mascot, Nordy; national anthem singer, John deCausmeaker, and others. The Wild also provide celebrity coaches for both teams.



The state of the s



# **WILD FOUNDATION**



THE MINNESOTA WILD FOUNDATION EXISTS TO SUPPORT THE GAME OF HOCKEY AND TO IMPROVE THE LIVES OF FAMILIES IN THE STATE OF HOCKEY.



With support from Wild players, fans and donors, the Minnesota Wild Foundation supports pediatric medical causes, serves as the largest non-member funding source for Minnesota Hockey, and provides fundraising opportunities for youth hockey associations across the state. Since its inception in 2009, the Wild Foundation has distributed more than \$4 million in grants to hockey organizations and children's medical related charities and has dispersed over \$2 million to local charities through its Split the Pot Raffle program. Together we create a Greater State of Hockey.

For more information about the Minnesota Wild Foundation, visit wild.com/foundation or contact us at mnwildfoundation@wild.com or 651-602-6000.

Follow the Minnesota Wild Foundation on Twitter (@mnwildfound),
Facebook (@minnesotawildfoundation)
and Instagram (mnwildfoundation).





# TEAM MANAGEMENT





## **CRAIG LEIPOLD**

## **OWNER & GOVERNOR**

Craig Leipold is the majority owner and principal investor in Minnesota Sports & Entertainment (MSE), a regional sports and entertainment leader that includes the National Hockey League's Minnesota Wild, the lowa Wild of the American Hockey League, 317 on Rice Park and the facility management of Xcel Energy Center, TRIA Rink at Treasure Island Center, Saint Paul RiverCentre and the Legendary Roy Wilkins Auditorium. He oversees the day-to-day business operations of the organization and also serves as the team's Governor at NHL Board of Governors' meetings. The NHL's Board of Governors officially approved Leipold's purchase of MSE on April 10, 2008.

Under Leipold's ownership, the Wild is dedicated to building a Stanley Cup contending franchise, playing an important role in the community through service initiatives, providing a fun and

entertaining game-night experience and building strong relationships with its fans and corporate partners.

Leipold has advocated for the State of Hockey to host premiere NHL events, including the NHL's 2011 Entry Draft and 2016 Coors Light Stadium Series.

A resident of Racine, Wis., Leipold completed the sale of the Nashville Predators to a local ownership group on Dec. 7, 2007, a team he owned since the expansion franchise was awarded to Nashville in 1997.

During his time as an NHL owner, Leipold has been a tireless advocate for the professional hockey industry. Appointed by NHL Commissioner Gary Bettman, Leipold serves on both the League's Executive committee and Audit committee. He was a member of the League Negotiating Committees that negotiated the Collective Bargaining Agreements with the NHL Players' Association in 2005 and 2013. He is also a strong advocate for the new, more "fan-friendly" NHL, including the rule changes to promote a more entertaining competition and increased fan access to the product.

Craig and his wife Helen (Chairman and Chief Executive Officer of Johnson Outdoors, Inc., and Chairman of Johnson Financial Bank Corp.) have five sons (Chris, Kyle, Connor, Curtis and Bradford) and own five dogs. While in St. Paul, the Leipold's live in their apartment in the historic Saint Paul Hotel.

## **MATT MAJKA**

## PRESIDENT & ALTERNATE GOVERNOR

Matt Majka (pronounced MAY-kuh) is in his third season as President and Alternate Governor for Minnesota Sports and Entertainment (MSE) and 23rd year with the organization. He previously held the positions of Chief Operating Officer, Executive Vice President, Senior Vice President of Business Operations and Vice President of Marketing and Corporate Sponsorships.

MSE is a regional sports and entertainment leader that has grown into several different business operations including the Minnesota Wild, its minor league affiliate, the Iowa Wild, 317 on Rice Park and the facility management of Xcel Energy Center and Saint Paul RiverCentre.

During his tenure with the Wild, Majka has been instrumental in fostering the unique relationship between the hockey club and its fan base. The team's continued dedication to the fans of

the "State of Hockey" is reflected in ESPN The Magazine's Ultimate Standings as the Wild was named the "Best Stadium Experience" in the National Hockey League from 2007-10. Minnesota ranked first in the NHL and sixth overall for "Stadium Experience" in the field of all 122 major league sports franchises in 2012.

Majka joined the Minnesota Wild in October of 1997 from Rollerblade, Inc., where he started work in 1984. Beginning as a Sales Representative for the fledgling company, he held positions of increasing responsibility through his 13-year tenure. During his tenure, the privately held company grew revenues from \$1 million to more than \$200 million annually.

The Detroit, Mich., native has lived in the Twin Cities for more than 50 years and is a 1984 speech communications graduate of the University of Minnesota. Majka currently serves on the St. Paul Downtown Alliance, the United States Hockey Hall of Fame, the BEL13VE in Miracles Foundation and the Saint Paul & Minnesota Foundations.

He and his wife, Kym, have two sons, Sam and Nick. The family resides in Medina.

## **JEFF PELLEGROM**

## CHIEF FINANCIAL OFFICER

Jeff Pellegrom is in his 12th season as the Wild's Executive Vice President and Chief Financial Officer. He oversees the organization's support functions, including finance, payroll, legal services, human resources, information technologies, and Xcel Energy Center events. Pellegrom also oversees investor relations and governmental affairs.

The Minnesota Wild, along with its parent organization MSE, is a sports and entertainment leader, made up of the NHL Team, the Wild's minor league AHL affiliate named the lowa Wild, it's new business arm called Venture32 and the facility management of Xcel Energy Center and Saint Paul RiverCentre.

Pellegrom has extensive experience in corporate finance, international business, and business development. Prior to joining the Wild, he spent eight years with 3M and 10 years with SC Johnson, specializing in corporate finance and mergers and acquisitions.

A native of Midland, Mich., Pellegrom received his undergraduate degree in mathematics and economics from Kalamazoo College before earning his MBA in finance from the University of Minnesota's Carlson School of Management. He serves on the board of the St. Paul Area Chamber of Commerce and the Minneapolis Regional Chamber of Commerce. He also serves as treasurer of the Minnesota Wild Foundation.

In his free time, Pellegrom enjoys endurance sports including swimming and cycling. He and his wife, Mary, have two daughters, Sophia and Isabella, and two sons, Jordan and Jonah. The family resides in Eagan.





# **TEAM MANAGEMENT**





# JAMIE **SPENCER**

## EXECUTIVE VICE PRESIDENT OF BUSINESS DEVELOPMENT

Jamie Spencer serves as the Executive Vice President of Business Development and is in his 19th season with the Minnesota Wild. He is responsible for exploring and spearheading endeavors for the organization to encompass cross-campus initiatives within TRIA Rink at Treasure Island Center, the historic Minnesota Club at 317 Washington Street and Xcel Energy Center. Spencer also oversees the Wild's community relations and hockey partnerships department.

Since returning to the Wild in 2014, Spencer has played an integral part in several business ventures such as: Herbie's on the Park, a quintessential social house inspired by the legacy of Herb Brooks, located at the Minnesota Club; State of Hockey, a Minnesota hockey-themed website that includes retail; and the Wild's practice facility, TRIA Rink at Treasure Island Center

in downtown Saint Paul, which serves as the home arena to the Minnesota Whitecaps, the 2019 National Women's Hockey League (NWHL) Champion.

From 2011-14, Spencer served as the Executive Vice President of Sales with the Tampa Bay Lightning where he was a force behind tripling the season ticket holder base and more than doubling overall ticket revenue and retail sales. He is one of the founding staff members that helped launch the Minnesota Wild in 1997 where he was largely responsible for cultivating a fan base and reputation for customer service.

A hockey player himself, Spencer captained the Wisconsin Badgers (1991-95) which won the WCHA Final Five Championship his senior season. He continues to use his competitive spirit for good, championing efforts to raise funds for causes dear to his heart by serving on the board for The Hendrickson Foundation and serving as the Chair of the Special Olympics Minnesota board.

Spencer and his wife, Kindra, have three children.



## CARIN **anderson**

# SENIOR VICE PRESIDENT, CORPORATE PARTNERSHIPS AND RETAIL MANAGEMENT

Carin Anderson is in her 23rd year with the Minnesota Wild and third as Senior Vice President, Corporate Partnerships and Retail Management after being promoted on June 1, 2017. In her role, Anderson successfully directs the sales development and growth for all of the Wild's and Xcel Energy Center's corporate partnerships and premium seating of suites and loges. Anderson has been instrumental in fostering key corporate relationships such as Xcel Energy, Wells Fargo, Anheuser Busch, Coca-Cola, Treasure Island Resort and Casino, Andersen Windows, Polaris, along with others throughout the years. In addition, she oversees the Retail Operations for the Minnesota Wild including game day sales, stores at Xcel Energy Center and Southdale along with an emerging e-commerce strategy.

An employee since July of 1997, Anderson is one of the organization's longest tenured employees. She previously held the positions of Director of Corporate Services and Senior Director, Corporate Partnerships and Retail Operations. Her duties included assisting in corporate partner development and managing the service and fulfillment of all partnership commitments.

Anderson serves as Chair of the A.C.E.S. Board of Directors and is a member of the American Lung Association Local Leadership Board.

Prior to her time with the Wild, Anderson spent six years with the University of Minnesota's Men's Athletic Department as a Marketing Manager.

A native of North Branch, Minn., Anderson received a business degree with an emphasis in finance from the University of Minnesota's Carlson School of Management in 1991.

She and her husband, Brent, have two sons, Eli and Owen. The family resides in Hugo.

## MITCH **HELGERSON**

## SENIOR VICE PRESIDENT, MARKETING AND TICKET SALES

Mitch Helgerson serves as Senior Vice President, Marketing and Ticket Sales and is in his 14th season with the Wild. In his current position, he oversees all marketing efforts, including brand management, advertising, analytics, events and game operations, digital media and public relations. Helgerson's duties also include managing ticket sales for the Wild, including season ticket packages, groups and single game tickets.

Helgerson previously held the positions of Vice President, Sales and Marketing Intelligence, Senior Director. Marketing Intelligence and Special Projects and Director of Finance.

Prior to his time with the Wild, Helgerson was with Ecolab, Inc. in a variety of financial roles. A native of Alexandria, Minn., Helgerson earned his undergraduate degree from the University of

North Dakota in Grand Forks and an MBA from the University of Minnesota's Carlson School of Management. Helgerson also serves on the Board of Directors for the Science Museum of Minnesota and on the Advisory Board for Sports Minneapolis, which looks to attract large-scale sports events to the Twin Cities area.

He and his wife, Jennifer, have two children, Henry and Emma. The family resides in Lake Elmo.

## JIM IBISTER

## VICE PRESIDENT, FACILITY ADMINISTRATION/ GENERAL MANAGER, SAINT PAUL RIVERCENTRE

As Vice President of Facility Administration for the Minnesota Wild and General Manager of the Saint Paul RiverCentre, which includes The Legendary Roy Wilkins Auditorium, Jim Ibister is responsible for overall operations and campus-wide Information Technology for Saint Paul Arena Company, a subsidiary of Minnesota Sports & Entertainment (MSE).

A resourceful and innovative leader, Jim has guided massive projects like the Xcel Energy Center's total technology renovation, which included its new center-hung scoreboard and innovative video and digital content distribution system. Under his guidance, Xcel Energy Center and Saint Paul RiverCentre transformed its operations to become an award-winning, internationally-recognized model of sustainability, including certifications in Green Globes, APEX/ASTM and LEED Platinum.



He's passionate about creating a better experience than anywhere else, and the results are evident in RiverCentre client satisfaction surveys, incredible retention rates and Xcel Energy Center's consistent rating as one of the best stadium experiences in sports and entertainment.

Ibister previously worked at the Mayo Civic Center in Rochester, Minn., where he was Executive Director from 1996-2000 before joining MSE. He translates his love of sports and the theater to the office, where he believes success is critical to taking responsible risks, pushing past preconceived notions, and having fun along the way.

He and his wife, Molly, have a daughter, Ellen, and a son, Carter. He and his wife reside in Arden Hills.



# TEAM MANAGEMENT





## **JACK LARSON**

## VICE PRESIDENT/GENERAL MANAGER. XCEL ENERGY CENTER

Jack Larson joined the organization in September of 2001 and serves as Vice President/General Manager, Xcel Energy Center. He oversees the day-to-day operations, which includes securing and promoting events, attractions and shows at Xcel Energy Center. Larson also focuses his attention on supporting the requirements of the Minnesota Wild and all other events that are staged at Xcel Energy Center.

The arena has hosted several world-renowned events in its history: the 2018 NCAA Men's Frozen Four and the NCHC Frozen Faceoff, the 2016 Prudential U.S. Figure Skating Championships, the 2014 inaugural Big Ten Men's Ice Hockey Tournament, 2014 NCAA Men's Ice Hockey West Regional, 2014 North Star College Cup, 2011 NHL Entry Draft, 2011 and 2002 NCAA Men's Frozen Four, 2011 and 2006 Visa Gymnastics Championships, 2008 Republican National Convention, 2008 U.S. Figure Skating

Championships, 2004 NHL All-Star Weekend and the 2004 International Ice Hockey Federation World Cup of Hockey. Larson has also been instrumental in cultivating annual fan and family-favorite events such as the NCHC Frozen Face-Off, World's Toughest Rodeo, Disney On Ice and the Minnesota State High School League Tournaments.

Larson has more than 40 years of experience in the arena operations field. Prior to joining Minnesota Sports & Entertainment (MSE), the Richfield, Minn., native spent seven years (1994-2001) as the Assistant Executive Director of Operations at Target Center. He handled scheduling, booking and contracting events, along with budgeting for the operations of the building, and hiring and training of the staff to operate the facility. From 1991-94, Larson was a part of the San Jose Arena Management Corporation and the National Hockey League's (NHL) San Jose Sharks. He served as Director of Booking and Operations and oversaw the opening of the new San Jose Arena, in addition to the start-up of operations for NHL hockey in the 50-year-old Cow Palace. Before moving to San Jose, Larson started his arena operations career in Minnesota at Met Center where he worked from 1970-91. He held a number of positions including Director of Met Center, and Director of Operations, Met Center. In those roles, Larson was responsible for the day-to-day operations including renting and staffing the facility for all events.

Larson and his wife, Sherry, have two children, Laura and Jake. He enjoys golfing, playing hockey, softball, fishing and rollerblading in his free time. The family resides in Lakeville.



## JOHN MAHER

## **VICE PRESIDENT. BRAND. BROADCAST AND PRODUCTION**

John Maher is in his 20th season with the Wild organization. In this current role, Maher leads the management of brand, creative and content production efforts, as well as supervising staff responsible for game presentation, events, digital and social media, and broadcasting. The brand marketing group also works closely with the corporate partnerships, ticket sales and fan relations groups to target and attain revenue objectives.

Maher joined the organization in July of 2000 as Director of Production Services and was first tasked with building the creative and technical capabilities needed to launch all elements of the Wild's Inaugural Season game and event presentation at Xcel Energy Center. He was named Senior Director of Creative Services in 2002, Senior Director of Marketing in 2005, and Vice President of Brand

Marketing in 2007. In 2004, he coordinated MSE's launch of the Minnesota Swarm in the National Lacrosse League (NLL) and was named NLL Marketing Executive of the Year in 2005

John is also active in community and volunteer roles, serving on the Saint Paul Police Foundation Board of Directors from 2013 thru 2015, and currently on the University of Minnesota Hubbard School of Journalism and Mass Communications Alumni Society Board.

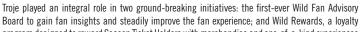
Prior to joining the Wild in 2000, Maher worked in a variety of event management and video production roles for Twin Cities-based teams, including the Minnesota North Stars, Minnesota Vikings, Minnesota Twins, Juntunen Media/Minnesota Timberwolves, and University of Minnesota Men's Athletics.

Maher is a 1984 graduate of the University of Minnesota School of Journalism. A Bloomington, Minn., native, John and his wife, Linda, have three adult children; sons, Joe and Andrew, and daughter, Lindsay. The family resides in Saint Paul.

# **MARIA TROJE**

## **VICE PRESIDENT, CUSTOMER SERVICE AND RETENTION**

Maria Troje is in her 19th season with the Minnesota Wild and third as Vice President of Customer Service and Retention. In her current role, Troje oversees the Wild's Season Ticket Holder base to continually provide excellence in customer service and fan experience, which has led to renewal rates that have consistently exceeded 90%. Her duties also include instituting an overarching customer service philosophy campus-wide for the organization. Service First connects full and part-time staff as well as key partners of the Minnesota Wild to focus on service and culture at the core of our business. She also serves as the lead contact with Levy Restaurants.



program designed to reward Season Ticket Holders with merchandise and one-of-a-kind experiences. She also led the organization's task force for the 2016 Coors Light NHL Stadium Series weekend that took place Feb. 20-21, 2016, at TCF Bank Stadium.

Troje received her undergraduate degree from the University of St. Catherine and her Masters from the University of New Haven, Connecticut. Troje currently serves on the Foundation Board of Children's Minnesota and on the Schubert Club Board. She has been with the Wild organization since its inception in 2000 and was named one of Minneapolis/St. Paul Business Journals Women in Business in 2018.

She and her husband. Chris. have three children. Connor. Brady. and Addison. The family resides in Blaine. Minn.

## STEVE WEINREICH

## **VICE PRESIDENT, GENERAL COUNSEL**

Steve Weinreich is in his 10th season as Vice President and General Counsel for Minnesota Sports & Entertainment (MSE). Weinreich is responsible for directing and managing all legal services for the National Hockey League's (NHL) Minnesota Wild, the American Hockey League's (AHL) lowa Wild and Saint Paul Arena Company. These responsibilities include reviewing hockey team contracts, drafting of sponsorship, suite, event and service contracts, workers compensation and employment law issues, general liability matters, and coordination of all external legal services utilized by the company. Steve's role also encompasses a variety of hockey operations responsibilities.

Weinreich served as Vice President and General Counsel of the NHL's Arizona Coyotes and Gila

River Arena for seven years prior to joining MSE. Before working for the Coyotes, he spent six years as a lawyer in Chicago working for the law firms Sonnenschein, Nath and Rosenthal as well as Vedder, Price, Kaufman and Kammholz.

Weinreich has an undergraduate degree in Sports Management and Communications from the University of Michigan and a law degree from Washington University in St. Louis.

Steve and his son, Colton, reside in Golden Valley.





# **HOCKEY OPERATIONS**





## MIKE **Modano**

## **EXECUTIVE ADVISOR**

Mike Modano is in his first season with the Minnesota Wild as Executive Advisor. In this newly created position, Modano works directly with President Matt Majka and Owner Craig Leipold on a number of initiatives relating to the team's sales, corporate partnerships and community relations efforts.

Modano tallied 561 goals, 813 assists and 1,374 points in 1,499 career NHL games during 21 seasons with the Minnesota North Stars, Dallas Stars and Detroit Red Wings (1988-2011). The former first overall pick in the 1988 NHL Entry Draft by the North Stars ranks first in NHL history in goals scored and points by an American-born player. Modano was a member of the Dallas Stars team that won the 1999 Stanley Cup and had his sweater No. 9 retired by the Stars organization

on March 8, 2014. The seven-time NHL All-Star was inducted into the Hockey Hall of Fame in 2014 and the United States Hockey Hall of Fame in 2012

The native of Livonia, Mich., represented the United States at 11 international tournaments including the 1998, 2002 (silver medal) and 2006 Olympic Games, the 1996 World Cup of Hockey (gold medal) and served as team captain of Team USA at the 2005 IIHF World Championship.

Modano previously served as an Executive Advisor and Alternate Governor with the Dallas Stars for two seasons (2013-15).

He and his wife, Allison, have two daughters, Kate and Reese, and two sons, Jack and Luca.

## **BILL GUERIN**

### **GENERAL MANAGER**

Bill Guerin is in his first season as General Manager of the Minnesota Wild after being named to the position on August 21, 2019. He oversee the Wild's hockey operations department including all matters relating to player personnel, coaching staff, scouting department and minor league operations.

Guerin spent the previous eight seasons with the Pittsburgh Penguins, including the last five seasons as Assistant General Manager. He served as the Penguins player development coach for three seasons (2011-14), helping develop the organization's minor league, junior and college prospects, many of whom were key contributors on Pittsburgh's 2016 and 2017 Stanley Cup teams. Guerin was promoted to Assistant General Manager by the organization on June 6, 2014, and served as General Manager of Wilkes-Barre/ Scranton, overseeing the day-to-day operations of Pittsburgh's American Hockey League (AHL) affiliate, the last two seasons.



He recorded 856 points (429-427=856), a plus-51 rating and 1,660 penalty minutes (PIM) in 1,263 career NHL games during 18 seasons (1991-2010) with New Jersey, Edmonton, Boston, Dallas, St. Louis, San Jose and the New York Islanders. Guerin played in four NHL All-Star Games (2001, 2003, 2004 and 2007) and ranks fourth in shots on goal (3.693), sixth in goals, seventh in games played, 10th in PIM and 13th in scoring in NHL history amongst American-born players. He is one of eight U.S.-born players to record 400 career goals and 400 career assists in the NHL. Guerin also made 15 appearances in the Stanley Cup Playoffs and tallied 74 points (39-35=74) and 162 PIM in 140 career playoff contests, winning the Stanley Cup in 1995 with New Jersey and in 2009 with Pittsburgh. He was selected by New Jersey in the first round (fifth overall) of the 1989 NHL Entry Draft.

Guerin represented the United States at three Olympic Games (1988, 2002 and 2006) and two World Cups of Hockey (1996, 2004), helping Team USA win a gold medal at the 1996 World Cup of Hockey and a silver medal at the 2002 Olympics. He also played for Team USA at the 1989 and 1990 IIHF World Junior Championships and played in 46 games for the U.S. National Team during the 1991-92 Pre-Olympic Tour. Guerin tallied 70 points (40-30=70) in 77 games during two seasons at Boston College (1989-91). The native of Worcester, Mass., was inducted into United States Hockey Hall of Fame in 2013.

He and his wife, Kara, have three daughters, Kayla, Grace and Lexi, and a son, Liam.

# TOM KURVERS

### **ASSISTANT GENERAL MANAGER**

Tom Kurvers is in his second season with the Minnesota Wild as Assistant General Manager after being named to the position on June 26, 2018. He reports to General Manager Bill Guerin and supports the day-to-day operations of the club. Kurvers also serves as General Manager of the lowa Wild of the American Hockey League (AHL).

Kurvers joined the Wild after spending 10 seasons with the Tampa Bay Lightning where he served as senior advisor to the general manager the last seven seasons (2011-18). The native of Minneapolis, Minn., served as assistant general manager for three seasons (2008-11) and oversaw the Lightning's hockey operations department on an interim basis from April through May of 2010. During his tenure with Tampa Bay, he also served on USA Hockey's advisory board for the 2014 IIHF World Championship.

Prior to joining the Lightning, Kurvers spent 11 seasons with the Phoenix Coyotes (1997-2008). He served three seasons as director of player personnel for the Covotes, overseeing all aspects of the team's amateur and professional scouting departments. Kurvers also spent seven seasons as a professional scout, one season as a radio analyst and served as interim assistant coach for the final two

MANUAL PROPERTY.

The defenseman collected 421 points (93-238=421) and 350 penalty minutes (PIM) in 659 career NHL games during 11 seasons (1984-95) with Montreal, Buffalo, New Jersey, Toronto, Vancouver, New York Islanders and Anaheim. Kurvers won the 1986 Stanley Cup with the Canadiens and was selected by Montreal in the seventh round (145th overall) of the 1981 NHL Entry Draft.

Kurvers played four seasons at the University of Minnesota Duluth (1980-84), setting school records for most career goals (43) and points (192) by a defenseman and won the 1984 Hobey Baker Award. Kurvers has been inducted into the University of Minnesota Duluth and Bloomington Jefferson High School Athletic Hall of Fames. He played in the 1980 Minnesota state high school hockey tournament with the Jaguars.

Kurvers received a Bachelor of Arts degree in communications from the University of Minnesota Duluth in 1984 and earned a Masters of Business Administration degree in sports management from the University of St. Thomas in 1997.

He has his wife. Heather, have two daughters. Madison and Rose, and two sons, Weston and Roman.

months of the 2003-04 season.



# **HOCKEY OPERATIONS**

# **HOCKEY OPERATIONS**





# JACK **FERREIRA**

## SENIOR ADVISOR TO THE GENERAL MANAGER

Jack Ferreira is in his second season with the Minnesota Wild as the Senior Advisor to the General Manager after being named to the position on June 5, 2018. Ferreira brings 47 years of professional hockey experience to the Wild organization, including nine years as an NHL General Manager. He spent the previous 12 seasons as Senior Advisor for the Los Angeles Kings (2006-18). Prior to joining the Kings, Ferreira spent six seasons as the Director of Player Personnel for the Atlanta Thrashers (2000-06) and assisted General Manager Don Waddell in all player related decisions.

The native of Providence, R.L., was an original member of the Mighty Ducks of Anaheim, serving as the first Vice President and General Manager in team history (1993-98) as well as Vice President of Hockey Operations (1998-00). During his tenure with the Ducks, Ferreira was responsible for several prominent moves, including the drafting of Hall of Famer Paul Kariya in 1993 and the acquisition of Hall of Famer

Teemu Selanne in 1996. He also served as the Assistant General Manager for Team USA when they captured the gold medal at the 1996 World Cup of Hockey and at the 1998 Olympics in Japan.

Ferreira won a Stanley Cup in 1993 serving as the Montreal Canadiens Director of Pro Scouting. He also served as the first-ever Vice President and General Manager of the San Jose Sharks (1990-92) following two seasons (1988-90) as the Vice President and General Manager of the Minnesota North Stars.

Ferreira has also served as Director of Player Development for the New York Rangers (1986-88), as a U.S. and College Scout for the Calgary Flames (1980-86) and worked for the NHL's Central Scouting Service as a New England Area Scout (1977-80). His professional career began with the New England Whalers of the World Hockey Association, where he held various roles including Head Scout, Assistant Coach and Assistant General Manager in five seasons (1972-77).

A former All-America goaltender at Boston University (1963-66) where he later earned induction into the Terriers Athletic Hall of Fame, Ferreira spent five seasons as an Assistant Coach at the collegiate level at Brown University (1970-72), Princeton (1969-70) and West Point (1967-69).

Jack and his wife, Kathy, have two daughters, Jennifer and Julie, and two sons, Eric and Kent.



## CHRIS O'HEARN

## DIRECTOR OF HOCKEY OPERATIONS

Chris O'Hearn is in his first season with the Minnesota Wild as the Director of Hockey Operations. His responsibilities include player contract research and negotiations, scheduling, salary arbitration and salary cap management.

O'Hearn joins the Wild after spending the 2018-19 season as a professional scout for the Calgary Flames. Prior to working for the Flames, he spent 11 seasons with the Arizona Coyotes, including the last three seasons as Assistant General Manager. With the Coyotes, his responsibilities also included fiscal and strategic planning, evaluating pro and amateur players, compliance with the Collective Bargaining Agreement, and administration with the NHL's Central Registry as well as the day-to-day operations of the hockey department.

The Winnipeg, Man., native earned a Bachelor of Arts degree in political science from Arizona State University in 2004 and graduated from the New England School of Law in 2007.

He and his wife, Ashley, have a son, Callan, and a daughter, Andersen.

## BRAD **BOMBARDIR**

### DIRECTOR OF PLAYER DEVELOPMENT

Brad Bombardir is in his 10th season as the Minnesota Wild's Director of Player Development. Bombardir is responsible for evaluating prospects in the Wild organization and implementing programs to help continue their development including the team's annual summer development camp. He also serves on the board for the Minnesota Wild Foundation.

Bombardir was acquired by Minnesota in a trade with the New Jersey Devils in June of 2000. The Powell River, B.C., native was a member of the franchise's inaugural team and played a total of 212 games in a Wild sweater. During his run in Minnesota, he was named the monthly captain a franchise-record seven times. Bombardir also played an active role in all of the team's community relations affairs, making appearances at schools and hospitals, along with participating in the organization's charitable activities.



Originally drafted by the Devils in the third round of the 1990 NHL Entry Draft, he recorded 54 points (8-46=54) in 356 games during seven years in the NHL with New Jersey, Minnesota and Nashville. He made his NHL debut with the Devils during the 1997-98 campaign and captured a Stanley Cup Championship in his third season with New Jersey in 2000. Bombardir played four years at the University of North Dakota (1990-94) and spent three seasons (1994-97) with Albany of the American Hockey League, and helped the River Rats win the 1995 Calder Cup.

He and his wife. Heather, reside with their three children in Woodbury.

## **MATT HENDRICKS**

## ASSISTANT DIRECTOR OF PLAYER DEVELOPMENT

Matt Hendricks is in his first season as the Wild's Assistant Director of Player Development. In this new role, he works directly with Brad Bombardir, and assists in evaluating prospects in the Wild organization and implementing programs to help continue their development, including the team's annual summer development camp.

Hendricks recently completed his 11th season in the NHL. The forward recorded 116 points (54-62=116), 722 penalty minutes and 1,398 hits in 607 career NHL games with the Colorado Avalanche (2008-10), Washington Capitals (2010-13), Nashville Predators (2013-14), Edmonton Oilers (2013-17), Winnipeg Jets (2017-19) and the Minnesota Wild (2018-19). He has also played in 39 career Stanley Cup Playoff games with Colorado (2009-10), Washington (2010-13) and Winnipeg (2017-18).



Hendricks collected 112 points (54-58=112) and 193 penalty minutes in 152 games during four seasons at St. Cloud State University (2000-04), and served as captain his senior season. The native of Blaine, Minn., also registered 155 career points (68-87=155) and 393 penalty minutes in 247 American Hockey League (AHL) games in parts of six seasons (2003-09) before making his NHL debut with the Avalanche on March 10, 2009. Nashville selected Hendricks in the fifth round (131st overall) of the 2000 NHL Entry Draft.

He and his wife, Kim, reside with their twins, Lennon and Gunnar, in Deephaven, Minnesota.

marries on the second second second second



# **HOCKEY OPERATIONS**

# **HOCKEY OPERATIONS**





## ANDREW **HEYDT**

## DIRECTOR OF TEAM OPERATIONS AND PLAYER RELATIONS

Andrew Heydt is in his fifth full season with the Minnesota Wild and third as Director of Team Operations and Player Relations. He joined the Wild as Team Operations Manager after being named to the position in January of 2015. He oversees all aspects of team travel and logistics and manages player relations for the organization.

Before joining the Wild, Heydt spent the previous five years working in Major League Baseball including two seasons as Coordinator, Player Relations and Media Service with the Minnesota Twins (2013-14), two seasons as Communications Coordinator for the Tampa Bay Rays (2011-12) and served as a Baseball Communications intern with the Twins in 2010. He also served as a part-time intern with the National Football League's Minnesota Vikings public relations department during the 2009 season.

A native of Hayfield, Minn., Heydt graduated from Minnesota State, Mankato where he majored in Communications and served as a communications intern for Mavericks athletics working with their Division-I hockey program. He currently resides in Bloomington.



## **MAT SELLS**

## DIRECTOR OF HOCKEY ANALYTICS

Mat Sells is in his first season as Director of Hockey Analytics for the Minnesota Wild. He is responsible for data collection and interpretation to assist the hockey operations department and coaching staff.

Prior to joining the Wild, Sells most recently worked at the international law firm Norton Rose Fulbright. Sells was called to the Bar on July 8, 2019. He graduated from the University of Calgary Law School in 2017, earning placement on the Dean's List. Sells has also received an undergraduate degree in Business Administration and a Certificate of Economics from the University of Regina in 2006.

He worked for Hockey Canada as an Advanced Scout for six seasons (2013-18). His responsibilities at Hockey Canada included the creation, maintenance, and operation of a proprietary web-based analytics platform that was used to identify and evaluate Canadian hockey players. In addition to his work as an Advanced Scout, Sells also worked as an on-ice skills instructor for Hockey Canada. During his time with Hockey Canada, Team Canada won gold medals at the 2014 Winter Olympics, the 2015 and 2016 IIHF World Championships and the 2015 and 2018 IIHF World Junior Championships, silver medals at the 2017 IIHF World Junior Championship and the 2017 IIHF World Championship and a bronze medal at the 2018 Winter Olympics.

Sells also spent two seasons as an Assistant Coach for the Penticton Vees in the British Columbia Hockey League (2010-12). During the 2011-12 season, Penticton won a record 42 consecutive games and a National Championship.

He and his wife, Renee, have two daughters, Lane and Dylan.

## SEAN **SKAHAN**

### STRENGTH & CONDITIONING COACH

Sean Skahan is in his fourth season as Strength and Conditioning Coach for the Minnesota Wild after being named to the position on June 20, 2016. He served in the same capacity for the Men's Ice Hockey and Field Hockey teams at Boston University in 2015-16. Prior to joining the Terriers in the summer of 2015, Skahan spent 13 seasons as the Strength and Conditioning Coach for the Anaheim Ducks. During his time with the Ducks, the team advanced to the Stanley Cup in 2003 and won the 2007 Stanley Cup. Prior to working with the Ducks, Skahan served as an Assistant Strength and Conditioning Coach at Boston College (2001-02) and the University of North Dakota (2000-01).



While earning his Master's degree in Kinesiology, he worked as a Graduate Assistant Strength and Conditioning Coach at the University of Minnesota (1999-2000) and earned his Bachelor's degree in Exercise Physiology from the University of Massachusetts Boston in 1998.

Skahan also holds certifications from the National Strength and Conditioning Association (N.S.C.A.), Functional Movement Screen (F.M.S.), the Postural Restoration Institute (P.R.I.), and Reflexive Performance Reset (RPR).

He also presents at strength and conditioning conferences worldwide when his schedule permits and is the author of Total Hockey Training.

Skahan and his wife, Hillary, have two sons, Will and Wyatt,

## **JONAS PLUME**

## **VIDEO COACH**

MANUAL PROPERTY.

Jonas Plumb is in his ninth season as Video Coach for the Minnesota Wild. He is in charge of organizing the team's video requirements during the season.

Prior to joining the Wild, Plumb worked for Hockey Canada in 2010-11, preparing video for various men's and women's tournaments. Plumb worked for the Swedish men's hockey team at the 2010 Winter Olympics and the National Hockey League's (NHL) Washington Capitals during the 2008-09 season with Head Coach Bruce Boudreau. He has also spent time with the Western Hockey League's (WHL) Vancouver Giants, where he helped the team win the 2007 Memorial Cup and the 2006 WHL Championship.



He and his fiancé, Kristen, live in Wayzata.



# HOCKEY OPERATIONS

## **AMATEUR SCOUTS**







Joe Cucci











**Brian Hunter** 



Ivan Nepriaev



Ricard Persson





**Guy Lapointe** 



Dan Leblanc

## PROFESSIONAL SCOUTS



Chris Kelleher



**Mark Mowers** 





Darren Yopyk



**Richard Park** 



**Cindy Sweiger** 



# **COACHING STAFF**





## BRUCE **BOUDREAU**

## **HEAD COACH**

Bruce Boudreau (boo-DROH) is in his fourth season as Minnesota Wild Head Coach after being named to the position on May 7, 2016. He owns a record of 540-279-108 (.641) in 12 seasons as an NHL head coach with the Wild, Anaheim Ducks and the Washington Capitals, leading his team to a division title eight times. Boudreau coached the Central Division at the 2017 NHL All-Star Game — the first time in team history and the first time in his career he served as All-Star Game coach. He's the first coach in NHL history to lead three different teams to win streaks of 11-plus games, became the fastest coach in NHL history to reach the 400-win milestone (663 games) on March 5, 2016 and the second-fastest coach to reach the 500-win milestone (837 games) on March 24, 2018. He is 43-47 in 10 trips to the Stanley Cup Playoffs and is the seventh head coach in NHL history to win 200-plus games with multiple teams.

Boudreau was named Head Coach of the Anaheim Ducks on Nov. 30, 2011, and compiled a record of 208-104-40 (.647) in 352 games in parts of five seasons (2011-16). The 2015-16 season marked the fourth straight Pacific Division title for the Ducks. Anaheim set franchise records for most wins (54), points (116) and goals (266) in a season in 2013-14 and Boudreau was named a finalist for the Jack Adams Award after guiding Anaheim to a 30-12-6 record in 2012-13.

He compiled a record of 201-88-40 (.672) in parts of five seasons (2007-11) as Head Coach of the Washington Capitals, winning the Southeast Division four times. Boudreau led his club to the 2010 Presidents' Trophy as the club set team records for most points (121) and goals (313) in a season in 2009-10, and won the 2008 Jack Adams Award. He became the fastest coach in modern day NHL history to win 200 games on Nov. 11, 2011, and recorded more wins (184) in his first 300 NHL games than any NHL coach.

Boudreau was named interim head coach of the Capitals on Nov. 22, 2007. On that date, Washington was 30th in the NHL standings. He led the club to a 37-17-7 finish as the Capitals won the Southeast Division. Boudreau, whose interim tag was removed on Dec. 26, 2007, became the second head coach to win the Jack Adams Award after taking over a team midseason. In 2008-09, Boudreau led the Capitals to their first playoff series win since 1988.

Before joining the Capitals, he spent parts of nine seasons as a head coach in the American Hockey League (AHL), including two seasons with Lowell (1999-2001), four seasons with Manchester (2001-05) and parts of three seasons with Hershey (2005-08). He won the 2006 Calder Cup and advanced to the 2007 Calder Cup Final.

Boudreau began his coaching career in the Colonial Hockey League with Muskegon (1992-93) and won the Commissioners' Trophy as the International Hockey League Coach of the Year in 1993-94 with Fort Wayne. He also served as head coach and director of hockey operations for Mississippi (ECHL), where he won the 1999 Kelly Cup.

Boudreau played parts of eight NHL seasons (1976-86) with the Toronto Maple Leafs and Chicago Blackhawks recording 70 points (28-42=70) in 141 career games. The native of Toronto, Ont., was originally selected by the Maple Leafs in the third round of the 1975 NHL Entry Draft. He was also selected in the first round of the 1974 World Hockey Association Draft by the Minnesota Fighting Saints and skated in 30 games with the Fighting Saints in 1975-76. Boudreau tallied 165 points (68-97=165) in 69 games with the Toronto Marlboros in 1974-75, to win the Eddie Powers Memorial Trophy as the leading scorer in the Ontario Hockey Association.

He ranks 12th all-time in AHL scoring with 799 points (316-483=799) in 634 games. No AHL player in the 1980s notched more points than Boudreau. In 1987-88, he won the John B. Sollenberger Trophy (led AHL in scoring) and the Fred T. Hunt Memorial Award (sportsmanship and dedication to hockey), and was a member of the 1992 Calder Cup champion Adirondack Red Wings. Boudreau was inducted into the AHL Hall-of-Fame in 2009.

He and his wife, Crystal, have four children: sons Ben, Andy and Brady, daughter, Kasey, two granddaughters and a grandson. Ben is the head coach with the Fort Wayne Komets in the ECHL and Andy is a strength and conditioning coach at the Banff Hockey Academy. The Boudreau's are part owners of the Minnesota Blue Ox in Coon Rapids of the United States Premier Hockey League, where Brady is an assistant coach.

		at the second									
		BOUDREAU'S HEAD	COA	CHIN	G RE	CORD					
			R	EGULAR	SEASO	N			PLAYO	)FFS	
YEAR	TEAM (LEAGUE)	G	W	L	OT	PTS	PCT	G	W	L	PCT
1999-00	Lowell (AHL)	80	33	36	11	77	0.48	7	3	4	0.43
2000-01	Lowell (AHL)	80	35	35	10	80	0.50	4	1	3	0.25
2001-02	Manchester (AHL)	80	38	28	14	90	0.56	5	2	3	0.40
2002-03	Manchester (AHL)	80	40	23	17	97	0.61	3	0	3	0.00
2003-04	Manchester (AHL)	80	40	28	12	92	0.58	6	2	4	0.33
2004-05	Manchester (AHL)	80	51	21	8	110	0.69	6	2	4	0.33
2005-06	Hershey (AHL)	80	44	21	15	103	0.64	21	16	5	0.76
2006-07	Hershey (AHL)	80	51	17	12	114	0.71	19	13	6	0.68
2007-08	WASHINGTON (NHL)	61	37	17	7	81	0.66	7	3	4	0.43
	Hershey (AHL)	15	8	6	1	17	0.57	-	_	_	_
2008-09	WASHINGTON (NHL)	82	50	24	8	108	0.66	14	7	7	0.50
2009-10	WASHINGTON (NHL)	82	54	15	13	121	0.74	7	3	4	0.43
2010-11	WASHINGTON (NHL)	82	48	23	11	107	0.65	9	4	5	0.44
2011-12	WASHINGTON (NHL)	22	12	9	1	25	0.57	-	-	-	-
	ANAHEIM (NHL)	58	27	23	8	62	0.53	-	-	-	-
2012-13	ANAHEIM (NHL)	48	30	12	6	66	0.69	7	3	4	0.43
2013-14	ANAHEIM (NHL)	82	54	20	8	116	0.71	13	7	6	0.54
2014-15	ANAHEIM (NHL)	82	51	24	7	109	0.66	16	11	5	0.69
2015-16	ANAHEIM (NHL)	82	46	25	11	103	0.63	7	3	4	0.43
2016-17	MINNESOTA (NHL)	82	49	25	8	106	0.65	5	1	4	0.20
2017-18	MINNESOTA (NHL)	82	45	26	11	101	0.62	5	1	4	0.20
2018-19	MINNESOTA (NHL)	82	37	36	9	83	0.51	_	-	-	_
Head Coa	ch Totals (NHL)	927	540	279	108	1,188	0.64	90	43	47	0.48
Head Coa	ch Totals (AHL)	655	340	215	100	780	0.60	71	39	32	0.55





# **COACHING STAFF**

# **COACHING STAFF**





# DEAN **EVASON**

## **ASSISTANT COACH**

Dean Evason is in his second season as an Assistant Coach for the Minnesota Wild after being named to the position on June 6, 2018. He joined the Wild after spending the last six seasons (2012-18) as head coach of the Milwaukee Admirals in the American Hockey League (AHL), leading the team to a record of 242-161-53 (.588). Prior to serving as the Admirals head coach, he spent seven seasons as an assistant coach with the Washington Capitals (2005-12), serving under current Minnesota Wild head coach Bruce Boudreau for parts of five seasons (2007-12). During Evason's tenure with Washington, the Capitals went 294-206-74 (.576) and claimed four straight Southeast Division titles, advanced to the Stanley Cup Playoffs in each of his last five seasons (2008-12) and won the 2010 Presidents' Trophy. His responsibilities with the Capitals included faceoffs (Washington finished in the NHL's Top 10 in faceoff percentage in five of his seven seasons), the penalty kill (which finished as high as second in the League under his watch (2010-11) and being in charge of the team's forwards.

Prior to joining the Capitals, the Flin Flon, Man., native spent six seasons as a head coach in the Western Hockey League (WHL). He served as co-coach of the Calgary Hitmen in 2004-05, head coach of the Vancouver Giants for two seasons (2002-04) and head coach of the Kamloops Blazers for three seasons (1999-02).

Evason totaled 372 points (139-233=372) and 1,002 penalty minutes (PIM) in 803 career NHL games during 13 seasons (1983-96) as a center with the Capitals, Hartford Whalers, San Jose Sharks, Dallas Stars and Calgary Flames. He added 29 points (9-20=29) and 132 PIM in 55 Stanley Cup Playoff contests. He was originally selected by Washington in the fifth round (89th overall) of the 1982 NHL Entry Draft.

An honored member of the Manitoba Hockey Hall of Fame, Evason served as a player/coach for Team Canada during the 1996-97 season, captaining the team to a gold medal at the 1997 World Championship. He retired as a player following two seasons as a player/coach with Landshut in the German League (1997-99).

Evason has three children, Bryce, Brianne and Brooke, and is married to Genevieve.



## BOB WOODS

## **ASSISTANT COACH**

Bob Woods is in his third season as an Assistant Coach with the Minnesota Wild after being named to the position on June 24, 2017. He served as an assistant coach for the Buffalo Sabres during the 2016-17 season. Before working with the Sabres, Woods spent two seasons (2014-16) as general manager and head coach of the Saskatoon Blades in the Western Hockey League (WHL).

This is the fourth time Woods is an assistant coach on Bruce Boudreau's staff, previously with the Anaheim Ducks (2012-14) and Washington Capitals (2009-12) in the NHL, and with the Hershey Bears in the American Hockey League (AHL) from 2005-07. Woods was Boudreau's successor in Hershey, becoming head coach 15 games into the 2007-08 season after Boudreau was named head coach in Washington. Woods helped Hershey win the AHL's Calder Cup championship in 2006 and 2009.

A former defenseman, Woods played professional hockey for 13 seasons (1988-2001), including stops in the IHL, ECHL and AHL. He won a Calder Cup while playing with Hershey in 1997, and won the ECHL's Kelly Cup with the Mississippi Sea Wolves in 1999 - where Boudreau served as head coach. Woods was inducted into the Saskatchewan Junior Hockey Hall of Fame in 2019, the ECHL Hall of Fame in 2012 and was originally selected by New Jersey in the 10th round (201st overall) of the 1988 NHL Entry Draft.

He and his wife, Mary Sue, have two sons: Brendan, who recently signed a two-year contract with the Boston Bruins organization, and Colin, who plays hockey at Stevenson University.

# DARBY **HENDRICKSON**

## **ASSISTANT COACH**

Darby Hendrickson is in his 10th season as an Assistant Coach with the Minnesota Wild.

Hendrickson was an original member of the Wild and one of the most popular players in team history, playing four seasons (2000-04) and scoring the team's first goal at Xcel Energy Center on Oct. 11, 2000 vs. Philadelphia. The Richfield, Minn., native posted 60 points (29-31=60) in 182 regular season games with the Wild. He appeared in 17 playoff matches with Minnesota in 2003 and recorded five points (2-3=5) including the game-winning goal in Game 7 of the Western Conference Semifinal at Vancouver on May 8, 2003. Hendrickson also skated with Toronto, the New York Islanders, Vancouver and Colorado, posting 129 points (65-64=129) and 370 PIM in 518 games in parts of 10 NHL seasons.



He played for the University of Minnesota for two seasons (1991-93) after earning the 1991 Minnesota Mr. Hockey Award while playing for Richfield High School and was a member of the 1994 United States Olympic Team. Prior to joining the Wild, Hendrickson served as a studio analyst for FOX Sports North and an analyst for KSTC-TV, Channel 45's coverage of the state high school hockey tournament, as well as a National Hockey League Players' Association (NHLPA) Northwest Division Representative.

He and his wife, Dana, are the parents of four children: Mason, Addison, Beckett and Rennick.

## **BOB MASON**

## **GOALTENDING COACH**

Bob Mason is in his 18th year as Goaltending Coach for the Minnesota Wild. He is responsible for working with goaltenders throughout the Wild organization. Under his tutelage, Devan Dubnyk ranked second in the NHL in goals-against average (GAA) and save percentage (SV%) and was named to the NHL's Second All-Star Team, finished third in Vezina Trophy voting and fourth in Hart Trophy voting in 2014-15. Josh Harding led the NHL in GAA and SV% in 2013-14, while goaltenders Niklas Backstrom (2007) and Dwayne Roloson (2004) won the Roger Crozier Saving Grace Award. Dubnyk (2016, 2017), Backstrom (2009) and Roloson (2004) also represented Minnesota in the NHL All-Star Game. The Wild ranked first in the League in 2006-07 with a 2.20 GAA and a .922 SV% and claimed the William Jennings Trophy as the team allowed a league-low 191 goals against.



Mason also served as a Goaltending Consultant for the Atlanta Thrashers during its first two seasons of existence from 1999-2001. Prior to joining the Thrashers, he spent three seasons with the University of Minnesota as a volunteer Goaltender Coach. Mason played parts of eight seasons in the NHL with the Washington Capitals, Chicago Blackhawks, Quebec Nordiques and Vancouver Capitals

He finished his NHL career with a 55-65-16 record and a 3.76 GAA in 145 games from 1984 to 1991. He also appeared in five Stanley Cup playoff games, posting a 2-3 record and a 1.95 GAA with Washington and Chicago. The native of International Falls, Minn., played two seasons at the University of Minnesota-Duluth and was a member of Team USA at the 1984 Olympics in Sarajevo, Yugoslavia.

A CONTRACTOR OF STREET, STREET



# TRAINING & EQUIPMENT TEAM

# TRAINING & EQUIPMENT TEAM





# **TONY Dacosta**

## **HEAD EQUIPMENT MANAGER**

Tony DaCosta is in his 20th season as Head Equipment Manager for the Minnesota Wild. He oversees all of the club's equipment needs along with running the team's home dressing room at Xcel Energy Center.

Prior to joining the Wild, the Winnipeg, Man., native was part of the Winnipeg Jets organization for more than 19 years. At the age of 13, DaCosta started working for the Winnipeg Jets as a dressing room attendant and equipment manager for NHL teams visiting the Winnipeg Arena. He was then promoted to Assistant Equipment Manager. During that time, DaCosta gained invaluable knowledge and experience that helped him in his role as one of the Coyotes Equipment Managers, a position he held when the Jets moved to Phoenix in 1996.

He also served as Equipment Manager for the NHL All-Star Games in 2004 (Saint Paul) and 1998 (Vancouver) and held the same position with Team Canada at the 2009 World Championship in Switzerland and the 2001 World Championship in Germany.

He and his wife. June, have two daughters, Summer and Rylee,



## **JOHN WORLEY**

## **HEAD ATHLETIC TRAINER**

John Worley is in his 11th season as an Athletic Trainer for the Minnesota Wild. His responsibilities include managing player rehabilitation and the day-to-day medical needs of Wild players. Prior to joining the Wild, Worley served as Manager of Sports Medicine Services at the Rothman Institute Orthopaedics in Philadelphia, Pa., for five years.

Worley previously spent 16 years with the Philadelphia Flyers, including 10 seasons as Head Athletic Trainer. A native of Ridley Park, Pa., he graduated with a B.S. in Health and Physical Education with certification in Athletic Training from West Chester University in 1980.

Worley is a Certified Athletic Trainer through the National Athletic Trainers Association and is licensed with the Minnesota Board of Medical Practice. He is a member of the Professional Hockey Athletic Trainers Society as well as a professional member of the American College of Sports Medicine.

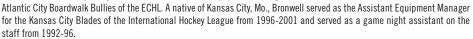
He and his wife, Tracey, have two daughters, Taylor and Morgan.

# **RICK BRONWELL**

## **ASSISTANT EQUIPMENT MANAGER**

Rick Bronwell is in his 10th season as Assistant Equipment Manager with the Minnesota Wild. He is responsible for assisting Minnesota's equipment needs both at home and on the road, as well as locker room set-up and equipment repair.

Bronwell is a certified member of the Athletic Equipment Managers Association and spent three seasons as Assistant Equipment Manager for the San Jose Sharks (2007-10) before joining the Wild. Prior to that post, Bronwell spent five seasons as Head Equipment Manager for the Houston Aeros of the AHL (2002-07). A member of the Aeros 2003 Calder Cup Championship team, Bronwell also served as the Head Equipment Manager for Team Canada at the 2004 AHL All-Star Game. Before joining Houston, he was the Head Equipment Manager in 2001-02 for the



He and his wife, Heather, have two daughters, Ashleigh and Addison.



## **ASSISTANT EQUIPMENT MANAGER**

Matt Benz is in his 18th season as Assistant Equipment Manager for the Minnesota Wild. His responsibilities include supporting Minnesota's equipment needs at home and on the road, taking care of the club's equipment needs for its annual summer development camp and the Traverse City prospects tournament.

Benz assisted multiple teams during the 2004 World Cup of Hockey in Saint Paul, working with Team Russia during their training camp and Team Finland and Slovakia for their games at Xcel Energy Center.

Benz joined the Wild as a game night dressing room attendant in 2000-01 following a career in Sales and Marketing. The Saint Paul native attended Hill-Murray School in Maplewood and graduated from the University of St. Thomas.

He and his wife. Emily, have two daughters, Elena and Lily,





# TRAINING & EQUIPMENT TEAM

# **MEDICAL TEAM**





## TRAVIS GREEN

## **ASSISTANT ATHLETIC TRAINER & MASSAGE THERAPIST**

Travis Green is in his 13th year with the Minnesota Wild as an Assistant Athletic Trainer and Massage Therapist. In this role Green helps to manage player rehabilitation and the day-to-day medical needs/coverage for Wild players. In addition his responsibilities include providing manual therapies to players and staff in order to prevent injuries from occurring as well as assisting in the healing process. Prior to joining the Minnesota Wild in a full-time role, Green served as a part-time assistant athletic trainer/massage therapist during the 2007-08 season.

In 2011, Green worked with USA Hockey in a supporting role as a massage therapist and athletic trainer. He served as the Massage Therapist for the IIHF Women's World Championship in Zurich, Switzerland, where the U.S. won a third consecutive championship. Since that time he has

served as the Athletic Trainer/Massage Therapist for several camps, international tournaments, and games.

Green is a Minnesota native and 1997 graduate of Bethel University with a B.A. in Athletic Training as well as a double minor in Health and Physical Education. He is a Certified Athletic Trainer through the National Athletic Trainers Association and is registered with the Minnesota Board of Medical Practice. He is also a member of the Professional Hockey Athletic Trainers Society. In 2005, Green completed his therapeutic bodywork/massage therapy degree from CenterPoint Massage School in Minneapolis. He is a Full Body ART (Active Release Techniques) Provider, Level 1 Certified Fascial Stretch Therapist (CFST), completed CranioSacral Therapy (level 1) through the Upledger Institute, and was a Certified Strength and Conditioning Specialist through the National Strength and Conditioning Association over a span of 10 years.

Green resides in Saint Paul and has two daughters, Sidney and Lauren, and a son, Ryan.



## PHILIP E. WATSON

## **ASSISTANT ATHLETIC TRAINER**

Philip E. Watson is in his first season as Assistant Athletic Trainer for the Minnesota Wild. He is responsible for helping manage player rehabilitation, injury prevention and the day-to-day medical needs of Wild players. Prior to joining the Wild, he spent the last two years as a surgical athletic trainer and orthopaedic technologist with an orthopaedic surgeon in Pennsylvania. He also worked with NBA officials at all Philadelphia 76ers home games.

Most notably, Watson spent five seasons (2013-17) with the New York Islanders as an Assistant Athletic Trainer. He joined the Islanders staff after spending 2012 with Major League Soccer's (MLS) Columbus Crew as an Assistant Athletic Trainer. Watson also served as the Athletic Trainer for the 2017 U-18 Women's National U.S. Soccer Team Training Camp.

The Grand Rapids, Minn., native graduated from Bethel University in 2009 with a B.A. in Athletic Training and received a M.S. in Exercise Science from the University of Maine in 2011. He began his career, returning to his alma mater in 2011 as an Assistant Athletic Trainer for Bethel's Men's Ice Hockey and Men's Soccer teams.

Watson is a Certified Athletic Trainer with the National Athletic Trainers' Association, certified for Basic Life Support for Healthcare Providers and Professional Rescuers, certified in Sound Assisted Soft Tissue Mobilization, a Certified Orthopaedic Technologist and is a published author in the Journal of Comparative Exercise Physiology.

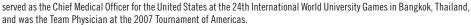
He and his wife, Maura, reside in Saint Paul.

# SHELDON BURNS

## MEDICAL DIRECTOR

Dr. Sheldon Burns is in his 19th year as Medical Director for the Minnesota Wild. His duties with the Wild include serving as Head Team Physician, coordinating medical care for players and staff and organizing the club's medical staff. Dr. Burns is a board certified specialist in Family Practice, Emergency Medicine and Sports Medicine.

Dr. Burns has served in official capacities at seven Olympic Games, two World Championships and three Goodwill Games, including working with the 1980 and 1984 Olympic hockey teams and the 1982 and 1983 United States World Championship hockey teams. He was the Team Physician for the 2008 United States Olympic Team in Beijing, China, and served in the same capacity for the United States at the 2004 Olympic Games in Athens, Greece. In 2007, Dr. Burns



He also served as Deputy Commissioner of the International Olympic Committee's Medical Commission, which was responsible for all medical care at the Olympic Games in Atlanta, Sydney and Nagano. Dr. Burns is also the Medical Director of the NBA's Minnesota Timberwolves, the WNBA's Minnesota Lynx, and Team Physician for the NFL's Minnesota Vikings. His practice is at Edina Family Physicians - Allina.

Dr. Burns has lectured on sports medicine in Europe, Asia and North America and has been recognized nationally and internationally for his work. He was named Minnesota's Family Physician of the Year in 2014.

Born and raised in Grand Meadow, Minn., and a summer resident of Nisswa, Minn., he received his undergraduate degree from Hamline University in Saint Paul and earned his medical degree in 1974 from the University of Minnesota Medical School. Dr. Burns and Sharon live in Edina and have five children and nine grandchildren.

## DAN PETERSON

## **TEAM PHYSICIAN**

Total and the same of the same

Dr. Daniel Peterson is in his 19th year as a Team Physician for the Minnesota Wild. In addition to other associations, he is a member of the NHL Team Physician Society and the American Academy of Family Physicians.

Dr. Peterson is a board certified specialist in Family Medicine and Sports Medicine. A native of Mt. Iron, Minn., he also serves as an Assistant Physician for the Minnesota Vikings. Dr. Peterson has served as a Team Physician at the 2004 World Cup of Hockey and the 2004 NHL All-Star Game. He has worked in the same role with Macalester College teams (1996-2009), the Minnesota Swarm (2005-12), as well as at the World Figure Skating Championships, the Solheim Cup and U.S. Women's Open golf tournaments, and numerous football, basketball and tennis events.



After graduating from the University of Minnesota Medical School, Dr. Peterson completed his family practice residency and a sports medicine fellowship at the Hennepin County Medical Center.

In addition to his role with the Wild, Dr. Peterson is a family practice physician at Edina Family Physicians, PA, and has been named one of America's Top Family Doctors (2008-10) and was named to Minnesota Monthly's List of Best Doctors twice (2016, 2017).



# **MEDICAL TEAM**



# JOEL **BOYD**

## ORTHOPEDIC SURGEON

Dr. Joel L. Boyd is in his 20th year with the Minnesota Wild as Orthopedic Surgeon. In addition to his role with the Wild, he also serves as a Physician at TRIA Orthopaedic Center in Bloomington and is the Head Team Physician for the University of Minnesota Football team.

Dr. Boyd has also served as Team Physician for the NFL's Minnesota Vikings and is a United States Olympic Team Physician. He worked as an Olympic Team Physician for the United States men's and women's hockey teams in Nagano, Japan in 1998 and as a National Team Physician with USA Hockey at World Championships in Switzerland, Sweden and Germany. Dr. Boyd previously held the role of Co-Medical Director for the International Hockey League's (IHL) Minnesota Moose.

He completed his undergraduate work and received a Master of Science degree from Bucknell University and graduated from Temple University Medical School. Dr. Boyd completed his orthopedic training at the Cleveland Clinic Foundation and his fellowship training at the University of Western Ontario, Canada.



## BRAD **NELSON**


## ASSISTANT TEAM ORTHOPEDIC SURGEON

Dr. Brad Nelson is in his 11th year with the Minnesota Wild as Assistant Team Orthopedic Surgeon, specializing in shoulder and knee surgery. In addition to his duties with the Wild, he is the Medical Director for the University of Minnesota Athletic Department, is an Associate Professor of Orthopedic Surgery at the University of Minnesota, and also works at TRIA Orthopeadic Center in Bloomington.

Dr. Nelson has worked as the Team Physician for multiple USA Hockey teams and tournaments, including the U.S. National Team Development Program and the Under-18 World Championship camp. Over the past six years, he has also worked as the Team Physician for numerous sports teams at the University of Minnesota, including the men's and women's ice hockey programs.

Raised in Little Falls, Minn., Dr. Nelson graduated from the University of Minnesota Medical School and spent his residency at the University of Colorado. He went to the United States Military Academy for the West Point Sports Medicine Fellowship, where he was an Orthopedic Surgeon and Team Physician for the men's hockey, football, basketball and baseball teams.

Among other affiliations, Nelson is a member of the American Orthopedic Society for Sports Medicine and has written multiple research articles and book chapters.





- Set career highs in hits, shots on goal and games played. Tied career high in PIM.
- Ranked second on team in blocked shots and fourth in TOI/game.
- Recorded season-high five blocked shots at VGK (3/29).
- Registered career-best four hits at COL (1/23).
- Skated season-high 26:40 vs. LA (1/15).
- Recorded two points (1-1=2), five shots on goal and a career-best plus-4 rating at ANA
- Notched season-high six shots at VAN (10/29).
- Tallied back-to-back GWG for first career goal streak (10/25, 10/27).
- Scored GWG (SHG) vs. COL (10/27) to become fourth Wild defensemen to record GWG in consecutive games and fifth Wild defenseman to tally a SHG.
- Tallied GWG vs. LA (10/25).

### **CAREER**

- Ranks T-1st in career playoff games and T-2nd in blocked shots amongst team
- Set career highs in plus/minus rating, PIM and blocked shots in 2017-18.
- Led team in plus/minus rating (T-10th amongst NHL defensemen) and blocked shots, and ranked fourth in TOI/game in 2017-18.
- Tallied goal at SJ (4/7/18) for 100th career NHL point.
- Skated in 400th career NHL game at DAL (3/31/18).
- Set career highs in points, assists, PPA (5) and GWG in 2016-17.
- Ranked third on team in blocked shots and fourth in TOI/game in 2016-17.
- Notched career-high three assists vs. PIT (11/25/16).
- Recorded career-high seven shots vs. COL (11/19/16).
- Ranked T-1st on team in plus/minus rating, T-2nd amongst team defensemen in scoring and third in blocked shots during 2016 playoffs.
- Registered first career playoff goal and multi-point game (1-1=2) in Game 6 of 2016 Western Conference Quarterfinal vs. DAL (4/24/16, Lehtonen).
- Ranked third on team in blocked shots and fourth in TOI/game in 2015-16.
- Ranked second on team in TOI/game and third in blocked shots during 2015 playoffs.
- Set career high in TOI/game in 2014-15.
- Led team in blocked shots, ranked T-1st in plus/minus rating (T-9th amongst NHL defensemen) and second in TOI/game (18th in NHL, no one younger had a higher TOI/ game) in 2014-15.
- Skated career-high 31:54 and tied career best with six blocked shots at ARI (12/14/14).
- Tallied assist for first career playoff point in Game 1 of 2014 Western Conference Quarterfinal at COL (4/17/14).
- Ranked T-27th in NHL in TOI/game in 2013-14. Skated more than 25 minutes in a game
- Set career highs in goals and PPG in 2013-14. Ranked second on team in blocked shots.
- Made Stanley Cup Playoff debut in 2013 and ranked second on the team in TOI/game and blocked shots. TOI/game ranked first amongst NHL rookies and 10th in the NHL.
- As the voungest defenseman in the NHL in 2012-13, led rookies in TOI/game 1:38 more than any other rookie. Total was second-highest by a rookie in franchise history.
- Named to the 2013 NHL All-Rookie Team. Finished fourth in Calder Memorial Trophy voting, first amongst rookie defensemen.
- · Led NHL rookie defensemen in takeaways (18) and ranked fourth in blocked shots in 2012-
- Ranked 37th in NHL in TOI/game in 2012-13.
- Scored first NHL goal and recorded plus-2 rating vs. COL (3/14/13, Varlamov).
- Tallied an assist and skated 19:05 in NHL debut at DET (1/25/13).
- Netted four assists in 42 regular games and two goals in 14 playoff games to help Farjestads BK Karlstad win 2011 playoff championship.
- Has participated in six international tournaments for Sweden.
- Tallied three points (1-2=3) and a plus-6 rating in 10 games to help Sweden win the gold medal at 2017 IIHF World Championship.
- Scored one goal in seven games for Sweden at the 2012 IIHF World Championship.
- Notched four assists as Sweden won gold at the 2012 IIHF World Junior Championship.

OUR STATE. OUR TEAM. OUR ICE. imes 2019-2020 Minnesota wild team guide

- Helped Sweden earn silver medals at the 2010 and 2011 IIHF Under-18 World Championships.
- Represented Sweden at 2010 World Under-17 Hockey Challenge.

#### CAREER TRANSACTIONS

- Selected by Minnesota in the first round (10th overall) of the 2011 NHL Entry Draft.
- Signed through 2020-21. Becomes an unrestricted free agent 2021-22.

#### **PERSONAL**

- Enjoys making hospital visits to Children's Minnesota.
- · Lists Leonardo DiCaprio as his favorite actor.
- Loves to watch soccer (Manchester City) and play tennis with friends.
- If he had to pick two past or present players to skate with him for a 3-on-3 pond hockey tournament team, he would choose Peter Forsberg and Matt Dumba, #Ourlce

								В	ROD	IN V	S. N	HL								
TEAM	GP	G	A P	TS	+/-	PIM	TEAM	GP	G	Α	PTS	+/-	PIM	TEAM	GP	G	Α	PTS	+/-	PIM
ANA	18	2	4	6	-1	10	EDM	20	0	2	2	-3	2	PIT	12	2	5	7	-3	2
ARI	19	0	1	1	-3	4	FLA	10	2	5	7	3	2	SJ	19	2	2	4	-1	2
BOS	9	0	1	1	1	2	LA	20	2	2	4	4	2	STL	28	1	5	6	5	8
BUF	11	0	2	2	4	6	MIN	-	-	-	-	-	-	TB	10	0	1	1	1	0
CAR	11	0	1	1	4	2	MTL	12	0	3	3	1	2	TOR	12	0	1	1	-1	4
CGY	21	0	3	3	5	10	NJ	11	0	2	2	0	4	VAN	20	1	6	7	-1	6
CHI	26	2	2	4	0	10	NSH	29	3	2	5	-6	8	VGK	6	1	4	5	5	0
CBJ	14	0	2	2	-3	2	NYI	10	2	2	4	3	4	WAS	9	0	1	1	-1	0
COL	31	2	9	11	1	10	NYR	10	0	0	0	2	0	WPG	26	3	6	9	5	14 .
DAL	26	0	8	8	-1	14	OTT	12	2	3	5	6	4							
DET	1/	1	2	1	7	2	DUI	10	n	2	2	1	2							

### **BRODIN'S CAREER HIGHLIGHTS**

+/-. Game: 4 - at ANA. 11/9/18 **Goals. Game:** 1-28 times Assists. Game: 3 - two times **Shots. Game:** 7 – vs. COL. 11/19/16 Points. Game: 3 - two times **TOI, Game:** 31:54 – at ARI, 12/13/14 PIM. Game: 4 - five times **Goal Streak:** 2g - 10/25 - 10/27/18

**Assist Streak:** 4g - 2/16-2/22/15 **Point Streak:** 4g - 2/16 - 2/22/15Career Hat Tricks: None Career Shootout: 0-0

		В	RODI	N'S	PRO	FESS	ION.	AL C	ARE	ER						
SEASON	TEAM	LEAGUE	GP	G	Α	PTS	+/-	PIM	PP	SH	GW	S	\$%	BS	Н	TOI
2012-13	MINNESOTA	NHL	45	2	9	11	3	10	1	0	0	51	3.9	60	17	23:12
	Houston	AHL	9	2	2	4	2	4	0	0	0	13	15.4	-	-	_
2013-14	MINNESOTA	NHL	79	8	11	19	0	22	3	0	0	74	10.8	117	33	23:54
2014-15	MINNESOTA	NHL	71	3	14	17	21	8	0	0	1	95	3.2	128	31	24:10
2015-16	MINNESOTA	NHL	68	2	5		-5	18	0	0	0	58	3.4	110	34	20:25
2016-17	MINNESOTA	NHL	68	3	22	25	5	20	2	0	2	85	3.5	89	20	19:34
2017-18	MINNESOTA	NHL	73	6	15	21	23	30	0	0	1	77	7.8	139	34	21:36
2018-19	MINNESOTA	NHL	82	4	14	18	-15	30	0	1	2	111	3.6	135	61	20:33
WILD/NHL 1	TOTALS		486	28	90	118	32	138	6	1	6	551	5.1	778	230	21:52

		BRODII	N'S PI	ROF	ESS	IONA	L PL	.AYO	FF C	AREI	ER					
SEASON	TEAM	LEAGUE	GP	G	Α	PTS	+/-	PIM	PP	SH	GW	S	\$%	BS	Н	TOI
2012-13	MINNESOTA	NHL	5	0	0	0	-3	0	0	0	0	3	0.0	13	7	26:23
2013-14	MINNESOTA	NHL	13	0	2	2	3	12	0	0	0	- 11	0.0	16	9	23:38
2014-15	MINNESOTA	NHL	10	0	0	0	-2	0	0	0	0	3	0.0	17	8	21:53
2015-16	MINNESOTA	NHL	6	1	2	3	3	0	0	0	0	1	100.0	15	2	20:36
2016-17	MINNESOTA	NHL	5	0	1	1	-3	0	0	0	0	5	0.0	7	1	19:00
2017-18	MINNESOTA	NHL	5	0	2	2	-3	2	0	0	0	9	0.0	11	2	24:42
WILD/NHL 1	TOTALS		44	1	7	8	-5	14	0	0	0	32	3.1	79	29	22:44



- · Ranked fourth on team in hits.
- Recorded season-high four shots at ARI (3/31).
- Notched season-high two points (1-1=2) and tied season best with plus-2 rating at FLA (3/8).
- Skated season-high 15:54 vs. LA (1/15).
- Registered season-high five hits vs. TOR (12/1) and at EDM (12/7).
- Tallied first goal with Wild and plus-2 rating at STL (11/3) 11th Minnesota-born
  player to score a goal with the Wild.
- Recorded an assist vs. TB (10/20) for first point with Wild.
- Led team with four hits vs. CHI (10/11) 27th Minnesota-born player to player for the Wild.

### **CAREER**

- Appeared in 300th career NHL game at DET (2/13/18).
- Skated in all four playoff games with Anaheim in 2018.
- Set career high in PIM and led team with seven fighting majors in 2016-17.
- Ranked second on team in PIM and fifth in hits in 2016-17.
- Recorded first career SHG at NYI (11/1/16) and first career GWG at NYI (11/14/16).
- Set career highs in games played, goals, points, plus/minus rating, shots on goal, blocked shots and hits in 2015-16.
- Led team in PIM and fighting majors and ranked third in plus/minus rating in 2015-16.
- Appeared in 24 Stanley Cup Playoff games with Tampa Bay including all six games of 2015 Stanley Cup Final.
- Tallied first career playoff goal in Game 2 of 2015 Eastern Conference Semifinal at MTL (5/3/15, Price).
- Recorded a career-high, three-game point streak (1-3=4, 3/22-3/26/15).
- Skated a career-high 18:39 vs. WSH (12/12/15).
- Recorded an assist in Stanley Cup Playoff debut in Game 1 of 2014 Eastern Conference Quarterfinal vs. MTL (4/16/14).
- Tallied career-high two goals at FLA (12/23/13).
- Scored first career NHL goal at ARI (11/16/13, Smith).
- Led team rookies in goals and scoring during AHL playoffs in 2012-13. Ranked second in goals and scoring amongst team rookies during the regular season.
- Registered two points (1-1=2) in six games for the United States at the 2012 IIHF World Championship.
- Tallied assist for first career NHL point at WPG (4/7/12).
- Made NHL debut vs. WPG (3/31/12).
- Led team in goals and PIM and ranked third in scoring in 2011-12.
- Named to All-WCHA First Team in 2011-12.
- Won 2011 National Championship with the University of Minnesota Duluth at Xcel Energy Center (4/9/11). Tallied an assist in championship game.
- Named Most Outstanding Player of 2011 Frozen Four.
- Named to the WCHA All-Rookie Team in 2010-11.
- Ranked third on team in PIM and fourth in goals and scoring in 2010-11.

### CAREER TRANSACTIONS

- Signed by Minnesota as a free agent, July 1, 2018; Claimed off waivers by Anaheim, January 14, 2018; Signed as
  a free agent by Tampa Bay, March 28, 2012.
- Signed through 2019-20 season. Becomes an unrestricted free agent 2020-21.

#### PERSONAL

- Wife, Lexi, and two children: daughter, Lily and son, Booker.
- His father, Ted, played eight seasons as a running back with the Minnesota Vikings (1979-86).
- Charitable interests include Hockey Is For Everyone and helping the Minnesota Wild Foundation.
- If he had to pick two past or present players to skate with him for a 3-on-3 pond hockey tournament team, he
  would choose Jarome Iginla and Wayne Gretzky, #Ourlce

								В	ROW	N۱	/S. N	HL								
TEAM	GP	G	A PT	S	+/-	PIM	TEAM	GP	G	Α	PTS	+/-	PIM	TEAM	GP	G	Α	PTS	+/-	PIM
ANA	11	1	3	4	5	9	EDM	11	0	2	2	-3	4	PIT	8	0	0	0	-2	4
ARI	11	1	1	2	-5	7	FLA	17	4	4	8	1	23	SJ	13	0	4	4	2	5
BOS	15	1	2	3	-3	10	LA	10	0	1	1	-1	2	STL	9	1	1	2	3	0
BUF	13	1	1	2	0	4	MIN	8	0	0	0	-3	5	TB	2	0	1	1	- 1	2
CAR	14	2	1	3	2	4	MTL	20	1	2	3	1	12	TOR	18	0	0	0	-4	12
CGY	12	0	0	0	-5	7	NJ	11	0	2	2	1	4	VAN	7	0	2	2	0	0
CHI	10	0	0	0	4	4	NSH	11	1	1	2	-1	21	VGK	2	0	0	0	0	0
CBJ	11	1	2	3	2	0	NYI	13	2	1	3	2	9	WAS	13	0	3	3	-7	9
COL	10	0	2	2	-1	7	NYR	11	2	2	4	7	9	WPG	13	0	4	4	5	15
DAL	14	0	0	0	-8	0	OTT	17	2	4	6	1	7							
DET	20	3	3	6	4	19	PHI	10	0	0	0	-3	7							1

### BROWN'S CAREER HIGHLIGHTS

**Goals, Game:** 2 – at FLA, 12/23/13

Assists, Game: 2 – two times

Points. Game: 2 – seven times

PIM. Game: 12 – two times

+/-, Game: 2 – 14 times Shots, Game: 7 – vs. OTT, 12/10/15 TOI. Game: 18:39 – vs. WSH. 12/12/15

Goal Streak: None

**Assist Streak:** 3g - 3/22 - 3/26/15 **Point Streak:** 3g - 3/22 - 3/26/15

Career Hat Tricks: None Career Shootout: 0-0

			BROW	/n's	PR	OFES	SSIO	NAL	CAR	REEF	ł						
SEASON	TEAM	LEAGUE	GP	G	Α	PTS	+/-	PIM	PP	SH	GW	S	\$%	BS	Н	TOI	F0%
2008-09	Waterloo	USHL	36	14	22	36	15	28	4	0	3	71	19.7	_	_	_	-
2009-10	Waterloo	USHL	60	34	43	77	64	37	7	1	6	234	14.5	_	_	_	_
2010-11	U. Minnesota-Duluth	WCHA	42	16	21	37	-	50	-	-	-	-	-	_	_	_	
2011-12	TAMPA BAY	NHL	5	0	1	1	2	0	0	0	0	13	0.0	3	2	13:51	
	U. Minnesota-Duluth	WCHA	39	24	23	47	_	59	_	_	_	_	_	_			
2012-13	Syracuse	AHL	51	10	18	28	-3	27	2	0	2	111	9.0	_	_		
2013-14	TAMPA BAY	NHL	63	4	15	19	-9	6	0	0	0	113	3.5	32	70	13:02	31.8
	Syracuse	AHL	13	4	6	10	5	24	1	0	0	42	9.5	_			
2014-15	TAMPA BAY	NHL	52	3	6	9	-2	30	0	0	0	74	4.1	20	43	10:36	46.2
2015-16	TAMPA BAY	NHL	78	8	14	22	16	59	0	0	0	140	5.7	40	103	13:22	46.0
2016-17	TAMPA BAY	NHL	64	3	3	6	-7	73	0	1	1	67	4.5	25	103	10:22	31.6
2017-18	TAMPA BAY	NHL	24	1	3	4	-1	12	0	0	1	18	5.6	14	41	9:22	43.6
	ANAHEIM	NHL	23	1	2	3	-4	12	0	0	0	22	4.5	9	30	8:46	_
2018-19	MINNESOTA	NHL	56	3	5	8	0	29	0	0	0	56	5.4	16	99	9:10	27.8
	lowa	AHL	6	3	3	6	3	4	0	0	0	22	13.6	_	_	_	
WILD TOTAL	S		56	3	5	8	0	29	0	0	0	56	5.4	16	99	9:10	27.8.
NHL TOTALS			365	23	49	72	-5	221	0	1	2	503	4.6	159	491	11:12	40.3

		DRUW	IGNI	rhui	LEG	וטופ	NAL	PLAT	UFF	' GA	NEER	<u> </u>					
YEAR	TEAM	LEAGUE	GP	G	Α	PTS	+/-	PIM	PP	SH	GW	S	\$%	BS	Н	TOI	F0%
2012-13	Syracuse	AHL	18	4	5	9	3	18	0	0	1	22	18.2	-	_	-	~ ~
2013-14	TAMPA BAY	NHL	4	0	2	2	-3	0	0	0	0	5	0.0	3	9	14:60	_
2014-15	TAMPA BAY	NHL	24	1	1	2	-5	0	0	0	0	39	2.6	15	46	12:21	20.0
2015-16	TAMPA BAY	NHL	9	0	2	2	0	2	0	0	0	6	0.0	5	22	10:35	100.0
2017-18	ANAHEIM	NHL	4	0	0	0	-2	0	0	0	0	4	0.0	0	5	29:01	
NHL TOTALS			41	1	5	6	-10	2	0	0	0	54	1.9	23	82	11:43	33.3



- Tallied 16 points (4-12=16) and six multi-point games in 22 games with the Wild.
   Led NHL rookies in scoring and ranked second with 64 shots on goal after being acquired by Minnesota.
- Ranked T-2nd amongst NHL rookies in shots/game (2.5) and seventh in shots on goal.
- Skated career-high 21:11 and attempted 11 shots vs. NSH (3/25).
- Notched career-high four hits at CAR (3/23).
- Collected two assists vs. NYI (3/17) and two goals vs. NYR (3/16) first time in career with consecutive multi-point games.
- Recorded career-best, five-game point streak (2-5=7, 2/21/-3/2) T-2nd longest point streak to start career with Wild.
- Scored first career GWG in 2-1 OT win vs. STL (2/24).
- Tallied two assists in Wild debut at NYR (2/21) 11th player in team history to record a multi-point game in debut.
- Registered career-high seven shots vs. WSH (1/10).
- Tallied two goals at CAR (12/23).

#### **CAREER**

- Made Stanley Cup Playoff debut in Game 2 of 2018 Eastern Conference Quarterfinal vs. TOR (4/14/18).
- Recorded three points (1-2=3) in NHL debut vs. CBJ (3/19/18, Korpisalo) to become the second player in Bruins history to record three points in NHL debut.
- Played three seasons at Harvard University (2015-18) and tallied 104 points (60-44=104) in 97 games to become the 32nd player in school history to top the 100-point mark.
- One of three finalists for the 2018 Hobey Baker Award.
- Named both the Ivy League and ECAC Player of the Year in 2017-18 and named First Team All-Ivy and All-ECAC.
- Led the NCAA with .90 goals per game in 2017-18.
- Recorded a 14-game point streak (14-8=22, 10/2917-1/6/18) to begin the 2017-18 season.
- Led team in goals and scoring and ranked T-1st in PPG in 2017-18. Recorded three
  hat tricks during his junior season. Ranked second in the ECAC goals and fourth
  in scoring.
- Named Ivy League Player of the Year, First Team All-Ivy, ECAC Second Team and ECAC All-Tournament Team in 2016-17.
- Ranked second on team in goals and T-4th in scoring in 2016-17. Goal total ranked T-4th in the ECAC.
- Led team freshman and ranked T-3rd in goals and T-4th in scoring in 2015-16.
- · Has represented the United States in two international tournaments.
- Played for Team USA at the 2018 Olympic Games in Pyeongchang, South Korea, and recorded six points (5-1=6) in five games and was roommates with Jordan Greenway. Goal total led the United States and ranked T-1st in the Olympics.
- Helped the United States win a bronze medal at the 2016 IIHF World Junior Championship tallying four points (3-1=4) in seven games.
- Named to the High School All-USA Hockey First Team in 2014-15.

#### CAREER TRANSACTIONS

- Acquired by Minnesota along with a fourth round selection (later traded to Carolina Carolina selected Cade Webber) in the 2019 NHL Entry Draft from Boston in exchange for Charlie Coyle, Feb. 20, 2019; Selected by Boston in the second round (56th overall) of the 2014 NHL Entry Draft.
- Signed through 2020-21. Becomes a restricted free agent 2021-22.

### **PERSONAL**

- Charitable interests include the Corey C. Griffin Foundation, youth hockey initiatives and hospital visits.
- His father, Ted, recorded 347 points (150-197=347) in 796 career NHL games with eight teams during 13 seasons, and was the head Coach at Harvard when Ryan played there.
- The first job he ever held was lobstering.
- If he had to pick two past or present players to skate with him for a 3-on-3 pond hockey tournament team, he
  would choose Brett Hull and Ray Bourque. #Ourlce

								DI	DNA.	TO 1	IS. N	IHL								
TEAM	GP	G	A PT	S	+/-	PIM	TEAM	GP	G	Α	PTS	+/-	PIM	TEAM	GP	G	Α	PTS	+/-	PIM
ANA	1	0	0	0	0	0	EDM	1	0	0	0	-1	0	PIT	1	0	0	0	-1	0
ARI	2	0	1	1	-2	0	FLA	5	2	2	4	0	0	SJ	1	0	0	0	-1	0
BOS	1	0	0	0	-2	0	LA	-	-	-	-	-	-	STL	3	2	0	2	0	0
BUF	4	1	0	1	-3	0	MIN	2	0	0	0	1	0	TB	4	0	2	2	3	2
CAR	3	2	0	2	-4	0	MTL	3	0	0	0	-1	0	TOR	2	1	1	2	1	0
CGY	3	1	1	2	1	2	NJ	1	0	0	0	-1	0	VAN	1	0	0	0	0	0
CHI	-	-	-	-	-	-	NSH	4	0	0	0	-1	0	VGK	1	0	1	1	0	0
CBJ	1	1	2	3	0	0	NYI	2	0	2	2	0	0	WAS	3	1	2	3	2	0
COL	1	0	0	0	-3	0	NYR	2	2	2	4	3	4	WPG	3	1	2	3	1	0,
DAL	3	0	0	0	-2	0	OTT	4	0	0	0	-2	0							-
DET	3	1	1	2	1	0	PHI	3	0	0	0	-2	0							

## DONATO'S CAREER HIGHLIGHTS +/-, Game: 3 - vs. FLA. 3/31/18

Goals, Game: 2 – two times Assists, Game: 2 – six times Points, Game: 3 – vs. CBJ, 3/19/18 PIM. Game: 4 –at NYR. 2/21/19

Shots, Game: 7 – vs. WSH, 1/10/19 TOI, Game: 21:11 – vs. NSH, 3/25/19 Goal Streak: 2g – 3/19-3/21/18 Assist Streak: 2g – 2/21-2/22/19
Point Streak: 5g – 2/21-3/2/19
Career Hat Tricks: None
Career Shootout: 2-4

		D	ONA	TO'S	PR	OFE	SSIO	NAL	CAF	REEI	}						•
SEASON	TEAM	LEAGUE	GP	G	A	PTS	+/-	PIM	PP	SH	GW	S	\$%	BS	Н	TOI	FO%
2015-16	Harvard	ECAC	32	13	8	21	4	26	2	0	0	103	12.6	-	-	_	— j
2016-17	Harvard	ECAC	36	21	19	40	19	25	4	3	2	184	11.4	_	-	_	
2017-18	BOSTON	NHL	12	5	4	9	2	2	2	0	0	24	20.8	2	6	14:42	75.0
	Harvard	ECAC	29	26	17	43	15	10	7	1	3	175	14.8	_	_	_	
2018-19	BOSTON	NHL	34	6	3	9	-11	2	3	0	0	75	8.0	10	15	12:30	41.2
	MINNESOTA	NHL	22	4	12	16	-4	4	0	0	1	64	6.3	11	9	15:33	36.4
	Providence	AHL	18	7	5	12	-1	7	2	0	2	58	12.1	-	-	-	_ :
	lowa	AHL	3	2	3	5	1	4	0	0	1	7	28.6	_	-	_	_ :
WILD TOTAL	LS		22	4	12	16	-4	4	0	0	1	64	6.3	11	9	15:33	36.4
NHL TOTALS	S		68	15	19	34	-13	8	5	0	1	163	9.2	23	30	13:52	52.3

}		DONAT	ro's r	PRO	ES	SIO	NAL	PLAY	/OFF	· CA	REEF	ł					
YEAR	TEAM	LEAGUE	GP	G	A	PTS	+/-	PIM	PP	SH	GW	S	\$%	BS	Н	TOI	F0%
2017-18	BOSTON	NHL	3	0	0	0	-3	0	0	0	0	7	0.0	0	2	11:50	0.0
NHL TOTALS	š		3	0	0	0	-3	0	0	0	0	7	0.0	0	2	11:50	0.0



- Led NHL goalies in games played (tied career high) and ranked T-1st with 19 road wins.
- One of three goalies to win 30 games in each of the last five seasons (Holtby, Rinne).
- Stopped 35-of-37 shots in 3-2 win at VGK (3/29) to become franchise leader in road wins (78).
- Made 25 saves in 3-0 win at TB (3/9).
- Named NHL Third Star (1/28).
- Made third NHL All-Star Game appearance most in franchise history (2019, 2017 and 2016).
- Made 32 saves in 1-0 win at MTL (1/7).
- Played in 261st game with the Wild at WPG (12/29) second most in franchise history.
- Made 30 saves vs. FLA (12/13) in 251st start with the Wild second most in team history (Backstrom-391).
- Tallied assist vs. LA (10/25) to become franchise leader in goalie assists (6).
- Faced career-high 57 shots (franchise record) and tied career high with 52 saves vs. CAR (10/13).

#### CAREER

- Since Jan. 15, 2015, is 165-98-26 with a 2.32 GAA, a .920 SV% and 22 shutouts in 298 games with Minnesota. Leads the NHL in games played, ranks second in wins and GAA, T-2nd in shutouts and T-3rd in SV% during that span (min. 150 games).
- Franchise leader in games played, wins, losses and shutouts in playoffs.
- Ranked T-2nd amongst NHL goalies with a career-high three assists, T-4th in shutouts and sixth in wins in 2017-18
- Made 44 saves in 3-0 win vs. CHI (2/11/18) most saves in a shutout in his career.
- Appeared in 400th career NHL game vs. ARI (2/8/18) and made 400th career NHL start vs. EDM (4/2/18).
- Stopped 107 consecutive shots during career-best/franchise-record 195:54 shutout streak (11/8-11/16/17). Third goalie since 1967-68 to record three consecutive shutouts multiple times in career (Elliott-3x. Dubryk-2x. Luongo-2x).
- One of four NHL goalies to earn 25-plus wins in their first five seasons with a team (NHL Stats): Tony
  Esposito (CHI, 9), Henrik Lundqvist (NYR, 7), Roberto Luongo (VAN, 6), Devan Dubnyk (MIN, 5).
- Stopped all 28 shots faced in Game 4 of 2017 Western Conference Quarterfinal at STL (4/19/17) for second career playoff shutout.
- Established career highs in wins, shots faced and saves in 2016-17. Set franchise record and ranked fourth in the NHL in wins.
- Posted career highs and franchise records with a 10-game win streak (12/4-12/29/16) and 14-game point streak (12-0-2, 11/23-12/29/16).
- Recorded three consecutive shutouts and a shutout streak of 183:16 (10/25-10/29/16).
- Set career highs in games played and minutes in 2015-16.
- Ranked T-1st in NHL in games played, third in minutes, T-4th in shutouts and 10th in wins in 2015-16.
- Named NHL Second Star of March in 2016 after going 10-2-1 with a 2.06 GAA, a .927 SV% and one shutout in 14 games.
- Won the 2015 Bill Masterton Memorial Trophy, finished third in Vezina Trophy voting and fourth in Hart Trophy voting and named to the NHL's Second All-Star Team.
- Made 17 saves to record first career playoff shutout in Game 3 of 2015 Western Conference Quarterfinal vs. STL (4/20/15).
- Made 19 saves in Game 1 of 2015 Western Conference Quarterfinal at STL (4/16/15) to become first
  goalie in franchise history to win playoff debut.
- Set career highs in GAA, SV%, shutouts and assists in 2014-15.
- Ranked second in the NHL in GAA and SV%. T-4th in shutouts and T-6th in wins in 2014-15.
- His 39 straight starts (1/13-4/7/15) were the most by an NHL goalie since Evgeni Nabokov made 43 straight starts for San Jose in 2007-08.
- Set team record for best SV% in a season, second in GAA and T-2nd in shutouts in 2014-15.
- Went 15-2-1 with a 1.53 GAA, a .949 SV% and three shutouts in 19 road starts with the Wild in 2014-15.
- Named NHL's Third Star of March and NHL's First Star of February during 2014-15 season.
- With Minnesota in 2014-15, became fastest goaltender to post four shutouts (nine games) and five shutouts (16 games) with a team since 1967-68.
- After overnight flight, stopped all 18 shots faced in first Wild start at BUF (1/15/15) to become first
  goaltender in franchise history to record a shutout and win his team debut.
- Stopped all 37 shots faced for first career shutout at NSH (2/7/11).
- Set career highs with 52 saves and 55 shots faced in a 4-3 shootout win at LA (4/10/10).
- Earned first career NHL win in a 3-2 shootout victory vs. DET (3/19/10).
- Made NHL debut in relief effort at VAN (11/28/09)
- . Has represented Canada at six international tournaments.
- Went 4-0 with a 1.48 GAA and a .913 SV% at the 2013 IIHF World Championship. Played in two games at the 2012 IIHF World Championship. Appeared in one contest at the 2011 IIHF World Championship. Did not play at the 2010 IIHF World Championship.
- Won a gold medal at the 2012 Spengler Cup and the 2006 IIHF World Junior Championship.
- · Led the AHL in games played and minutes during 2008-09 season.
- Named an ECHL All-Star in 2006-07.
- Named the Kamloops Blazers' Player of the Year in 2004-05 and 2005-06 and Rookie of the Year in 2002-03
- 2004 Canadian Major Junior Scholastic Player of the Year.

### **CAREER TRANSACTIONS**

- Acquired by Minnesota from Arizona in exchange for a third-round selection (Brendan Warren) in the 2015 NHL Entry Draft, Jan. 14, 2015;
   Acquired by Montreal from Nashville for future considerations, March 5, 2014; Acquired by Nashville from Edmonton in exchange for Matt Hendricks, Jan. 15, 2014; Selected by Edmonton in the first round (14th overall) of the 2004 NHL Entry Draft.
- Signed through 2020-21. Becomes an unrestricted free agent 2021-22.

### **PERSONAL**

- Wife, Jennifer, and three sons: Nate, Parker and Dawson
- Charitable interests include Gillette Children's (Hockey Kids 4 Kids) and United Heroes League.
- · His favorite TV show to binge watch is Stranger Things.
- If he had to pick two past or present players to skate with him for a 3-on-3 pond hockey tournament team, he would choose Sidney Crosby and Nathan MacKinnon. #Ourlce

							D	UBNYK	VS.	NHL							
TEAM	GP	W-L-OT	GAA	SHO	SV%	TEAM	GP	W-L-OT	GAA	SHO	SV%	TEAM	GP	W-L-OT	GAA	SHO	SV%
ANA	20	7-9-2	2.04	1	0.924	EDM	13	9-4-0	1.70	2	0.932	PIT	12	5-7-0	2.87	0	0.914
ARI	20	7-8-4	2.76	0	0.907	FLA	11	9-2-0	1.64	0	0.937	SJ	23	10-11-2	2.95	0	0.904
BOS	8	2-6-0	3.67	2	0.893	LA	17	9-5-2	2.33	0	0.926	STL	27	12-13-2	2.96	0	0.901
BUF	9	5-3-1	2.21	2	0.925	MIN	7	1-4-1	2.86	0	0.908	TB	8	4-2-1	1.65	2	0.937
CAR	12	7-3-1	3.07	0	0.909	MTL	11	9-1-1	1.90	2	0.939	TOR	11	6-3-1	2.72	1	0.910
CGY	27	12-8-4	2.21	2	0.924	NJ	8	2-1-4	3.52	0	0.875	VAN	29	13-10-4	2.51	3	0.919
CHI	26	14-9-0	2.77	2	0.919	NSH	25	13-7-4	2.17	2	0.928	VGK	5	4-0-1	1.77	0	0.946
CBJ	22	11-7-3	2.37	2	0.920	NYI	10	5-5-0	3.06	0	0.909	WAS	10	3-6-1	3.53	0	0.878
COL	34	18-13-1	2.38	4	0.924	NYR	8	5-3-0	2.14	0	0.925	WPG	21	12-8-1	2.50	0	0.915
DAL	22	8-10-3	2.67	1	0.913	OTT	7	3-1-1	2.69	0	0.896						
DFT	15	6-4-4	2.77	n	0.907	PHI	12	4-7-1	2.67	3	0.915						

### **DUBNYK'S CAREER HIGHLIGHTS**

Saves, Game: 52 – two times

**Shots Faced, Game:** 57 – vs. CAR, 10/13/18 **Goals Allowed, Game:** 7 – vs. STL, 12/21/09

**Consecutive Starts:** 39g - 1/13-4/7/15 **Winning Streak:** 10g - 12/4-12/29/16

**Point Streak:** 14g – 11/23-12/29/16

**Losing Streak:** 5g - 11/7 - 11/15/03


Winless Streak: 10g – 12/21/09-3/15/10 (0-8-2) Shutout Streak: 195:54 – 11/8-11/16/17

**Shutouts:** 31– last, at TB, 3/7/19

Career Shootout Record: 20-25 (108/165, .655 SV%)

					ESSIC							
SEASON	TEAM	LEAGUE	GP	W	L	OT	GA	GAA	SV	SV%	SO	MIN
2006-07	Wilkes-Barre	AHL	4	2	11	0	10	2.94	59	0.855	0	204
	Stockton	ECHL	43	24	11	7	108	2.56	1,264	0.921	2	2,529
2007-08	Springfield	AHL	33	9	17	0	92	3.12	869	0.904	0	1,772
2008-09	Springfield	AHL	62	18	41	2	180	2.97	1,550	0.910	3	3,635
2009-10	EDMONTON	NHL	19	4	10	2	64	3.57	515	0.889	0	1,075
	Springfield	AHL	33	13	17	2	100	3.02	1,077	0.915	0	1,985
2010-11	EDMONTON	NHL	35	12	13	8	93	2.71	1,010	0.916	2	2,061
2011-12	EDMONTON	NHL	47	20	20	3	118	2.67	1,262	0.914	2	2,653
2012-13	EDMONTON	NHL	38	14	16	6	90	2.57	1,042	0.920	2	2,101
2013-14	EDMONTON	NHL	32	11	17	2	94	3.36	791	0.894	2	1,678
	NASHVILLE	NHL	2	0	1	1	9	4.35	51	0.850	0	124
	Hamilton	AHL	8	2	5	0	23	3.33	191	0.893	0	415
2014-15	ARIZONA	NHL	19	9	5	2	47	2.72	514	0.916	1	1,035
	MINNESOTA	NHL	39	27	9	2	68	1.78	996	0.936	5	2,293
2015-16	MINNESOTA	NHL	67	32	26	6	150	2.33	1,679	0.918	5	3,861
2016-17	MINNESOTA	NHL	65	40	19	5	141	2.25	1,701	0.923	5	3,758
2017-18	MINNESOTA	NHL	60	35	16	7	145	2.52	1,624	0.918	5	3,450
2018-19	MINNESOTA	NHL	67	31	28	6	163	2.54	1,714	0.913	2	3,855
WILD TOTAL	.S		298	165	98	26	667	2.32	7,714	0.920	22	17,218
NHL TOTALS	;		490	235	180	50	1,182	2.54	14,081	0.916	31	27,944

	DORNAK.2	PKUFE	SSIUN	AL PLA	YUFFL	<u> Jakeer</u>	i ,			
TEAM	LEAGUE	GP	W	L	GA	GAA	SV	SV%	SO	MIN
Stockton	ECHL	6	2	4	18	2.73	188	0.913	0	395
MINNESOTA	NHL	10	4	6	24	2.53	236	0.908	1	570
MINNESOTA	NHL	6	2	4	20	3.34	143	0.877	0	359
MINNESOTA	NHL	5	1	4	10	1.86	123	0.925	1	322
MINNESOTA	NHL	5	1	4	14	3.39	138	0.908	0	248
OTALS		26	8	18	68	2.72	640	0.904	2	1,499
	Stockton MINNESOTA MINNESOTA MINNESOTA MINNESOTA	TEAM LEAGUE Stockton ECHL MINNESOTA NHL MINNESOTA NHL MINNESOTA NHL MINNESOTA NHL MINNESOTA NHL	TEAM         LEAGUE         GP           Stockton         ECHL         6           MINNESOTA         NHL         10           MINNESOTA         NHL         6           MINNESOTA         NHL         5           MINNESOTA         NHL         5	TEAM         LEAGUE         GP         W           Stockton         ECHL         6         2           MINNESOTA         NHL         10         4           MINNESOTA         NHL         6         2           MINNESOTA         NHL         5         1           MINNESOTA         NHL         5         1	TEAM         LEAGUE         GP         W         L           Stockton         ECHL         6         2         4           MINNESOTA         NHL         10         4         6           MINNESOTA         NHL         6         2         4           MINNESOTA         NHL         5         1         4           MINNESOTA         NHL         5         1         4	TEAM         LEAGUE         GP         W         L         GA           Stockton         ECHL         6         2         4         18           MINNESOTA         NHL         10         4         6         24           MINNESOTA         NHL         6         2         4         20           MINNESOTA         NHL         5         1         4         10           MINNESOTA         NHL         5         1         4         14	TEAM         LEAGUE         GP         W         L         GA         GAA           Stockton         ECHL         6         2         4         18         2.73           MINNESOTA         NHL         10         4         6         24         2.53           MINNESOTA         NHL         6         2         4         20         3.34           MINNESOTA         NHL         5         1         4         10         1.86           MINNESOTA         NHL         5         1         4         14         3.39	Stockton         ECHL         6         2         4         18         2.73         188           MINNESOTA         NHL         10         4         6         24         2.53         236           MINNESOTA         NHL         6         2         4         20         3.34         143           MINNESOTA         NHL         5         1         4         10         1.86         123           MINNESOTA         NHL         5         1         4         14         3.39         138	TEAM         LEAGUE         GP         W         L         GA         GAA         SV         SV%           Stockton         ECHL         6         2         4         18         2.73         188         0.913           MINNESOTA         NHL         10         4         6         24         2.53         236         0.908           MINNESOTA         NHL         6         2         4         20         3.34         143         0.877           MINNESOTA         NHL         5         1         4         10         1.86         123         0.925           MINNESOTA         NHL         5         1         4         14         3.39         138         0.908	TEAM         LEAGUE         GP         W         L         GA         GAA         SV         SV%         SO           Stockton         ECHL         6         2         4         18         2.73         188         0.913         0           MINNESOTA         NHL         10         4         6         24         2.53         236         0.908         1           MINNESOTA         NHL         6         2         4         20         3.34         143         0.877         0           MINNESOTA         NHL         5         1         4         10         1.86         123         0.925         1           MINNESOTA         NHL         5         1         4         14         3.39         138         0.908         0



- Had surgery to repair right pectoralis muscle (12/26) and missed remainder of the season.
- Led NHL defensemen in goals and PPG and ranked T-6th in shots at time of injury (12/15).
- Ranked T-4th in PPG and T-17th in goals amongst NHL defensemen.
- One of five defensemen since 2005-06 to have three consecutive 10-plus goal seasons before
- Tallied two goals vs. OTT (11/21) to become the sixth NHL defenseman since 1989-90 to record 10 or more goals through his team's first 22 games.
- Recorded career-best, seven-game point streak (5-5=10, 11/13-11/27) to tie the team record by a defenseman
- Notched season-high seven shots at CHI (11/18) one shy of career high.
- Recorded career-high, three-game goal streak (3-1=4, 11/13-11/17) to tie franchise record by a defenseman
- Skated season-high 27:32 at STL (11/11).
- Recorded career-high seven hits at COL (10/4).

#### CAREER

- Led NHL defensemen in goals (19) and ranked T-1st in PPG (8) during 2018 calendar year.
- Led team in TOI/game (fifth in NHL) and ranked second in hits during 2018 playoffs.
- Set career highs in games played, goals, points, GWG, assists, PPA (10), TOI/game, shots, hits and blocked shots in 2017-18. Point total ranked third all-time amongst team defensemen.
- Ranked T-1st amongst NHL defensemen in overtime goals (2), T-4th in GWG, T-10th in goals and 19th in scoring in 2017-18.
- Ranked second on team in plus/minus rating and hits. T-2nd in GWG, third in TOI/game and assists, fourth in blocked shots, T-4th in multi-point games (10) and fifth in scoring in 2017-18.
- Tallied four points (1-3=4) vs. DAL (3/29/18) to establish a career high and franchise record for points in a game by a defenseman.
- Notched 100th career NHL point with an assist at CHI (1/10/18).
- Skated career-best 31:02 vs. CGY (12/12/17).
- Led team in hits and ranked third in TOI/game during 2017 playoffs.
- Led team defensemen in goals and ranked T-6th amongst NHL defensemen in PPG in 2016-17. Ranked third on team in TOI/game and PIM. T-3rd in PPG and fifth in hits and blocked shots.
- Finished T-3rd on team in PPG and fourth in PIM in 2015-16. Ranked second amongst team defensemen in goals and shots and third in scoring.
- Ranked T-8th in PPG and T-13th in GWG amongst NHL defensemen in 2015-16.
- Registered nine shots at TB (1/2/16) to set franchise record for most shots in a game by a
- Tallied GWG in consecutive games for first career goal streak (12/3-12/5/15).
- Ranked T-1st in scoring amongst team defensemen. T-1st on team in PPG and second in hits during 2015 playoffs. Led NHL rookie defensemen in hits and shots on goal and ranked T-1st amongst all NHL defensemen in PPG.
- Registered PPG in Stanley Cup Playoff debut Game 1 of 2015 Western Conference Quarterfinal at STL (4/16/15, Allen).
- · Led NHL rookie defensemen in plus/minus rating, ranked third in goals and fifth in scoring and shots on goal in 2014-15.
- Set a franchise record plus/minus rating by a rookie defenseman in 2014-15.
- Tallied first career overtime goal and blocked a career-high five shots at NSH (3/17/15) fastest overtime goal scored on the road in team history (22 seconds).
- Recorded two assists and plus-4 rating in 2015 AHL All-Star Game (1/26/15).
- Collected first NHL assist vs. CAR (10/24/13).
- Recorded first career NHL goal vs. DAL (10/12/13, Ellis).
- Made NHL debut vs. ANA (10/5/13) to become second-voungest defensemen to make his debut with the Wild (19 years, 72 days).
- Led the WHL in plus/minus rating and WHL defensemen in goals and ranked second in scoring during 2014 playoffs.
- Began 2012-13 season with Minnesota but did not appear in an NHL game before he was reassigned to Red Deer (1/12/13).
- Tallied two points (1-1=2) and a plus-8 rating in 10 games as Canada won the gold medal at 2016 IIHF World Championship. Ranked T-4th amongst tournament defensemen in plus/minus
- Served as an alternate captain, recorded an assist and led team defensemen with a plus-4 rating in seven games with Team Canada at 2014 IIHF World Junior Championship.
- Captain of Team Canada at 2012 IHF Under-18 World Championship, Recorded tournamentbest 12 points (5-7=12) in seven games and named Best Defenseman of tournament as Canada captured a bronze medal.

- Captained Canada at the 2011 Under-18 Ivan Hlinka Memorial Tournament and recorded three points (2-1=3) in five games to help Canada capture gold.
- Led WHL defensemen in goals and ranked sixth in points in 2011-12. His nine PPG led Red Deer.
- Named WHL rookie of the year in 2010-11. Led team rookies in goals, points and plus/minus rating (plus-24). His plus/minus rating ranked second amongst WHL rookies.

#### CAREER TRANSACTIONS

- Selected by Minnesota in the first round (seventh overall) of the 2012 NHL Entry Draft.
- · Signed through 2022-23. Becomes an unrestricted free agent 2023-24.

#### PERSONAL

- Charitable interests include mental health initiatives. United Heroes League and ACES.
- · Lists New York City as his favorite NHL city to visit during the season.
- He enjoys watching football and lists the Minnesota Vikings as his favorite team.
- If he had to pick two past or present players to skate with him for a 3-on-3 pond hockey tournament team, he would choose Jarome Iginla and Paul Kariya. #Ourlce

									Dl	JMB	A V	S. N	HL								
TEAM	GP	G	A P	rs	+/-	PIM	TEA	M G	iΡ	G	Α	PTS	+/-	PIM	TEAM	GP	G	Α	PTS	+/-	PIM
ANA	12	4	1	5	-3	6	EDN	1 1	13	4	3	7	9	8	PIT	7	0	1	1	-3	8
ARI	13	0	5	5	-6	2	FLA	1	10	0	4	4	5	2	SJ	10	2	2	4	2	4 .
BOS	7	0	3	3	0	2	LA	1	13	1	2	3	0	6	STL	18	6	4	10	5	10
BUF	10	2	2	4	6	7	MIN		-	-	-	-	-	-	TB	9	0	1	1	-2	6
CAR	11	0	5	5	0	6	MTL		8	2	6	8	10	2	TOR	8	1	1	2	-1	2
CGY	14	2	0	2	-6	13	NJ		7	0	1	1	2	0	VAN	15	1	8	9	3	4
CHI	20	2	4	6	-3	13	NSI	1 1	17	5	4	9	-3	10	VGK	4	2	3	5	3	5
CBJ	8	0	2	2	1	15	NYI		7	0	6	6	2	4	WAS	9	2	1	3	-1	6
COL	21	1	6	7	5	8	NYF	}	8	4	3	7	5	2	WPG	21	3	4	7	-8	10
DAL	19	6	5	11	9	2	OTT	1	10	6	3	9	5	15							
DET	G	n	2	2	1	- 6	DUI		7	n	2	2	2								

### **DUMBA'S CAREER HIGHLIGHTS**

Goals. Game: 2 - five times Assists. Game: 3 – two times **Points. Game:** 4 – vs. DAL. 3/29/18 **PIM, Game:** 15 – vs. CBJ, 12/31/16

+/-. Game: 3 - 10 times **Shots. Game:** 9 – at TB. 1/2/16 **TOI. Game:** 31:02 – vs. CGY. 12/12/17 **Goal Streak:** 3g - 11/13-11/17/18

**Assist Streak:** 3g - 3/4 - 3/9/18**Point Streak:** 7g - 11/13-11/27/18 Career Hat Tricks: None Career Shootout: 0-1

		D	DUMB!	a's f	PROI	FESS	ION	AL C <i>i</i>	AREE	ER			ļ 			
SEASON	TEAM	LEAGUE	GP	G	Α	PTS	+/-	PIM	PP	SH	GW	S	\$%	BS	Н	TOL
2012-13	Red Deer	WHL	62	16	26	42	10	80	6	1	1	_	_	_	_	
	Houston	AHL	3	0	0	0	0	2	0	0	0	1	0	_	_	_
2013-14	MINNESOTA	NHL	13	1	1	2	-5	2	1	0	0	12	8.3	3	9	12:27
	Portland	WHL	26	8	16	24	31	37	5	0	0	-	_	_	-	
2014-15	MINNESOTA	NHL	58	8	8	16	13	23	2	0	2	86	9.3	51	42	15:01
	lowa	AHL	20	5	9	14	2	6	2	0	0	39	12.8	-	-	
2015-16	MINNESOTA	NHL	81	10	16	26	1	38	6	0	3	152	6.6	56	83	16:50
2016-17	MINNESOTA	NHL	76	11	23	34	15	59	6	0	1	131	8.4	71	96	20:19
2017-18	MINNESOTA	NHL	82	14	36	50	15	41	2	0	4	176	8.0	112	136	23:48
2018-19	MINNESOTA	NHL	32	12	10	22	-5	21	6	0	1	93	12.9	43	60	23:23
WILD/NHL T	OTALS		342	56	94	150	34	184	23	0	11	650	8.6	336	426	19:25
			-	_												_

		DOME	MOP	KUF	<b>699</b>	IUNA	IL PL	.AYU	rr 6	ARC	CH					
SEASON	TEAM	LEAGUE	GP	G	Α	PTS	+/-	PIM	PP	SH	GW	S	\$%	BS	Н	TOI
2012-13	Red Deer	WHL	9	2	2	4	-4	14	2	0	1	_	_	-	-	_
	Houston	AHL	5	0	0	0	-1	0	0	0	0	2	0.0	-	-	_
2013-14	Portland	WHL	21	8	10	18	18	33	4	0	1	_	_	-	_	_
2014-15	MINNESOTA	NHL	10	2	2	4	-1	2	2	0	0	15	13.3	11	24	16:05
2015-16	MINNESOTA	NHL	6	0	2	2	-2	6	0	0	0	5	0.0	4	6	14:31
2016-17	MINNESOTA	NHL	5	0	0	0	-1	2	0	0	0	7	0.0	4	19	23:53
2017-18	MINNESOTA	NHL	5	1	1	2	-4	4	0	0	1	10	10.0	9	13	26:58
WILD/NHL 1	OTALS		26	3	5	8	-8	14	2	0	1	37	8.1	28	62	19:19



- Set career high in goals, TOI/game, faceoffs won, faceoffs taken and faceoff %.
- · Ranked third on team in hits
- Skated career-high 18:30 and tied career best with seven shots at TB (3/7).
- Notched season high and tied career best with six hits at NYR (2/21).
- Tied career best with plus-3 rating vs. PHI (2/12).
- Recorded goal in consecutive games (2/7, 2/9) to tie career best goal streak.
- Tallied goal, five shots and won career-best 11 faceoffs vs. EDM (2/7).
- Notched an assist in 100th career NHL game at ANA (11/9).

#### CAREER

- Set career highs in games played, points, assists, shots on goal, hits and blocked shots in 2017-18.
- Tallied an assist in Game 3 of 2018 Western Conference Quarterfinal vs. WPG (4/15/18) for first career playoff point.
- Ranked third on team and fourth amongst NHL rookies in hits in 2017-18.
- Recorded career-best, three-game point streak (2-1=3, 3/17-3/24/18).
- Registered career-high seven shots and won all five faceoffs vs. OTT (1/22/18).
- Recorded career-best six hits at ANA (12/8/17) and at NYR (2/21/19).
- Blocked career-high five shots at MTL (11/9/17).
- Made Stanley Cup Playoff debut in Game 1 of 2017 Western Conference Quarterfinal vs. STL (4/12/17).
- Tallied goal, three hits and won 10 faceoffs vs. OTT (3/30/17) after being recalled from Farjestad BK two days earlier.
- Tallied six points (3-3=6) in seven playoff games for Farjestad BK in 2016-17. Led team in PPG (2) and hits (18), and ranked T-1st in goals and points.
- Ranked second on Farjestad BK in PPG and sixth in TOI/game (17:46) in 2016-17.
- Assigned to Farjestad BK in Swedish Elite League (11/17/16).
- Tallied first career GWG at BUF (10/27/16).
- Recorded three assists and plus-3 rating at BOS (10/25/16) to become fourth rookie in team history to tally three assists in a game and second rookie forward to register a plus-3 rating.
- Registered goal in NHL debut at NJ (10/22/16, Schneider) to become seventh player in Wild history to score a goal in his NHL debut.
- Ranked third on team in GWG, fourth in hits (51), fifth in shots on goal and T-6th in plus/minus rating in 2015-16.
- His nine goals were the most by a junior player in the Swedish Elite League in
- His six points in the Swedish Elite League were the most by any Under-18 player in 2014-15 and his 21 goals led the Under-20 League.
- Has participated in six international tournaments for Sweden.
- Tallied three points (1-2=3) and plus-five rating in 10 games to help Sweden win the gold medal at the 2017 IIHF World Championship.
- Tallied nine points (6-3=9) in seven games serving as captain for Sweden at the 2017 IIHF World Junior Championship. Ranked T-2nd in tournament with two GWG and plus-8 rating, third in goals, seventh in scoring and eighth in shots on goal
- Played for Sweden at the 2016 IIHF World Junior Championship. Tallied two points (1-1=2) including a GWG and ranked second on team in shots on goal (25). Sweden lost to the United States in the Bronze Medal Game.
- Notched six points (5-1=6) in five games for Sweden at the 2015 IIHF Under-18 World Championship. Led team in goals and ranked T-1st in scoring.
- Represented Sweden at 2014 Ivan Hlinka Memorial Tournament and 2014 World Under-17 Hockey Challenge.

#### CAREER TRANSACTIONS

- Selected by Minnesota in the first round (20th overall) of the 2015 NHL Entry Draft.
- Signed through 2020-21. Becomes a restricted free agent 2021-22.

#### **PERSONAL**

- He lists Las Vegas as his favorite NHL city to visit during the season.
- He enjoys watching soccer and playing tennis with friends.
- His favorite TV show to binge watch is Prison Break.
- If he had to pick two past or present players to skate with him for a 3-on-3 pond hockey tournament team, he would choose Peter Forsberg and Wayne Gretzky. #Ourlce

								ERI	KKS	ON	EK V	S. NI	łL								
TEAM	GP	G	A PT	S	+/-	PIM	TEAI	A GP	G	Α	PTS	+/-	PIM		TEAM	GP	G	A	PTS	+/-	PIM
ANA	6	0	1	1	-2	4	EDM	6	2	0	2	2	2		PIT	4	0	0	0	-1	2
ARI	6	0	2	2	-2	2	FLA	4	0	0	0	-1	2		SJ	6	0	0	0	-5	0
BOS	5	0	3	3	0	0	LA	4	- 1	1	2	2	4	_	STL	6	1	0	1	1	6 -
BUF	3	1	1	2	2	0	MIN	-	-	-	-	-	-		TB	3	0	1	1	1	0
CAR	3	0	1	1	2	0	MTL	3	0	0	0	0	2		TOR	3	0	1	1	0	0
CGY	6	0	1	1	0	0	NJ	5	4	0	4	4	0	_	VAN	6	0	0	0	0	0
CHI	7	0	1	1	0	4	NSH	8	1	0	1	-3	6		VGK	5	0	2	2	1	4
CBJ	4	0	0	0	-2	0	NYI	4	- 1	1	2	-1	0		WAS	3	0	0	0	-4	0
COL	9	0	0	0	-6	4	NYR	3	0	1	1	1	0	_	WPG	7	2	0	2	2	2
DAL	6	0	0	0	-2	0	OTT	4	- 1	2	3	3	0								:
DET	4	1	1	2	1	0	PHI	5	1	1	2	3	2								- 1

#### **ERIKSSON EK'S CAREER HIGHLIGHTS**

Goals, Game: 1 - 16 times **Assists. Game:** 3 – at BOS. 10/25/16 **Points. Game:** 3 – at BOS. 10/25/16 PIM. Game: 4 - two times

**+/-. Game:** 3 – two times Shots. Game: 7 - two times **TOI. Game:** 18:30 – at TB. 3/7/19 Goal Streak: 2g - three times

Assist Streak: None **Point Streak:** 3g - 3/17 - 3/24/18Career Hat Tricks: None Career Shootout: 0-0

		ERI	KKSO	N E	K'S	PRO	FES	SION	AL (	CAR	EER						
SEASON	TEAM	LEAGUE	GP	G	Α	PTS	+/-	PIM	PP	SH	GW	S	\$%	BS	Н	TOI	F0%
2014-15	Farjestad BK	Sweden	34	4	2	6	0	4	1	-	0	41	9.8	7	12	8:54	
2015-16	Farjestad BK	Sweden	41	9	6	15	7	18	1	-	4	77	11.7	10	51	12:43	:
2016-17	MINNESOTA	NHL	15	3	4	7	1	4	0	0	1	15	20.0	8	23	10:36	41.3
	lowa	AHL	1	1	0	1	-1	0	1	0	0	2	50.0	-	_	_	
	Farjestad BK	Sweden	26	8	8	16	4	12	5	-	0	74	10.8	15	42	17:46	
2017-18	MINNESOTA	NHL	75	6	10	16	2	22	0	0	0	124	4.8	46	134	12:46	42.6
	lowa	AHL	8	3	5	8	-1	8	0	0	1	20	15.0	_	_	_	_
2018-19	MINNESOTA	NHL	58	7	7	14	-7	20	0	0	2	111	6.3	24	117	13:30	45.7
-	lowa	AHL	9	4	5	9	-3	8	2	0	2	31	12.9	_	_	_	
WILD/NHL 1	OTALS		148	16	21	37	-4	46	0	0	3	250	6.4	78	274	12:51	44.0

		ERIKSSO	IN EK'	S P	ROF	ESS	ION	AL PI	LAYO	DFF	CAR	EER					
SEASON	TEAM	LEAGUE	GP	G	Α	PTS	+/-	PIM	PP	SH	GW	S	\$%	BS	Н	TOI	F0%
2016-17	MINNESOTA	NHL	3	0	0	0	0	0	0	0	0	5	0.0	0	4	7:35	46.2
2017-18	MINNESOTA	NHL	5	0	1	1	0	0	0	0	0	10	0.0	2	5	12:47	0.0
WILD/NHL 1	TOTALS		8	0	1	1	0	0	0	0	0	15	0.0	2	9	10:50	37.5



- Set career highs in games played, assists, PIM and TOI/game.
- One of three NHL players to play in 83-or-more games (Pettersson, Hartman).
- Recorded 100th career NHL point with two assists vs. NYR (3/16).
- Notched season-high two goals at NSH (3/5).
- Recorded three shots and 17:14 in TOI in Wild debut at WPG (2/26).
- Skated in 200th career NHL game vs. MTL (2/14).
- Tied season best with a four-game point streak (1-4=5, 1/5-1/10).
- Notched season-best three points (1-2=3) vs. NYR (12/29).
- Skated career-high 22:28 at PHI (12/20).

#### CAREER

- Recorded GWG in 3-2 overtime win in Game 2 of 2018 Western Conference Semifinal vs. WPG (4/29/18).
- Set career highs in goals, GWG, points, plus/minus rating and shots on goal in 2017-18
- Ranked second on the team in even-strength goals (19), T-3rd in GWG, fourth in goals and T-6th in plus/minus rating in 2017-18.
- Tallied two goals in consecutive games for the first time in his career (2/3-2/5/18).
- Recorded a career-best, five-game goal streak (5-0=5, 12/13-12/21/17).
- Tallied a career-high, nine-game point streak (8-4=12, 12/2-12/21/17)
- Notched a career-high eight shots vs. CHI (12/29/16) and vs. CAR (12/21/17).
- Recorded GWG in 3-2 overtime win in Game 3 of 2017 Western Conference Quarterfinal vs. CHI (4/17/17).
- Notched first career playoff goal in Game 2 of 2017 Western Conference Quarterfinal vs. CHI (4/15/17, Crawford).
- Recorded first career multi-goal game with two goals vs. PIT (10/22/16).
- Scored first career NHL goal in second career NHL regular season game at WPG (1/14/16, Hellebuyck).
- Made Stanley Cup Playoff debut in Game 4 of 2015 Western Conference Quarterfinal
  at CHI (4/21/15) to become the sixth-youngest player in NHL history to appear in a
  postseason game.
- Made NHL debut vs. MTL (3/24/15).
- Led team in scoring, ranked second in assists and T-3rd in goals in 2015-16.
- Led AHL in shootout-deciding goals (4) and ranked T-1st in shootout goals (five) in 2015-16.
- Began 2014-15 season with HV-71 of the Swedish Hockey League. Assigned to Milwaukee (AHL) following 2015 IIHF World Junior Championship.
- Has appeared in seven IIHF World Championships with Switzerland.
- Recorded seven points (4-3=7) in eight games including two GWG and 30 shots on goal for Switzerland at the 2019 IIHF World Championship. Ranked T-1st on team in goals and T-2nd in scoring and named one of the team's top three players of the tournament
- Notched five points (1-4=5) in five games to help Switzerland win a silver medal at 2018 IHF World Championship.
- Recorded five points (4-1=5) in six games and named one of Switzerland's top three
  players at the 2015 IHF World Junior Championship. Goal total ranked T-5th in the
  tournament.
- Tallied three points (1-2=3) in eight games for Switzerland at the 2015 IIHF World Championship
- Finalist for the 2014 SHL Rookie of the Year Award.
- Appeared in Under-18 IIHF World Championship, IIHF World Junior Championship and IIHF World Championship with Switzerland in 2014 to become the third player to appear in all three tournaments in the same year.

- Led the Swiss in scoring at the 2014 IIHF Under-18 World Championship with nine points (4-5=9) in five games and at the 2014 IIHF World Junior Championship with five points (1-4=5) in five games as the team's youngest member. Named of the team's top three players at Under-18 tournament.
- Was Switzerland's youngest player at the 2014 IIHF World Championship by three years and tallied three assists and a team-best plus-3 rating.
- Played for Switzerland at the 2012 and 2013 Ivan Hlinka Memorial Tournament.

### **CAREER TRANSACTIONS**

- Acquired by Minnesota from Nashville in exchange for Mikael Granlund, Feb. 25, 2019; Selected by Nashville in the first round (11th overall) of the 2014 NHL Entry Draft.
- Signed through 2020-21. Becomes a restricted free agent 2021-22.

#### PERSONAL

- His charitable interests include visiting Children's Hospital.
- He can speak five languages: German, English, French, Czech and Swedish.
- If he could go anywhere in the world, he would visit Australia.

								ı	IALI	A V	S. NI	HL								
TEAM	GP	G	A P	rs	+/-	PIM	TEAM	GP	G	A	PTS	+/-	PIM	TEAM	GP	G	A	PTS	+/-	PIM
ANA	5	2	2	4	-1	2	EDM	6	1	0	1	-1	0	PIT	2	2	0	2	0	0
ARI	10	1	1	2	-1	6	FLA	6	3	0	3	4	0	SJ	8	1	2	3	0	2
BOS	7	1	1	2	-3	2	LA	8	1	1	2	-2	2	STL	11	1	3	4	2	6
BUF	4	1	1	2	1	2	MIN	10	1	0	1	-4	4	TB	6	0	1	1	3	2
CAR	6	1	3	4	-2	0	MTL	7	2	- 1	3	3	2	TOR	4	1	- 1	2	0	2
CGY	10	2	1	3	-5	10	NJ	6	2	2	4	6	2	VAN	6	2	1	3	0	0
CHI	13	2	3	5	-2	6	NSH	3	2	0	2	0	0	VGK	7	3	3	6	1	6
CBJ	4	1	2	3	3	0	NYI	7	3	- 1	4	0	4	WAS	7	1	4	5	2	4
COL	12	2	6	8	-4	0	NYR	6	3	4	7	2	2	WPG	13	4	3	7	1	4.
DAL	14	2	2	4	-6	2	OTT	4	0	3	3	-1	4							
DFT	5	U	U	U	U	U	PHI	6	U	4	4	1	4							

### FIALA'S CAREER HIGHLIGHTS

Goals, Game: 2 – six times
Assists, Game: 2 – six times
Points, Game: 3 – vs. NYR, 12/29/18
PIM, Game: 4 – two times

Shots, Game: 8 – two times TOI, Game: 22:28 – at PHI, 12/20/18 Goal Streak: 5g – 12/13-12/21/17

+/-, **Game**: 3 — three times

Point Streak: 9g – 12/2-12/21/17

8 Career Hat Tricks: None
Career Shootout: 2-14

**Assist Streak:** 4g - 1/5 - 1/10/19

FIALA'S PROFESSIONAL CAREER SEASON TEAM LEAGUE +/- PIM PP SH GW S S% BS H TOI FO% 2013-14 HV71 Jonkoping Sweden NASHVILLE NHI Milwaukee AHL HV71 Jonkoping Sweden 2015-16 NASHVILLE NHI 11 9.1 Milwaukee 170 10.6 2016-17 NASHVILLE Milwaukee 45 2017-18 NASHVILLE NHL 20 187 12.3 26 2018-19 MINNESOTA NHL -12 NASHVILLE 26 131 WILD TOTALS 43 7.0 3 14 17:38 NHL TOTALS

		FIAL	A'S P	ROF	ESS	SION.	AL P	LAYI	UFF	CAR	EER						
SEASON	TEAM	LEAGUE	GP	G	Α	PTS	+/-	PIM	PP	SH	GW	S	\$%	BS	Н	TOI	F0%
2013-14	HV71 Jonkoping	Sweden	5	0	2	2	_	14	_	_	_	_	_	_	_	_	_
2014-15	NASHVILLE	NHL	1	0	0	0	-1	0	0	0	0	2	0.0	0	1	11:05	
2015-16	Milwaukee	AHL	3	0	0	0	-3	2	0	0	0	5	0.0	_	_	-	_
2016-17	NASHVILLE	NHL	5	2	0	2	0	0	1	0	1	12	16.7	1	4	13:54	_
2017-18	NASHVILLE	NHL	12	3	1	4	8	8	1	0	1	30	10.0	6	8	14:36	_
NHL TOTALS			18	5	1	6	-4	8	2	0	2	44	11.4	7	13	14:13	



- Led team in hits (23rd in NHL) and ranked second in PIM. Led team forwards in shorthanded TOI.
- Set a career high playing in all 82 games.
- Tied season high with eight hits at ARI (3/31).
- Played in 500th career NHL game at CAR (3/23).
- Tallied season-high three points (1-2=3) and fighting major for Gordie Howe hat trick at NJ (2/9). Point total tied career high.
- Registered season-high eight hits vs. WSH (11/13) one shy of career high.
- Recorded season-high five shots at SJ (11/6).
- Skated season-high 16:00 vs. ARI (10/16).

#### CAREER

- Ranks 10th in the NHL in hits since the start of the 2013-14 season.
- Led team in PIM and hits during 2018 playoffs.
- Tallied first career Stanley Cup Playoff point with a goal in Game 3 of Western Conference Quarterfinal vs. WPG (4/15/18, Hellebuyck).
- Made Stanley Cup Playoff debut in Game 1 of Western Conference Quarterfinal at WPG (4/11/18).
- Led team in hits and PIM in 2017-18.
- Set career high in assists and point total tied career best in 2017-18.
- Recorded GWG in 400th career NHL game vs. NYR (2/13/18).
- Registered career-high six shots (all in first period) and tied career best with two assists vs. WPG (1/13/18).
- Set career highs in hits, goals, shots on goal and blocked shots in 2016-17. Hit total
  ranked fifth in the NHL.
- Recorded a career-high nine hits at TB (1/12/17).
- Registered 100th career NHL point with an assist vs. NYR (12/1/16).
- Tallied a career-high three points (2-1=3) including a penalty shot goal vs. MTL (2/12/16). Also tallied three points (1-2=3) vs. CGY (3/3/16).
- Established career high in TOI/game and ranked second on team in hits during 2014-15 season.
- Tallied a career-best, three-game goal streak (12/11-12/15/15).
- Logged an assist and a career-high 22:13 in TOI at BOS (4/12/14).
- Ranked fourth amongst NHL rookies in hits, sixth in PIM and T-8th in assists during 2012-13 season.
- Named NHL Rookie of the Month for March of 2012 after scoring 11 points (6-5=11) in 11 games.
- Tallied five goals and seven points during first six NHL games, including a careerbest, five-game point streak (5-2=7, 3/10-3/19/12). Became third active player with five or more goals in his first six NHL games, joining Evgeni Malkin (7) and Teemu Selanne (5).
- Notched career highs with two goals and a plus-3 rating in his fourth career NHL contest vs. COL (3/14/12).
- Scored first career NHL goal at OTT (3/10/12, Bishop).
- Made NHL debut at OTT (12/20/11).
- Named Rochester Americans Rookie of the Year in 2011-12. Led team and ranked fourth amongst AHL rookies with a plus-19 rating. Also led team in GWG.
- Won a silver medal playing for Canada at the 2011 IIHF World Junior Championship recording four points (2-2=4) in seven games.
- Scored 11 PPG and ranked second in the OHL with five SHG in 2010-11. Named to the OHL's Second All-star Team and selected as OHL Eastern Conference's "Best Body Checker" in the OHL Coaches Poll.
- Collected 139 points (54-85=139) including 19 PPG and 382 PIM in 245 career OHL games with Sudbury (2007-11).

### CAREER TRANSACTIONS

- Acquired by Minnesota with Tyler Ennis and a third-round selection (Jack McBain) in the 2018 NHL Entry Draft from Buffalo in exchange for Jason Pominville, Marco Scandella and a fourth-round selection (Linus Cronholm) in the 2018 NHL Entry Draft, June 30, 2017; Selected by Buffalo in the fourth round (104th overall) of the 2009 NHL Entry Draft.
- Signed through 2020-21. Becomes an unrestricted free agent 2021-22.

#### PERSONAL

- The Foligno family started the Janis Foligno Foundation in 2010 after Marcus' mom passed away from breast cancer in July of 2009.
- Wife, Natascia, and daughter, Olivia.
- His all-time favorite video game to play is Sonic the Hedgehog on Sega Genesis.
- If he had to pick two past or present players to skate with him for a 3-on-3 pond hockey tournament team, he
  would choose his dad, Mike, and brother, Nick. #Ourlce

								FO	ILIGI	NO 1	VS. I	HL								
TEAM	GP	G	A PT	S	+/-	PIM	TEAM	GP	G	A	PTS	+/-	PIM	TEAM	GP	G	Α	PTS	+/-	PIM
ANA	12	0	0	0	-7	5	EDM	12	1	2	3	-1	2	PIT	18	0	4	4	-5	4
ARI	13	4	2	6	1	2	FLA	22	4	5	9	7	43	SJ	14	0	1	1	-2	6
BOS	24	2	6	8	-4	24	LA	14	0	2	2	0	13	STL	15	1	1	2	-3	13
BUF	4	0	2	2	0	10	MIN	7	1	1	2	3	2	TB	22	6	3	9	3	31
CAR	18	3	5	8	6	8	MTL	26	5	7	12	2	24	TOR	26	3	8	11	-3	28
CGY	13	4	2	6	0	18	NJ	15	2	3	5	-3	14	VAN	13	1	2	3	-1	4
CHI	15	3	1	4	-2	14	NSH	17	0	3	3	-1	18	VGK	6	1	0	1	3	7
CBJ	15	1	5	6	0	10	NYI	18	3	3	6	2	11	WAS	19	1	5	6	-1	36
COL	17	5	1	6	-2	4	NYR	19	3	6	9	6	22	WPG	20	5	6	- 11	2	141
DAL	16	0	1	1	-6	5	OTT	24	3	2	5	-3	34							-
DET	14	0	2	2	-2	13	PHI	18	2	3	5	-5	22							

### FOLIGNO'S CAREER HIGHLIGHTS

Goals, Game: 2 – seven times

Assists, Game: 2 – nine times

Points, Game: 3 – three times

Tol, Game: 22:13 – at BOS, 4/12/14

PIM. Game: 17 – two times

Goal Streak: 3g – two times

Assist Streak: 3g – two times
Point Streak: 5g – 3/10-3/19/12
Career Hat Tricks: None
Career Shootout: 0-4

			FOL	IGNO	)'S	PRO	FESS	SION	AL C	ARI	EER						İ
SEASON	TEAM	LEAGUE	GP	G	Α	PTS	+/-	PIM	PP	SH	GW	S	\$%	BS	Н	TOI	FO%
2007-08	Sudbury	OHL	66	5	6	11	-28	38	0	0	1	_	_		_		
2008-09	Sudbury	OHL	65	12	18	30	-21	96	5	0	1	_	_	_			
2009-10	Sudbury	OHL	1	_	_	_	_	_	- 1								
2010-11	110-11 Sudbury OHL 47 23 36 59 5 92 11 5 111-12 BUFFALO NHL 14 6 7 13 6 9 2 0														-	_	<u> </u>
2011-12	BUFFALO	NHL		0	1	23	26.1	11	44	15:49	0.0						
	Rochester	AHL	5	110	14.5	_	_	_	<u> </u>								
2012-13	BUFFALO	NHL	47	5	13	18	-4	41	1	0	0	55	9.1	16	108	13:38	60.0
	Rochester	AHL	33	10	17	27	7	38	3	6	3	77	13.0	_	_	_	
2013-14	BUFFALO	NHL	7	0	1	3	79	8.9	43	206	15:04	48.5					
2014-15	BUFFALO	NHL	57	8	12	20	-5	50	0	0	0	66	12.1	48	193	16:14	43.2
2015-16	BUFFALO	NHL	75	10	13	23	4	79	0	2	2	81	12.3	44	193	13:11	25.0
2016-17	BUFFALO	NHL	80	13	10	23	-1	73	0	1	0	97	13.4	57	279	15:28	20.0
2017-18	MINNESOTA	NHL	77	8	15	23	2	72	1	0	2	79	10.1	44	185	10.51	47.4
2018-19	MINNESOTA	NHL	82	7	12	19	-1	55	0	0	0	91	7.7	43	206	11:58	46.4
WILD TOTAL	S		159	15	27	42	1	127	1	0	2	170	8.8	87	391	11:26	46.8
NHL TOTALS													11.2	306	1,414	13:44	48.0

		FOLIG	NO'S	<u>PRO</u>	FES	3510	NAL	PLA	YOF!	F CA	REE	R					
SEASON	TEAM	LEAGUE	GP	G	Α	PTS	+/-	PIM	PP	SH	GW	S	\$%	BS	Н	TOI	F0%
2008-09	Sudbury	OHL	6	1	2	3	1	9	0	0	0	-	_	-	_	-	
2009-10	Sudbury	OHL	4	1	1	2	0	6	0	0	0	-	_	_	_	-	_
2010-11	Sudbury	OHL	8	2	1	3	-10	24	2	0	0	-	_	_	_	-	-
2011-12	Rochester	AHL	3	2	1	3	-1	4	1	0	0	4	50.0	_	_	-	_
2017-18	MINNESOTA	NHL	5	1	0	1	-2	16	0	0	0	4	25.0	5	16	10:44	0.0
WILD/NHL 1	TOTALS		5	1	0	1	-2	16	0	0	0	4	25.0	5	16	10:44	0.0





- · Ranked T-11th amongst NHL rookies in goals.
- Goal total ranked fourth and point total ranked sixth in franchise history by a rookie.
- Led team and NHL rookies in first goals in a game (6). Eight of his 12 goals were Wild's first goal of game.
- · Recorded first career fighting major vs. NSH (3/25, Boyle).
- Skated career-high 17:46 at CAR (3/23).
- Notched a goal in consecutive games for first career goal streak (2/21, 2/22).
- Tallied goal and assist vs. OTT (11/21).
- Recorded a point in consecutive games (1-1=2) for first career point streak (11/9.
- Tallied two assists for first career multi-point game and career-best plus-3 at STL (11/3)
- Notched first career NHL regular season goal at VAN (10/29, Markstrom).

#### CAREER

Nº 18

**JORDAN** 

**GREENWAY** 

**LEFT WING** 

Shoots: Left

Ht: 6-6 · Wt: 225

Born: 2/16/97

Canton, NY, USA

- Became the first player to appear in the Olympics, the NCAA Hockey Tournament and the Stanley Cup Playoffs in same season in 2017-18.
- Led team in plus/minus rating and ranked fifth in hits during 2018 playoffs.
- Recorded first career NHL goal in Game 3 of 2018 Western Conference Quarterfinal vs. WPG (4/15/18, Hellebuyck) to become the first player in franchise history to score first NHL goal in the playoffs.
- Registered an assist in Stanley Cup Playoff debut in Game 1 of 2018 Western Conference Quarterfinal at WPG (4/11/18).
- Tallied first career NHL point with an assist at SJ (4/7/18).
- Signed three-year, entry-level contract with Minnesota (3/26/18) and made NHL debut at NSH (3/27/18).
- Ranked T-1st on the Terriers in points, second in assists and PIM, T-2nd in PPG. third in goals and shots on goal in 2017-18 and served as an alternate captain.
- Helped Boston University win 2018 Hockey East Tournament Championship and advanced to NCAA Northeast Regional Final.
- Collected a goal, 10 PIM and 13 shots on goal in five games for the United States at the 2018 Winter Olympics in PyeongChang, South Korea. Led team in PIM and ranked third in shots on goal. Roommates with Ryan Donato.
- Skated in eight games for the United States at 2017 IIHF World Championship.
- Led Boston University in GWG and PIM, ranked third in plus/minus rating (plus-11) and shots on goal and fifth in goals and scoring in 2016-17.
- Led Hockey East in PIM and ranked T-7th in GWG in 2016-17.
- Notched eight points (3-5=8) in seven games and helped the United States win a gold medal at the 2017 IIHF World Junior Championship. Ranked T-2nd in the tournament in GWG (2), T-3rd in PPG (2), T-8th in scoring and T-10th in shots on goal (22). Named one of Team USA's top three players in tournament.
- Appeared in all 38 games and led team in PIM, ranked T-3rd in assists, fourth in plus/ minus rating (plus-14) and fifth in scoring during freshmen season in 2015-16.
- · Named Hockey East Rookie of the Week twice and Hockey East Top Performer four times during 2015-16 season.
- Collected seven points (1-6=7) in seven games to help the United States win the gold medal at the 2015 IIHF Under-18 World Junior Championship.
- Recorded five points (3-2=5) in six games and won a gold medal at the 2014 World Under-17 Hockey Challenge
- Played for Shattuck St. Mary's Under-16 Team during the 2012-13 season.

#### CAREER TRANSACTIONS

- Selected by Minnesota in the second round (50th overall) of the 2015 NHL Entry Draft.
- Signed through 2019-20. Becomes a restricted free agent 2020-21.

### **PERSONAL**

- Charitable interests include You Can Play, ACES, Boys & Girls Club and Hendrickson Foundation.
- Enjoys watching football and lists the Minnesota Vikings as his favorite team.
- Lists Las Vegas as his favorite NHL city to visit during the season.
- If he had to pick two past or present players to skate with him for a 3-on-3 pond hockey tournament team, he would choose Luke Kunin and Dany Heatley. #Ourlce

								GRE	ENV	VAY	VS.	NHL									
TEAM	GP	G	A PT	S	+/-	PIM	TEAM	GP	G	A	PTS	+/-	PIM	TEA	M GI	)	G	Α	PTS	+/-	PIM
ANA	4	1	0	1	-1	0	EDM	3	0	0	0	-1	2	PIT	:	2	1	0	1	0	0
ARI	3	0	0	0	-2	0	FLA	2	0	0	0	-1	0	SJ	-	1	0	1	1	0	0
BOS	2	0	0	0	-1	0	LA	4	0	0	0	0	4	STL	-	1	0	3	3	4	4
BUF	2	0	0	0	-1	0	MIN	-	-	-	-	-	-	TB		2	0	0	0	-1	0
CAR	2	0	0	0	-2	0	MTL	2	0	0	0	1	0	TOR		2	1	1	2	1	0
CGY	3	1	2	3	2	0	NJ	2	0	0	0	0	2	VAN	- ;	3	1	0	1	-1	2
CHI	4	0	2	2	0	0	NSH	5	0	1	1	-1	5	VGK	- ;	3	0	1	1	2	0
CBJ	2	1	0	1	1	0	NYI	2	0	0	0	-1	0	WAS	; ;	2	1	0	1	-2	0
COL	3	0	0	0	-3	0	NYR	2	1	0	1	1	2	WP	ì :	5	1	1	2	-1	6
DAL	7	0	0	0	-2	0	OTT	2	2	1	3	0	2								
DFT	2	1	n	1	-1	n	PHI	2	U	n	n	-2									

## **GREENWAY'S CAREER HIGHLIGHTS**

**Goals. Game:** 1-12 times Assists, Game: 2 - two times **Points, Game:** 2 – three times **PIM, Game:** 5 - vs. NSH, 3/25/19

+/-. Game: 3 - at STL, 11/3/18 **Shots, Game:** 4 -five times **TOI. Game:** 17:46 – at CAR. 3/23/19 **Goal Streak:** 2g - 2/21-2/22/19

Assist Streak: None Point Streak: 2g - four times Career Hat Tricks: None Career Shootout: 0-0

			GREEI	NW <i>F</i>	Y'S	PRO	JFES	SIOI	NAL	CAF	REER						
SEASON	TEAM	LEAGUE	GP	G	Α	PTS	+/-	PIM	PP	SH	GW	S	\$%	BS	Н	TOI	FO%
2013-14	U.S. National	USHL	33	10	16	26	-6	61	_	_	_	_	_	_	_	_	
2014-15	14-15 U.S. National USHL 22 5 15 20 15 16															-:3	
2015-16	15-16 Boston Univ. H-East 39 5 21 26 14 58 1 1 1 80 6.3 16															-1	
2016-17	Boston Univ.	H-East	37	10	21	31	11	82	3	0	4	102	9.8	19	-	_	_9
2017-18	MINNESOTA	NHL	6	0	1	1	0	0	0	0	0	4	0.0	3	5	11:26	0.0
	Boston Univ.	H-East	36	13	22	35	9	52	4	1	1	127	10.2	26	-	_	- :
2018-19	MINNESOTA	NHL	81	12	12	24	-12	29	0	0	0	109	11.0	40	57	13:38	38.3
	lowa	AHL	5	3	3	6	2	0	1	0	1	9	33.3	-	-	_	
WILD/NHL T	TOTALS		87	12	13	25	-12	29	0	0	0	113	10.6	43	62	13:29	36.0

		GREEN	WAY'S	6 PR	OFE	SSI	ONA	L PL	AYO	FF C	ARE	ER					
YEAR	TEAM	LEAGUE	GP	G	Α	PTS	+/-	PIM	PP	SH	GW	S	\$%	BS	Н	TOI	F0%
2017-18	MINNESOTA	NHL	5	1	1	2	2	0	0	0	0	3	33.3	1	9	14:12	0.0
2018-19	lowa	AHL	11	0	5	5	-1	16	0	0	0	10	0.0	_	_	_	_
WILD/NHL 1	TOTALS		5	1	1	2	2	0	0	n	n	3	33.3	1	9	14:12	0.0

55





- Set career highs in games played, PIM, TOI/game and blocked shots.
- Ranked T-2nd in the NHL in games played.
- Recorded 20 points (10-10=20) and a plus-7 rating in 64 games with Nashville before being traded to Philadelphia on Feb. 25.
- Tallied six points (2-4=6) in 19 games with the Flyers.
- Notched a season-high plus-3 rating vs. ARI (2/5).
- Skated a season-best 20:27 vs. NJ (12/15).
- Tallied two goals vs. VGK (10/30).

#### CAREER

NO 3 R

RYAN **HARTMAN** 

**RIGHT WING** 

Shoots: Right

Ht: 6-0 · Wt: 189

Born: 9/20/94

Hilton Head Island, SC, USA

56

- Tallied first career Stanley Cup Playoff goal (GWG, EN) in Game 2 of 2018 Western Conference Quarterfinal vs. COL (4/14/18).
- Recorded career high in assists and tied career best in points during 2017-18 season.
- Registered career highs with four assists, five points (1-4=5) and a plus-5 rating vs. PIT (10/5/17).
- Made NHL Stanley Cup Playoff debut in Game 1 of 2017 Western Conference Quarterfinal vs. NSH (4/13/17).
- Notched first career hat trick with three goals in third period of a 5-2 win vs. NSH (1/8/17, Rings)
- Tallied career highs in goals, GWG, shots on goal, plus/minus rating and hits during first full season in NHL in 2016-17.
- Ranked fourth in plus/minus rating, T-5th in GWG, T-7th in goals, eighth in shots on goal and 11th in hits amongst NHL rookies in 2016-17.
- Ranked second on team in hits in 2016-17.
- Notched first career NHL goal vs. STL (10/12/16, Allen).
- Played in the 2016 AHL All-Star Challenge.
- Recorded an assist for first career NHL point vs. STL (11/4/15).
- Made NHL debut vs. NJ (2/13/15).
- Ranked fifth amongst AHL rookies in shots on goal and sixth in PIM in 2014-15.
- Led team in shots on goal, ranked second in PIM, T-3rd in games played, T-4th in PPG and plus/ minus rating and sixth in scoring in 2014-15.
- Led team rookies in games played, goals, assists, points and shots on goal and ranked second in plus/minus rating in 2014-15.
- Recorded four points (2-2=4) in four games for the United States at the 2014 IIHF World Junior Championship.
- Led team in assists, ranked T-1st in scoring, second in goals and third in PPG and PIM and served as an alternate captain in 2013-14.
- Played in the CHL's Top Prospects Game in 2013 as a member of the Plymouth Whalers.
- Tallied three points (2-1=3) in seven contests at the 2013 IIHF World Junior Championship to help the United States win a gold medal.
- Led team in PIM and ranked T-3rd in assists and scoring in 2012-13.
- Recorded six points (2-4=6) in six games to help Team USA win the gold medal at the 2012 IIHF World Under-18 Championship.
- Ranked second on the United States National Development Program Under-18 team in scoring and assists in 2011-12, and served as an alternate captain.
- Led United States National Development Program Under-17 team in scoring in 2010-11.

#### CAREER TRANSACTIONS

- Signed by Minnesota as a free agent, July 1, 2019; Acquired by Dallas from Philadelphia in
  exchange for Tyler Pitlick, June 24, 2019; Acquired by Philadelphia with a fourth-round selection
  in the 2020 NHL Entry Draft from Nashville in exchange for Wayne Simmonds, Feb. 25, 2019;
  Acquired by Nashville with a fifth-round selection (Spencer Stastney) in the 2018 NHL Draft
  from Chicago in exchange for Victor Ejdsell and a first-round selection (Nicolas Beaudin) and
  fourth-round selection (Philipp Kurashev) in the 2018 NHL Entry Draft, Feb. 26, 2018; Selected
  by Chicago in the first round (30th overall) of the 2013 NHL Entry Draft.
- Signed through 2020-21 season. Becomes an unrestricted free agent 2021-22.

### **PERSONAL**

- · Charitable interests include Evans Scholars Foundation and GiGi's Playhouse.
- HIs first job was being a First Mate on a fishing boat in South Carolina.
- His favorite ty shows to binge watch are Californication and Entourage.
- If he had to pick two past or present players to skate with him for a 3-on-3 pond hockey tournament team, he would choose Bobby Orr and Mario Lemieux. #Ourlce

								HA	RTM	AN	VS.	NHL									
TEAM	GP	G	A PI	S	+/-	PIM	TEAM	GP	G	Α	PTS	+/-	PIM	Ī	EAM	GP	G	A	PTS	+/-	PIM
ANA	8	1	3	4	1	6	EDM	9	1	2	3	0	29	P	PIT	6	1	5	6	7	0
ARI	8	2	3	5	4	4	FLA	7	0	0	0	-3	4	S	SJ .	7	1	1	2	-2	4
BOS	5	0	0	0	-1	6	LA	7	0	0	0	-3	2	S	TL	12	3	2	5	-3	15
BUF	6	3	0	3	0	6	MIN	13	3	- 1	4	2	4	Ī	В	6	0	2	2	-2	4
CAR	6	0	1	1	-1	20	MTL	7	1	0	1	-1	2	Ī	OR	7	2	0	2	-2	4
CGY	7	1	0	1	2	4	NJ	8	0	1	1	-2	7	V	/AN	8	6	0	6	2	4
CHI	4	0	0	0	3	2	NSH	8	3	1	4	3	6	V	/GK	5	2	1	3	0	4
CBJ	7	0	3	3	0	6	NYI	8	1	4	5	2	21	V	VAS	10	1	3	4	0	8
COL	13	4	1	5	1	8	NYR	7	0	2	2	-3	0	V	VPG	11	2	1	3	2	2
DAL	16	4	5	9	5	24	OTT	7	0	1	1	-3	8	_							
DFT	7	U	3	3	3	2	PHI	5	U	1	1	2	2								

### HARTMAN'S CAREER HIGHLIGHTS

Goals, Game: 3 – vs. NSH, 1/8/17 Assists, Game: 4 – vs. PIT, 10/5/17 Points, Game: 5 – vs. PIT, 10/5/17 PIM, Game: 17 – vs. EDM, 2/18/17 +/-, Game: 5 – vs. PIT, 10/5/17 Shots, Game: 6 – at TOR, 3/18/17 TOI, Game: 20:58 – vs. EDM, 1/7/18 Goal Streak: 3g – 2/2-2/8/17 Assist Streak: 2g – six times
Point Streak: 3g – three times
Career Hat Tricks: 1
Career Shootout: 0-0

		I	HARTM	IAN'	S PI	ROFE	SSI	ONA	L CA	REE	R						
SEASON	TEAM	LEAGUE	GP	G	A	PTS	+/-	PIM	PP	SH	GW	S	\$%	BS	H	TOI	F0%
2010-11	U.S. National	USHL	35	12	8	20	_	59	1	1	3	70	17.1	_	_	-	-:
2011-12	U.S. National	USHL	24	7	9	16	_	46	2	0	1	66	10.6	_	_	-	-:
2012-13	012-13 Plymouth OHL 56 23 37 60 29 120 5 2 3																
2013-14																- 1	
	013-14 Rockford AHL 9 3 4 7 -1 8 1 0 1 16 18.8 Plymouth OHL 52 26 28 54 -14 91 8 2 1															- :	
2014-15	CHICAGO	NHL	5	0	0	0	-1	2	0	0	0	8	0.0	2	11	8:17	
	Rockford	AHL	69	13	24	37	14	120	3	0	2	173	7.5	_	_	-	
2015-16	CHICAGO	NHL	3	0	1	1	-1	0	0	0	0	3	0.0	3	5	9:14	25.0
	Rockford	AHL	61	15	20	35	16	129	2	1	2	171	8.8	-	_	-	- 4
2016-17	CHICAGO	NHL	76	19	12	31	13	70	1	0	4	170	11.2	30	121	12:46	40.3
2017-18	CHICAGO	NHL	57	8	17	25	5	58	1	0	0	96	8.3	25	94	12:48	46.2
	NASHVILLE	NHL	21	3	3	6	-4	14	0	0	2	33	9.1	13	19	13:46	37.5
2018-19	NASHVILLE	NHL	64	10	10	20	7	44	0	0	2	113	8.8	21	69	13:26	15.4
	PHILADELPHIA	NHL	19	2	4	6	-6	30	0	0	0	32	6.3	18	38	12:03	66.7
NHL TOTALS			245	42	47	89	13	218	2	0	8	455	9.2	112	357	12:51	43.2

		HARTN	IAN'S	PRI	JFE	SSIC	JNAI	. PLA	VOF	F C	AREE	R					
SEASON	TEAM	LEAGUE	GP	G	Α	PTS	+/-	PIM	PP	SH	GW	S	\$%	BS	Н	TOI	F0%
2012-13	Plymouth	OHL	9	4	2	6	4	16	0	0	0	_	_	_	-	_	_
2013-14	Plymouth	OHL	5	0	4	4	-6	8	0	0	0	_	-	-	_	-	-
2014-15	Rockford	AHL	8	2	1	3	-6	8	1	0	1	19	10.5	-	_	-	-
2015-16	Rocford	AHL	3	1	0	1	2	4	1	0	1	8	12.5	-	_	-	
2016-17	CHICAGO	NHL	4	0	0	0	-3	14	0	0	0	6	0.0	2	7	11:34	66.7
2017-18	NASHVILLE	NHL	9	2	1	3	0	10	0	0	1	12	16.7	4	12	11:57	42.9
NHL TOTALS	3		13	2	1	3	-3	24	0	0	1	18	11.1	6	19	11:50	50.0

- · Set career highs in goals, PPG, GWG and PIM.
- Scored eight (4-4=8) of his 12 points on the power play.
- Skated season-high 19:58 at FLA (3/8).
- Tallied PPG and four shots at WPG (2/26).
- Played in 100th career NHL game at DET (2/22).
- Recorded PPG and assist vs. NJ (2/15).
- Tallied PPG in second game with Wild at DAL (2/1).
- Skated 16:50 in Wild debut at COL (1/23).
- Tallied season-high two points at MTL (11/10) and vs. NJ (2/15).
- Recorded first career GWG vs. CAR (11/3).
- Notched season-high five shots vs. VAN (10/24).

#### CAREER

DEFENSEMAN

Shoots: Left

Ht: 5-9 · Wt: 176

Born: 8/24/88

Maple Ridge, BC, CAN

- Has tallied 23 of his 39 career points (8-15=23) on the power play.
- Set career highs in games played, assists, points, PPA, PPP, shots on goal, hits and blocked shots in 2017-18.
- Ranked second amongst team defensemen in PPA and PPP in 2017-18.
- Notched career-best seven shots on goal at COL (3/24/18).
- Tallied a career-high three points (1-2=3) vs. CBJ (1/23/18).
- Recorded two assists vs. STL (10/21/17) for first career multi-point game.
- Ranked T-2nd amongst team defensemen in goals and third in scoring despite playing only 23 games with Chicago (AHL) in 2016-17.
- Led Bakersfield (AHL) in assists and PPA (14), ranked second in scoring and PPG and T-5th in goals in 2015-16.
- Ranked T-12th in scoring amongst AHL defensemen in 2015-16.
- Played in 2015 AHL All-Star Game.
- Ranked T-1st amongst AHL defensemen in goals, T-3rd in PPA (16), fourth in scoring, T-4th in PPG and T-7th in assists in 2014-15.
- Skated career-high 22:19 and blocked career-best six shots at ARI (12/16/14).
- Tallied first career NHL goal at VAN (10/11/14, Miller).
- Made NHL debut at ANA (1/3/14).
- Ranked second amongst AHL defensemen in PPG, third in PPA (24) and shots on goal, fifth in scoring and assists and T-6th in goals in 2013-14.
- Played in 2013 AHL All-Star Game.
- Ranked second on team in assists and PPA (13) and T-4th in scoring in 2012-13.
- Totaled 112 points (24-88=112) in 150 games at Bemidji State University (2008-12). All-time leading scorer amongst defensemen in school history.
- Led team in assists and ranked T-2nd in scoring during senior season at Bemidji State in 2011-12.
- Ranked second on team in assists and fourth in scoring in 2010-11.
- · Named to the All-CHA First-Team in 2009-10 and named CHA Defensive Player of the Week four times.
- Led League rookies and CHA defensemen in scoring in 2008-09. Named CHA Rookie of the Year and to the CHA All-Rookie Team.
- Ranked second on team in assists and third in scoring in 2008-09 as Bemidji State advanced to the NCAA Frozen Four.

#### CAREER TRANSACTIONS

- Acquired by Minnesota along with a sixth-round selection (Nikita Nesterenko) in the 2019 NHL Entry Draft from Vegas in exchange for the Wild's fifth-round selection (Isaiah Saville) in 2019 NHL Entry Draft; Signed as a free agent with Vegas, July 1, 2017; Claimed off waivers by Nashville from St. Louis, Jan. 17, 2017; Signed as a free agent with St. Louis, July 2, 2016; Signed as a free agent with Edmonton, July 7, 2013.
- Signed through 2020-21. Becomes an unrestricted free agent 2021-22.

### PERSONAL

- Charitable interests include initiatives involving animals, military/veterans and kids.
- · Wife, Katie, and son, Colby.
- · Lists Adam Sandler as his favorite actor.
- If he had to pick two past or present players to skate with him for a 3-on-3 pond hockey tournament team, he would choose Jared Spurgeon and Alex Stalock, #Ourlce

									HUN'	T VS	S. NH	IL									
EAM	GP	G	A PT	S	+/-	PIM	TEAN	l GP	G	Α	PTS	+/-	PIM	TE	AM	GP	G	Α	PTS	+/-	PIM
NA	7	0	2	2	-3	0	EDM	3	0	1	1	0	0	PI	T	1	0	0	0	-1	0
RI	7	0	3	3	4	0	FLA	2	0	1	1	0	0	SJ		4	0	0	0	-1	0
OS	5	0	0	0	-2	4	LA	3	0	0	0	-3	0	ST	L	6	0	2	2	-4	2
UF	4	0	1	1	2	0	MIN	1	0	1	1	1	0	TB	}	6	0	0	0	-2	0
AR	5	1	1	2	1	4	MTL	5	2	1	3	-1	0	TO	IR	1	0	0	0	-1	0
GY	5	0	0	0	-7	0	NJ	4	1	4	5	2	0	VA	N	5	1	0	1	-2	0
HI	3	1	1	2	0	0	NSH	6	1	0	1	-4	0	VE	K	1	0	0	0	0	0 .
BJ	2	1	2	3	-2	2	NYI	5	0	2	2	-2	0	W		2	0	0	0	2	2
0L	5	0	1	1	-1	0	NYR	3	0	0	0	3	2	W	PG	5	1	0	1	-1	2
AL	9	1	3	4	3	0	OTT	2	0	2	2	-1	0								
ET	2	0	1	1	2	0	PHI	- 1	0	0	0	0	0								

### HUNT'S CAREER HIGHLIGHTS

**Goals. Game:** 1-10 times Assists. Game: 2 - three times **Points. Game:** 3 – vs. CBJ. 1/23/18

PIM, Game: 2 - nine times

+/-, Game: 2 - eight times **Shots. Game:** 7 – at COL. 3/24/18 **TOI. Game:** 22:19 – at ARI. 12/16/14 Goal Streak: None

**Assist Streak:** 5g - 10/17 - 10/30/17**Point Streak:** 5g - 10/17 - 10/30/17Career Hat Tricks: None Career Shootout: 0-0

			HUNT	'S P	ROF	ESSI	ONA	L CA	REE	R						
SEASON	TEAM	LEAGUE	GP	G	Α	PTS	+/-	PIM	PP	SH	GW	S	\$%	BS	Н	TOI
2008-09	Bemidji State	CHA	37	9	23	32	5	24	7	0	1	91	9.9	31	_	
2009-10	Bemidji State	CHA	37	7	26	33	15	35	5	0	1	94	7.4	29	_	_
2010-11	Bemidji State	WCHA	38	3	18	21	-4	33	2	0	0	65	4.6	32	-	
2011-12	Chicago	AHL	14	1	4	5	-3	8	1	0	0	24	4.2	_		
	Bemidji State	WCHA	38	5	21	26	-5	8	2	0	2	77	6.5	57		
2012-13	Chicago	AHL	65	4	29	33	2	22	2	0	1_	84	4.8	-		
2013-14	EDMONTON	NHL	3	0	0	0	-3	0	0	0	0	1	0.0	2	0	12:36
	Oklahoma City	AHL	66	11	39	50	7	34	9	0	2	170	6.5			
2014-15	EDMONTON	NHL	11	1	2	3	-6	0	1	0	0	20	5.0	10	8	19:29
	Oklahoma City	AHL	62	19	32	51	-6	18	8	0	3	200	9.5	-		
2015-16	EDMONTON	NHL	7	0	0	0	-1	2	0	0	0	12	0.0	7	7	14:11
	Bakersfield	AHL	57	13	28	41	5	18	8	0	3	154	8.4	_	_	
2016-17	ST. LOUIS	NHL	9	1	4	5	-2	2	1	0	0	12	8.3	1	0	13:36
	NASHVILLE	NHL	3	0	1	1	1	0	0	0	0	2	0.0	2	0	17:13
	Chicago	AHL	23	9	20	29	9	6	2	0	1	57	15.8	-		
2017-18	VEGAS	NHL	45	3	15	18	-5	6	2	0	0	80	3.8	36	19	16:30
2018-19	VEGAS	NHL	13	2	5	7	3	2	1	0	1	28	7.1	10	7	15:10
	MINNESOTA	NHL	29	3	2	5	-5	6	3	0	0	47	6.4	18	11	14:46
WILD TOTAL	S		29	3	2	5	-5	6	3	0	0	47	6.4	18	11	14:46
NHL TOTALS			120	10	20	39	-18	18	8	0	1	202	5.0	86	52	15:50

		HUN	1 2 PH	iUtt	551	UNAI	L PLI	AYUF	t GP	lket	:K					
SEASON	TEAM	LEAGUE	GP	G	Α	PTS	+/-	PIM	PP	SH	GW	S	\$%	BS	Н	TOI ·
2011-12	Chicago	AHL	5	1	3	4	1	0	0	0	0	10	10.0	_	_	
2013-14	Oklahoma City	AHL	3	1	0	1	-2	4	0	0	0	10	10.0	_	_	_
2014-15	Ohlahoma City	AHL	10	3	7	10	-3	6	1	0	0	29	10.3	-	-	_
=====																

NHL TOTALS

NO NHL POSTSEASON EXPERIENCE

#### CAREER TRANSACTIONS

- Selected by Minnesota in the first round (sixth overall) of the 2001 NHL Entry Draft.
- Signed through 2019-20. Becomes an unrestricted free agent 2020-21.

#### **PERSONAL**

- · Charitable interests include Children's Hospital, where he is a title sponsor of two private patient rooms in the hospital's Neuroscience and Epilepsy Center.
- · Wife, Helena, daughter, Sofie, and sons, Kasper and Oskar.
- His first job was helping out at his parent's ice cream shop.
- If he had to pick two past or present players to skate with him for a 3-on-3 pond hockey tournament team, he would choose his brother. Saku and Tuomo Ruutu #Ourlce

								ŀ	(OIV	U V	S. N	HL								
TEAM	GP	G	A P	TS	+/-	PIM	TEAM	GP	G	A	PTS	+/-	PIM	TEAM	GP	G	Α	PTS	+/-	PIM
ANA	44	10	18	28	-3	20	EDM	63	7	39	46	18	26	PIT	19	5	6	11	-2	8
ARI	41	8	25	33	2	24	FLA	16	5	12	17	7	10	SJ	43	10	12	22	-3	32
BOS	17	2	5	7	-3	8	LA	42	12	29	41	10	20	STL	52	12	24	36	4	42
BUF	17	4	12	16	3	6	MIN	-	-	-	-	-	-	TB	18	4	8	12	4	16
CAR	18	2	14	16	4	14	MTL	16	2	4	6	-7	16	TOR	17	4	7	11	3	10
CGY	63	13	23	36	2	42	NJ	16	2	10	12	3	4	VAN	61	13	33	46	16	36
CHI	56	8	30	38	-3	32	NSH	48	9	34	43	5	26	VGK	5	1	1	2	2	0
CBJ	38	8	22	30	8	18	NYI	15	3	11	14	10	4	WAS	17	3	11	14	-4	4
COL	70	18	29	47	7	54	NYR	13	4	5	9	-3	4	WPG	34	7	17	24	0	10
DAL	47	13	21	34	-4	38	OTT	17	3	6	9	-10	6							
DET	35	9	16	25	7	22	PHI	15	0	3	3	-5	12							

## **KOIVU'S CAREER HIGHLIGHTS**

**Goals, Game:** 2-17 times **+/-, Game:** 4 – two times Assists. Game: 4 - two times Shots. Game: 9 - four times **Points. Game:** 5 – vs. FLA. 10/16/08 **TOI. Game:** 27:41 – vs. DAL. 4/10/10 **PIM, Game:** 12 – vs. TB, 11/28/08 **Goal Streak:** 3g – five times

**Assist Streak:** 6g - 12/23/09 - 1/2/10**Point Streak:** 8g - 10/15 - 10/30/15Career Hat Tricks: None Career Shootout: 41-105

KOIVU'S PROFESSIONAL CAREER SEASON TEAM LEAGUE A PTS +/- PIM PP SH GW S S% BS H TOI FO% 2004-05 Houston MINNESOTA 2005-06 NHI 15 21 96 6.3 17 22 13:17 47.4 MINNESOTA 2006-07 NHI 162 12.3 50 56 17:28 50.9 2007-08 MINNESOTA NHI 144 7.6 21 40 20:53 52.5 2008-09 MINNESOTA NHL 2009-10 MINNESOTA NHL MINNESOTA 2010-11 NHI 45 62 191 8.9 29 63 19:29 52.8 MINNESOTA NHL 44 28 2011-12 32 10 129 9.3 21 62 21:21 52.3 2012-13 MINNESOTA NHL 37 127 8.7 18 47 21:06 54.0 26 MINNESOTA NHL 147 7.5 32 33 20:56 54.8 2013-14 43 54 24 0 N 2014-15 MINNESOTA NHI 14 34 48 38 4 179 7.8 41 40 19:16 55.2 U MINNESOTA 141 12.1 57 38 19:56 56.1 2015-16 NHI 39 56 6 40 10 2 2016-17 MINNESOTA NHL 58 34 2 0 4 139 12.9 65 32 19:06 55.2 27 MINNESOTA 3 2017-18 NHL 14 46 9 46 0 2 170 8.2 53 51 18:29 51.4 MINNESOTA 2018-19 NHL 8 21 29 -2 22 0 0 89 9.0 32 13 18:18 54.6 59 10 33 2,196 9.2 524 592 19:23 53.7 WILD/NHL TOTALS 973 201 487 688 68 564

		KOIV	U'S F	ROF	ES	SION	AL F	PLAY	OFF	CAF	REER						
SEASON	TEAM	LEAGUE	GP	G	Α	PTS	+/-	PIM	PP	SH	GW	S	\$%	BS	Н	TOI	F0%
2004-05	Houston	AHL	5	1	0	1	-1	2	0	0	1	_	_	_	-	_	
2006-07	MINNESOTA	NHL	5	1	0	1	-1	4	0	0	0	8	12.5	1	2	17:43	60.5
2007-08	MINNESOTA	NHL	6	4	1	5	0	4	0	1	0	20	20.0	4	9	21:56	49.2
2012-13	MINNESOTA	NHL	5	0	0	0	-6	8	0	0	0	11	0.0	4	11	20:30	52.1
2013-14	MINNESOTA	NHL	13	1	6	7	-4	10	0	0	0	30	3.3	9	17	20:32	57.6
2014-15	MINNESOTA	NHL	10	1	3	4	-4	2	1	0	0	14	7.1	6	7	18:13	53.3
2015-16	MINNESOTA	NHL	6	3	2	5	0	2	1	0	2	14	21.4	10	6	21:29	56.7
2016-17	MINNESOTA	NHL	5	1	1	2	-1	0	1	0	0	6	16.7	4	5	20:09	64.2
2017-18	MINNESOTA	NHL	5	0	4	4	-2	2	0	0	0	13	0.0	4	1	18:09	46.3
WILD/NHL 1	OTALS		55	11	17	28	-18	32	3	1	2	116	9.5	42	58	19:51	55.4



[MEE-koh KOY-voo]

**CENTER** 

Shoots: Left

Ht: 6-3. Wt: 213

Born: 3/12/83

Turku, FIN

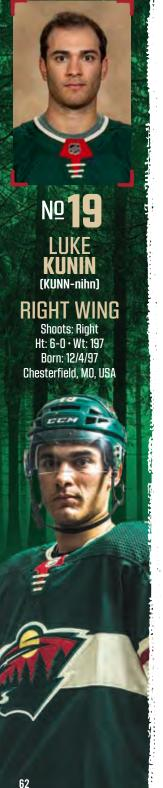
EEM

## 2018-19 HIGHLIGHTS

- Suffered ACL and meniscus tear in right knee at BUF (2/5) and missed final 29 games of season.
- Tallied 200th career NHL goal at VGK (1/21) second player in franchise history to reach milestone
- Tallied assist vs. DET (1/12) 13th straight season recording at least 20 assists.
- Recorded season-best, five-game point streak (2-6=8, 11/13-11/21).
- Tallied three points (1-2=3) vs. VAN (11/15).
- Notched three assists at LA (11/8)
- Tallied two assists and won 19-of-23 faceoffs at SJ (11/6).
- Skated season-high 23:06 vs. VGK (10/3).

#### CAREER

- Ranks first on the Wild's all-time lists in gamed played, assists, points, plus/minus rating, shots on goal, PPP, SHP, OT goals and multi-point games (150), T-1st in PPG, second in goals, SHG, GWG and PIM.
- Franchise leader in career Stanley Cup Playoff games, T-1st in assists, second in scoring and third
- . Mikko and Saku (255) are 14th set of brothers to score at least 200 goals in NHL.
- Led team in scoring and ranked second in shots on goal during 2018 playoffs.
- Led team forwards in SHTOI, second in TOI/game and T-2nd in blocked shots in 2017-18.
- Skated in 900th career NHL game vs. WSH (2/15/18).
- Finalist for 2017 Frank J. Selke Trophy for first time in career. Ranked fifth in the NHL in FOW, sixth in FO and T-8th in plus/minus rating.
- Set career highs in plus/minus rating and blocked shots in 2016-17.
- Tallied GWG for 600th career NHL point vs. NSH (2/18/17).
- · Ranked second on team in goals and T-3rd in scoring during 2016 playoffs.
- Set franchise record winning 27 faceoffs in Game 6 of 2016 Western Conference Quarterfinal vs. DAL (4/24/16)
- Recorded two GWG during 2016 playoffs. Tallied game-tying goal in third period and overtime winner in Game 5 of Western Conference Quarterfinal at DAL (4/22/16). Recorded GWG in Game 3 vs. DAL
- · Led team in scoring and PPG, ranked second in assists and fifth in goals in 2015-16.
- . Ranked fourth in the NHL in FOW and sixth in FO in 2015-16. Ranked T-13th amongst NHL forwards
- Tallied three assists in the first period vs. CGY (3/24/16) to become third player in franchise history to tally three assists in a period.
- Skated in 744th career NHL game vs. FLA (2/28/16) to pass Nick Schultz for most career games played with Minnesota
- Recorded career-high, eight-game point streak (3-7=10, 10/15-10/30/15).
- Ranked third in NHL in FOW and fourth in FO in 2014-15, setting career highs in both categories.
- Led team with 60 takeaways (T-15th in NHL), T-2nd in GWG, third in assists and shots and fourth in
- Notched three points (2-1=3) vs. LA (3/28/15) to set franchise record for most career multi-point games
- Led NHL in FO% during 2014 playoffs.
- Missed 17 games and did not participate in 2014 Olympics due to ankle fracture suffered vs. WSH (1/4/14)
- · Ranks fifth in TOI/game amongst NHL forwards and 12th in FO% in 2013-14.
- Recorded three assists at NYI (3/18/14) to become Wild's all-time leading scorer.
- · Ranked fifth in NHL in FO, sixth in FOW and seventh in TOI/game amongst NHL forwards in 2012-13.
- Named to 2012 NHL All-Star Game but did not play due to injury.
- Tied Wild record with four assists, including 200th career NHL assist, and was a career-best plus-4 in 400th career NHL game vs. ARI (1/2/11).
- Named first full-time team captain in Wild history (10/20/09).
- Set career highs in goals, assists and points, leading Minnesota in assists (one shy of Wild singleseason record) and points (fourth-most in Wild single season) in 2009-10.
- Led team in points, assists and SHG in 2008-09.
- Tallied nine points (1-8=9) in first three games of 2008-09 season to become first NHL player to record nine or more points in team's first three games of the season since Adam Oates in 1993-94
- Tallied a goal in first four games of 2008 Western Conference Quarterfinal against Colorado. Led team in goals and ranked second in playoff scoring.
- Recorded first career playoff goal in Game 2 of 2007 Western Conference Quarterfinal at ANA (4/13/07, Bryzgalov).
- Scored first career NHL goal at ANA (11/6/05, Giguere).
- Made NHL debut at SJ (11/5/05).
- Ranked second on team in goals and played in 2005 AHL All-Star Game.
- Has played in 14 international tournaments for Finland including 2016 World Cup of Hockey (captain).
- Tallied 10 points (4-6=10) and plus-8 rating in 10 games as Finland earned silver medal at 2016 IIHF World Championship. Captain ranked T-8th in tournament scoring and T-11th in plus/minus rating, Led Finland in scoring as captain at the 2012 IIHF World Championship.
- · Captained Finland to a gold medal at 2011 IIHF World Championship and 2000 IIHF Under-18 World Championship



- Ranked second on lowa in goals, shots on goal and PIM and third in scoring during Calder
- · Recorded assist, three hits, three blocked shots and tied career best with five shots on goal vs. WPG (4/2).
- Tallied first career GWG at WSH (3/22).
- Won career-high 10 faceoffs vs. COL (3/19).
- Skated career-high 22:04 vs. NSH (3/3).
- Recorded career-high two goals and tied career best with a plus-3 rating vs. PHI (2/12).
- Tallied five points (1-4=5) during career-best, three-game point streak (2/5-2/9).
- Recorded two points (1-1=2) and plus-3 rating at NJ (2/9).
- Registered career-best plus-3 rating and tied career best with two assists at OTT (1/5).
- Tied career-high with five hits vs. PIT (12/31).
- Notched career-high five hits and fighting major (Polak) vs. DAL (12/22).
- Made season debut with Minnesota vs. MTL (12/11).

### **CAREER**

- Suffered ACL tear in left knee vs. DET (3/4/18) and missed remainder of season.
- Represented Iowa at 2018 AHL AII-Star Game.
- Tallied first career NHL goal vs. NYI (10/26/17, Greiss) first player in team history to score first career NHL goal shorthanded.
- Recorded first career NHL points with two assists and led team with four hits at CGY (10/21/17).
- Made NHL debut vs. CBJ (10/14/17).
- Tallied hat trick for lowa in 4-0 win vs. Rockford (3/28/17).
- Made professional debut at Cleveland, tallying seven shots and four PIM (3/24/17).
- Led Badgers in goals, PPG (9), scoring and shots on goal (112), ranked T-1st in SHG (2) and T-3rd in GWG (2) in 2016-17.
- · Served as team captain in 2016-17. First time in 41 years, a sophomore served as captain
- Ranked second in the Big-10 in goals, T-2nd in SHG, T-3rd in PPG and seventh in scoring in shots on goal in 2016-17.
- Ranked T-3rd in goals and T-8th in scoring amongst NCAA freshman skaters (secondyoungest player in NCAA) and became the first Badger to be named to the Big-10 All-Freshman Team in 2015-16.
- Led team in goals and shots on goal and ranked second in scoring in 2015-16. Goal total ranked T-5th in the Big-10.
- Played in the 2015 CCM/USA Hockey All-American Prospects Game and posted a gamehigh three points (2-1=3).
- One of six players selected in the 2016 NHL Entry Draft from the St. Louis Blues Under-16
- Served as captain of the U.S. National Team Development Program's Under-18 Team in 2014-15. Ranked T-2nd on team in PPG (7) and T-5th in goals.
- Has played for Team USA in three IIHF World Championships.
- Skated in three games for the United States at 2019 IIHF World Championship.
- Served as captain and helped United States win gold medal at 2017 IIHF World Junior Championship posting four points (2-2=4) in seven games.
- · Scored six goals and a plus-9 rating in seven games to help Team USA win a gold medal at the 2015 IIHF Under-18 World Championship. Goal total ranked T-3rd in tournament.
- Played with the U.S. National Under-18 Team that placed second at the 2015 Under-18 Five Nations Tournament in Czech Republic.
- Helped United States claim gold at the 2014 World Under-17 Hockey Challenge.

- . Member of U.S. National Under-17 Team that finished first at the 2014 Five Nations Tournament in Sweden and the Under-17 Team that won the 2014 World Under-17 Hockey Challenge title in Sydney, Nova Scotia.
- Led St. Louis AAA Blues Under-16 team in goals (30) and ranked second in scoring with 68 points (behind Matthew Tkachuk) in 2012-13.
- Member of U.S. National Under-17 Team that captured the 2013 Four Nations Tournament championship in Slovakia.

#### CAREER TRANSACTIONS

- Selected by Minnesota in the first round (15th overall) of the 2016 NHL Entry Draft.
- Signed through 2019-20. Becomes a restricted free agent 2020-21.

- Charitable interests include Children's Hospital and JDRF.
- Enjoys watching and playing golf.
- . His first job was a hockey camp counselor.
- If he had to pick two past or present players to skate with him for a 3-on-3 pond hockey tournament team, he would choose Wayne Gretzky and Bobby Orr. #Ourlce

								K	UNI	N V	S. NI	HL								
TEAM	GP	G	A PT	S	+/-	PIM	TEAM	GP	G	Α	PTS	+/-	PIM	TEAM	GP	G	A	PTS	+/-	PIM
ANA	2	0	0	0	-2	2	EDM	1	0	1	1	1	0	PIT	3	0	0	0	1	0
ARI	1	0	0	0	-1	2	FLA	1	0	0	0	-1	0	SJ	1	0	0	0	-1	0
BOS	3	0	0	0	-4	9	LA	1	0	0	0	-1	0	STL	2	0	0	0	-1	0
BUF	1	0	2	2	1	0	MIN	-	-	-	-	-	-	TB	1	0	0	0	0	2
CAR	1	0	0	0	-2	2	MTL	4	0	0	0	1	0	TOR	2	0	1	1	1	0
CGY	3	0	2	2	1	4	NJ	3	1	- 1	2	2	0	VAN	1	0	0	0	0	2.
CHI	2	0	0	0	-2	4	NSH	4	0	0	0	-1	2	VGK	2	0	0	0	-1	0
CBJ	2	0	0	0	-1	2	NYI	3	1	0	1	-1	0	WAS	2	1	0	1_	1_	0
COL	3	0	0	0	-4	0	NYR	2	0	1	1	1	0	WPG	6	1	2	3	3	0.
DAL	3	0	0	0	-2	7	OTT	1	0	2	2	3	0							
DET	3	2	1	3	-2	2	PHI	4	2	0	2	-1	0							

### **KUNIN'S CAREER HIGHLIGHTS**

**Goals, Game:** 2 - vs. PHI, 2/12/19Assists. Game: 2 - three times **Points, Game:** 2 – six times **PIM, Game:** 7 – vs. DAL, 12/22/18

+/-, **Game**: 3 — three times Shots. Game: 5 - two times **TOI, Game:** 22:04 – vs. NSH, 3/3/19 Goal Streak: None

**Assist Streak:** 3g - 2/5 - 2/9/19**Point Streak:** 3g - 2/5 - 2/9/19Career Hat Tricks: None Career Shootout: 0-1

			KUNI	N'S	PRO	JFES	SIOI	NAL	CAR	EER							
SEASON	TEAM	LEAGUE	GP	G	Α	PTS	+/-	PIM	PP	SH	GW	S	\$%	BS	Н	TOI	F0%
2013-14	U.S. National Team	USHL	32	11	12	23	-4	27	4	0	2	89	12.4	_			
2014-15	U.S. National Team	USHL	20	10	4	14	9	12	2	0	1	55	18.2	_	_		
2015-16	U. of Wisconsin	Big-10	34	19	13	32	-9	34	5	1	1	127	15.0	28	_		46.4
2016-17	lowa	AHL	12	5	3	8	2	16	0	0	2	35	14.3	_	_		
	U. of Wisconsin	Big-10	35	22	16	38	-2	30	9	2	2	112	19.6	25	_		52.3
2017-18	MINNESOTA	NHL	19	2	2	4	-3	13	0	<u> </u>	0	32	6.3	8	34	12:59	44.4
	lowa	AHL	36	10	9	19	-6	34	5	0	1	77	13.0	_	_		
2018-19	MINNESOTA	NHL	49	6	11	17	-9	27	0	0	1_	88	6.8	34	67	15:53	44.0
	lowa	AHL	28	12	8	20	2	30	3	0	1	59	20.3	_	_		
WILD/NHL T	OTALS		68	8	13	21	-12	40	0	1	1	120	6.7	42	101	15:04	44.1

		KUNI	N'S P	ROF	ES	SION	AL F	PLAY	OFF	CAF	REER						
YEAR	TEAM	LEAGUE	GP	G	Α	PTS	+/-	PIM	PP	SH	GW	S	\$%	BS	Н	TOI	F0%
2018-19	lowa	AHL	11	6	2	8	1	18	0	0	1	31	19.4	_	_	_	_
WILD/NHI	2 IATOT						NI	NHI F	27209	FASON	FXPFF	RIFNCE					

63

65



- Set career high in blocked shots (T-6th amongst NHL forwards).
- Only NHL player to record 10-plus shots in three games during season.
- Led team in scoring, goals, PPG (10) and shots, ranked T-1st in multi-point games (12), second in PPP (16), T-2nd in GWG (4) and third in assists.
- Recorded career-high 11 shots vs. ANA (1/17) tied franchise record (Rolston).
- Skated in 900th career NHL game at EDM (12/7).
- Tallied season-best, six-game point streak (5-1=6, 11/17-11/29).
- Notched 341st career goal vs. BUF (11/17) to become all-time leader in goals scored by Minnesota-born
- Tallied GWG for 700th career NHL point at LA (11/8).
- · Notched 100th career PPG at SJ (11/6).

#### CAREER

8

**7ACH** 

(pah-REE-see)

**LEFT WING** 

Shoots: Left

Ht: 5-11 · Wt: 195

Born: 7/28/84

Minneapolis, MN, USA

- Since entering NHL in 2005-06, ranks third in GWG, fifth in shots on goal, eighth in goals and ninth in PPG amongst active players.
- Ranks first amongst active American-born players in goals and fourth in scoring.
- Franchise's all-time leader in playoff scoring, goals and PPG, ranks T-1st in assists and second in
- · Led team in goals and ranked second in scoring during 2018 playoffs. Scored a goal in first three games of Western Conference Quarterfinal series before suffering a fractured sternum in Game 3 vs.
- · Ranked T-1st on team in goals and scoring during 2017 playoffs.
- Led team in goals, GWG (T-11th in NHL) and shots on goal, second in scoring and PPG and fourth in assists in 2015-16
- Led NHL with three hat tricks during 2015-16 season (at COL 10/8/15, at CBJ 1/5/16 and vs. CGY
- Tallied three goals in 11:12 span of first period vs. CGY (3/24/16) to become first player in franchise history to tally three goals in a period and set a franchise record for fastest three goals.
- Led team in scoring and assists, and ranked T-1st in goals during 2015 playoffs.
- Led team in goals (T-10th in NHL), PPG (T-11th), scoring and shots (15th), T-1st in plus/minus rating. second in takeaways (47) and fourth in hits in 2014-15.
- Led team in scoring and assists, and ranked T-1st in goals during 2014 playoffs.
- Notched a career-best, six-game point streak (3-7=10) in first six games of 2014 Western Conference Quarterfinal against Colorado. Point total was career high in a playoff series. Established career-best, four-game assist streak (0-5=5) in Games 1-4.
- Tallied franchise record and career high four points (2-2=4) including GWG in Game 6 vs. COL (4/28/14). Scored 49 seconds into contest to set franchise record for fastest goal to start a playoff game.
- Ranked fourth in the NHL in PPG in 2013-14.
- Recorded 500th career NHL point with first of two assists vs. PIT (4/5/14) joining his dad, J.P. (594) to become third father-son duo to each tally at least 500 points in NHL history (Gordie and Mark Howe.
- · Led Minnesota in goals, points, PPG, GWG and shots on goal, ranked second in multi-point games in 2012-13. Ranked third in the NHL in shots on goal and 14th in TOI/game amongst forwards.
- Scored 200th career NHL goal at ARI (2/4/13), becoming the 36th American-born and eighth Minnesotaborn player to reach milestone. Joined his dad, J.P., (238) to become the second father-son duo to each score at least 200 NHL goals - Bobby (610) and Brett (741) Hull.
- Captained New Jersey to 2012 Stanley Cup Final and ranked T-1st in NHL in goals and T-6th in playoff
- Missed majority of the 2010-11 season due to a knee injury suffered at LA (10/30/10).
- Named to the 2009 NHL Second All-Star Team, a finalist for the Lady Byng Trophy and fifth in balloting for the Hart Trophy after setting career highs in goals, assists, points, plus/minus rating, PPG, PPP (30) and shots on goal in 2008-09.
- Notched second career hat trick at WSH (3/2/12, Neuvirth).
- Recorded his first career NHL hat trick (3-1=4) vs. MTL (11/30/07, Price).
- Named MVP of the 2007 NHL YoungStars Game.
- Scored the GWG, added an assist and skated 15:48 in NHL debut vs. PHI (10/5/05, Thibault).
- Has played in nine international tournaments for the United States including 2016 World Cup of Hockey.
- Tallied goal and averaged 18:29 in TOI/game as Team USA captain at 2014 Olympics.
- Named to the 2010 Olympic All-Star Team and ranked T-3rd in tournament scoring with eight points (4-4=8) in six games after helping Team USA claim a silver medal as an alternate captain, scoring the game-tying goal with 24.4 seconds remaining to send the gold-medal game vs. Canada into overtime.
- Played for Team USA at the 2008, 2007 and 2005 IHF World Championships, serving as an alternate
- Led tournament in scoring and served as an alternate captain as Team USA claimed first-ever IIHF World Junior Championship gold medal in 2004. Led team in scoring at 2003 IIHF World Junior Championship. Won a gold medal at the 2002 IIHF World Under-18 Championship.
- Totaled 116 points (49-67=116) in 76 games in two seasons (2002-04) at the University of North Dakota. Named to the 2003 WCHA All-Rookie Team, 2004 WCHA First All-Star Team. 2004 NCAA West First All-American Team and a finalist for the 2004 Hobey Baker Award.
- Tallied 340 points (146-194=340) in 125 games in two seasons (2000-02) at Shattuck-St. Mary's.

### **CAREER TRANSACTIONS**

- Signed by Minnesota as a free agent, July 4, 2012; Selected by New Jersey in the first round (17th overall) of the 2003 NHL Entry Draft.
- Signed through 2024-25. Becomes an unrestricted free agent 2025-26.

### PERSONAL

- Charitable interests include United Heroes League and Children's Hospital, where he is a title sponsor of a private patient room.
- · Wife, Alisha, and twins: son, Jaxson and daughter, Emelia, and son, Theodore.
- · His favorite TV show to binge watch is Breaking Bad.
- If he had to pick two past or present players to skate with him for a 3-on-3 pond hockey tournament team, he would choose his dad, J.P. and Bryan Trottier, #Ourlce

								P	ARI	SE V	S. N	HL									
TEAM	GP	G	A P	TS	+/-	PIM	TEAM	GP	G	Α	PTS	+/-	PIM	TEA	M G	ìΡ	G	Α	PTS	+/-	PIM
ANA	26	7	8	15	-1	27	EDM	25	9	7	16	-1	10	PIT		52	17	23	40	-5	26
ARI	23	11	8	19	7	8	FLA	35	13	13	26	3	12	SJ	- 2	24	9	11	20	1	4
BOS	34	8	12	20	-3	22	LA	26	7	12	19	0	10	STL		31	11	9	20	-6	22
BUF	34	11	12	23	6	12	MIN	5	1	3	4	-2	0	TB	:	34	14	13	27	0	15
CAR	33	18	13	31	3	10	MTL	34	15	13	28	16	12	TOF	. (	34	12	10	22	0	2
CGY	23	13	8	21	-6	18	NJ	10	2	4	6	-2	4	VAN	- 2	24	11	5	16	-7	8
CHI	34	7	9	16	0	10	NSH	30	13	-11	24	0	10	VGI		4	1	1	2	3	6
CBJ	18	11	4	15	5	8	NYI	52	21	26	47	8	20	WA	; ;	34	8	17	25	-2	10
COL	36	16	20	36	14	14	NYR	54	17	25	42	7	22	WP	3 4	47	20	22	42	23	16
DAL	33	15	16	31	8	10	OTT	31	10	20	30	3	4								
DET	19	12	10	22	4	2	PHI	47	21	20	41	6	16								

## PARISE'S CAREER HIGHLIGHTS

**Goals, Game:** 3 -five times Assists. Game: 4 - two times Points. Game: 4 - nine times **PIM, Game:** 15 – at ANA, 10/17/14

+/-, **Game**: 4 — three times **Shots. Game:** 11 – vs. ANA. 1/17/19 **TOI. Game:** 27:30 – at WSH. 11/12/11 **Goal Streak:** 6g - 11/7 - 11/19/09

**Assist Streak:** 6g - 11/26-12/8/11**Point Streak:** 10g - 11/7 - 11/28/09Career Hat Tricks: 5 Career Shootout: 43-107

		I	PARI	SE'S	6 PR	OFE	SSIO	NAL	CAF	REEF	}						
SEASON	TEAM	LEAGUE	GP	G	Α	PTS	+/-	PIM	PP	SH	GW	S	\$%	BS	Н	TOI	F0%
2004-05	Albany	AHL	73	18	40	58	_	56	_	-	_	_	-	_	_	_	
2005-06	NEW JERSEY	NHL	81	14	18	32	-1	28	2	0	5	133	10.5	22	11	13:08	42.6
2006-07	NEW JERSEY	NHL	82	31	31	62	-3	30	9	0	7	247	12.6	36	37	17:32	44.2
2007-08	NEW JERSEY	NHL	81	32	33	65	13	25	10	1	8	266	12.0	30	76	18:04	48.1
2008-09	NEW JERSEY	NHL	82	45	49	94	30	24	14	0	8	364	12.4	_17	65	18:45	44.6
2009-10	NEW JERSEY	NHL	81	38	44	82	24	32	9	1	5	347	11.0	34	108	19:46	37.5
2010-11	NEW JERSEY	NHL	13	3	3	6	-1	6	0	0	1	49	6.1	6	13	19:51	36.4
2011-12	NEW JERSEY	NHL	82	31	38	69	-5	32	7	3	3	293	10.6	39	65	21:29	47.6
2012-13	MINNESOTA	NHL	48	18	20	38	2	16	7	0	4	182	9.9	41	58	20:40	33.3
2013-14	MINNESOTA	NHL	67	29	27	56	10	30	14	1	5	245	11.8	45	70	20:26	41.7
2014-15	MINNESOTA	NHL	74	33	29	62	21	41	11	0	3	259	12.7	56	86	19:11	16.7
2015-16	MINNESOTA	NHL	70	25	28	53	-3	36	7	0	7	234	10.7	42	71	19:18	0.0
2016-17	MINNESOTA	NHL	69	19	23	42	-3	30	6	0	4	194	9.8	69	46	17:25	61.5
2017-18	MINNESOTA	NHL	42	15	9	24	0	14	2	0	4	119	12.6	37	26	17:04	41.7
2018-19	MINNESOTA	NHL	74	28	33	61	-2	26	10	0	5	229	12.2	71	49	18:40	26.5
WILD TOTAL	.S		444	167	169	336	25	193	57	1	32	1,462	11.4	361	407	18:59	34.3
NHL TOTALS	3		946	361	385	746	82	370	108	6	69	3,161	11.4	545	782	18:34	42.6

		PAKI	SE'S	<u> PKU</u>	FES	SIUI	NAL	PLAY	/UFF	IJΑ	KEEH						
SEASON	TEAM	LEAGUE	GP	G	A	PTS	+/-	PIM	PP	SH	GW	S	\$%	BS	Н	TOI	F0%
2005-06	NEW JERSEY	NHL	9	1	2	3	0	2	0	0	0	21	4.8	2	6	15:03	
2006-07	NEW JERSEY	NHL	11	7	3	10	4	8	2	0	1	45	15.6	4	18	19:08	27.3
2007-08	NEW JERSEY	NHL	5	1	4	5	-5	2	1	0	0	20	5.0	1	11	18:29	_
2008-09	NEW JERSEY	NHL	7	3	3	6	2	2	1	0	1	29	10.3	2	17	19:02	40.0
2009-10	NEW JERSEY	NHL	5	1	3	4	0	0	0	1	0	20	5.0	3	4	20:44	25.0
2011-12	NEW JERSEY	NHL	24	8	7	15	-8	4	3	0	1	87	9.2	15	56	20:53	0.0
2012-13	MINNESOTA	NHL	5	1	0	1	-7	2	0	0	0	17	5.9	3	12	21:24	0.0
2013-14	MINNESOTA	NHL	13	4	10	14	-3	6	2	0	1	49	8.2	7	20	20:29	33.3
2014-15	MINNESOTA	NHL	10	4	6	10	0	4	1	1	0	20	20.0	9	22	18:53	0.0
2015-16	MINNESOTA	NHL						DID	NOT P	LAY -	INJURE	D					
2016-17	MINNESOTA	NHL	5	2	1	3	-4	8	1	0	0	19	10.5	3	5	19:27	50.0
2017-18	MINNESOTA	NHL	3	3	0	3	0	2	2	0	0	5	60.0	2	1	16:56	_:
WILD TOTAL	LS		36	14	17	31	-14	22	6	1	1	110	12.7	24	60	19:44	33.3
NHL TOTALS	S		97	35	39	74	-21	40	13	2	4	332	10.5	51	172	19:27	28.6



- Set career high in games played. Shot total tied career best.
- Ranked second on team in hits, third in blocked shots and T-3rd in PIM.
- Tallied first goal of season and recorded season-high eight hits (tied career high) at VGK (3/29).
- Registered season-high five shots vs. NYR (3/16).
- Blocked five shots and skated season-high 22:56 at WPG (12/29).
- Skated in 200th career NHL game at PIT (12/20).
- Led team with five blocked shots and recorded fighting major vs. SJ (12/18).
- Tallied assist for first point with Wild vs. WPG (11/23).
- Set career high and tied franchise record with plus-5 rating in 13:19 of TOI at STL (11/3).
- Blocked season-high six shots at EDM (10/30).

#### CAREER

- Set career highs in assists, points, TOI/game, PIM, blocked shots and hits in 2017-18.
- Ranked second on team in blocked shots and SHTOI and third in hits in 2017-18.
- Recorded career-high eight blocked shots vs. BOS (3/23/18).
- Posted an assist, led team with seven blocked shots and recorded career-high six shots on goal vs. PIT (2/9/18).
- Posted career-high eight hits vs. CGY (3/20/16) and at MTL (3/28/17).
- Finished third amongst team defensemen in hits in 2015-16.
- Logged a career-high 23:49 in TOI at CAR (4/7/16).
- Tallied first career NHL goal at BUF (3/16/16, Lehner).
- Ranked T-2nd in plus/minus rating and T-3rd in scoring amongst team defensemen during 2015 playoffs.
- Recorded an assist on the series-clinching goal in Game 6 of 2015 Eastern Conference Quarterfinal at OTT (4/26/15).
- Tallied as assist for first career playoff point in Game 5 of 2015 Eastern Conference Quarterfinal vs. OTT (4/24/15).
- Made Stanley Cup Playoff debut in Game 4 of 2015 Eastern Conference Quarterfinal at OTT (4/22/15).
- Led team defensemen in goals, assists and scoring in 2013-14. Point total ranked fifth on team
- Ranked fourth among AHL defensemen with seven PPG in 2013-14.
- Ranked T-1st on team in PPG and GWG in 2012-13.
- Led team defensemen in goals and ranked third in shots on goal in 2012-13.
- Tallied one hit and one blocked shot in 9:43 of TOI in NHL debut at TB (3/9/13).
- Served as alternate captain during senior season at the University of Michigan in 2011-12.
- Ranked second on team in PIM in 2011-12.
- Advanced to the NCAA Frozen Four during his junior season in 2010-11. Recorded an assist in the NCAA National Championship as Michigan fell to the University of Minnesota Duluth 3-2 in overtime at Xcel Energy Center (4/9/11).
- The Wolverines advanced to the NCAA tournament all four seasons of his collegiate career (2008-12).

### **CAREER TRANSACTIONS**

- Signed by Minnesota as a free agent, July 1, 2018; Acquired by Dallas from Montreal along with Montreal's 2017 fourthround selection (later traded to Los Angeles Los Angeles selected Markus Phillips) in exchange for Jordie Benn, Feb.
  27, 2017; Acquired by Montreal from Toronto along with Toronto's 2010 second-round selection (later traded to Chicago,
  later traded back to Toronto, later traded to Boston Boston selected Jared Knight) in exchange for Mikhail Grabovski,
  July 3, 2008; Selected by Toronto in the fifth round (128th overall) of the 2008 NHL Entry Draft.
- Signed through 2020-21 season. Becomes an unrestricted free agent 2021-22.

#### PERSONAL

- Wife, Stefani and daughter, Sunny.
- Charitable interests include anything with animals, kids and environmental causes, specifically with oceans.
- His all-time favorite video game to play is Golden Eye.
- If he had to pick two past or present players to skate with him for a 3-on-3 pond hockey tournament team, he would choose Sergei Fedorov and Steve Yzerman. #Ourlce

								PA	TER	YN	VS. I	NHL									
TEAM	GP	G	A PT	S	+/-	PIM	TEAM	GP	G	Α	PTS	+/-	PIM	I	EAM	GP	G	Α	PTS	+/-	PIM
ANA	9	0	2	2	-1	0	EDM	6	0	0	0	-3	11	F	ΊΤ	5	0	1	1	-3	2
ARI	6	0	1	1	-1	17	FLA	13	0	1	1	1	6	S	J	12	0	0	0	-5	5
BOS	6	0	1	1	-2	0	LA	8	0	2	2	2	2	5	TL	11	0	1	1	5	8
BUF	9	1	1	2	-2	11	MIN	5	0	- 1	- 1	-1	0	Ī	В	12	0	2	2	-3	21
CAR	8	0	1	1	-2	0	MTL	5	0	1	1	1	4	Ī	OR	8	0	2	2	3	0
CGY	8	0	0	0	1	2	NJ	7	0	- 1	1	2	6	١	AN	8	0	0	0	-3	4
CHI	9	0	2	2	0	6	NSH	9	0	- 1	- 1	1	14	١	GK	5	1	- 1	2	4	0
CBJ	7	0	0	0	-5	4	NYI	10	0	1	1_	0	4	V	VAS	5	0	1	1	-4	0
COL	10	1	1	2	1	6	NYR	6	0	2	2	0	0	V	VPG	11	0	3	3	3	81
DAL	6	0	1	1	2	4_	OTT	8	0	0	0	-2	7_								
DET	8	0	1	_1_	-2	2	PHI	7	1	0	1_	-1	2								

### PATERYN'S CAREER HIGHLIGHTS

 Goals, Game: 1 – four times
 +/-, Game: 5 – at STL, 11/3/18

 Assists, Game: 1 – 32 times
 Shots, Game: 6 – vs. PIT, 2/9/18

 Points, Game: 1 – 36 times
 TOI, Game: 23:49 – at CAR, 4/7/16

 PIM. Game: 15 – two times
 Goal Streak: None

Assist Streak: 2g – five times Point Streak: 2g – five times Career Hat Tricks: None Career Shootout: 0-0

		PATER	RYN'S	PR	DFE	SSIC	INAL	. CAF	REER							
SEASON	TEAM	LEAGUE	GP	G	Α	PTS	+/-	PIM	PP	SH	GW	S	\$%	BS	Н	TOI
2008-09	U. of Michigan	CCHA	28	0	5	5	_	32	-	_	_	_	_	_	_	_
2009-10	U. of Michigan	CCHA	33	1	5	6	-	18	-	-	_	-	_	_	_	_
2010-11	U. of Michigan	CCHA	40	3	14	17	-	28	-	-	_	-	_	_	_	_
2011-12	U. of Michigan	CCHA	41	2	13	15	-	65	-	-	_	-	_	_	-	-
2012-13	MONTREAL	NHL	3	0	0	0	0	0	0	0	0	0	_	1	2	9:36
	Hamilton	AHL	39	7	5	12	-12	27	4	0	3	78	9.0	_	_	
2013-14	Hamilton	AHL	68	15	19	34	4	67	7	1	3	144	10.4	_	_	_
2014-15	MONTREAL	NHL	17	0	0	0	0	6	0	0	0	10	0.0	18	48	12:39
	Hamilton	AHL	53	3	12	15	-1	56	1	0	1	78	3.8	-	-	_
2015-16	MONTREAL	NHL	38	1	6	7	-8	49	0	0	0	32	3.1	52	100	16:45
	St. John's	AHL	3	0	0	0	-6	0	0	0	0	10	0.0	_	_	
2016-17	MONTREAL	NHL	24	1	5	6	1	4	0	0	0	28	3.6	43	44	14:23
	DALLAS	NHL	12	0	3	3	-2	6	0	0	0	14	0.0	23	25	17:31
2017-18	DALLAS	NHL	73	1	12	13	6	50	0	0	0	100	1.0	148	155	19:37
2018-19	MINNESOTA	NHL	80	1	6	7	-11	41	0	0	0	100	1.0	118	144	17:07
WILD TOTAL	S		80	1	6	7	-11	41	0	0	0	100	1.0	118	144	17:07
NHL TOTALS	i		247	4	32	36	-14	156	0	0	0	284	1.4	403	518	17:09

		PATERYN'S	PRO	FES	SIO	NAL	PLA	YOFI	F CA	REE	R					1
SEASON	TEAM	LEAGUE	GP	G	Α	PTS	+/-	PIM	PP	SH	GW	S	\$%	BS	Н	TOI
2014-15	MONTREAL	NHL	7	0	3	3	2	0	0	0	0	6	0.0	4	14	10:58
NHL TOTALS	3		7	0	3	3	2	0	0	0	0	6	0.0	4	14	10:58



- Tallied goal and plus-2 rating vs. WPG (4/2).
- Missed 12 games with a lower body injury suffered vs. PHI (2/12).
- Tied season best with four shots vs. NSH (3/25).
- Skated season-high 16:11 at BUF (2/5).
- Tallied season-high four shots and scored first goal with Wild vs. CHI (2/2).
- Won season-high 11 faceoffs at VGK (1/21).
- Tallied assist and skated 15:22 in Wild debut vs. CBJ (1/19).
- Recorded 100th career NHL assist at NYR (1/15).
- Tallied season-best two assists at NYI (1/8).
- Missed first 20 games of season due to injury. Made season debut vs. TOR (11/21).

#### CAREER

- Set a career high in faceoff % and ranked T-3rd on team in GWG and T-4th in PPG in 2017-18.
- Played in 300th career NHL game vs. NJ (2/18/18).
- Established career highs in assists and games played in 2016-17. Ranked T-2nd on the team in assists, T-3rd in scoring and T-4th in goals.
- Registered a career-best plus-4 rating and tied career best with three points (1-2=3) vs. CBJ (1/10/17).
- Recorded career-best, eight-game point streak (4-6=10, 10/13-10/30/16).
- Notched career-high seven shots on goal vs. NJ (3/27/16).
- Established career highs in goals and points in 2015-16. Ranked second on team in assists, T-2nd in scoring and third in goals.
- Skated career-best 24:50 vs. DET (10/10/15).
- Ranked fifth amongst NHL rookies in shots on goal and 10th in scoring in 2014-15.
- Ranked third amongst team forwards in TOI/game, T-3rd on team in assists, fourth in scoring and T-5th in goals in 2014-15.
- Recorded first career NHL assist and multi-point game (1-1=2) vs. CBJ (11/7/14).
- Tallied first career NHL goal vs. LA (11/2/14, Quick).
- Made NHL debut vs. NYI (10/10/14).
- Led team rookies in goals, assists and points in 2013-14.
- Recorded 10 points (5-5=10) in first 10 games with Charlotte (AHL) during first season of professional hockey in North America in 2013-14.
- Started 2012-13 season with Charlotte (AHL) and played 10 games before he was assigned to Calgary (WHL).
- His 11-game point streak (5-9=14, 3/21-4/18/13) was the longest by any player during the 2013 WHL postseason. Led team in playoff scoring.
- Ranked T-1st amongst WHL rookies in GWG (5), second in goals and PPG (14) and third in scoring in 2011-12.
- Led team in PPG, ranked second in goals, third in scoring and T-5th in assists in 2011-12.
   Earned Rookie of the Year honors for the Hitmen.
- Has represented Sweden at six IIHF World Championships.
- Ranked T-2nd on team in scoring with seven points (2-5=7) in 10 games to help Sweden win the gold medal at 2017 IIHF World Championship.
- Tallied four points (3-1=4) for Sweden at 2015 IIHF World Championship.
- Collected four points (2-2=4) in six games to help Sweden win silver medal at 2013 IIHF World Junior Championship.
- Played in six games at the 2012 IIHF World Junior Championship to help Sweden capture
  the gold medal at the event for the first time in 31 years.
- Earned five points (2-3=5) and a plus-5 rating in six games at the 2011 Under-18 World IIHF Junior Championship to help Sweden win a silver medal. Named one of Sweden's top three players in tournament.

- Totaled five points (3-2=5) and a plus-6 rating to help Sweden capture a silver medal at 2010 Under-18 IIHF World Championship.
- Skated in four games at 2009 Ivan Hlinka Memorial Tournament

### **CAREER TRANSACTIONS**

- Acquired by Minnesota from Carolina in exchange for Nino Niederreiter, Jan. 17, 2019; Selected by Carolina in the second round (42nd overall) of the 2011 NHL Entry Draft.
- Signed through 2021-22. Becomes an unrestricted free agent 2022-23.

#### PERSONAL

- · Lists New York as his favorite city to visit during the season.
- His favorite TV show to binge watch is Sons of Anarchy.
- Enjoys watching and player soccer and lists Chelsea as his favorite team.
- If he had to pick two past or present players to skate with him for a 3-on-3 pond hockey tournament team, he would choose Elias Lindholm and Peter Forsberg. #Ourlce

	RASK VS. NHL																				
TEAM	GP	G	A P	rs	+/-	PIM	TEAM	GP	G	Α	PTS	+/-	PIM	TI	MA	GP	G	Α	PTS	+/-	PIM
ANA	10	2	2	4	-2	2	EDM	9	0	4	4	3	2	P	IT	18	0	5	5	-12	2
ARI	9	2	3	5	-2	0	FLA	12	0	2	2	-8	0	S.		10	2	4	6	-4	2
BOS	14	0	1	1	-9	6	LA	9	2	4	6	1	6	S.	ΓL	8	1	5	6	-2	0
BUF	14	4	1	5	-3	0	MIN	8	2	4	6	-2	2	TI	3	12	1	6	7	2	0
CAR	1	0	0	0	0	0	MTL	14	2	6	8	3	2	T	)R	14	2	3	5	2	2
CGY	8	3	2	5	-1	2	NJ	18	2	4	6	-3	4	V	٩N	8	2	3	5	-4	0
CHI	9	4	0	4	4	0	NSH	10	4	2	6	5	6	V	GK	4	0	0	0	-1	6
CBJ	16	4	6	10	6	6	NYI	19	4	5	9	-1	6	W	AS	18	4	4	8	-2	0 '
COL	10	3	0	3	-5	4	NYR	17	4	5	9	-5	4	W	PG	9	3	- 1	4	-1	4
DAL	11	2	5	7	-1	4	OTT	10	1	6	7	4	2								
DET	13	3	5	8	5	0	PHI	20	2	3	5	-1	2								

### RASK'S CAREER HIGHLIGHTS

 Goals, Game: 2 – three times
 +/-, Game: 4 – vs. CBJ, 1/10/17

 Assists, Game: 3 – two times
 Shots, Game: 7 – vs. NJ, 3/27/16

 Points, Game: 3 – five times
 TOI, Game: 24:50 – vs. DET, 10/10/15

 PIM, Game: 4 – two times
 Goal Streak: 3g – two times

 $\begin{array}{lll} 1/10/17 & \textbf{Assist Streak: } 4g-two\ times \\ \text{J}, 3/27/16 & \textbf{Point Streak: } 8g-10/13-10/30/16 \\ \text{DET, } 10/10/15 & \textbf{Career Hat Tricks: None} \\ \text{imes} & \textbf{Career Shootout: } 1-9 \\ \end{array}$ 

RASK'S PROFESSIONAL CAREER																	
SEASON	TEAM	LEAGUE	GP	G	Α	PTS	+/-	PIM	PP	SH	GW	S	\$%	BS	Н	TOI	F0%
2011-12	Calgary	WHL	64	33	30	63	7	21	14	0	5	-	-	-	_	-	-
2012-13	Charlotte	AHL	10	1	4	5	7	0	0	0	0	10	10.0	-	-	-	-
	Calgary	WHL	37	14	27	41	14	16	6	0	4	-	-	-	-	-	-
2013-14	Charlotte	AHL	76	16	23	39	-3	20	4	0	1	160	10.0	-	-	-	-
2014-15	CAROLINA	NHL	80	11	22	33	-14	16	2	0	2	172	6.4	36	42	16:20	51.0
2015-16	CAROLINA	NHL	80	21	27	48	-6	24	5	0	5	160	13.1	34	32	16:59	51.2
2016-17	CAROLINA	NHL	82	16	29	45	-10	16	4	0	3	186	8.6	33	43	17:18	49.8
2017-18	CAROLINA	NHL	71	14	17	31	0	12	4	0	3	126	11.1	29	62	15:23	54.9
2018-19	CAROLINA	NHL	26	1	5	6	-3	4	0	0	0	25	4.0	8	25	12:02	45.1
	MINNESOTA	NHL	23	2	1	3	-1	4	0	0	0	30	6.7	4	15	12:11	50.5
WILD TOTAL	S		23	2	1	3	-1	4	0	0	0	30	6.7	4	15	12:11	50.5
NHL TOTALS			362	65	101	166	-34	76	15	0	13	699	9.3	144	219	15:56	51.1

	HASK'S PRUFESSIUNAL PLAYUFF GAREER																
YEAR	TEAM	LEAGUE	GP	G	Α	PTS	+/-	PIM	PP	SH	GW	S	\$%	BS	Н	TOI	F0%
2012-13	Calgary	WHL	17	6	10	16	6	10	0	0	3	_	_	-	_	_	_
NHI TOTALS							NI	O NHI F	PIZTZOS	ASON	FXPFR	IENCE					





- Set career highs in games played, goals, assists, points, shots on goal, PIM, hits and
- Led NHL rookies in blocked shots and ranked fourth in PIM
- · Led team in PIM and ranked fourth in blocked shots
- Recorded career-high six blocked shots vs. NYR (3/16) and at CBJ (11/29).
- Led team with five blocked shots at COL (1/23).
- Registered career-high 17 PIM in first period at MTL (1/7).
- Skated season-high 16:52 vs. MTL (12/11).
- Blocked career-high six shots at CBJ (11/29).
- Notched career-high four hits at SJ (11/6), at FLA (3/8) and at VGK (3/29)
- Tallied first career NHL goal (GWG) and recorded career highs with three points (1-2=3), a plus-4 rating and four shots on goal at STL (11/3, Allen) - fourth Minnesota-native to score first NHL goal with Wild.

### **CAREER**

NICK SEELER

DEFENSEMAN

Shoots: Left

Ht: 6-2 · Wt: 201

Born: 6/3/93

Eden Prairie, MN, USA

- Led team in blocked shots and ranked second in plus/minus during 2018 playoffs.
- Tallied two assists in Game 3 of 2018 Western Conference Quarterfinal vs. WPG (4/15/18) for first career playoff points. Tied franchise record for most points in a playoff game by
- Made Stanley Cup Playoff debut in Game 1 of 2018 Western Conference Quarterfinal at
- Ranked fifth on team in plus/minus rating in 2017-18. Plus/minus rating ranked second in team history by a rookie defensemen.
- Ranked seventh amongst NHL rookie defensemen in plus/minus rating in 2017-18.
- Registered assist, three shots and two hits in career-high 22:31 of TOI at SJ (4/7/18).
- Tallied first NHL point with an assist at NJ (2/22/18).
- Skated 10:41 and was a plus-1 in NHL debut vs. NYR (2/13/18) to become fifth Minnesota born player to make NHL debut with the Wild.
- Led lowa and ranked third amongst AHL rookies in PIM in 2016-17. Ranked T-2nd in games played amongst team rookies.
- Led the University of Minnesota with a plus-21 rating, 43 PIM and 91 blocked shots in 2015-16. Was an Academic All-Big-10 selection.
- Transferred to the University of Minnesota and did not play during the 2014-15 season due to NCAA transfer rule.
- Ranked T-1st on team in blocked shots (74) and second in PIM in 2013-14. Named to the NCHC Academic All-Conference Team.
- Ranked second on team in PIM and fifth in blocked shots (30) during freshman season in 2012-13.
- Named to the USHL All-Rookie Team in 2011-12.
- Helped Eden Prairie High School win the 2011 and 2009 Minnesota State Bovs' Hockey Tournaments at Xcel Energy Center.
- · Ranked fourth on team in scoring during his senior season and led tournament defensemen with six points (2-4=6).
- Named to the 2011 All-State First Team and to the Minnesota State Boys' Hockey All-Tournament Team

### **CAREER TRANSACTIONS**

- Selected by Minnesota in the fifth round (131st overall) of the 2011 NHL Entry Draft.
- Signed through 2020-21. Becomes an unrestricted free agent 2021-22.

### **PERSONAL**

- · Charitable interests include United Heroes League and DinoMites.
- · Enjoys watching and playing golf.
- His favorite cities to visit during the season are Las Vegas and Nashville.
- If he had to pick two past or present players to skate with him for a 3-on-3 pond hockey tournament team, he would choose Bobby Orr and Bob Probert. #Ourlce

								S	EELI	ER۱	IS. N	HL								
TEAM	GP	G	A PTS	S	+/-	PIM	TEAM	GP	G	Α	PTS	+/-	PIM	TEAM	GP	G	A	PTS	+/-	PIM
ANA	5	0	0	0	1	4	EDM	4	0	0	0	-2	0	PIT	1	0	0	0	1	0
ARI	4	0	0	0	0	2	FLA	2	0	1	1	0	4	SJ	4	0	1	1	0	0
BOS	2	0	0	0	0	2	LA	5	0	1	1	3	7	STL	4	1	3	4	6	4
BUF	1	0	0	0	-1	0	MIN	-	-	-	-	-	-	TB	2	0	0	0	3	0
CAR	1	0	0	0	1	2	MTL	2	0	0	0	0	22	TOR	2	0	0	0	-2	0
CGY	3	0	0	0	0	0	NJ	3	1	- 1	2	2	6	VAN	3	0	0	0	-2	0
CHI	4	0	0	0	-2	0	NSH	5	0	0	0	1	4	VGK	4	0	2	2	3	0
CBJ	2	0	0	0	-1	0	NYI	3	0	0	0	-1	0	WAS	2	0	0	0	-2	2
COL	6	0	0	0	-2	4	NYR	3	0	0	0	4	0	WPG	4	0	0	0	2	4
DAL	6	0	0	0	-1	11	OTT	2	0	0	0	-1	0							
DFT	2	n	n	n	-2	- 5	PHI	2	n	U	n	-2	2							

### SEELER'S CAREER HIGHLIGHTS

**Goals, Game:** 1 - two times**Assists. Game:** 2 – at STL. 11/3/18 **Points, Game:** 3 – at STL, 11/3/18 **PIM, Game:** 17 – at MTL, 1/7/19

+/-, Game: 4 - at STL, 11/3/18 Shots. Game: 4 - two times **TOI, Game:** 22:31 – at SJ, 4/7/18 Goal Streak: None

**Assist Streak:** 2g - 4/5 - 4/7/18**Point Streak:** 2g - 4/5 - 4/7/18Career Hat Tricks: None Career Shootout: 0-0

		SEEL	ER'S F	PROI	FES	SION	IAL (	CARI	ER							
SEASON	TEAM	LEAGUE	GP	G	A	PTS	+/-	PIM	PP	SH	GW	S	\$%	BS	Н	TOI
2011-12	Muskegon	USHL	32	2	13	15	0	32	1	0	0	52	3.8	-	_	-,
	Des Moines	USHL	26	2	11	13	0	33	2	0	0	55	3.6	-	_	
2012-13	Nebraska-Omaha	WCHA	34	2	7	9	7	55	1	0	1	40	5.0	-	_	-,
2013-14	Nebraska-Omaha	NCHC	36	4	6	10	-6	61	1	1	0	62	6.5	-	_	
2015-16	U. of Minnesota	Big-10	36	0	10	10	21	43	0	0	0	48	0.0	_	_	
2016-17	lowa	AHL	57	0	5	5	-10	109	0	0	0	46	0.0	-	_	- :
2017-18	MINNESOTA	NHL	22	0	4	4	10	21	0	0	0	17	0.0	25	20	14:32
	lowa	AHL	49	2	10	12	-3	74	0	0	1	50	4.0	-	_	- 1
2018-19	MINNESOTA	NHL	71	2	5	7	-4	64	0	0	1	67	3.0	116	78	12:20
WILD/NHL T	OTALS		93	2	9	11	6	85	0	0	1	84	2.4	141	98	12:51

		SEELER'S	PROF	ESS	ION	AL F	LAY	OFF	CAR	EER						
YEAR	TEAM	LEAGUE	GP	G	Α	PTS	+/-	PIM	PP	SH	GW	S	\$%	BS	Н	TOL
2017-18	MINNESOTA	NHL	5	0	2	2	1	7	0	0	0	5	0.0	14	4	17:23
WILD/NHL	TOTALS		5	0	2	2	1	7	0	0	0	5	0.0	14	4	17:23

- Set career highs in goals, assists, points, shots on goal and hits, PIM total tied career high.
- Led team in blocked shots, ranked second in TOI/game (17th in NHL) and fifth in points, goals, assists, shots on goal and hits.
- Tallied a goal in consecutive games twice (1/3-1/5, 3/16-3/17) to tie career best goal streak.
- Tied career best with two goals at OTT (1/5) and at BUF (2/5).
- Blocked season-high six shots at DAL (2/1).
- Recorded season-high six shots at CGY (12/6).
- Skated season-high 30:46 vs. DAL (12/22).
- Tied career best/franchise record for defenseman with three assists vs. ARI (11/27).
- Tallied two assists and season-high plus-4 rating at ANA (11/9).

#### CAREER

**JARED** 

SPURGEON

(SPUHR-iuhn)

DEFENSEMAN

Shoots: Right

Ht: 5-9 · Wt: 167

Born: 11/29/89

Edmonton, AB, CAN

72

- Franchise leader in goals scored by a defenseman, ranks T-1st in GWG and PPG, second in games played, points, assists and shots on goal. Ranks fourth all-time in franchise history in
- Franchise's all-time leader in playoff scoring and blocked shots, ranks T-1st in goals and games played and second in assists amongst team defensemen.
- Owns the fewest penalty minutes amongst NHL defensemen that have played in at least 500 games since entering the League in 2010-11.
- Set career high in TOI/game and tied career highs in PPP (13) and PPA (10) in 2017-18.
- Ranked 15th in NHL in TOI/game in 2017-18.
- Tallied GWG (and assist) for 200th career NHL point in 3-2 OT win vs. SJ (2/25/18).
- Skated in 500th career NHL game at NYR (2/23/18).
- Skated career-high 31:06 vs. COL (11/24/17).
- Led team in blocked shots and ranked second in TOI/game in 2017 playoffs.
- Ranked third in the NHL in plus/minus rating and 19th in TOI/game in 2016-17. Plus/minus rating was career best and ranks third in franchise history.
- Led team in blocked shots and ranked second in scoring and goals amongst team defensemen
- Led team in blocked shots and led team defensemen in scoring during 2016 playoffs.
- Set career highs in PPG and blocked shots in 2015-16.
- Ranked T-1st in the NHL with three SHA in 2015-16.
- · Led team in blocked shots, ranked second in TOI/game and plus/minus rating. Led team defensemen in goals and ranked second in scoring in 2015-16.
- Tallied career-high two PPG goals vs. CGY (3/24/16).
- Notched a career-best, six-game point streak (2-5=7, 11/5-11/17/15).
- Led team in blocked shots, ranked T-1st in scoring amongst team defensemen and third in TOI/ game during 2015 playoffs.
- Ranked third on team in blocked shots and TOI/game in 2014-15. Point total ranked second amongst team defensemen.
- Ranked second on team in TOI/game and blocked shots during 2014 playoffs.
- Tallied game-tying goal with 2:27 left in regulation in Game 7 of 2014 Western Conference Quarterfinal at COL (4/30/14).
- Recorded first career playoff goal in Game 4 of 2014 Western Conference Quarterfinal vs. COL (4/24/14, Varlamov).
- Notched career-high six hits at FLA (11/24/14).
- Tallied goal and career-high eight shots vs. BUF (11/13/14).
- Recorded franchise-record nine blocked shots at COL (10/11/14).
- . Made Stanley Cup Playoff debut in 2013 and led team in blocked shots.
- Ranked second in scoring amongst team defensemen and third in TOI/game in 2012-13.
- Set team record for defenseman with plus-5 rating (w/Clayton Stoner) at DAL (3/25/13).
- Led team defensemen in scoring and shots on goal in 2011-12. Ranked third on team in TOI/ game, fourth in blocked shots and PPP (12).
- Recorded two PIM in 53 games during rookie season in 2010-11 to become third NHL defenseman to play in 50 or more games in a season and register two or fewer PIM (Tomas Kaberle 2001-02. Bill Quackenbush 1948-49).
- Notched first career NHL goal vs. EDM (2/22/11, Khabibulin).
- Recorded assist for first NHL point at CHI (1/25/11).
- Made NHL debut at CGY (11/29/10).
- Ranked fifth in assists and ninth in scoring amongst WHL defensemen in 2009-10.

- Ranked seventh with a plus-36 rating and T-14th in scoring amongst WHL defensemen in 2008-09.
- Member of 2008 Spokane Chiefs Memorial Cup championship team.

### **CAREER TRANSACTIONS**

- Signed as a free agent by Minnesota on Sept. 23, 2010; Selected by N.Y. Islanders in the sixth round (156th overall) of the 2008 NHL Entry Draft.
- Signed through 2026-27. Becomes an unrestricted free agent 2027-28.

#### PERSONAL

- Charitable interests include Children's Hospital, Second Hand Hounds and Give 16.
- · Wife, Danielle, and four children: sons, Zach and Jayce, and daughters Colbie and Myer
- · His first job was doing lawn care.
- If he had to pick two past or present players to skate with him for a 3-on-3 pond hockey tournament team, he would choose Bobby Orr and Wayne Gretzy. #Ourlce

								SPI	JRGI	EON	VS.	NHL								
TEAM	GP	G	A P	TS	+/-	PIM	TEAM	GP	G	A	PTS	+/-	PIM	TEAM	GP	G	Α	PTS	+/-	PIM
ANA	24	3	4	7	-2	4	EDM	26	5	4	9	3	2	PIT	12	1	2	3	-2	2
ARI	21	3	11	14	7	2	FLA	13	0	8	8	10	2	SJ	24	4	6	10	3	6
BOS	10	0	3	3	-1	2	LA	23	1	5	6	3	4	STL	34	2	5	7	4	4
BUF	12	4	3	7	7	2	MIN	-	-	-	-	-	-	TB	14	4	4	8	0	8
CAR	12	1	11	12	3	0	MTL	13	3	3	6	3	6	TOR	13	2	4	6	0	2
CGY	31	5	7	12	3	6	NJ	12	3	8	11	6	4	VAN	31	3	13	16	2	2
CHI	33	3	9	12	6	4	NSH	30	3	9	12	-6	6	VGK	4	1	2	3	0	0.
CBJ	19	0	9	9	-4	4	NYI	14	3	5	8	6	2	WAS	9	2	2	4	-8	0
COL	40	4	8	12	14	6	NYR	13	2	1	3	0	2	WPG	29	0	12	12	4	4
DAL	31	5	8	13	-6	4	OTT	11	2	2	4	0	4							•
DET	20		1	- 1	7	2	рші	12	1	C	7	2								

### SPURGEON'S CAREER HIGHLIGHTS

+/-. Game: 5 - at DAL. 3/25/13 Goals. Game: 2 - three times Assists. Game: 3 - two times **Shots. Game:** 8 – vs. BUF. 11/13/14 **Points. Game:** 3 – six times **TOI, Game:** 31:06 – vs. COL, 1/24/17 PIM. Game: 4 - three times **Goal Streak:** 2g – five times

Assist Streak: 4g - two times **Point Streak:** 6g - 11/5 - 11/17/15Career Hat Tricks: None Career Shootout: 0-2

		SP	URGE	ON'S	S PR	OFES	SSIO	NAL	CAR	EER						
SEASON	TEAM	LEAGUE	GP	G	Α	PTS	+/-	PIM	PP	SH	GW	S	\$%	BS	Н	TOI
2010-11	MINNESOTA	NHL	53	4	8	12	-1	2	2	0	1	38	10.5	45	37	15:04
	Houston	AHL	23	2	7	9	-5	10	1	0	0	34	5.9	_	-	-
2011-12	MINNESOTA	NHL	70	3	20	23	-4	6	2	0	1	92	3.3	95	36	21:35
2012-13	MINNESOTA	NHL	39	5	10	15	1	4	4	0	2	67	7.5	55	46	21:33
2013-14	MINNESOTA	NHL	67	5	21	26	15	16	2	0	1	91	5.5	107	80	22:38
2014-15	MINNESOTA	NHL	66	9	16	25	3	6	3	0	2	128	7.0	124	48	22:37
2015-16	MINNESOTA	NHL	77	11	18	29	11	14	5	0	2	122	9.0	157	51	22:41
2016-17	MINNESOTA	NHL	76	10	28	38	33	20	1	0	2	144	6.9	140	49	24:01
2017-18	MINNESOTA	NHL	61	9	28	37	-6	8	3	0	2	110	8.2	127	64	24:32
2018-19	MINNESOTA	NHL	82	14	29	43	-1	20	4	0	0	152	9.2	145	91	24:09
WILD/NHL 1	TOTALS		591	70	178	248	51	96	26	0	13	944	7.4	995	502	22:21
		eniibei	COM/C	nnı	DEC	eini	IAI	DI AV	OFF	CAL	ICCO					

		ərunut	כ אט:	rnı	ILES	וטופו	NAL	PLAY	ULL	GAI	1CCM					
SEASON	TEAM	LEAGUE	GP	G	Α	PTS	+/-	PIM	PP	SH	GW	S	\$%	BS	Н	TOJ
2010-11	Houston	AHL	23	1	10	11	5	10	1	0	0	_	-	-	_	
2012-13	MINNESOTA	NHL	5	0	0	0	-3	2	0	0	0	8	0.0	14	0	21:15
2013-14	MINNESOTA	NHL	13	3	3	6	0	2	1	0	0	22	13.6	26	21	24:04
2014-15	MINNESOTA	NHL	10	1	3	4	0	4	1	0	0	11	9.1	21	4	21:20
2015-16	MINNESOTA	NHL	6	2	3	5	1	4	2	0	0	10	20.0	19	10	26:00
2016-17	MINNESOTA	NHL	5	0	1	1	-1	0	0	0	0	13	0.0	10	6	25:20
2017-18	MINNESOTA	NHL	5	0	1	1	-4	0	0	0	0	3	0.0	8	3	21:48
WILD/NHL	TOTALS		44	6	11	17	-7	12	4	0	0	67	9.0	98	44	23:16



- Led team in GWG, faceoffs won and faceoffs taken, T-1st in multi-point games (12), second in scoring, goals and shots, T-2nd in PPG (7), T-3rd in PPP (15) and fourth in assists.
- Skated season-high 24:49 vs. NYI (3/17).
- Recorded season-best, eight-game point streak (2-8=10, 2/21-3/7).
- Signed two-year contract extension (2/25).
- Tallied 400th career NHL goal at STL (11/3) sixth active player and 96th all-time to reach milestone.
- Won season-high 15 faceoffs vs. TB (10/20).
- Tallied assist in 1,110th NHL game at DAL (10/19) seventh active player and 188th all-time to reach milestone.
- Recorded GWG and season-high eight shots vs. ARI (10/16).

#### CAREER

- One of five active NHL players to score 40 goals at least three times (Ovechkin, Stamkos, Kovalchuk, and Malkin).
- Since entering NHL in 2003-04, leads the NHL in games played, ranks second in shots on goal, third in goals, T-3rd in SHG, fourth in scoring, fifth in PPG, T-5th in GWG and eighth in assists amongst active players.
- Member of the Triple Gold Club won 2006 Stanley Cup and gold medals with Canada at 2007 IIHF World Championship and 2010 Olympics.
- Only player in NHL history who has played at least one game with three different brothers in his
  career (Jared, Jordan and Marc).
- Ranked T-1st amongst team forwards in TOI/game during 2018 playoffs.
- Led team in goals (T-4th in NHL), PPG, points and shots, T-1st in multi-point games (17), second
  in takeaways (48), T-2nd in GWG and fourth in assists in 2017-18.
- Tied franchise record for goals in a season in 2017-18. Point total ranked third all-time.
- Recorded 14th career hat trick with season-high five points (3-2=5) and plus-4 rating vs. STL (2/27/18)
- Named NHL First Star of February in 2018 first time in franchise history a Wild skater named player of the month.
- Recorded 900th career NHL point with a goal at NJ (2/22/18).
- Tallied two goals vs. VGK (11/30/17) has scored a goal against all 31 teams.
- Registered 500th career NHL assist at MTL (11/9/17).
- Has played in five NHL All-Star Games (2018, 2011, 2009, 2008 and 2007).
- Set career high in plus/minus rating in 2016-17.
- Led team in goals, GWG (T-4th in NHL), shots and takeaways (51) and ranked second in scoring in 2016-17.
- Skated in 1,000th NHL game at WPG (3/19/17) fifth player to reach milestone with Minnesota.
- Ranked second in the NHL in games played and T-11th with 62 takeaways in 2015-16.
- Finished second in the NHL in takeaways (77, career high), led team in scoring and assists and ranked third in goals in 2013-14.
- His 11-game point streak (8-9=17, 1/24-2/14/13) was the longest streak in the NHL in 2012-13.
- Led team in goals, assists and points in 2011-12 and ranked T-4th in the NHL in SHG (3) and fifth amongst NHL forwards in average TOI/game.
- Ranked T-7th in the NHL in PPG and GWG, T-11th in scoring and T-12th in goals in 2010-11.
- Named the 13th captain in Carolina history (1/20/10).
- Led team and ranked sixth in the NHL in goals and T-9th in scoring during 2009 playoffs.
- Ranked second in the NHL in shots on goal (career high), T-5th in goals, T-7th in GWG and eighth in PPG in 2008-09.
- Served as captain of Team Staal at 2011 NHL All-Star Game.
- Named MVP of 2008 NHL All-Star Game scoring a pair of goals and assisting on game-winner to help Eastern Conference to an 8-7 victory.
- . Named to the 2006 NHL Second All-Star Team
- · Led NHL in playoff scoring as Carolina won 2006 Stanley Cup.
- Set Carolina records for most assists, points, shots and longest point streak (15 games) in a playoff season in 2006.
- His first career playoff goal was the GWG in 2-1 overtime win in Game 3 of 2006 Eastern Conference Quarterfinal at MTL (4/26/06, Huet).
- Tied Hurricanes franchise record (John Anderson) with four assists in Game 2 of 2006 Eastern Conference Quarterfinal vs. MTL (4/24/06).
- Ranked sixth in the NHL in scoring, eighth in goals and T-8th in PPG in 2005-06.
- Led AHL in SHG and plus/minus rating and ranked 10th in scoring in 2004-05. Played in 2005
   AHI AH-Star Game
- Ranked fourth in shots on goal, T-9th in scoring and assists and 12th in goals amongst NHL mokies in 2003-04

- Participated in the NHL YoungStars Game at the 2004 NHL All-Star Weekend at Xcel Energy Center (2/7/04).
- Tallied 209 points (81-128=209) and 99 PIM in 185 games during three seasons (2000-03) with Peterborough (OHL).
- Has also represented Canada at the 2001 Six Nations Tournament (gold), the 2002 IIHF World Under-18 Championship (alternate
  captain) and the 2008 (silver) and 2013 IIHF World Championships (captain).

#### CAREER TRANSACTIONS

- Signed by Minnesota as a free agent on July 1, 2016; Acquired by New York Rangers from Carolina in exchange for Aleksi Saarela
  and a 2016 second-round selection (traded to Chicago who selected Artur Kayumov) and 2017 second-round selection (Luke
  Martin), Feb. 28, 2016; Selected by Carolina in the first round (2nd overall) of the 2003 NHL Entry Draft.
- Signed through 2020-21. Becomes an unrestricted free agent 2021-22.

#### **PERSONAL**

- Helped form the Staal Family Foundation, which benefits children fighting cancer and their families.
- Wife, Tanva, and sons Parker, Levi and Finley.
- Eniovs eating Chinese food as his favorite cheat meal.
- If he had to pick two past or present players to skate with him for a 3-on-3 pond hockey tournament team, he would choose
  Wayne Gretzky and Joe Sakic. #Ourlce

								٤	AAT	L V	S. N	HL								ľ
TEAM	GP	G	A P	TS	+/-	PIM	TEAM	GP	G	Α	PTS	+/-	PIM	TEAM	GP	G	Α	PTS	+/-	PIM
ANA	26	7	9	16	-3	26	EDM	21	5	16	21	2	10	PIT	55	23	31	54	12	40
ARI	23	14	6	20	-2	10	FLA	72	23	30	53	-14	38	SJ	22	13	8	21	4	18
BOS	49	16	20	36	-2	44	LA	22	6	6	12	-8	20	STL	27	12	10	22	8	18
BUF	49	15	30	45	-4	28	MIN	13	1	6	7	-4	14	TB	73	33	40	73	3	52
CAR	7	4	3	7	0	4	MTL	48	22	22	44	9	40	TOR	47	24	27	51	-4	37
CGY	21	5	6	11	-8	10	NJ	52	8	19	27	-18	44	VAN	22	5	10	15	-6	4
CHI	26	6	15	21	-10	16	NSH	27	8	13	21	0	10	VGK	6	6	4	10	4	0
CBJ	25	6	9	15	-8	4	NYI	52	24	26	50	11	20	WAS	78	30	44	74	3	59
COL	26	6	10	16	-4	42	NYR	52	14	23	37	-5	44	WPG	77	27	39	66	2	50
DAL	28	12	10	22	-8	14	OTT	49	19	28	47	10	32							
DET	25	5	12	17	3	22	PHI	54	18	25	43	-1	20							

## STAAL'S CAREER HIGHLIGHTS

Goals, Game: 4 – at TB, 3/7/09 Assists, Game: 4 – three times Points, Game: 6 – at TB, 3/7/09 PIM, Game: 26 – at COL, 10/23/09 +/-, Game: 4 - nine times Shots, Game: 12 - vs. WPG, 3/28/08 TOI, Game: 29:43 - vs. BUF, 3/8/08 Goal Streak: 5g - 1/21-1/28/10 Assist Streak: 11g - 2/10-3/6/12 Point Streak: 12g - 2/8-3/6/12 Career Hat Tricks: 14 Career Shootout: 6-27

		/	STAA	lL'S	PRO	IFES	SION	IAL	CARI	EER							
SEASON	TEAM	LEAGUE	GP	G	Α	PTS	+/-	PIM	PP	SH	GW	S	\$%	BS	Н	TOI	F0%_
2003-04	CAROLINA	NHL	81	11	20	31	-6	40	2	1	3	164	6.7	_		16:40	43.0
2004-05	Lowell	AHL	77	26	51	77	37	88			-						1
2005-06	CAROLINA	NHL	82	45	55	100	-8	81	19	4	4	279	16.1	36	43	19:39	42.6
2006-07	CAROLINA	NHL	82	30	40	70	-6	68	12	1	1	288	10.4	29	77	20:08	45.2
2007-08	007-08         CAROLINA         NHL         82         38         44         82         -2         50         14         0         7         310         12.3         33         99         21:38         44.9           008-09         CAROLINA         NHL         82         40         35         75         15         50         14         1         8         372         10.8         37         61         21:03         45.3																
2008-09	008-09 CAROLINA NHL 82 40 35 75 15 50 14 1 8 372 10.8 37 61 21:03 45.3																
2009-10	008-09         Carolina         NHL         82         40         35         75         15         50         14         1         8         372         10.8         37         61         21:03         45.3           009-10         Carolina         NHL         70         29         41         70         4         68         13         0         5         277         10.5         18         75         20:43         41.8																
2010-11	CAROLINA	NHL	81	33	43	76	-10	72	12	3	8	296	11.1	31	81	21:56	48.0
2011-12	CAROLINA	NHL	82	24	46	70	-20	48	7	3	3	262	9.2	35	48	21:33	52.5
2012-13	CAROLINA	NHL	48	18	35	53	5	54	3	1	4	152	11.8	24	35	20:60	52.0
2013-14	CAROLINA	NHL	79	21	40	61	-13	74	1	2	0	230	9.1	28	67	20:17	52.7
2014-15	CAROLINA	NHL	77	23	31	54	-13	41	7	0	4	244	9.4	27	65	18:51	51.3
2015-16	CAROLINA	NHL	63	10	23	33	-3	32	1	0	0	159	6.3	22	55	19:17	53.7
	NEW YORK	NHL	20	3	3	6	1	2	0	0	0	40	7.5	11	19	16:15	51.0
2016-17	MINNESOTA	NHL	82	28	37	65	17	34	4	1	8	211	13.3	39	42	18:36	49.1
2017-18	MINNESOTA	NHL	82	42	34	76	8	42	11	2	4	241	17.4	49	42	17:48	51.2
2018-19	MINNESOTA	NHL	81	22	30	52	-7	34	7	0	6	215	10.2	28	41	18:08	51.1
WILD TOTALS	S		245	92	101	193	18	110	22	3	18	667	13.8	116	125	18:11	50.5
NHL TOTALS			1,174	417	557	974	-38	790	127	19	65	3,740	11.1	447	850	19:44	48.1
		STA	AL'S F	PROI	FESS	SION	AL F	LAY	OFF	CAF	REEF	}					

	• • • • • • • • • • • • • • • • • • • •				,,,,,,,,,,,,,,,,,,,,,,,,,,,,,,,,,,,,,,,	~		•	Un:							
TEAM	LEAGUE	GP	G	Α	PTS	+/-	PIM	PP	SH	GW	S	\$%	BS	Н	TOI	F0%
Lowell	AHL	11	2	8	10	_	12	_	_	_		_	_	_	_	_
CAROLINA	NHL	25	9	19	28	0	8	7	0	1	87	10.3	13	25	19:48	42.0
CAROLINA	NHL	18	10	5	15	-3	4	3	0	1	73	13.7	10	20	21:31	43.5
NEW YORK	NHL	5	0	0	0	-7	4	0	0	0	7	0.0	3	9	16:05	62.2
MINNESOTA	NHL	5	0	1	1	-1	0	0	0	0	12	0.0	4	9	18:54	52.1
MINNESOTA	NHL	5	1	1	2	-3	2	0	0	0	14	7.1	1	11	18:24	62.2
S		10	1	2	3	-4	2	0	0	0	26	3.8	5	20	18:39	57.2
		58	20	26	46	-14	18	10	0	2	193	10.4	31	74	19:49	46.9
	CAROLINA CAROLINA NEW YORK MINNESOTA MINNESOTA S	TEAM LEAGUE LOWEII AHL CAROLINA NHL CAROLINA NHL NEW YORK NHL MINNESOTA NHL MINNESOTA NHL S	TEAM         LEAGUE         GP           Lowell         AHL         11           CAROLINA         NHL         25           CAROLINA         NHL         18           NEW YORK         NHL         5           MINNESOTA         NHL         5           MINNESOTA         NHL         5           S         10	TEAM	TEAM	TEAM	TEAM	TEAM	TEAM	TEAM	TEAM	Lowell   AHL   11   2   8   10   -   12   -   -   -   -	TEAM	TEAM	TEAM	TEAM

- Recorded career-high two assists.
- Tied season high with 41 saves in a 3-2 OTL vs. NSH (3/3).
- Signed three-year contract extension (1/29).
- . Skated in 100th career NHL game at CGY (12/6) to become seventh Minnesota-born goalie to reach milestone.
- Made 26 saves and recorded assist in 4-2 win vs. WPG (11/23).
- Made one save in 7:05 in relief of Dubnyk to earn win vs. OTT (11/21).
- Tied his career best with a three-game winning streak (10/20-11/9).
- Tallied assist on Granlund's OT goal vs. TB (10/20) to become first goalie in team history to record an assist on an OT goal.

#### CAREER

**ALEX** 

STALOCK

(STAY-lock)

GOALTENDER

Catches: Left

Ht: 6-0 · Wt: 200

Born: 7/28/87

Saint Paul, MN, USA

- Stopped 15-of-16 shots faced in relief of Devan Dubnyk in Game 5 of 2018 Western Conference Quarterfinal at WPG (4/20/18).
- Set career highs in starts, games played, saves and shots faced in 2017-18.
- Started career-best seven straight games (12/14-12/27/17).
- Registered first career shot on goal and first by a goalie in franchise history at 1:35 of third period vs. EDM (12/16/17). Led NHL goalies with three shots on goal.
- Stopped all 28 shots faced in a 2-0 win vs. TOR (12/14/17) to become first Minnesota native to record a shutout with the Wild.
- Made 18 saves in 5-1 win in Wild debut vs. OTT (3/30/17) to become 17th goalie to play for Wild, 15th to earn win, eighth to win debut and second Minnesota-born goalie to play for team.
- Ranked T-2nd in the AHL in SV%, fifth in minutes played, T-7th in shutouts, T-9th in GAA and
- Posted a record of 11-7-4 with a 1.90 GAA, a .940 SV% and two shutouts in last 23 games with lowa during 2016-17 season.
- Recorded first career NHL point with an assist at NYI (10/17/15).
- Made 28 saves in a 4-3 OT win with San Jose in his first career start at MIN (1/6/15).
- Made first career playoff start and made 26 saves in a 4-1 loss in Game 6 of 2014 Western Conference Quarterfinal at LA (4/28/14).
- Made playoff debut in relief effort in Game 4 of 2014 Western Conference Quarterfinal at LA
- Made 19 saves in a 2-1 win vs. MIN (12/11/14) to become first Minnesota native to record a win against the Wild.
- Finished ninth in the NHL in GAA but did not play enough games to qualify amongst League
- Sharks nominee for Bill Masterton Memorial Trophy in 2013-14.
- Set a Sharks record for longest shutout streak at 178:55 (1/5-1/27/14).
- Made 24 saves at FLA (1/16/14) to record first career shutout. Posted second consecutive shutout vs. WPG (1/23/14).
- Set career highs with 44 saves and 46 shots faced, and stopped all five shootout attempts in a 3-2 shootout win vs. DAL (12/21/13).
- Made 38 saves to earn the win in his first career start, a 5-2 victory at OTT (10/27/13).
- Missed most of the 2011-12 season due to a leg injury suffered in an AHL game vs. Manchester
- Made NHL debut trailing 3-0 vs. ARI (2/1/11) and stopped all nine shots faced in 29:47 to earn
- . Led the AHL in wins in 2009-10 and set an AHL rookie record. Ranked second in AHL in minutes played and fourth in saves.
- Selected to the 2010 AHL All-Rookie team and played in the 2010 AHL All-Star Game.
- Played three seasons at the University of Minnesota Duluth (2006-09), Finished collegiate career with school records for GAA (2.48), SV% (.910) and shutouts (9),
- · Ranked first in the NCAA in minutes played and led the Bulldogs to the WCHA Playoff Championship and the 2009 NCAA West Regional Final.
- Named to the 2009 NCAA West First All-American Team and the 2009 WCHA First All-Star Team.
- Led WCHA freshmen goaltenders in all major categories and named to the 2007 WCHA All-Rookie Team
- Led USHL in wins and SV%, ranked T-3rd in shutouts and sixth in GAA during 2005-06 season.
- Named the 2006 USHL Goaltender of the Year and to the RbK All-USHL First Team.
- Named the 2005 USHL Playoff MVP as Cedar Rapids won the Clark Cup.
- Helped South Saint Paul High School advance to semifinal of 2004 Minnesota Class A State High School Hockey Tournament and named to the All-Tournament Team.

### **CAREER TRANSACTIONS**

- . Signed by Minnesota as a free agent on July 1, 2016; Acquired by Toronto along with Ben Smith and a conditional fourth-round selection in the 2018 NHL Entry Draft from San Jose in exchange for James Reimer and Jeremy Morin, Feb. 27, 2016; Selected by San Jose in the fourth round (112th overall) of the 2005 NHL Entry Draft.
- Signed through 2021-22. Becomes an unrestricted free agent 2022-23.

#### PERSONAL

- Charitable interests include Jack's Basket and Shutout Suicide.
- His all-time favorite video game to play is Mario Kart on Nintendo 64.
- · His first job was cutting grass at the South Saint Paul Airport.
- If he had to pick two past or present players to skate with him for a 3-on-3 pond hockey tournament team, he would choose Jo Thornton and Brent Burns, #Ourlce

							S	TALOCH	( VS.	NHL							
TEAM	GP	W-L-OT	GAA	SHO	SV%	TEAM	GP	W-L-OT	GAA	SHO	SV%	TEAM	GP	W-L-OT	GAA	SHO	SV%
ANA	4	1-1-0	3.08	0	0.860	EDM	6	3-2-0	2.58	0	0.914	PIT	3	0-0-1	2.63	0	0.907
ARI	2	1-1-0	2.73	0	0.879	FLA	4	2-1-0	2.21	1	0.929	SJ	1	1-0-0	2.86	0	0.912
BOS	4	0-2-1	2.41	0	0.918	LA	5	1-2-1	2.67	0	0.902	STL	4	0-1-1	4.10	0	0.840
BUF	1	0-1-0	2.07	0	0.867	MIN	2	2-0-0	1.97	0	0.92	TB	3	1-2-0	3.31	0	0.877
CAR	3	0-1-2	3.53	0	0.901	MTL	1	1-0-0	0.00	1	1.000	TOR	1	1-0-0	0.00	1	1.000
CGY	10	3-3-3	2.43	0	0.903	NJ	3	2-1-0	3.00	0	0.907	VAN	2	0-1-0	1.98	0	0.929
CHI	5	1-2-1	2.60	0	0.918	NSH	5	0-4-1	2.79	0	0.918	VGK	1	1-0-0	2.00	0	0.929
CBJ	3	2-0-0	2.52	0	0.915	NYI	4	0-2-2	2.99	0	0.899	WAS	1	0-1-0	3.10	0	0.930
COL	7	3-2-0	2.08	0	0.913	NYR	1	0-1-0	4.00	0	0.862	WPG	8	4-2-0	1.98	2	0.916
DAL	8	4-4-0	3.10	0	0.906	OTT	7	5-1-1	2.44	0	0.918						
DET	-	-	-	-		PHI	4	2-0-0	2.64	0	0.881						

### STALOCK'S CAREER HIGHLIGHTS

Saves. Game: 44 - vs. DAL. 12/21/13 **Shots Faced, Game:** 46 - vs. DAL. 12/21/13

Goals Allowed, Game: 7 - at WPG, 11/27/17 **Consecutive Starts:** 7g - 12/14 - 12/27/17

Winning Streak: 3g - three times **Point Streak:** 6g - 2/5 - 3/24/14

**Losing Streak:** 3g – three times

Winless Streak: 7g-1/17-4/6/19 (0-4-3) **Shutout Streak:** 178:55 – 1/5-1/27/14 **Shutouts:** 5 – last. vs. TOR. 12/14/17

Career Shootout Record: 7-7 (35/48, .729 SV%)

		STAL	.OCK'S	PROF	ESSI	INAL	CAREE	R						
SEASON	TEAM	LEAGUE	GP	W	L	OT	GA	GAA	SV	SV%	SO	MIN		
2009-10	Worcester	AHL	61	39	19	0	155	2.63	1,522	0.908	4	3,533		
2010-11	SAN JOSE	NHL	1	1	0	0	0	0.00	9	1.000	0	30		
	Worcester	AHL	41	19	17	0	105	2.63	1,025	0.907	0	2,397		
2011-12	Worcester	AHL	2	1	0	0	5	2.51	50	0.909	0	119		
	Stockton	ECHL	6	5	1	0	17	2.83	180	0.914	0	360		
Peoria AHL 3 2 0 0 2 1.13 53 0.964 1 10														
	Worcester	AHL	38	17	16	0	99	2.60	1,028	0.912	2	2,281		
2013-14	SAN JOSE	NHL	24	12	5	2	39	1.87	532	0.932	2	1,252		
2014-15	SAN JOSE	NHL	22	8	9	2	54	2.62	499	0.902	2	1,237		
2015-16	SAN JOSE	NHL	13	3	5	2	33	2.94	252	0.884	0	674		
	San Jose	AHL	2	2	0	0	4	1.96	53	0.930	0	122		
	Toronto	AHL	3	1	2	0	8	2.66	78	0.907	0	181		
2016-17	MINNESOTA	NHL	2	1	1	0	3	1.51	51	0.944	0	119		
	lowa	AHL	50	23	17	8	109	2.28	1,357	0.926	4	2,871		
2017-18	MINNESOTA	NHL	28	10	10	4	71	2.85	716	0.910	1	1,495		
2018-19	MINNESOTA	NHL	21	6	8	3	53	2.99	472	0.899	0	1,065		
WILD TOTAL	2		51	17	19	7	127	2.84	1,239	0.907	1	2,679		
NHL TOTALS			113	41	38	14	255	2.59	2,542	0.909	5	5,914		
		STALOCK	o nno	FFOOI	ONAL	DIAV	055 01							

		JIALUUK (	D LIIOI P	MUIDE	AL FLA	ו ווטוו	PAULLI				
SEASON	TEAM	LEAGUE	GP	W	L	GA	GAA	SV	SV%	SO	MIN
2009-10	Worcester	AHL	11	6	5	26	2.28	294	0.919	0	683
2013-14	SAN JOSE	NHL	3	0	1	4	2.05	52	0.929	0	117
2017-18	MINNESOTA	NHL	1	0	0	1	1.25	15	0.938	0	48
WILD TOTAL	S		1	0	0	1	1.25	15	0.938	0	48
NHL TOTALS	;		4	0	1	5	1.82	67	0.931	0	165



- · Led NHL in TOI/game.
- Led team in assists, T-1st in multi-point games (12), T-3rd in PPP (15) and fourth in scoring.
- Notched assist vs. NYI (3/17) for 300th career point with Wild seventh player in team history to reach milestone.
- Tallied assist vs. DET (1/12) 242nd of his career with the Wild second most in franchise history.
- Skated season-high 32:36 at MTL (1/7) highest TOI in regulation game in NHL in 2018-19.
- Notched PPG at VAN (10/29) for 200th career PPP sixth active and 52nd defenseman all-time to reach milestone.
- Tallied two assists and plus-2 rating in 1,000th NHL game vs. LA (10/25) 109th defenseman all-time to reach
- Recorded 500th point with GWG and assist at DAL (10/19) sixth active defenseman and 65th all-time to reach

- · Franchise's all-time leader in points, assists, PPA, shots on goal and TOI by a defenseman, ranks third in games
- · Ranks second in team history in plus/minus rating.
- . Leads NHL in TOI/game, ranks third in PPA, fourth in assists and games played, fifth in PPP and seventh in scoring amongst NHL defensemen since 2008-09.
- · Ranks first amongst team defensemen in assists, shots on goal and hits, second in scoring, T-2nd in blocked shots and T-3rd in games played in playoffs.
- . Has appeared in three NHL All-Star Games: 2017, 2015 and 2012.
- Ranked second in NHL in TOI/game in 2017-18.
- · Set a career high and franchise record for assists in a season by a defenseman in 2017-18. Point total tied career hest/franchise record for a defenseman
- · Ranked T-6th amongst NHL defensemen in PPA (22, franchise record), T-10th in PPP (23) and T-11th in assists
- Led team in PPP, ranked second in blocked shots and assists and fourth in scoring in 2017-18.
- . Tallied 400th career NHL assist vs. VGK (2/2/18) to become 11th defensemen in NHL history to record 200 assists
- Led NHL in TOI/game during 2017 playoffs. Led team in PIM, T-1st in points and assists and third in shots on goal.
- Set career highs in goals, PPG and plus/minus rating in 2016-17. Ranked T-1st in the NHL in plus/minus rating and third in TOI/game. His plus-34 rating ranks T-1st in franchise history.
- Recorded three points (1-2=3) in 1:59 span of third period vs. ANA (1/21/17) fastest three points in team history.
- Tallied PPG vs. MTL (1/12/17) to become franchise leader in PPP by a defenseman.
- Recorded two assists vs. NYI (12/29/16) to become all-time leading scorer amongst team defensemen.
- Ranked T-1st on team in plus/minus rating and fourth in the NHL in TOI/game during 2016 playoffs.
- Tallied two assists and career-best plus-4 rating in Game 1 of 2016 Western Conference Quarterfinal at DAL
- Set career highs in points, shots on goal and blocked shots during 2015-16 season.
- · Ranked second in the NHL in TOI/game in 2015-16, seventh in assists and T-9th in scoring amongst NHL
- · Led team in assists, ranked second in blocked shots and shots on goal, third in scoring and T-3rd in plus/minus rating in 2015-16.
- · Recorded career-high six hits at COL (10/8/15).
- Led NHL in TOI/game for third straight season in 2014-15.
- Ranked T-1st on team in assists, second in blocked shots and third in PIM in 2014-15.
- Averaged 29:25 in TOI/game in 2013-14 highest total by a player since 2001-02 (Pronger, 29:28). Skated at least 30 minutes in 37 games.
- Led team in blocked shots, ranked T-1st in plus/minus rating, second in assists and third in shots on goal in 2013-14
- · Recorded first career hat trick vs. WSH (1/4/14, Holtby) including two PPG in 42 seconds to become first Wild defenseman to record hat trick and score twice in less than a minute.
- Recorded career-best, seven-game assist streak (0-7=7, 12/11-12/23/13) franchise record by a defenseman.
- Skated career high and franchise-record 36:51 at WSH (11/7/13).
- Named to the 2013 NHL First All-Star Team and finalist for James Norris Memorial Trophy (finished second in voting).
- Skated a franchise playoff record 41:08 in Game 1 of 2013 Western Conference Quarterfinal at CHI (4/30/13). Led NHL in TOI/game during 2013 playoffs.
- Led NHL in TOI/game and ranked second in assists and third in scoring amongst defensemen in 2012-13.
- Scored the overtime-forcing goal at 18:53 of the third period and assisted on GWG in Nashville's double overtime win in Game 2 of 2011 Western Conference Semifinal at VAN (4/30/11). Skated 42:01 in contest.
- Scored first career NHL goal, added an assist and was a career-best plus-4 rating at CHI (12/21/05, Khabibulin).
- Notched an assist and logged 12:49 in NHL debut vs. SJ (10/5/05).
- . Ranked second on Wisconsin with a plus-19 rating, third with 93 PIM and led team defensemen with 16 assists during freshmen campaign (2003-04). Named to the 2004 WCHA All-Rookie Team.
- Has competed in 14 international tournaments for the United States.
- . Tallied five assists in eight games and named one of the top three players for Team USA at 2019 IIHF World
- Served as alternate captain at 2016 World Cup of Hockey.
- Served as alternate captain, recorded three assists and led Team USA in TOI/game (23:27) at 2014 Olympics.
- Earned a silver medal at the 2010 Olympics serving as an alternate captain, Led the United States in TOI/game at 22:50, highlighted by a game-high 31:31 played in the Gold Medal Game. Tied for the Olympic tournament lead with plus-9 rating. T-1st on Team USA with four assists.
- Participated in the 2005, 2006, 2007 and 2009 IHF World Championships.
- Served as captain at the 2005 IIHF World Junior Championship and named to the All-Tournament Team ranking first in scoring amongst defensemen with eight points (1-7=8).

- . Helped United States capture its first-ever gold medal at 2004 IIHF World Junior Championship.
- · Participated in the 2003 IHF World Junior Championship and Under-18 IHF World Championship.
- . Won 2002-03 Bob Johnson Award, given annually to the U.S. player who excels in international competition. Won a gold medal at the 2002 IIHF Under-18

### **CAREER TRANSACTIONS**

- Signed by Minnesota as a free agent, July 4, 2012; Selected by Nashville in the first round (seventh overall) of the 2003 NHL Entry Draft.
- Signed through 2024-25. Becomes an unrestricted free agent 2025-26.

#### PERSONAL

- · Charitable interests include the Ronald McDonald House Charities Upper Midwest, where he serves as an official community ambassador with his wife
- · Enjoys watching and playing golf.
- . His favorite cities to visit during the NHL season is Los Angeles and New York.
- If he had to pick two past or present players to skate with him for a 3-on-3 pond hockey tournament team, he would choose Matt Dumba and Jared

								S	UTE	R V	S. N	HL								
TEAM	GP	G	A P	TS	+/-	PIM	TEAM	GP	G	Α	PTS	+/-	PIM	TEAM	GP	G	Α	PTS	+/-	PIM
ANA	46	3	17	20	-8	26	EDM	49	5	17	22	7	24	PIT	17	1	8	9	-2	4 .
ARI	46	4	13	17	3	30	FLA	21	2	13	15	8	18	SJ	47	2	20	22	-11	34 •
BOS	18	2	9	11	1	12	LA	46	1	24	25	1	20	STL	71	5	31	36	19	32
BUF	17	2	13	15	7	8	MIN	26	3	7	10	5	26	TB	17	0	6	6	8	14
CAR	19	0	11	11	8	16	MTL	17	2	9	11	6	4	TOR	18	1	9	10	12	10
CGY	51	5	20	25	13	35	NJ	19	1	13	14	-9	8	VAN	50	6	18	24	16	28
CHI	75	7	34	41	-1	58	NSH	31	2	16	18	0	8	VGK	6	0	2	2	3	2
CBJ	57	2	28	30	11	44	NYI	18	1	9	10	7	4	WAS	20	5	7	12	-6	18
COL	61	3	30	33	16	30	NYR	17	0	7	7	-4	10_	WPG	38	2	8	10	0	24
DAL	56	5	18	23	-2	39	OTT	18	4	9	13	6	10							
DET	62	4	26	30	-7	37	PHI	19	2	6	8	-5	10							

### SUTER'S CAREER HIGHLIGHTS

**Goals, Game:** 3 - vs. WSH, 1/4/14+/-, Game: 4 - nine times Assists. Game: 3 - six times

**Points, Game:** 3 - 12 times **PIM, Game:** 8 – vs. WPG, 11/16/14 **Shots. Game:** 8 – at FLA. 1/3/16 **TOI, Game:** 36:51 – at WSH, 11/7/13

Goal Streak: 2g - three times

**Assist Streak:** 7g - 12/11-12/23/13 **Point Streak:** 8g - 3/3 - 3/18/09

Career Hat Tricks: 1

Career Shootout: 0-0

			SUIEH	1 2 F	KUH	£SS	IUNA	AL GA	KE	:K						
SEASON	TEAM	LEAGUE	GP	G	Α	PTS	+/-	PIM	PP	SH	GW	S	\$%	BS	Н	TOI
2004-05	Milwaukee	AHL	63	7	16	23	-	70	_	_	_	_	-		_	
2005-06	NASHVILLE	NHL	71	1	15	16	7	66	0	0	0	84	1.2	86	38	17:21
2006-07	NASHVILLE	NHL	82	8	16	24	10	54	1	0	0	87	9.2	69	45	20:09
2007-08	NASHVILLE	NHL	76	7	24	31	3	71	1	0	1	138	5.1	75	57	20:35
2008-09	NASHVILLE	NHL	82	7	38	45	-16	73	3	0	3	143	4.9	93	87	24:16
2009-10	NASHVILLE	NHL	82	4	33	37	4	48	2	0	1	125	3.2	112	55	23:59
2010-11	NASHVILLE	NHL	70	4	35	39	20	54	1	0	1	115	3.5	84	64	25:12
2011-12	NASHVILLE	NHL	79	7	39	46	15	30	3	1	1	134	5.2	116	46	26:30
2012-13	MINNESOTA	NHL	48	4	28	32	2	24	3	0	1	91	4.4	74	33	27:16
2013-14	MINNESOTA	NHL	82	8	35	43	15	34	3	0	0	150	5.3	132	72	29:25
2014-15	MINNESOTA	NHL	77	2	36	38	7	48	1	0	1	150	1.3	127	69	29:04
2015-16	MINNESOTA	NHL	82	8	43	51	10	30	3	1	2	188	4.3	142	69	28:36
2016-17	MINNESOTA	NHL	82	9	31	40	34	36	4	1	1	165	5.5	105	72	26:55
2017-18	MINNESOTA	NHL	78	6	45	51	-1	34	1	0	2	149	4.0	138	78	26:47
2018-19	MINNESOTA	NHL	82	7	40	47	-8	41	3	1	2	136	5.1	109	78	26:42
WILD TOTAL	S		531	44	258	302	59	247	18	3	9	1.028	4.3	827	471	27:51
NHL TOTALS			1,073	82	458	540	102	643	29	4	16	1,854	4.4	1,462	864	25:13
			'D/O D													

		SUIE	K'5 P	KUH	E551	IUNA	L PL	.AYUI	ի <b>ի</b> Մ	AKE	ĿК					
SEASON	TEAM	LEAGUE	GP	G	Α	PTS	+/-	PIM	PP	SH	GW	S	\$%	BS	Н	TOI
2006-07	NASHVILLE	NHL	5	1	0	1	0	8	0	0	0	9	11.1	6	3	23:09
2007-08	NASHVILLE	NHL	6	1	1	2	-2	4	0	0	0	6	16.7	6	5	21:12
2009-10	NASHVILLE	NHL	6	0	0	0	-1	0	0	0	0	16	0.0	9	11	24:09
2010-11	NASHVILLE	NHL	12	1	5	6	2	6	0	0	0	23	4.3	21	21	28:51
2011-12	NASHVILLE	NHL	10	1	3	4	-3	4	1	0	0	30	3.3	14	12	28:50
2012-13	MINNESOTA	NHL	5	0	0	0	-5	4	0	0	0	5	0.0	10	10	31:37
2013-14	MINNESOTA	NHL	13	1	6	7	-5	4	1	0	0	29	3.4	28	25	29:13
2014-15	MINNESOTA	NHL	10	0	3	3	-8	0	0	0	0	13	0.0	20	15	26:59
2015-16	MINNESOTA	NHL	6	0	3	3	3	4	0	0	0	10	0.0	14	10	29:17
2016-17	MINNESOTA	NHL	5	1	2	3	-3	10	1	0	0	15	6.7	7	6	29:06
2017-18	MINNESOTA	NHL						DID NO	OT PLA	Y - INJ	URED					:
WILD TOTA	LS		39	2	14	16	-18	22	2	0	0	72	2.8	79	66	28:57
NHL TOTALS	S		78	6	23	29	-22	44	3	0	0	156	3.8	135	118	27:36

- Ranked T-1st on team in scoring, T-2nd in assists and T-3rd in goals during Stanley Cup Playoffs.
- Averaged a career-best in TOI/game.
- Skated a career-high 25:58 in 500th career NHL game vs. TB (2/2).
- Registered a point in nine consecutive games played in (5-10=15, 1/12-2/6/19). Missed game on Jan. 29 due
- Tallied a season-high three assists vs. CAR (1/15) and at NJ (1/31).
- Recorded career-high 10 PIM at COL (1/4).

#### CAREER

(zoo-ka-REHL-oh)

RIGHT WING

Shoots: Left

Ht: 5-8 · Wt: 178

Born: 9/1/87

Oslo, NOR

- All-time leader in games played, goals, assists and points by a Norwegian-born player in NHL history.
- Ranks eighth in the NHL in shootout goals since entering the league in 2010.
- Established a career high with 16 PPA and ranked T-6th in the NHL with four shootout goals in 2017-18.
- Led team in assists, points, PPA, takeaways (69) and shootout goals, ranked T-2nd in PPP (17) and third in shots on goal in 2017-18. Ranked first amongst team forwards in TOI/game.
- Tallied career-high four points (1-3=4) at TOR (10/7/17).
- Registered 200th career NHL assist vs. NYI (1/13/18).
- Tallied a power play assist on overtime goal in 2018 Bridgestone NHL Winter Classic vs. BUF (1/1/18).
- Tied for the team lead in goals and takeaways (10), ranked T-2nd in points and fourth in TOI/game (20:32) during 2017 Stanley Cup Playoffs.
- Recorded two goals, including GWG in Game 6 of 2017 Eastern Conference Quarterfinal vs. MTL (4/22/17) for first career multi-goal playoff game.
- . Established career-highs in assists, takeaways (70) and shots on goal in 2016-17. Ranked T-5th in the NHL in shootout goals (4), seventh in takeaways and T-7th in even-strength assists (35).
- Led team in assists, points, takeaways and shootout goals (4) in 2016-17.
- Notched an assist and career-high nine shots vs. TOR (1/13/17).
- · Registered first career Stanley Cup Playoff GWG in Game 2 of 2016 Eastern Conference Quarterfinal at PIT (4/16/16)
- Recorded career-highs in games played, goals, points, PPG and PPP (18) in 2015-16.
- · Led team in points, shootout goals (3) and game-deciding goals (2), ranked second in goals, assists, PPG and takeaways (59), T-2nd in even strength goals (19) and T-4th in GWG in 2015-16.
- Named a finalist for the 2016 Bill Masterton Memorial Trophy.
- Registered first career NHL hat trick in a 3-1 win vs. TOR (10/30/15, Bernier).
- · Notched a career-high in plus/minus rating in 2014-15.
- Ranked second on team in takeaways (60), third in assists, fifth in points and T-5th in GWG in 2014-15.
- Tallied three points (1-2=3) including GWG in third period of a 5-4 win vs. MIN (10/27/14). First time in career he tallied three points in one period. GWG was also his 31st career NHL goal to become all-time leader in career goals by a Norwegian-born player.
- Notched an assist at DAL (12/29/14) to become the all-time leader in career points by a Norwegian-born player in league history.
- Recorded a career-high, seven-game point streak (4-5=9, 1/31-2/12/15).
- Led team in scoring, ranked T-1st in assists and shootout goals (3), third in goals, T-3rd in GWG and plus/minus rating and fourth in PPP (17) in 2013-14.
- Registered first career SHG and two assists at EDM (3/30/14).
- Established career highs in games played, goals, assists, points, plus-minus rating and shots on goal during 2014 Stanley Cup Playoffs.
- Ranked second amongst NHL forwards in blocked shots during 2014 playoffs.
- Ranked T-2nd on team (T-8th in NHL) in plus/minus rating, T-3rd in assists, T-4th in goals and points and fifth in shots on goal and hits during 2014 playoffs.
- Tallied playoff career-bests with three assists in Game 5 of 2014 Eastern Conference Semifinal at PIT (5/9/14) and three points (1-2=3) in Game 1 of 2014 Eastern Conference Final at MTL (5/17/14).
- Ranked second on team in assists and scoring during 2013 Stanley Cup Playoffs.
- Tallied first career Stanley Cup Playoff goal in Game 7 of 2013 Eastern Conference Quarterfinal at WSH (5/13/13,
- Registered two points (1-1=2) and a plus-2 rating for the Eastern Conference at the 2012 AHL All-Star Game.
- Ranked T-2nd in the NHL in game-deciding goals (3) and T-5th in shootout goals (5) in 2010-11.
- Registered two points (1-1=2) including GWG in overtime for first career NHL goal vs. CAR (1/5/11, Ward).
- Recorded first career NHL point (assist) in second career NHL game vs. NYI (12/27/10).
- Tallied a shootout goal and registered two shots on goal in 17:52 of ice time in NHL debut vs. TB (12/23/10). Became seventh Norwegian to play in the NHL.
- Made Stanley Cup Playoff debut in Game 1 of the 2011 Eastern Conference Quarterfinal at WSH (4/13/11).
- Led the Swedish Hockey League in scoring in 2009-10 and captured the Guldhiälmen award as the league's
- Has represented Norway in 10 international tournaments including the 2014 and 2010 Winter Olympics.
- Registered four points (1-3=4) in six games to help Team Europe finish as the runner-up at the 2016 World Cup of Hockey. Ranked T-1st on Team Europe in scoring and plus/minus rating and T-5th in the tournament
- Tallied five points (2-3=5) in three games to help Norway qualify for the 2018 Winter Olympics.
- Played for Norway at the 2016, 2010, 2009 and 2008 IHF World Championships, the 2007 (Div. 1) and 2006 IHF World Junior Championships and the 2005 (Div. 1) and 2004 IIHF World Under-18 Championships.
- Registered three points (1-2=3) in seven games for Norway at the 2016 IIHF World Championship.
- Skated in three games at the 2014 Winter Olympics and led team forwards in TOI/game (22:25).

- · Ranked third on team in scoring at 2010 Winter Olympics.
- · Led Norway with three goals in six games at the 2009 IIHF World Championship.
- Ranked T-6th in scoring at the 2007 IIHF World Junior Championship (Div. 1) with seven points (2-5=7) in five games.
- Helped Norway capture a gold medal at the 2005 World Under-18 Championship (Div. 1).
- Made international debut with Norway at 2004 IIHF Under-18 World Championship in Belarus and recorded five points (2-3=5) in five contests.

#### CAREER TRANSACTIONS

- Signed by Minnesota as a free agent, July 1, 2010; Acquired by Dallas from the New York Rangers in exchange for a 2019 second-round selection. (Matthew Robertson) and a 2020 third-round selection. March 23, 2019; Signed by New York Rangers as a free agent, May 26, 2010.
- · Signed through 2023-24 season. Becomes an unrestricted free agent 2024-25.

#### PERSONAL

- Established The Zuccarello Foundation in 2016 to assist and help grow Norwegian grass root and youth hockey throughout the country.
- His first job was a lifegauard at an indoor waterpark.
- Enovs watching and playing soccer and lists the Manchester United as his favorite team.
- If he had to pick two past or present players to skate with him for a 3-on-3 pond hockey tournament team, he would choose Peter Forsberg and Payel

							1	ZUC	CAR	ELL	o vs	. NH	L								
TEAM	GP	G	A P	TS	+/-	PIM	TEAM	GP	G	Α	PTS	+/-	PIM	TEA	M	GP	G	Α	PTS	+/-	PIM
ANA	14	3	6	9	3	6	EDM	11	4	8	12	7	2	PIT		29	6	14	20	0	12
ARI	11	0	7	7	-1	0	FLA	21	12	11	23	7	4	SJ		13	3	8	11	6	0
BOS	16	2	6	8	-1	8	LA	14	3	6	9	0	4	STL		11	4	3	7	-2	9
BUF	21	5	10	15	0	6	MIN	12	2	8	10	5	0	TB		19	5	6	11	3	16
CAR	31	7	22	29	14	10	MTL	21	1	5	6	-3	10	TOF		18	10	12	22	11	2
CGY	11	1	3	4	-1	6	NJ	27	6	14	20	13	10	VAN		11	4	6	10	3	4
CHI	12	3	4	7	1	4	NSH	12	0	8	8	3	8	VGI		4	1	3	4	-3	0
CBJ	23	6	6	12	-12	14	NYI	31	4	11	15	-20	12	WA	3	23	2	8	10	-2	10
COL	13	2	11	13	6	10	NYR	-	-	-	-	-	-	WP	G	14	5	4	9	-6	12 :
DAL	11	1	6	7	2	2	OTT	15	5	8	13	7	12								
DET	16	3	5	8	0	8	PHI	26	4	12	16	0	14								

### **ZUCCARELLO'S CAREER HIGHLIGHTS**

**+/-. Game:** 4 – two times

**Goals. Game:** 3 – vs. TOR. 10/30/15 Assists. Game: 3 — eight times

**Shots. Game:** 9 – vs. TOR. 1/13/17 **TOI. Game:** 25:58 - vs. TB. 2/2/19 **Points. Game:** 4 – at TOR. 10/7/11 **PIM. Game:** 10 – at COL. 1/4/19 **Goal Streak:** 3g - three times

**Assist Streak:** 6g - 12/18-12/31/16 **Point Streak:** 7g - 1/31-2/12/15

Career Hat Tricks: 1 Career Shootout: 25-50

		ZUC	CCAR	ELLI	o's I	PROI	FESS	ION	AL C	ARE	ER						
SEASON	TEAM	LEAGUE	GP	G	Α	PTS	+/-	PIM	PP	SH	GW	S	\$%	BS	Н	TOI	F0%
2008-09	MODO	Sweden	35	12	28	40	10	38	-	三	_						
2009-10	MODO	Sweden	55	23	41	64	6	62	-	$\equiv$	_		_			_	
2010-11	NEW YORK	NHL	42	6	17	23	3	4	0	0	2	74	8.1	19	56	14:10	53.3
	Hartford/CT	AHL	36	13	16	29	2	16	3	0	2	107	12.1		_	_	
2011-12	NEW YORK	NHL	10	2	1	3	0	6	1	0	1	10	20.0	3	8	10:03	_
	Connecticut	AHL	37	12	24	36	5	22	5	0	1	92	13.0			_	
2012-13	NEW YORK	NHL	15	3	5	8	10	8	0	0	0	27	11.1	15	27	16:25	0.0
	Magnitogorsk	KHL	44	11	17	28	_	30	-	-	_	_	_	_	_	_	_
2013-14	NEW YORK	NHL	77	19	40	59	11	32	4	1	4	170	11.2	41	116	17:08	37.5
2014-15	NEW YORK	NHL	78	15	34	49	17	45	0	0	3	154	9.7	42	120	17:16	43.2
2015-16	NEW YORK	NHL	81	26	35	61	2	34	7	0	4	166	15.7	69	88	18:29	45.5
2016-17	NEW YORK	NHL	80	15	44	59	15	26	5	0	3	189	7.9	52	85	18:50	46.2
2017-18	NEW YORK	NHL	80	16	37	53	-10	36	1	0	3	178	9.0	67	62	18:55	26.3
2018-19	NEW YORK	NHL	46	11	26	37	-11	24	3	0	1	99	11.1	42	57	20:01	33.3
	DALLAS	NHL	2	1	2	3	3	0	0	0	0	5	20.0	1	0	15:59	-
NHL TOTALS			511	114	241	355	40	215	21	1	21	1,072	10.6	351	619	17:46	34.8

		ZUCCAR	<u>ello</u>	'S P	RUF	ESS	IONA	AL PI	LAYU	JFF	CAR	EER					
SEASON	TEAM	LEAGUE	GP	G	Α	PTS	+/-	PIM	PP	SH	GW	S	\$%	BS	Н	TOI	F0%
2010-11	NEW YORK	NHL	1	0	0	0	0	2	0	0	0	1	0.0	0	0	7:34	-
	Hartford/CT	AHL	2	1	1	2	1	4	0	0	0	1	100	_	-	-	_
2012-13	NEW YORK	NHL	12	1	6	7	-2	4	0	0	0	22	4.5	7	22	16:22	0.0
2013-14	NEW YORK	NHL	25	5	8	13	7	20	0	0	0	54	9.3	28	54	17:41	33.3
2014-15	NEW YORK	NHL	5	0	2	2	1	0	0	0	0	13	0.0	4	10	14:35	0.0
2015-16	NEW YORK	NHL	5	1	1	2	-2	4	0	0	1	12	8.3	3	12	18:21	50.0
2016-17	NEW YORK	NHL	12	4	3	7	0	16	1	0	1	25	16.0	10	31	20:33	0.0
2018-19	DALLAS	NHL	13	4	7	11	2	6	1	0	1	22	18.2	10	10	17:07	-
NHL TOTALS	3		73	15	27	42	6	52	2	0	3	149	10.1	62	139	17:32	22.2

### • Has played in five international tournaments for the United States.

- Notched seven points (3-4=7) in six games and served as captain for United States at 2012 IIHF World Junior Championship.
- Earned a bronze medal at the 2011 IIHF World Junior Championship.
- Won a gold medal at the 2010 and 2009 IHF Under-18 World Championships as well as the 2010 IHF World Junior Championship. One of two United States players to win three gold medals in one calendar year.
- Played two seasons with the U.S. National Team Development Program (2008-10).
- · First Nevada-raised player to be drafted in the NHL.

## **CAREER TRANSACTIONS**

- · Selected by Minnesota in the second round (59th overall) of the 2010 NHL Entry Draft.
- Signed through 2022-23. Becomes an unrestricted free agent 2023-24.

#### PERSONAL

- Began campaign in 2017-18 to raise funds for the Zucker Family Suite and Broadcast Studio at the University of Minnesota Masonic Children's Hospital. The #GIVE16 campaign has raised over \$1.3 million.
- · Wife, Carly, daughters, Sophia and Stella, and son, Hendrix.
- His favorite TV show to binge watch is Suits.
- If he had to pick two past or present players to skate with him for a 3-on-3 pond hockey tournament team, he would choose Pavel Datsyuk and Wayne Gretzky. #Ourlce

1								ZI	UCKE	ER V	VS. N	HL								
TEAM	GP	G	A P	PTS	+/-	PIM	TEAM	GP	G	Α	PTS	+/-	PIM	TEAN	M GP	G	Α	PTS	+/-	PIM
ANA	17	6	6	12	6	4	EDM	17	3	3	6	5	4	PIT	10	1	2	3	0	4
ARI	18	4	2	6	-6	4	FLA	9	5	3	8	5	2	SJ	17	4	6	10	-1	2
BOS	10	2	5	7	4	6	LA	16	1	3	4	-1	6	STL	20	4	12	16	11	4
BUF	11	2	2	4	-1	4	MIN	-	-	-		-	-	TB	11	7	1	8		81
CAR	7	5	2	7	3	8	MTL	9	6	2	8	5	4	TOR		4	0	4	0	2
CGY	16	3	2	5	0	12	NJ	9	1_	1	2	-4	4	VAN	16	7	4	11	6	12
CHI	27	8	5	13	-3	8	NSH	25	10	4	14	-2	2	VGK		1	4	5	-2	2
CBJ	10	2	1_	3	-6	4	NYI	8	3	3	6	3	0	WAS		1_	0	1	1	4
COL	22	3	5	8	1	12	NYR	9	2	4	6	4	0	WPG	i 21	7	6	13	1	10
DAL	25		5	12	-10	10	OTT	10	1_	1_	2	1	2							
DET	11	3	2	5	-2	6	PHI	9	5	0	5	-1	2							

### **ZUCKER'S CAREER HIGHLIGHTS**

Goals. Game: 3 - two times +/-. Game: 4 - two times **Assists. Game:** 4 – vs. STL. 2/27/18 **Points. Game:** 5 - vs. STL. 2/27/18 PIM. Game: 4 - four times

**TOI. Game:** 22:29 – vs. CBJ. 10/14/17 **Point Streak:** 7g – two times **Shots. Game:** 10 - vs. CHI. 10/11/18 Career Hat Tricks: 2 **Goal Streak:** 5g - 11/8 - 11/16/17Career Shootout: 1-6

**Assist Streak:** 5g - 11/23-12/2/16

		,	ZUCK	FR'C	D D D	NEF	eeir	INAI	CVI	(FFI	5						
			LUUK	LIIL	FII	UIL	0016	INAL	UNI	ILLI							
SEASON	TEAM	LEAGUE	GP	G	Α	PTS	+/-	PIM	PP	SH	GW	S	\$%	BS	Н	TOI	F0%
2011-12	MINNESOTA	NHL	6	0	2	2	-2	2	0	0	0	10	0.0	2	5	11:02	-
2012-13	MINNESOTA	NHL	20	4	1	5	4	8	0	0	0	34	11.8	5	11	11:16	0.0
	Houston AHL 55 24 26 50 -6 43 12 1 8 205 11.7															_	
2013-14	MINNESOTA	NHL	21	4	1	5	2	2	1	0	0	40	10.0	11	16	12:59	_
	lowa	AHL	22	8	5	13	-8	55	4	0	1	80	10.0	_	_	_	_
2014-15	MINNESOTA	NHL	51	21	5	26	-9	18	1	1	3	124	16.9	13	67	15:04	28.6
2015-16	MINNESOTA	NHL	71	13	10	23	-4	20	0	1	1	158	8.2	33	83	15:35	100.0
2016-17	MINNESOTA	NHL	79	22	25	47	34	30	1	0	3	172	12.8	42	73	15:17	20.0
2017-18	MINNESOTA	NHL	82	33	31	64	8	44	7	1	7	222	14.9	47	80	16:57	22.2
2018-19	MINNESOTA	NHL	81	21	21	42	-9	28	7	0	5	214	9.8	38	87	17:05	15.4
WILD/NHL	TOTALS		411	118	96	214	24	152	17	3	20	974	12.1	191	422	15:37	22.2
		71101/		-					<b>VO -</b>			_					

		ZUCK	ER'S	PRO	FES	SIO	NAL	PLA	/OFF	: CA	REEF	}					
SEASON	TEAM	LEAGUE	GP	G	Α	PTS	+/-	PIM	PP	SH	GW	S	\$%	BS	Н	TOI	F0%
2012-13	MINNESOTA	NHL	5	1	1	2	1	0	0	0	1	11	9.1	2	4	13:29	0.0
	Houston	AHL	1	0	0	0	1	0	0	0	0	1	0.0	_	_	_	_
2013-14	D13-14 MINNESOTA NHL DID NOT PLAY - INJURED																
2014-15	MINNESOTA	NHL	10	2	1	3	-1	2	0	0	0	21	9.5	5	20	14:11	<u> -</u>
2015-16	MINNESOTA	NHL	6	0	2	2	-4	2	0	0	0	3	0.0	2	7	13:56	-
2016-17	MINNESOTA	NHL	5	1	0	1	-1	2	0	0	0	20	5.0	2	10	17:15	-
2017-18	MINNESOTA	NHL	5	0	0	0	-4	0	0	0	0	8	0.0	3	3	16:27	100.0
WILD/NHL T	OTALS		31	4	4	8	-9	6	0	0	1	63	6.3	14	44	14:53	50.0



## CAREER

2018-19 HIGHLIGHTS

· Led team with three multi-goal games.

Recipient of 2019 King Clancy Memorial Trophy (6/19).

• Tallied goal in 400th career NHL game vs. DAL (3/14).

 Recorded second career hat trick in 3-0 win at TB (3/7). • Notched season-best, five-game point streak (3-2=5, 2/22-3/3).

• Tallied goal for 200th career NHL point vs. EDM (2/7).

Recorded career-high seven hits at VGK (1/21).

Set career highs in hits and TOI/game and tied career best in PPG.

• Notched game-deciding goal in 3-2 SOW vs. LA (1/15) - first career SO goal.

Finalist for 2018 King Clancy Memorial Trophy.

reer-best 10 shots vs. CHI (10/11).

• Set career highs in games, goals, assists, points, GWG, PPG, PIM, shots on goal, blocked shots and takeaways in 2017-18. Goal total ranked T-5th in franchise history.

• Recorded 100th career NHL goal vs. CAR (10/13) - seventh player in Wild history to reach mile-

• Tallied three points (2-1=3) including GWG in OT, a plus-4 rating (tied career high) and ca-

· Ranked T-2nd on team in PPG (tied career best) and GWG, third in goals and shots on goal and

- Led team in GWG (T-11th in NHL) and takeaways (54), ranked T-1st in multi-point games (17), second in goals (T-23rd in NHL) and shots on goal, T-2nd in PPG and third in points in 2017-18.
- Tallied career highs with five points, four assists and plus-4 rating vs. STL (2/27/18).
- Recorded career-best, five-game goal streak (8-0=8, 11/8-11/16/17) scored six consecutive goals for the Wild, one shy of NHL record.
- Tallied first career hat trick in third period of 3-0 win at MTL (11/9/17).
- Skated career-high 22:29 vs. CBJ (10/14/17).
- Led team in shots on goal and set career-best in TOI/game during 2017 playoffs.
- Ranked T-1st in NHL with career-high plus-34 rating in 2016-17 (T-1st in franchise history).
- Scored 10 seconds into game at COL (4/6/17) to tie his franchise record for fastest goal to
- Recorded career-best, five-game assist streak (1-5=6, 11/23-12/2/16).
- Scored 16 seconds into third period vs. CAR (3/19/16) to become first player to score a goal in the first 20 seconds of a period three times in a season since 2006-07 (Dustin Brown).
- Tallied two points (1-1=2) including goal 18 seconds into game vs. CHI (10/30/15) to become first player to score goal in first 20 seconds of two games in the same month since March 2001
- Scored 10 seconds into game at WPG (10/25/15) to set franchise record for fastest goal to start
- Tallied a career-high, seven-game point streak (3-5=8, 10/22-11/5/15).
- · Ranked second on team in shots on goal and fifth in hits during 2015 playoffs.
- Scored 2:47 into Game 1 of 2015 Western Conference Quarterfinal at STL (4/16/15) and tallied first Wild goal in Game 1 of 2015 Western Conference Semifinal at CHI (5/1/15).
- Tallied goal eight seconds into third period vs. EDM (1/16/14) to set franchise record for fastest
- Ranked T-2nd on team in playoff scoring in 2013. Scored overtime goal in Game 3 of 2013 Western Conference Quarterfinal vs. CHI (5/5/13).
- Scored first career NHL goal vs. DET (2/17/13, Mrazek).
- Named to the 2013 AHL All-Rookie Team. Led AHL rookies in shots on goal, ranked fourth in goals and fifth in scoring in 2012-13.
- Ranked T-1st in the AHL in GWG (8), overtime goals (3), fifth in PPG (12) and T-12th in shots on goal (205) in 2012-13.
- Scored two points (1-1=2) in 2013 AHL All-Star Game.
- Recorded two assists for first career NHL points vs. LA (3/31/12).
- Made NHL debut vs. FLA (3/29/12).
- Ranked T-9th in the NCAA in PPG (9), T-13th in goals and T-15th in the nation in scoring in
- Named to the 2011 and 2012 WCHA Second All-Star Team, 2011 WCHA All-Rookie Team and the 2012 NCAA West Second All-American Team.
- · Ranked second in the WCHA in goals and third in points and was named the 2011 WCHA Freshman of the Year. Also named to the Inside College Hockey All-American Rookie Team.



# IN THE SYSTEM





## **SAM ANAS**

### **LEFT WING**

Shoots: Right Height: 5-8 Weight: 159

Born: June 1, 1993; Potomac, Maryland

**Acquired:** Signed as a free agent April 15, 2016.

2018-19: Ranked T-2nd on team in PPG (9) and GWG (3) and fifth in scoring during the regular season...Converted 3-of-6 shootout attempts...2017-18: Led lowa in goals, ranked second in scoring and assists and T-3rd in PPG (7)...Set franchise records for longest point streak (10 games) and tied franchise record for longest goal streak (6 games)...Named lowa's IOA/

American Specialty Man of the Year...Ranked T-4th in AHL in shootout goals (4), T-11th in scoring and T-13th in goals...2016-17: Ranked T-2nd on lowa in PPG (5), third in goals and fifth in scoring during rookie season...2015-16: Helped lead Quinnipiac to the NCAA Championship Game...Ranked T-7th in the NCAA in goals and 10th in scoring...Named to the 2015-16 AHCA/CCM Hockey All-American First Team, the NCAA Tournament All-East Region Team and the ECAC Hockey First Team...Led team in goals and scoring, ranked T-1st in PPG (10) and second in assists, shots on goal (146) and GWG (4)...2014-15: Ranked T-3rd in NCAA in PPG and T-7th in goals...Named to the 2014-15 AHCA/CCM Hockey All-American Second Team to become third player in Quinnipiac history to receive All-American honors...Led team in goals, scoring, PPG (9) and shots on goal (161)...2013-14: Led NCAA freshmen in goals and points as well as points-per-game (1.07) and received the Tim Taylor Award from the Hockey Commissioners Association (HCA) as the NCAA Division I Men's Ice Hockey National Rookie of the Year...Selected as the ECAC Hockey Co-Rookie of the Year and was named to the 2014 ECAC Hockey Second Team and the ECAC Hockey All-Rookie Team...2012-13: Ranked T-1st in USHL in PPG (12), T-2nd in goals and T-12th in scoring and shots on goal...2011-12: Ranked T-3rd on team in PPG (7). fifth in goals and sixth in scoring.

				REGUI	AR SEAS	ON			P	LAYOFFS		
SEASON	CLUB	LEAGUE	GP	G	Α	PTS	PIM	GP	G	Α	PTS	PIM
2011-12	Youngstown	USHL	51	17	17	34	14	6	0	4	4	4
2012-13	Youngstown	USHL	64	37	26	63	18	9	3	9	12	6
2013-14	Quinnipiac	ECAC	40	22	21	43	20	-	_	_	-	_
2014-15	Quinnipiac	ECAC	38	23	16	39	20	-	_	_	-	_
2015-16	Quinnipiac	ECAC	43	24	26	50	18	_	_	_	-	_
2016-17	lowa	AHL	66	12	16	28	6	_	_	-	-	_
2017-18	lowa	AHL	70	26	35	61	14	_	_	-	-	_
2018-19	lowa	AHL	60	14	24	38	12	11	1	6	7	2



Baie-Comeau

## DERECK **BARIBEAU**

## **GOALTENDER**

OMJHL

Catches: Right Height: 6-6

Weight: 228

Born: January 22, 1999; Quebec City, Quebec

**Acquired:** Signed as a free agent, September 18, 2017.

2018-19: Ranked eighth in QMJHL in GAA and T-14th in SV% amongst goalies that played at least 20 games...Suffered lower body injury (1/4) and missed remainder of season...Traded to Baie-Comeau from Quebec (12/19)...2017-18: Ranked

T-2nd amongst QMJHL goalies in shutouts, T-13th in wins and 15th in games played...Named Vaughn CHL Goaltender of the Week (9/25-10/1)...Won first seven starts of the season (7-0-0, 9/22-10/13) to rank third in QMJHL history for most consecutive wins and longest undefeated streak to start a season...Signed a three-year, entry-level contract with the Wild on Sept. 18, 2017, before being assigned to Quebec...2016-17: Acquired by Quebec in a trade with Val-D'0r (1/6/17)...Named the Val-D'0r Scholastic Player of the Month for October 2016...2015-16: Ranked T-7th in QMJHL in GAA, T-8th in wins and 12th in SV% amongst rookies with more than 10 starts...Named the Val-D'0r Scholastic Player of the Month for November

3.03

SEASON CLUB LEAGUE GAA SO GAA SO 2015-16 Val d'Or QMJHL 16 3.44 2016-17 Val d'Or OMJHL 23 4.26 3.68 QMJHL Quebec 12 3.19 OMIHI 42 22 2.90 5.77 Quebec Quebec OMIHI 2.38

## MATT **BARTKOWSKI**

DEFENSEMAN

Shoots: Left Height: 6-1 Weight: 198

**Born:** June 4, 1988; Pittsburgh, Pennsylvania **Acquired:** Signed as a free agent July 1, 2018.

2018-19: Ranked T-1st on team with a plus-6 rating in Calder Cup Playoffs...Tallied goal in first NHL game with Wild at WPG (12/29)...Ranked second on lowa with a plus-11 rating during regular season...Tallied career-best two GWG...2017-

(11-27=38) and 145 PIM in 80 games. Selected by Florida in the seventh round (190th overall) of the 2008 NHI. Entry Draft

18: Registered three assists and four PIM in 18 games with Calgary...2016-17: Signed as a free agent by Calgary on Feb.

16...Played in all four Stanley Cup Playoff games with the Flames...2015-16: Set NHL career highs in games played, goals and PIM...Led Vancouver in hits (141) and ranked third on team in PIM...Tallied first career NHL goal vs. EDM (10/18/15, Nilsson)...2014-15: Registered first career point streak tallying three assists in two games (11/18, 11/21)...Appeared in 100th career NHL game vs. BUF (12/21/14)...2013-14: Set NHL career highs in assists, shots on goal (91), hits (155), blocked shots (56), plus/minus rating (plus-22) and TOI/game (19:32)...Point total tied career best...Ranked T-3rd amongst team defensemen in assists and plus/minus rating...Ranked fourth on team in TOI/game and hits...2012-13: Made Stanley Cup Playoff debut in Game 5 vs. TOR (5/10/13)...Recorded first goal of Game 7 vs. TOR (5/13/13, Reimer) for first career Stanley Cup Playoff goal...Tallied first career NHL point with an assist vs. BUF (3/31/13)...Ranked second in scoring amongst Providence defensemen...2011-12: Ranked third amongst team defensemen in scoring....2010-11: Made NHL debut vs. PIT (1/10/11)...Led Providence defensemen in scoring....2018-10: Played two seasons at Ohio State University and totaled 38 points

(11-2/=30)	and 145 riwi in ou games.	. Selected by Fit	niua iii tiie	Seventin	iouiiu (15	otii overai	1) 01 1116 2006	O INITE ETILIY	Diait.			
				REGU	LAR SEAS	ON			F	PLAYOFFS		
SEASON	CLUB	LEAGUE	GP	G	Α	PTS	PIM	GP	G	Α	PTS	PIM
2008-09	Ohio State University	CCHA	41	5	15	20	46	_	_	_	_	_
2009-10	Ohio State University	CCHA	39	6	12	18	99	_	_	_	_	_
2010-11	BOSTON	NHL	6	0	0	0	4	_	_	-	_	_
	Providence	AHL	69	5	18	23	42	_	-	-	-	_
2011-12	BOSTON	NHL	3	0	0	0	0	_	_	-	_	_
	Providence	AHL	50	3	19	22	38	-	_	-	-	-
2012-13	BOSTON	NHL	11	0	2	2	6	7	1	1	2	4
	Providence	AHL	56	3	21	24	56	5	0	5	5	4
2013-14	BOSTON	NHL	64	0	18	18	30	8	0	1	1	10
2014-15	BOSTON	NHL	47	0	4	4	37	_	_	_	_	_
2015-16	VANCOUVER	NHL	80	6	12	18	50	_	_	-	_	_
2016-17	CALGARY	NHL	24	1	1	2	26	4	0	0	0	0
	Providence	AHL	34	2	8	10	27	_	_	-	_	_
2017-18	CALGARY	NHL	18	0	3	3	4	_	_	-	_	_
2018-19	MINNESOTA	NHL	2	1	0	1	0	-	_	-	-	_
	lowa	AHL	70	4	15	19	48	11	1	1	2	10



2015

\*\*\*\*\*\*\*\*\*



# IN THE SYSTEM





## **COLTON BECK**

### **LEFT WING**

Shoots: Right Height: 5-10 Weight: 174

Born: June 6, 1990: Langley, British Columbia

Acquired: Signed as a free agent on November 11, 2018.

2018-19: Ranked T-2nd on lowa in GWG (3), third in first goals of a game (4), T-4th in shots on goal (129) and T-6th in goals...Signed a two-year, two-way contract with Minnesota (11/11/18)...2017-18: Ranked second on team in a plus-7 rating and fifth in shots on goal (13)...2016-17: Ranked stort on team in shots on goal (13)...2015-16: Ranked T-2nd on team in first goals of a game (3)...

Ranked third amongst team rookies in goals and shots on goal (93) and fourth in scoring...2014-15: Ranked T-1st on team in playoff scoring and second in goals...
Ranked third on team in assists, fifth in scoring and sixth in goals during the regular season...2013-14: Served as team captain...Ranked T-2nd in the WCHA in assists
and fourth in scoring...Ranked second on team with a plus-19 rating and in shots on goal (124)...Named to the All-WCHA Second Team and the WCHA All-Academic
Team...Made professional debut with St. John's (AHL) on March 21, 2014...2012-13: Ranked T-2nd on team in goals and third in scoring...2011-12: Ranked second
on team in goals and third in scoring.

				REGU	JLAR SEAS	SON			P	PLAYOFFS	i	
SEASON	CLUB	LEAGUE	GP	G	Α	PTS	PIM	GP	G	Α	PTS	PIM
2010-11	U. of Alaska-Fairbanks	CCHA	38	4	12	16	16	-	-	_	-	-
2011-12	U. of Alaska-Fairbanks	CCHA	36	13	12	25	22	_	_	_	-	_
2012-13	U. of Alaska-Fairbanks	CCHA	35	11	10	21	8	_	-	_	-	_
2013-14	U. of Alaska-Fairbanks	CCHA	37	14	25	39	35	_	-	_	-	_
	St. John's	AHL	3	0	0	0	0	_	-	_	-	_
2014-15	ldaho	ECHL	65	18	31	49	34	6	4	1	5	2
2015-16	lowa	AHL	52	8	13	21	12	-	-	_	-	-
	Idaho	ECHL	18	9	14	23	21	-	-	_	-	-
2016-17	lowa	AHL	74	5	16	21	24	-	-	_	-	-
2017-18	lowa	AHL	72	10	18	28	28	_	-	_	-	_
2018-19	lowa	AHL	74	14	9	23	34	11	1	0	1	0



## LOUIE BELPEDIO

### **DEFENSEMAN**

Shoots: Right Height: 5-11 Weight: 196

Born: May 4, 1996; Skokie, Illinois

**Acquired:** Selected in the third round (80th overall) of the 2014 NHL Draft.

2018-19: Skated in two NHL games with Minnesota (1/19, 1/21)...Led lowa defensemen in goals, PPG (3) and shots on goal (147) and ranked third in scoring...Ranked fourth amongst AHL rookie defensemen in shots on goal and T-6th in goals...2017-18: Made NHL debut at SJ (4/7/18) and tallied two assists to become first rookie in franchise history to

record two points in debut...Served as team captain for second consecutive season...Only team defensemen to play in every game...Led Miami in shots on goal (126), PPA (12) and PPP (17), ranked T-1st in assists, T-2nd in PPG (5) and scoring, T-3rd in GWG (2), fifth in PIM and T-5th in goals...Led NCHC defensemen in shots, T-2nd in GWG, T-4th in scoring and PPG and fifth in goals and PPP...Named NCD Efenseman of the Week three times...2016-17: Served as team captain during junior season...Ranked second on team in PIM, T-2nd in PPG (5), third in PPP (14) and T-5th in shots on goal (57)...Point total ranked second amongst team defensemen...Missed 12 games due to injury...Named to NCHC Academic All-Conference Team and Honorable Mention All-NCHC...2015-16: Served as alternate captain at 2016 IHF World Junior Championship as Team USA won bronze medal...Named to the NCHC Academic All-Conference Team...Led team defensemen scoring and ranked first on team in PPP (11)...2014-15: Ranked first among team defensemen in goals and second in scoring...Ranked third on the team with a plus-15 rating...Named to the 2015 NCHC All-Rookie Team and NCHC Rookie of the Year Finalist... Named to the NCHC All-Tournament team after posting four points (2-2=4) in five tournament games...Named NCHC Rookie of the Week twice...2013-14: Served as captain of U.S. National Development Program Under-18 Team...Ranked third amongst team defensemen in scoring...Won a gold medal at the 2014 IIHF Under-18 World Championship, recording two assists in seven games...Named Team USA's top defenseman by tournament coaches.

				REGUI	LAR SEAS	ON			P	LAYOFFS		
SEASON	CLUB	LEAGUE	GP	G	Α	PTS	PIM	GP	G	Α	PTS	PIM
2012-13	U.S. National Under-17	USHL	38	0	4	4	23	-	-	-	-	_
2013-14	U.S. National Under-18	USHL	26	5	10	15	24	_	_	_	-	_
2014-15	Miami University (Ohio)	NCHC	40	6	13	19	28	-	-	-	-	_
2015-16	Miami University (Ohio)	NCHC	34	4	13	17	30	-	-	-	-	_
2016-17	Miami University (Ohio)	NCHC	24	6	11	17	39	-	-	-	-	_
2017-18	MINNESOTA	NHL	1	0	2	2	0	-	-	-	-	_
	lowa	AHL	10	0	2	2	0	-	-	-	-	_
	Miami University (Ohio)	NCHC	37	9	21	30	42	-	-	-	-	_
2018-19	MINNESOTA	NHL	2	0	0	0	0	-	_	_	-	_
	lowa	AHL	70	6	15	21	50	11	1	2	3	9

## WILL BITTEN

**RIGHT WING** 

Shoots: Right Height: 5-11 Weight: 174

Born: July 10, 1998; Ottawa, Ontario

**Acquired:** From Montreal in exchange for Gustav Olofsson, Oct. 3, 2018.

2018-19: Led team rookies with a plus-5 rating in the Calder Cup Playoffs and ranked T-2nd in scoring...Ranked second amongst team rookies in goals, T-2nd in plus/minus rating (plus-2) and third in scoring during the regular season...2017-18: Helped Hamilton win OHL playoff championship...Led team in PPA (23), ranked second in assists and

fourth in scoring during the regular season...2016-17: Ranked second on team in assists and PPG (8), T-2nd in scoring and third in goals and shots on goal (172)...2015-16: Led team in goals, assists and scoring...Played in CHL Top Prospects Game...Ranked T-2nd on Team Canada in scoring at the 2016 IHFL Under-18 World Championship...Won gold medal with Team Canada at Hlinka Memorial Tournament...Selected by Montreal in the third round (70th overall) of the 2016 NHL Entry Draft...2014-15: Led team rookies in goals, assists and scoring...Ranked T-6th amongst OHL rookies in PPG (4) and 10th in goals.

				REGUI	LAR SEAS	ON			P	LAYOFFS		
SEASON	CLUB	LEAGUE	GP	G	Α	PTS	PIM	GP	G	Α	PTS	PIM
2014-15	Plymouth	OHL	63	15	16	31	16	_	_	_	_	
2015-16	Flint	OHL	67	30	35	65	32	-	-	-	-	_
2016-17	Hamilton	OHL	65	23	34	57	36	7	3	0	3	8
2017-18	Hamilton	OHL	62	20	44	64	38	21	4	7	11	21
2018-19	lowa	AHL	63	13	16	29	20	11	0	5	5	2

## **CONNOR DEWAR**

FORWARD

MANUAL PROPERTY.

Shoots: Left Height: 5-10 Weight: 184

Born: June 26, 1999; The Pas, Manitoba

**Acquired:** Selected in the third round (92nd overall) of the 2018 NHL Entry Draft.

2018-19: Ranked second on team in scoring and T-2nd in goals during the playoffs...Signed a three-year, entry-level contract with Minnesota (3/5)...Led team in assists, points and shots on goal (309), ranked T-1st in PPG (12), second in GWG (8) and third in goals during regular season...Ranked fourth in the WHL in shots on goal, T-9th in GWG, T-13th in

points and T-15th in PPG... Collected 14 points (5-9=14) in a season-high nine-game point streak (12/15-1/12)...Recipient of Silvertips Most Valuable Player Award and named to the 2018-19 Western Conference All-Star First Team...Played in the 2018 CIBC Canada Russia Series...Served as team captain...2017-18: Led team in goals, ranked T-1st in PPG (16) and GWG (6), third in shots on goal (267), T-3rd with a plus-23 rating and fourth in scoring...Ranked T-8th in WHL in PPG and T-20th in goals...Led WHL with a plus-24 rating in the playoffs, ranked second on team in goals and scoring and T-2nd in assists as Everett advanced to the WHL Championship Series...Served as an alternate captain and received Silvertips Most Dedicated Player Award...2016-17: Received Silvertips Booster Club FIERCE Predator Award...2015-16: One of two players to appear in all 72 games with Everett...Named Silvertips Rookie Of The Year.

•				REGUI	LAR SEAS	ON			F	PLAYOFFS		
SEASON	CLUB	LEAGUE	GP	G	Α	PTS	PIM	GP	G	Α	PTS	PIM
2015-16	Everett	WHL	72	11	7	18	24	9	1	0	1	2
2016-17	Everett	WHL	71	14	16	30	37	10	1	1	2	6
2017-18	Everett	WHL	68	38	30	68	47	22	12	14	26	24
2018-19	Everett	WHL	59	36	45	81	60	9	5	5	10	10





# IN THE SYSTEM





## BRANDON **DUHAIME**

### **RIGHT WING**

Shoots: Left Height: 6-1 Weight: 204

Born: May 22, 1997: Parkland, Florida

Acquired: Selected in the fourth round (106th overall) of the 2016 NHL Entry Draft.

Providence...Led team in PIM and faceoff % (.595), ranked third in scoring, fourth in assists and fifth with a plus-15 rating...Named to the Hockey East All-Star Third Team...2017-18: Ranked T-15t on the Friars (T-2nd in Hockey East) in PIM, T-3rd in assists, fourth in scoring and T-4th with a plus-13 rating...Named to the Hockey East All-Tournament Team...2016-17: Led Providence and ranked third amongst Hockey East freshmen in PIM...Ranked third amongst team freshmen in goals and T-3rd in scoring...Tallied two PPG...Scored first collegiate goal vs. Clarkson (10/21/16)...2015-16: Split season between Chicago and Tri-City in the USHL...Began season in Russia playing with the Chicago Steel at international tournament as the Steel won the bronze

2018-19: Signed a two-year, entry-level contract with Minnesota (4/17)...Recorded 15 points (5-10=15) in last 17 games with

in PIM...Ranked third amongst team freshmen in goals and T-3rd in scoring...Tallied two PPG...Scored first collegiate goal vs. Clarkson (10/21/16)...2015-16: Split season between Chicago and Tri-City in the USHL...Began season in Russia playing with the Chicago Steel at international tournament as the Steel won the bronze medal in the Junior Club World Cup...Led Tri-City in PIM, ranked T-3rd in goals and T-4th in scoring...Helped Storm win Clark Cup Championship...2014-15: Played for the Merritt Centennials in the BCHL...2012-14: Played for the Pursuit of Excellence Academy in British Columbia...His father, Trevor, was selected 190th overall by the Washington Capitals in the 1991 NHL Entry Draft.

REGILIAR SEAGON

PLAYIFFS

		.,		KEGUI	LAK SEAS	UN			r	LATUTES	1	
SEASON	CLUB	LEAGUE	GP	G	Α	PTS	PIM	GP	G	Α	PTS	PIM
2015-16	Chicago	USHL	39	10	22	32	97	-	_	-	-	_
	Tri-City	USHL	18	5	5	10	46	11	4	4	8	24
2016-17	Providence	H-East	35	4	8	12	45	_	-	-	_	_
2017-18	Providence	H-East	40	7	19	26	64	_	-	-	-	_
2018-19	Providence	H-East	42	11	23	34	53	_	_	_	_	_



## GABRIEL **DUMONT**

### **CENTER**

Shoots: Right Height: 5-10 Weight: 191

Born: October 6, 1990; Degelis, Quebec

Acquired: Signed as a free agent. July 1, 2019.

2018-19: Ranked T-2nd in AHL in SHG (4) and SHP (7)... Ranked fifth on team in GWG (5), T-5th in shots on goal (118) and seventh in goals...2017-18: Ranked T-1st on Syracuse in SHG (3)... Claimed off waivers by Ottawa from Tampa Bay (11/22/17) and then claimed off waivers by Tampa Bay from Ottawa (2/21/18)...2016-17: Set NHL career bests in games played, goals, assists, points, PIM, hits

(83), faceoffs won (133), faceoffs taken (242) and blocked shots (19)...Skated in 22 playoff games as the Crunch advanced to the Calder Cup Final...2015-16: Ranked second on team in assists, T-2nd in goals, third in scoring and shots on goal (177) and fourth in PIM...2014-15: Served as team captain for Hamilton...Led team in PPG (5) and SHG (2), ranked second in goals, third in scoring and shots on goal (176). T-3rd in PIM and fourth in assists...2013-14: Set AHL career bests in games played, PPG (6) and PIM...Led team in goals and shots on goal (195), ranked T-2nd in PPG and PIM and fourth in scoring...Recipient of the Bulldogs Bill Sturrup Trophy Fan Favourite Award...2012-13: Recorded first career NHL point (assist) vs. OTT (3/13/13)...Tallied first career NHL goal at PIT (4/17/13, Fleury)...Made Stanley Cup Playoff debut in Game 2 of 2013 Eastern Conference Quarterfinal vs. OTT (5/3/13)...Led Hamilton in goals, ranked T-1st in scoring, third in PIM and fifth in shots on goal (125)...2011-12: Made NHL debut vs. TB (4/4/12)...Ranked third on team in shots on goal (128), 2009-10: Made professional hockey debut playing in 11 Calder Cup Playoff games with Hamilton...Led QMJHL First Team All-Star...Won QMJHL's Guy Carbonneau Trophy as the top defensive forward in the league...2008-09: Selected by Montreal in the fifth round (138) to verall) of the 2009 NHL Entry Draft... Ranked fourth on team in shots on goal (230) and PIM, fifth in goals and seventh in scoring...2007-08: Ranked third on team in shots on goal (168) and PIM during rookie season in QMJHL.

				KEGU	TAK PEAP	JN			- t	LAYUFFS		
SEASON	CLUB	LEAGUE	GP	G	A	PTS	PIM	GP	G	A	PTS	PIM
2006-07	Drummondville	QMJHL	8	1	1	2	6	6	0	2	2	0
2007-08	Drummondville	QMJHL	59	11	14	25	103	_	_	_	-	_
2008-09	Drummondville	QMJHL	51	28	21	49	63	19	6	13	19	32
2009-10	Hamilton	AHL	-	_	_	_	-	11	2	0	2	12
	Drummondville	QMJHL	62	51	42	93	127	14	11	10	21	19
2010-11	Hamilton	AHL	64	5	13	18	79	20	6	3	9	6
2011-12	MONTREAL	NHL	3	0	0	0	0	_	-	-	-	_
	Hamilton	AHL	59	13	11	24	55	_	_	_	_	_
2012-13	MONTREAL	NHL	10	1	2	3	13	3	0	0	0	12
	Hamilton	AHL	55	16	15	31	83	_	_	_	-	_
2013-14	MONTREAL	NHL	2	0	0	0	0	-	-	-	-	_
	Hamilton	AHL	74	19	17	36	111	-	-	_	_	_
2014-15	MONTREAL	NHL	3	0	0	0	0	_	-	_	_	_
	Hamilton	AHL	66	20	25	45	88	_	_	_	_	_
2015-16	St. John's	AHL	71	19	30	49	76	_	_	_	_	_
2016-17	TAMPA BAY	NHL	39	2	2	4	29	_	_	_	_	_
	Syracuse	AHL	20	5	5	10	24	22	5	6	11	12
2017-18	TAMPA BAY	NHL	7	0	0	0	4	_	-	_	_	_
	OTTAWA	NHL	23	1	1	2	2	_	-	_	-	_
	Syracuse	AHL	18	5	16	21	15	4	3	2	5	2
2018-19	Syracuse	AHL	59	15	28	43	67	4	0	0	0	4
			1660			-3	Sainte		L			

## STEPAN **Falkovsky**

DEFENSEMAN

Shoots: Left Height: 6-7 Weight: 249

Born: December 18, 1996; Minsk, Belarus

**Acquired:** From Los Angeles Kings in exchange for Pavel Jenys, November 21, 2018.

2018-19: Played in 39 games in the ECHL and five games with lowa (AHL)...2017-18: Ranked fourth on team in scoring amongst rookie defensemen...2016-17: Led ECHL defensemen in goals and PPG (14)...PPG total ranked T-2nd in League... Ranked third amongst team defensemen in scoring and shots on goal (124)...2015-16: Led team with a plus-17 rating and

ranked T-3rd in GWG (3)...Led team defensemen in goals and ranked T-1st in scoring...Tallied two points (1-1=2) in six games for Belarus at the 2016 IIHF World Junior Championship...Selected by Calgary in the seventh round (186th overall) of the 2016 NHL Entry Draft.

				REGU	LAR SEAS	ON			P	LAYOFFS	3	
SEASON	CLUB	LEAGUE	GP	G	Α	PTS	PIM	GP	G	Α	PTS	PIM
2015-16	Ottawa	OHL	58	9	23	32	35	5	1	2	3	4
2016-17	Adirondack	ECHL	54	21	11	32	37	4	0	2	2	0
	Ontario	AHL	44	3	4	7	28	_	_	_	_	_
2018-19	lowa	AHL	5	0	0	0	2	-	-	-	-	-
	Allen	ECHL	12	1	3	4	2	-	-	-	-	_
	Manchester	ECHL	27	4	8	12	32	11	0	3	3	17

## FEDOR **GORDEEV**

DEFENSEMAN

BERTHANDE STREET

Shoots: Left Height: 6-6 Weight: 238

Born: January 27, 1999; Omsk, Russia

**Acquired:** From Toronto in exchange for seventh round selection in the 2020 NHL Entry Draft. May 30, 2019.

2018-19: Ranked T-2nd on team in PIM during playoffs...Guelph won OHL playoff championship and lost to Rouyn-Noranda in semifinals of the Memorial Cup...Ranked T-3rd amongst team defensemen in goals during regular season...2017-18:

Led team in PIM and ranked fourth in shots on goal (168)...Ranked second amongst team defensemen in goals and scoring...2016-17: Ranked fourth amongst team rookies in goals and scoring.


				REGU	LAR SEAS	ON			P	LAYOFFS	;	
SEASON	CLUB	LEAGUE	GP	G	Α	PTS	PIM	GP	G	Α	PTS	PIM
2015-16	Hamilton	OHL	8	0	2	2	2	_	_	_	_	
2016-17	Hamilton	OHL	2	1	0	1	2	-	_	-	-	_
	Flint	OHL	62	3	10	13	43	5	0	1	1	2
2017-18	Flint	OHL	67	8	17	25	106	-	_	_	_	_
2018-19	Flint	OHL	32	3	16	19	49	-	_	_	_	_
	Guelph	OHL	31	4	9	13	30	23	2	1	3	21





# IN THE SYSTEM





## LUKE **JOHNSON**

## **CENTER**

Shoots: Right Height: 5-11 Weight: 177

Born: September 19, 1994; Grand Forks, North Dakota

**Acquired:** Signed as a free agent, July 1, 2019.

2018-19: Made NHL debut in Chicago's season-opener at OTT (10/4)...Tallied first NHL point with an assist at VAN (10/31)...Ranked T-1st on IceHogs in GWG (6), third in goals and T-4th in PPG (4)...Ranked T-10th in AHL in PPG...2017-18: Ranked second on team with a plus-7 rating, fourth in shots on goal (32) and fifth in goals during Calder Cup Play-

offs...Led team in shots on goal (161), ranked T-4th in PPG (4) and sixth in goals and scoring during regular season... 2016-17: Led team rookies in scoring, assists, shots on goal (134) and PIM, and ranked second in goals... 2015-16: Ranked T-1st on team in PPG (5), third in PIM, fourth in shots on goal (101) and T-4th in goals...North Dakota won 2016 NCAA National Championship...Named to the NCAA Midwest Region All-Tournament Team....Won 62-of-101 faceoffs (61.4 %) in seven playoff games...Suffered injury in Frozen Four semifinal win vs. Denver that forced him to miss the national championship game against Quinnipiac, the only game he missed at North Dakota...2014-15: Led team in shots on goal (109), ranked second in PIM and fifth in goals...Named to NCAA West Region All-Tournament Team...North Dakota lost to Boston University in Frozen Four Semifinal...2013-14: Led team freshmen in goal and ranked T-1st in scoring...Ranked second on team in PPG (5)...PPG total ranked T-8th amongst NCAA freshmen...Led NCC rookies in shots on goal (105)... North Dakota lost to the University of Minnesota in Frozen Four Semifinal...2012-13: Selected by Chicago in the fifth round (134th overall) of the 2013 NHL Entry Draft...Led team in PPG (9, T-9th in USHL), ranked third in shots on goal (198), T-3rd in GWG (4) and fourth in goals, assists and points...Played in NHL/USHL Top Prospects Game...2011-12: Ranked T-2nd on team in scoring and assists, third in goals, PPG (5), GWG (4) and shots on goal (156)...Led USHL rookies in shots on goal in goals, assists, scoring, GWG and T-3rd in PPG...Collected four assists in four games to help Team USA win a gold medal at the 2012 World Junior A Challenge...2010-11: Won North Dakota state high school hockey championship with Central High School and received all-state honors as a sophomore.

				REGUI	LAR SEAS	ON			P	LAYOFFS		
SEASON	CLUB	LEAGUE	GP	G	Α	PTS	PIM	GP	G	Α	PTS	PIM
2011-12	Lincoln	USHL	55	20	35	55	52	8	1	1	2	2
2012-13	Lincoln	USHL	57	19	27	46	32	5	0	0	0	0
2013-14	U. of North Dakota	NCHC	42	8	13	21	26	-	-	-	-	-
2014-15	U. of North Dakota	NCHC	42	11	13	24	54	_	-	-	-	-
2015-16	U. of North Dakota	NCHC	43	11	10	21	45	-	-	-	-	_
2016-17	Rockford	AHL	73	8	9	17	31	_	_	_	-	_
2017-18	Rockford	AHL	73	13	17	30	62	13	4	4	8	6
2018-19	CHICAGO	NHL	15	0	1	1	8	_	_	_	-	_
	Rockford	AHL	53	18	13	31	34	_	_	_	_	_



## KAAPO **KAHKONEN**

## GOALTENDER

Catches: Left Height: 6-2 Weight: 215

Born: August 16, 1996; Helsinki, Finland

**Acquired:** Selected in the fourth round (109th overall) of the 2014 NHL Entry Draft.

2018-19: Led AHL in shutouts...Ranked fourth amongst rookie goalies in SV%, fifth in wins and sixth in GAA...Set franchise record for longest shutout streak 222:22 (11/3-11/21/18)...Named CCM/AHL Player of the Week (11/19) and Goaltender of the Month for November to become the first player in team history to receive an AHL monthly award...2017-18: Signed

a two-year, entry-level contract with Minnesota (5/16/18)...Led Finland's Elite League in games played and shutouts, ranked T-2nd in wins, fourth in SV% and fifth in GAA...2016-17: Led team in GAA, SV% and shutouts...Went 8-3-2 record with a 2.38 GAA, a .925 SV% and one shutout in last 13 games of season...2015-16: Won a gold medal with Finland at 2016 IIIFF World Junior Championship going 4-0 with a 2.52 GAA and a .909 SV% in four games... Five of nine goals allowed were PPG...Led rookie goalies in GAA and SV% in Finland's Elite League...2014-15: Led league in games played, second in SV% and fourth in GAA... Served as Finland's third goalie during 2015 IIIFF World Junior Championship... Scored an empty-net goal in an exhibition game with Finland's Under-20 team (4/7/15) and in a 3-0 shutout win vs. KooKoo (3/2/15)... Named Mestis Player of the Month for September...2013-14: Went 2-3-0 with a 3.37 GAA and a .885 SV% in five starts for Finland at the 2014 IIIFF Under-18 World Championship.

				REGUI	LAR SE <i>A</i>	SON				P	LAYOFFS	S	
SEASON	CLUB	LEAGUE	GP	W	L	OT	GAA	SO	GP	W	L	GAA	SO
2013-14	Blues U20	Jr. SM-Liiga	38	_	_	_	2.39	-	10	_	_	2.10	_
2014-15	TUTO Turko	Mestis	47	_	-	-	2.11	-	_	-	_	-	_
2015-16	Blues	SM-Liiga	27	6	15	5	2.69	1	-	-	_	-	_
2016-17	Lukko Rauma	SM-Liiga	34	12	12	10	2.58	2	-	-	_	-	_
2017-18	Lukko Rauma	SM-Liiga	56	20	23	12	2.20	6	2	0	2	2.38	0
2018-19	lowa	AHL	39	17	14	8	2.78	6	_	_			

## MICHAEL **LIAMBAS**

**FORWARD** 

Shoots: Left Height: 5-10 Weight: 199

Born: February 16, 1989; Toronto, Ontario

**Acquired:** Signed as a free agent, July 1, 2018.

2018-19: Led team in PIM...Point total was second-best of his career...Served as alternate captain...2017-18: Ranked second on team in PIM...Appeared in seven NHL games with Anaheim and recorded first career NHL point with an assist vs. WPG (11/24/17)...2016-17: Made NHL debut vs. NJ (13/3/16)...Led AHL in PIM...Set AHL career bests in assists and

points...2015-16: Ranked second in AHL in PIM...2014-15: Ranked second on team in PIM...Set AHL career highs in goals...2013-14: Ranked second in AHL in PIM...2012-13: Played for three teams...Led Orlando and ranked T-12th in ECHL in PIM...Made AHL debut vs. HOU (2/8/13)...2011-12: Led team and ranked 16th in ECHL in PIM...2010-11: Spent first season of professional hockey in ECHL...2006-10: Played four seasons in the OHL with Erie.

				REG	ULAR SEA	SON				P	LAYOFFS	3	
SEASON	CLUB	LEAGUE	GP	G	Α	PTS	PIM	G	P	G	Α	PTS	PIM
2006-07	Erie	OHL	55	4	1	5	169		_	_	_	_	_
2007-08	Erie	OHL	60	0	5	5	169		_	_	_	_	_
2008-09	Erie	OHL	5	1	0	1	2		5	0	0	0	6
	Bloomington	IHL	8	1	0	1	31		_	-	-	-	_
2009-10	Erie	OHL	4	0	2	2	17		_	_	-	-	_
	Bloomington	IHL	17	0	3	3	115		_	_	-	_	_
2010-11	Cincinnati	ECHL	15	1	1	2	72		4	0	2	2	8
	Univ. of British Columbia	CWUAA	25	3	6	9	82		_	_	-	_	_
2011-12	Cincinnati	ECHL	39	0	9	9	160		_	-	-	_	_
2012-13	Milwaukee	AHL	27	1	0	1	74		2	0	1	1	32
	Cincinnati	ECHL	1	0	1	1	20		_	-	-	-	_
	Orlando	ECHL	32	2	7	9	151		_	_	-	-	_
2013-14	Milwaukee	AHL	60	3	5	8	267		2	0	0	0	2
2014-15	Milwaukee	AHL	54	5	3	8	158		_	_	-	_	_
2015-16	Rockford	AHL	44	1	1	2	188		3	0	0	0	16
2016-17	NASHVILLE	NHL	1	0	0	0	0		-	-	-	-	-
	Milwaukee	AHL	72	3	8	11	149		3	0	0	0	2
2017-18	ANAHEIM	NHL	7	0	1	1	21		_	-	-	-	_
	San Diego	AHL	40	4	3	7	104		-	-	-	-	_
2018-19	lowa	AHL	53	4	6	10	137	1	1	1	2	3	12

## IVAN LODNIA

**RIGHT WING** 

man with the said

Shoots: Right Height: 5-11 Weight: 192

Born: August 31, 1999; Los Angeles, California

**Acquired:** Selected in the third round (85th overall) of the 2017 NHL Entry Draft.

2018-19: Led Niagara in playoff scoring and ranked T-2nd with a plus-4 rating...Missed 25 games due to a lower-body injury (12/15-2/21)...2017-18: Appeared in six AHL games with lowa...Led Erie in assists, SHG (3), GWG (3) and shots on goal (216), ranked second in goals and scoring and T-2nd in PPG (5)...Signed a three-year, entry-level contract with

Minnesota (12/11/17)...2016-17: Ranked fifth on team in shots on goal (171), sixth in goals and eighth in scoring...Recorded four PPG and three GWG...
Otters claimed the J. Ross Robertson Cup as the OHL playoff champions...Erie lost to Windsor, 4-3, in the Memorial Cup Championship Game...2015-16:
Led team rookies in goals, assists and scoring...Ranked 11th amongst OHL rookies in scoring and T-12th in goals....Added four PPG and three GWG...
Helped the United States earn a silver medal at the 2016 Under-18 Ivan Hlinka Memorial Cup tallying four points (3-1=4) in five games.

				REGU	LAR SEAS	ON			F	PLAYOFFS	;	
SEASON	CLUB	LEAGUE	GP	G	Α	PTS	PIM	GP	G	Α	PTS	PIM
2015-16	Erie	OHL	62	16	23	39	14	13	0	4	4	2
2016-17	Erie	OHL	66	24	32	56	24	22	2	0	2	8
2017-18	lowa	AHL	6	0	0	0	0	-	-	_	-	_
	Erie	OHL	62	22	37	59	31	-	_	_	-	_
2018-19	Niagara	OHL	41	17	28	45	24	11	4	10	14	6



# IN THE SYSTEM





## **GERALD MAYHEW**

## **CENTER**

Shoots: Left Height: 5-9 Weight: 166

**Born:** December 31, 1992; Wyandotte, Michigan **Acquired:** Signed as a free agent, May 10, 2019.

2018-19: Led team in goals, scoring and shots on goal (32) during Calder Cup Playoffs...Ranked second in AHL in goals during the playoffs...Led lowa in goals, plus/minus rating (plus-15) and shots on goal (205, ninth in the AHL), ranked T-1st in SHG (2), second in points, T-2nd in PPG (9), third in assists and fourth in PIM...Signed two-year, two-way contract with Minnesota (5/10)...2017-18:

Ranked second in goals and scoring amongst team rookies... Goal total ranked T-5th on team... 2016-17: Served as alternate captain...Led WCHA in scoring...Named to WCHA First All-Star Team...Led team in goals, assists, scoring, GWG (4), shots on goal (106) and PIM...Ranked T-1st with a plus-8 rating...2015-16: led WCHA in scoring...Led team in goals, PPG (6), assists, points and shots on goal (151) and ranked second in GWG (3) and PIM...Helped Ferris State win Broadmoor Trophy Championship and advance to NCAA Tournament...Tallied an assist on overtime goal in Ferris State's upset of St. Cloud State (3/26/16) in the NCAA West Regional at Xcel Energy Center...Named to WCHA All-Tournament Team and WCHA Second All-Star Team...2014-15: Led team in goals and shots on goal (100), ranked T-1st in scoring and third in assists...2013-14: Ranked T-1st amongst team freshmen with a plus-10 rating, third in goals and scoring and T-3rd in assists...Helped team win MacNaughton Cup Championship and advance to NCAA Tournament...Tallied GWG in 1-0 win vs. Colgate in NCAA Tournament (3/28/14)...Named to WCHA All-Tournament Team...2012-13: Led team in assists and ranked second in goals and scoring...2010-11: Named Mr. Hockey in Michigan.

				REGU	AR SEAS	ON			P	LAYOFFS		
SEASON	CLUB	LEAGUE	GP	G	Α	PTS	PIM	GP	G	Α	PTS	PIM
2011-12	Cedar Rapids	USHL	58	20	13	33	38	2	1	0	1	2
2012-13	Cedar Rapids	USHL	59	16	28	44	25	_	_	-	-	_
2013-14	Ferris State Univ.	WCHA	36	8	12	20	14	_	_	-	-	_
2014-15	Ferris State Univ.	WCHA	40	11	12	23	32	-	-	-	-	_
2015-16	Ferris State Univ.	WCHA	41	16	25	41	59	-	-	-	-	_
2016-17	Ferris State Univ.	WCHA	33	17	18	35	61	-	-	-	-	_
	lowa	AHL	17	6	1	7	4	-	_	-	-	_
2017-18	lowa	AHL	72	16	16	32	36	_	-	-	-	_
2018-19	lowa	AHL	71	27	33	60	51	11	9	2	11	20



## BRENNAN MENELL

### **DEFENSEMAN**

Shoots: Right Height: 6-0 Weight: 175

Born: May 24, 1997: Woodbury, Minnesota

**Acquired:** Signed as a free agent, September 26, 2017.

2018-19: Ranked second amongst AHL defensemen in assists and T-12th in scoring...Set franchise record for most points in a season by a defenseman...Recorded a franchise record five assists twice (3/3 and 3/15)...Ranked second on team in assists, third with a plus-10 rating and fourth in scoring...2017-18: Ranked second amongst team defensemen in

goals and fourth in scoring...Ranked T-4th amongst AHL rookie defensemen in goals and tenth in scoring...Signed a three-year, entry-level contract with Minnesota (9/26/17)...2016-17: Ranked fourth on team in playoff scoring as Lethbridge advanced to Eastern Conference Final...Ranked fourth amongst WHL defensemen in playoff scoring...Led team in assists and ranked third in scoring...Led WHL defensemen in assists and ranked second in scoring... Assist total ranked T-9th in WHL...Tallied 28 PPA (T-9th in WHL)...2015-16: Led team in assists and ranked fourth in scoring...Ranked T-6th amongst AHL defensemen in assists and 12th in scoring...2014-15: Ranked third amongst team defensemen in assists and scoring...Point total ranked ninth amongst WHL rookie defensemen.

			REGULAR SEASON								PLAYOFFS					
SEASON	CLUB	LEAGUE	GP	G	Α	PTS	PIM	GP	G	Α	PTS	PIM				
2014-15	Vancouver	WHL	57	2	19	21	16	-	-	-	-	-				
2015-16	Vancouver	WHL	69	7	46	53	36	-	_	_	-	_				
2016-17	Lethbridge	WHL	70	12	59	71	29	20	5	12	17	10				
2017-18	Iowa	AHL	72	8	17	25	14	_	_	_	-	_				
2018-19	Iowa	AHL	70	2	42	44	25	11	0	4	4	4				

## **KYLE RAU**

CENTER

Shoots: Left Height: 5-8 Weight: 175

**Born:** October 24, 1992; Eden Prairie, Minnesota **Acquired:** Signed as a free agent, July 1, 2017.

2018-19: Led team in PPG (17) and GWG (4), ranked second in goals and shots on goal (202), third in scoring and fourth in assists...
Ranked T-1st in AHL in PPG...2017-18: Ranked T-1st on lowa in PPG (8), second in goals and shots on goal (167) and T-3rd in scoring...Tallied an assist vs. TB (1/20/18) - brother, Chad, played nine games with Minnesota in 2011-12 - first set of brothers to

play for Minnesota Wild...Made Stanley Cup Playoff debut in Game 5 at WPG (4/20/18)...2016-17: Scored goal at MTL (11/15/16) for first career goal streak...Netted first career NHL goal vs. NYI (11/12/16, Halak)...Tallied first career NHL point with an assist at DET (10/30/16)...2015-16: Made NHL debut vs. WPG (2/20/16)...Ranked second on Portland in goals, shots on goals (146) and sixth in scoring during rookie season...Tallied three PPG and thwo SHG...2014-15: Scored in first two professional games vs. Adirondack (4/4/15) and at Oklahoma City (4/7/15)...Served as team captain for University of Minnesota...Led team in goals, ranked T-2nd in scoring and fourth in assists...Recorded eight PPG and four GWG...Scored a goal and an assist in Minnesota's victory over Michigan in Big-10 Championship Game...2013-14: Served as co-captain...Led team in scoring and assists and T-2nd in goals...Tallied seven PPG and six GWG...Named Second Team All-American...Named to the 2014 Big-10 Second All-Star Team and Big-10 All-Academic Team...Also named to the 2014 NCAA West Second All-American Team and 2014 NCAA Championship All-Tournament Team as Gophers advanced to national championship game...2012-13: Ranked second on the team in scoring and assists and third in goals...Ranked T-1st in nation with seven GWG...Tallied six PPG...Named to WCHA All-Rookie Team...2011-12: Led team with nine PPG and six GWG, ranked second in scoring and plusminus rating (plus-23) and third in goals and assists...Named to WCHA All-Rookie Team....1allied five points (3-2-5) in six games for the United States at 2012 IHF World Unior Championship...2011-11: Helped Eden Prairie win Minnesota State High School Hockey Championship at Xcel Energy Center scoring game-winning goal against Duluth East in triple overtime...Named Mr. Hockey Award winner...Selected by Florida in the third round (91st overall) of the 2011 NHL Entry Draft at Xcel Energy Center.

				REGU	LAR SEAS		PLAYOFFS					
SEASON	CLUB	LEAGUE GP G A PTS						GP	G	Α	PTS	PIM
2011-12	University of Minnesota	WCHA	40	18	25	43	29	-	-	-	-	_
2012-13	University of Minnesota	WCHA	40	15	25	40	22	_	_	_	-	_
2013-14	University of Minnesota	Big-10	41	14	26	40	16	_	-	-	-	_
2014-15	University of Minnesota	Big-10	39	20	21	41	18	_	-	-	-	_
	San Antonio	AHL	7	2	1	3	0	1	0	0	0	2
2015-16	FLORIDA	NHL	9	0	0	0	2	_	-	_	-	-
	Portland	AHL	63	17	14	31	24	5	1	1	2	2
2016-17	FLORIDA	NHL	24	2	1	3	4	_	_	_	-	_
	Springfield	AHL	48	10	14	24	32	-	_	_	-	_
2017-18	MINNESOTA	NHL	3	0	1	1	0	1	0	0	0	0
	lowa	AHL	69	23	27	50	16	_	-	-	-	_
2018-19	MINNESOTA	NHL	6	0	1	1	0	_	_	_	_	
	lowa	AHL	69	26	27	53	24	11	4	2	6	4

## MAT ROBSON

GOALTENDER

MANUAL PROPERTY.

Catches: Left Height: 6-3 Weight: 180

Born: March 26, 1996; Mississauga, Ontario

Acquired: Signed as a free agent, March 18, 2019.

2018-19: Signed a two-year, entry-level contract with Minnesota (3/19/19)... Allowed two goals or less in 15 of his 31 starts and led the Big Ten Conference in saves, ranked T-2nd in games played and third in wins and SV%...Finalist for the Big Ten Goaltender of the Year...Earned Minnesota's Tom Mohr Playoff Most Valuable Player Award...Named to the Academic

All-Big Ten Team... Set school record with a career. 924 SV%... Career GAA of 2.57 ranked seventh in school history... 2017-18: Ranked T-4th in the NCAA in SV% and T-14th in GAA... Named to the Academic All-Big Ten Team... 2016-17: Led the BCHL in wins, shutouts and minutes played and ranked second in GAA and SV%...Helped Penticton win the 2017 Fred Page Cup... Named a 2017 BCHL First Team All-Star... 2014-15: Won OJHL Championship with Toronto Patriots and named OJHL Playoff MVP.

			PLAYOFFS										
SEASON	CLUB	LEAGUE	GP	W	L	OT	GAA	SO	GP	W	L	GAA	SO
2014-15	Toronto	OJHL	35	21	12	0	2.50	2	22	-	-	1.77	_
2016-17	Penticton	BCHL	49	35	13	0	1.94	6	21	12	9	2.21	1
2017-18	U. of Minnesota	Big-10	14	7	5	1	2.11	2	_	-	_	-	_
2018-19	U. of Minnesota	Big-10	31	14	12	4	2.78	0	_	_	-	_	_
2010-19	U. OI WIIIIIESULA	DIG-10	- 31	14	12	4	2.70	- 0					





# IN THE SYSTEM





## MASON **SHAW**

CENTER

Shoots: Left Height: 5-9 Weight: 178

Born: November 3, 1998: Lloydminster, Alberta

Acquired: Selected in the fourth round (97th overall) of the 2017 NHL Entry Draft.

2018-19: Led lowa rookies in scoring and ranked second in shots on goal (124)...Point total ranked seventh on team... 2017-18: Suffered a knee injury at Traverse City Prospect Tournament with the Wild and did not appear in a game with Medicine Hat...Was named team captain of the Tigers...Appeared in one game with lowa vs. Rockford (4/10/18)...Signed

a three-year, entry-level contract with the Wild (4/27/18)...2016-17: Led team in assists and ranked second in PIM during the playoffs...Ranked second on team in scoring and assists during the regular season...Ranked fifth in the WHL in assists and T-7th in scoring...Tallied three SHG...2015-16: Represented Canada at the 2016 IIHF Under-18 World Championship, netting seven points (1-6=7) in seven contests... Ranked third on the team in shots on goal (22) and assists during the playoffs...Ranked second on team in assists and scoring and fifth in goals during the regular season.

				REGU	LAR SEAS	PLAYOFFS						
SEASON	CLUB	LEAGUE	GP	G	Α	PTS	PIM	GP	G	Α	PTS	PIM
2014-15	Medicine Hat	WHL	23	3	6	9	13	_	_	_	_	_
2015-16	Medicine Hat	WHL	67	17	43	60	72	-	_	-	-	_
2016-17	Medicine Hat	WHL	71	27	67	94	57	11	0	12	12	16
2017-18	lowa	AHL	1	0	0	0	0	-	_	-	-	_
2018-19	Iowa	AHL	76	8	25	33	43	3	1	0	1	2



## DMITRY **SOKOLOV**

### RIGHT WING

Shoots: Left Height: 6-0 Weight: 222

Born: April 14, 1998; Omsk, Russia

**Acquired:** Selected in the seventh round (196th overall) of the 2016 NHL Entry Draft.

2018-19: Led lowa rookies in goals, GWG (3), PPG (6) and ranked second in scoring...Ranked T-3rd on team in goals and T-4th in PPG...Ranked T-8th amongst AHL rookies in PPG...2017-18: Signed three-year, entry-level contract with Minnesota (5/2/18)...Led Barrie in goals, PPG (5) and shots on goal (46) and ranked second in playoff scoring...Named OHL Player of

the Month (3/22)...Finished regular season on a 17-game point streak (19-17=36, 2/10-3/17/18)...Registered a point in 30 of last 32 games...Led OHL in PPG (18), ranked T-1st in goals, T-2nd in GWG (9), fifth in scoring and ninth in shots on goal (268)... Named OHL Player of the Week (3/12/18)... Represented Russia at the 2018 IHF World Junior Championship...Collected three points (1-2=3) in five games and led team in shots on goal (18)...Acquired by Barrie from Sudbury (1/10/18)... Named to the CIBC Canada Russia Series (10/31) and collected two points (1-1=2) in two games... 2016-17: Made professional debut vs. Chicago (4/13/17) and scored first career AHL goal at Rockford (4/15/17) after signing ATO with lowa (4/6/17)...Led Sudbury in scoring, goals, PPG (2) and shots on goal (40) in the playoffs...Led the Wolves in goals, PPG (16), GWG (7), points and shots on goal (268) during the regular season... Ranked T-1st in the OHL in PPG, second in goals and T-8th in GWG...2015-16: Led OHL rookies in goals, PPG (10, T-18th in OHL) and shots on goals (231, 20th in OHL) and ranked T-4th in scoring...Led Sudbury in goals, PPG and shots and ranked second in scoring...2014-15: Posted five points (3-2=5) in five games for Russia at the 2015 IIHF Under-18 World Championship...Also played for Russia at the 2015 Five Nations Tournament, the 2015 European Youth Olympic Winter Festival and 2014 World Under-17 Hockey Challenge...Won gold medal at Olympic Winter Festival and the Under-17 Hockey Challenge. DECILIAD OF ACOM

				REGU	TAK 2F42	UN		PLAYUFF5					
SEASON	CLUB	LEAGUE	GP	G	Α	PTS	PIM	GP	G	Α	PTS	PIM	
2015-16	Sudbury	OHL	68	30	22	52	13	-	-	-	-	_	
2016-17	Sudbury	OHL	64	48	24	72	8	6	6	3	9	0	
	lowa	AHL	2	1	0	1	0	-	-	-	-	_	
2017-18	Sudbury	OHL	35	20	18	38	8	-	-	-	_	_	
	Barrie	OHL	29	30	28	58	10	12	8	7	15	0	
2018-19	lowa	AHL	60	16	14	30	2	1	0	0	0	0	

## CARSON **SOUC**

**DEFENSEMAN** 

Shoots: Left Height: 6-5 Weight: 210

Born: July 27, 1994; Viking, Alberta

Acquired: Selected in the fifth round (137th overall) of the 2013 NHL Entry Draft.

2018-19: Ranked third on the team in PIM and fifth with a plus-6 rating...Ranked second amongst team defensemen in shots on goal (90) and fourth in scoring ... 2017-18: Led lowa with a plus-12 rating and ranked fifth in PIM... Ranked T-6th amongst rookie AHL defensemen in plus/minus rating...Registered three shots and two hits in 15:26 in TOI in NHL debut

vs. EDM (4/2/18)...Made Stanley Cup Playoff debut in Game 1 at WPG (4/11/18) and appeared in first four games of series...2016-17: Made AHL debut vs. Chicago (4/13/17)...Signed a two-year, entry-level contract with Minnesota (4/10/17)...Returned to action in the NCAA Frozen Four after missing seven games due to a lower-body injury...The University of Minnesota-Duluth lost to Denver, 3-2, in the championship game (4/8/17)...Ranked second amongst team defensemen in shots on goal (77) and third on team in PIM...Served as assistant captain...Named to NCHC All-Academic Team...2015-16: Led team in PIM and ranked fourth in blocked shots (39)...2014-15: Ranked second amongst team defensemen in goals and third in scoring...Ranked third on team with 44 blocked shots and a plus-13 rating...Named to NCHC All-Academic Team...2013-14: Ranked second on team in PIM, T-3rd with a plus-7 rating and fourth in blocked shots (30) during freshman season at Minnesota Duluth...Point total ranked fourth amongst team defensemen...PIM total led NCHC rookies...2011-13: Played two seasons with Spruce Grove in the Alberta Junior Hockey League.

		REGULAR SEASON							PLAYOFFS  GP G A PTS PIM				
SEASON	CLUB	LEAGUE GP G A PTS PIM							G	Α	PTS	PIM	
2011-12	Spruce Grove	AJHL	7	0	0	0	4	-	-	-	-	_	
2012-13	Spruce Grove	AJHL	35	5	10	15	71	16	1	1	2	30	
2013-14	U of Minnesota Duluth	NCHC	34	0	6	6	60	-	_	_	-	_	
2014-15	U of Minnesota Duluth	NCHC	40	6	8	14	40	-	_	-	_	_	
2015-16	U. of Minnesota Duluth	NCHC	38	3	9	12	61	-	-	_	-	_	
2016-17	U. of Minnesota Duluth	NCHC	35	3	12	15	55	-	-	_	-	_	
	lowa	AHL	3	0	0	0	2	-	-	_	-	_	
2017-18	MINNESOTA	NHL	3	0	0	0	2	4	0	0	0	0	
	lowa	AHL	67	1	14	15	55	-	-	-	-	_	
2018-19	lowa	AHL	66	5	15	20	71	11	0	2	2	6	

## NICO **STURM**

BERTHANDE STREET

CENTER

Shoots: Left Height: 6-3 Weight: 206

Born: May 3, 1995; Augsburg, Germany

**Acquired:** Signed as a free agent, April 1, 2019.

2018-19: Signed a one-year, entry-level contract with Minnesota (4/1/19)...Registered three shots in 13:20 of TOI in NHL debut vs. BOS (4/4)...Led Clarkson University with a plus-23 rating, ranked T-2nd in goals, third in shots on goal (94) and tallied 12 multi-point games...Won 392-of-677 faceoffs (57.9%) and served as team co-captain...Ranked T-4th in

assists, T-8th in scoring and T-11th in points per game (1.15) in the NCAA...First-Team CCM/AHCA All-American...Named the ECAC Hockey Best Defensive Forward for the second consecutive season, a Top Ten Hobey Baker Award Finalist, a finalist for the ECAC Hockey Player of the Year Award, to the 2019 ECAC Hockey All-Tournament Team and an ECAC First-Team All-League selection... 2017-18: Ranked second on team in scoring, T-2nd in plus/minus rating (plus-19) and third in goals...Named the ECAC Hockey Best Defensive Forward, to the ECAC Third All-Star Team and the ECAC Hockey All-Academic Team...2016-17: Ranked second amongst team freshmen in goals and T-2nd in scoring...Led the NCAA with a 61.7% faceoff percentage (443-of-718)...Named to the ECAC All-Rookie Team and to the ECAC Hockey All-Academic Team... Named conference Rookie of the Week (11/14/16)... 2015-16: Helped Tri-City win Clark Cup Championship...2014-15: Led team in goals and scoring during the playoffs as Austin advanced to the Robertson Cup Final...Ranked third on team in scoring during the regular season... Played for Germany at the 2015 IIHF World Junior Championship.

			REGULAR SEASON						PLAYOFFS  GP G A PTS PIN						
SEASON	CLUB	LEAGUE								Α	PTS	PIM			
2014-15	Austin	NAHL	53	11	30	41	28	-	-	-	-	_			
2015-16	Tri-City	USHL	57	14	25	39	47	5	3	3	6	0			
2016-17	Clarkson Univ.	ECAC	39	8	13	21	37	_	_	_	_	_			
2017-18	Clarkson Univ.	ECAC	40	14	23	37	14	-	-	_	_	_			
2018-19	MINNESOTA	NHL	2	0	0	0	0	_	_	_	_	_			
	Clarkson Univ.	ECAC	39	14	31	45	29	_	_	-	_	_			



# **FUTURE WILD**





## **HUNTER WARNER**

## DEFENSEMAN

Shoots: Right Height: 6-4 Weight: 229

Born: September 21, 1995: Cambridge, Minnesota

Acquired: Signed as a free agent. September 23, 2014.

2018-19: Ranked T-1st amongst team defensemen in scoring and second with a plus-5 rating (T-3rd on team) during the Calder Cup Playoffs...Ranked second on the team in PIM and fourth with a plus-7 rating during regular season...Appeared in a career best 73 games...2017-18: Underwent shoulder surgery (3/15/18) and missed remainder of season...2016-17:

Ranked T-4th in games played amongst team rookies and second amongst team defensemen...Tallied first professional goal at Charlotte (11/26/16)... 2015-16: Ranked T-2nd on team in PIM... Ranked T-2nd amongst team defensemen in assists and third in scoring...2014-15: Skated in 24 games with Prince Albert before suffering a season-ending shoulder injury in November...Signed a three-year, entry-level contract with Minnesota (9/23/14)...2013-14: Ranked 11th in USHL in PIM...2011-13: Played two seasons at Eden Prairie High School.

				REGU	AR SEAS	ON		PLAYOFFS				
SEASON	CLUB	LEAGUE	GP	G	Α	PTS	PIM	GP	G	Α	PTS	PIM
2012-13	Waterloo	USHL	6	0	1	1	7	_	_	-	_	_
2013-14	Fargo	USHL	43	2	10	12	125	_	-	-	-	_
	Waterloo	USHL	7	0	0	0	2	-	_	-	-	_
2014-15	Prince Albert	WHL	24	0	3	3	25	-	-	-	-	_
2015-16	Prince Albert	WHL	72	3	18	21	78	4	0	0	0	11
	lowa	AHL	3	0	1	1	2	-	-	-	-	
2016-17	lowa	AHL	52	2	5	7	57	-	-	-	-	_
2017-18	lowa	AHL	37	0	3	3	25	_	-	-	-	_
2018-19	lowa	AHL	73	1	6	7	97	11	1	3	4	2



Position: Left Wing Shoots: Right Height: 6-1 Weight: 174

Born: May 10, 2001; Saskatoon, Saskatchewan

**Acquired:** Selected in the third round (75th overall) of the 2019 NHL Entry Draft.

2018-19: Led Spokane in goals and plus/minus rating (+19), ranked fourth in scoring and T-5th in PPG (8)...Ranked second amongst WHL T-4th in scorin the SMHL First

rookies in goals, PPG and points and T-2nd in assists and shots on goal (177)Led team in goals and ranked lag during playoffs2017-18: Led Saskatchewan Midget Hockey League (SMHL) in goals and scoringNamed to All-Star Team and League's Top ForwardWon SJHL championship with Nipawin Hawks.											
			LAYOFFS								
CLUB	LEAGUE	GP	G	Α	PTS	PIM	GP	G	Α	PTS	PIM
Spokane	WHL	1	0	0	0	0	_	_	_	_	_
Nipawin	SJHL	1	1	1	2	0	3	2	0	2	0
0 1	14/111		20	20		1.0	1.5	_	-	10	

		KEGUERK SEASON						ILMIUITO					
SEASON	CLUB	LEAGUE	GP	G	Α	PTS	PIM	GP	G	Α	PTS	PIM	
2017-18	Spokane	WHL	1	0	0	0	0	_	_	_	_	_	
	Nipawin	SJHL	1	1	1	2	0	3	2	0	2	0	
2018-19	Spokane	WHL	68	32	30	62	16	15	8	4	12	2	

## MATTHEW BOLD'

Height: 6-2 Weight: 195 Position: Center Shoots: Left

Born: April 5, 2001; Milford, Massachusetts

**Acquired:** Selected in the first round (12th overall) of the 2019 NHL Entry Draft.

2018-19: Ranked third on team in scoring with 12 points (3-9=12) in seven contests as the United States earned a bronze medal at the 2019 IIHF Under-18 World Championship...Led United States National Under-18 Team in SHG (4), ranked second in PPG (10), third in goals and fourth in assists and scoring...Ranked second on Team USA in goals and scoring, T-2nd in GWG (2) and assists and third in PPG (4) and shots on goal (97) in 28 games in the USHL...Notched a 10-game point streak

(5-12=17, 12/1/18-2/27/19) and collected 14 multi-point games...Named Player of the Game at the 2018 USA Hockey All-American Prospects Game at Xcel Energy Center after tallying three points (2-1=3) for Team Langenbrunner... 2017-18: Led United States National Under-17 Team in scoring and assists and ranked second in goals...Helped United States win gold medal at the 2017 World Under-17 Hockey Challenge...Ranked third in tournament scoring with nine points (3-6=9) in six games.

			REGULAR SEASON PLAYOFFS									
SEASON	CLUB	LEAGUE	GP	G	Α	PTS	PIM	GP	G	Α	PTS	PIM
2017-18	U.S. National U-17	USHL	34	12	23	35	14	8	4	4	8	8
2018-19	U.S. National U-18	USHL	28	17	26	43	16	_	_	-	_	_

## SHAWN **BOUDRIAS**

Weight: 219

Shoots: Right Position: Right Wing Height: 6-5

Born: September 14, 1999: Terrebonne, Quebec

Acquired: Selected in the sixth round (179th overall) of the 2018 NHL Entry Draft.

2018-19: Ranked T-3rd on team in playoff scoring...Ranked third on team in PPG (6), T-4th in goals, fifth in shots on goal (178 and seventh in scoring during regular season...Registered a career-high four assists at Rouyn-Noranda (2/22)...Traded to Cap Breton from Gatineau (12/20)...Registered a career-best, four-game goal streak (5-5=10, 10/21-10/28)...Collected 12 point (5-7=12) in a career-high, eight-game point streak (9/21-10/10)... Served as an alternate captain for Gatineau... 2017-18: Lec team in goals, assists, points, PPG (12) and shots on goal (195)...Ranked T-8th in the QMJHL in PPG...2016-17: Ranked fifth on team in goals and sixth in scoring...His father, Jason, was selected 183rd overall by the Florida Panthers in the 1994 NHL Entry Draft.

5	
	25
8) oe	
эе	
ts ed	1000 100
ed	

				REGUI	AR SEAS	ON			P	LAYOFFS		
SEASON	CLUB	LEAGUE	GP	G	Α	PTS	PIM	GP	G	Α	PTS	PIM
2015-16	Charlottetown	QMJHL	53	4	4	8	10	9	0	1	1	4
2016-17	Charlottetown	QMJHL	26	5	7	12	8	-	-	-	-	_
	Gatineau	QMJHL	32	12	9	21	4	7	3	1	4	9
2017-18	Gatineau	QMJHL	60	28	32	60	51	1	0	0	0	0
2018-19	Gatineau	QMJHL	30	15	15	30	17	-	-	-	-	_
	Cape Breton	QMJHL	26	4	12	16	10	11	3	4	7	0

AND THE PROPERTY OF THE PARTY O



# **FUTURE WILD**

# **FUTURE WILD**





## VLADISLAV **FIRSTOV**

Position: Left Wing Shoots: Left Height: 6-1 Weight: 181

Born: June 19, 2001; Yaroslavl, Russia

Acquired: Selected in the second round (42nd overall) of the 2019 NHL Entry Draft.

2018-19: Ranked T-2nd on the team in GWG (6) and assists and third in goals and scoring...Ranked T-15th in scoring in the USHL...Named to the USHL 2018-19 All-Rookie Team...Played in USHL/NHL Top Prospects Game (12/18/18)...2017-18: Ranked T-2nd on team in assists, third in scoring and fourth in goals.

				REGU	LAR SEAS	ON			P	LAYOFFS		
SEASON	CLUB	LEAGUE	GP	G	Α	PTS	PIM	GP	G	Α	PTS	PIM
2018-19	Waterloo	USHL	62	26	32	58	24	4	0	2	2	2



## DAMIEN **GIROUX**

Position: Forward Shoots: Left Height: 5-10 Weight: 179

Born: March 3, 2000; Sudbury, Ontario

Acquired: Selected in the fifth round (155th overall) of the 2018 NHL Entry Draft.

2018-19: Ranked second on team in goals and fourth in scoring in the playoffs...Ranked fourth on the team in goals, T-4th in GWG (4) and eighth in scoring during the regular season...Registered eight points (4-4=8) in a season-high five game, point streak (277-2716)...Named CHL Player of the Week (10/16)...Served as team captain of the Spirit...2017-18: Ranked T-3rd on team in assists and PPG (5). fourth in goals and fifth in scoring...2016-17: Led team rookies in goals. assists and scoring.

				REGU	LAR SEAS	ON			P	LAYOFFS	;	
SEASON	CLUB	LEAGUE	GP	G	Α	PTS	PIM	GP	G	Α	PTS	PIM
2016-17	Saginaw	OHL	53	8	17	25	21	_	_	-	_	_
2017-18	Saginaw	OHL	68	19	24	43	18	4	0	1	1	4
2018-19	Saginaw	OHL	67	30	21	51	22	17	9	4	13	10



## MATVFY GUSKOV

Position: Center Shoots: Left Height: 6-2 Weight: 183

Born: January 30, 2001: Nizhnekamsk, Russia

Acquired: Selected in the fifth round (149th overall) of the 2019 NHL Entry Draft.

2018-19: Ranked second amongst team rookies in goals and scoring...Ranked T-7th amongst OHL rookies in GWG (2), T-11th in goals and 12th in scoring...2017-18: Represented Russia at the 2018 World Junior A Challenge, the 2017 World Under-17 Hockey Challenge and the 2017 Ivan Hlinka Memorial Tournament.

				REGU		ON			P	LAYOFFS		
SEASON	CLUB	LEAGUE	GP	G	Α	PTS	PIM	GP	G	Α	PTS	PIM
2018-19	London	OHL	59	12	18	30	24	11	2	2	4	0



## SAM HENTGES

Position: ForwardShoots: RightHeight: 6-0Weight: 175

Born: July 26, 1999; Fridley, Minnesota

**Acquired:** Selected in the seventh round (210th overall) of the 2018 NHL Entry Draft.

2018-19: Led team freshman and ranked fifth on team in goals...Tallied eight points (5-3=8) in final 12 games of season... Named NCHC's Rookie of the Week (10/29)...Registered his first career hat trick at Boston College (10/25)...One of five NCAA freshmen to record a hat trick...2017-18: Played for Team USA at the 2017 World Junior A Challenge...Missed final 26 games of regular season and playoffs due to a shoulder injury...2014-17: Played three seasons at Totino-Grace High School and served as captain senior season...His father, Mark, played two seasons of professional hockey for the Nova Scotia Voyageurs in the American Hockey League (1981-83).

				KEGU	TAK 2EA2	UN			r	LATUFF	•	
SEASON	CLUB	LEAGUE	GP	G	Α	PTS	PIM	GP	G	Α	PTS	PIM
2017-18	Des Moines	USHL	16	4	8	12	25	-	-	-	-	_
	Tri-City	USHL	7	4	2	6	8	-	-	-	-	_
2018-19	St. Cloud State Univ.	NCHC	37	10	10	20	24	_	-	_	_	_
2010-19	St. Gloud State Olliv.	NUTU	3/	10	10	20	24	-				

## FILIP JOHANSSON

Position: Defenseman Shoots: Right Height: 6-1 Weight: 176

Born: March 23, 2000; Vasteras, Sweden

**Acquired:** Selected in the first round (24th overall) of the 2018 NHL Entry Draft.

2018-19: Ranked second amongst team defensemen in games played...2017-18: Helped Sweden claim bronze medals at the 2018 IHF Under-18 World Championship, totaling two points (1-1=2) and two PIM in seven games, and the 2018 Ivan Hlinka Memorial Tournament, posting four points (1-3=4) and four PIM in five games...2016-17: Captured gold medal with Team Sweden at 2016 World Under-17 Hockev Challenge.



			REGULAR SEASON EAGUE GP G A PTS PIM							LAYOFFS	;	
SEASON	CLUB	LEAGUE	GP	G	Α	PTS	PIM	GP	G	Α	PTS	PIM
2017-18	Leksands IF	Swe-1	23	1	0	1	4	_	_	_	_	_
2018-19	Leksands IF	Swe-1	47	1	3	4	28				_	_

## SIMON JOHANSSON

Position: Defenseman Shoots: Right Height: 6-2 Weight: 185

Born: June 14, 1999; Stockholm, Sweden

Acquired: Selected in the fifth round (148th overall) of the 2018 NHL Entry Draft.

2018-19: Ranked T-1st amongst team defensemen in goals and third in scoring...2017-18: Ranked second in scoring and third in goals and assists for Djurgardens junior team...Made debut in Sweden's Elite League and tallied one goal in eight games...Recorded six points (5-1=6) and four PIM in four games with Sweden's Under-20 team at the 2018 Five Nations Tournament...2016-17: Led team defensemen in assists, ranked T-1st in scoring and second in goals...His cousin, Alexander Wennberg, was drafted 14th overall by the Columbus Blue Jackets in the 2013 NHL Entry Draft.



				REGUL	AR SEAS	ON		1	P	LAYOFFS	;	
SEASON	CLUB	LEAGUE	GP	G	Α	PTS	PIM	GP	G	Α	PTS	PIM
2017-18	Djurgardens IF	SweHL	8	1	0	1	0	_	_	_	_	_
2018-19	Altuma IS	Swe-1	43	3	8	11	28	_	_	_	_	_

## HUNTER **JONES**

The state of the s

Position: Goaltender Catches: Left Height: 6-4 Weight: 201

Born: September 21, 2000; Brantford, Ontario

**Acquired:** Selected in the second round (59th overall) of the 2019 NHL Entry Draft.

2018-19: Ranked T-2nd in the OHL in games played, T-6th in shutouts and T-9th in wins...2017-18: Ranked eighth amongst OHL rookie goalies in games played...2016-17: Named the OHA Top Goaltender Prospect and to the OJHL Top Prospect Team... Named to Team Canada East for 2016 World Junior A Hockey Challenge...Won a silver medal with Team Canada at 2016 World Under-17 Hockey Championship.



				REGU	LAR SEA	SON				P	LAYOFFS	S	
SEASON	CLUB	LEAGUE	GP	W	L	OT	GAA	SO	GP	W	L	GAA	SO
2016-17	Stouffville	OJHL	16	7	7	0	2.74	1	-	_	_	_	_
2017-18	Peterborough	OHL	15	3	9	0	5.14	0	_	-	-	-	_
2018-19	Peterborough	OHL	57	28	24	2	3.31	3	5	1	4	4.66	0



# **FUTURE WILD**

# **FUTURE WILD**





## KIRILL KAPRIZOV

Height: 5-9 Position: Left Wing Shoots: Left Weight: 185

Born: April 26, 1997; Novokuznetsk, Russia

Acquired: Selected in the fifth round (135th overall) of the 2015 NHL Entry Draft.

2018-19: Tallied two goals in nine games as Russia won bronze medal at 2019 IIHF World Championship...Ranked T-2nd on team in playoff scoring to help CSKA win Gagarin Cup Championship...Led KHL in goals and GWG (11) during regular season... Ranked second on team in PPG, scoring and shots on goal (161) and third in plus/minus rating...Named KHL Best Forward of the week (2/18)...Played in KHL All-Star Game...Registered three points (1-2=3) in three games to help Russia win the Kariala Cup...2017-18: Represented the Olympic Athletes from Russia (OAR) at the 2018 Winter Olympics registering nine points (5-

4=9) in six games...Recorded four points (1-3=4), including GWG (PPG) in the gold medal game as OAR defeated Germany 4-3 in overtime (2/25)...Netted a hat trick in OAR's 8-2 win vs. Slovenia (2/16)... Ranked T-1st in tournament in goals, T-2nd in scoring, T-3rd with a plus-7 rating and T-4th in shots on goal...Led team in assists, ranked T-1st in scoring and PPG (5), T-2nd in GWG (6) and fourth in goals...Played in KHL All-Star Game...2016-17: Led team in goals and even strength goals (15, T-9th in KHL), ranked second in scoring, third with a plus-nine rating and PIM. T-3rd in PPG (5) and fourth in shots on goal (133)...Set a record for most points in a season by an under-20 player in the KHL...Played in KHL All-Star Game...Registered 12 points (9-3=12) in seven games as Russia defeated Sweden in the bronze medal game of the 2017 IIHF World Junior Championship... Served as team captain and led the tournament in goals, PPG (5), ranked T-1st in scoring, second in shots on goal (33) and T-4th with a plus-7 rating...Named the best forward in the tournament...Goal total was the most ever by a Russian player at the World Junior Championship...2015-16: Led team in GWG (4), and ranked T-1st in scoring, third in goals and fourth in assists... Played in KHL All-Star Game... Farned silver medal at 2016 IHF World Junior Championship tallying three points (1-2=3) in seven games...2014-15: Scored seven points (5-2=7) in four contests at the 2015 IIHF Under-18 World Junior Championship...Represented Russia at the 2014 World Junior A Challenge and the 2014 Ivan Hlinka Memorial Tournament.

				REGU	LAR SEAS	ON			F	PLAYOFFS	;	
SEASON	CLUB	LEAGUE	GP	G	Α	PTS	PIM	GP	G	Α	PTS	PIM
2014-15	Novokuznetsk	KHL	31	4	4	8	6	_	-	_	_	_
2015-16	Novokuznetsk	KHL	53	11	16	27	10	-	-	-	-	_
2016-17	Ufa Salavat	KHL	49	20	22	42	66	5	3	0	3	0
	CSKA Moscow	KHL	4	1	3	4	0	-	_	_	_	_
2017-18	CSKA Moscow	KHL	46	15	25	40	14	19	2	8	10	7
2018-19	CSKA Moscow	KHL	57	30	21	51	16	19	4	10	14	13



## AI FXANDFR **KHOVANO**V

Position: Forward Shoots: Left Height: 5-11 Weight: 206 Born: April 12, 2000: Saratov, Russia

Acquired: Selected in the third round (86th overall) of the 2018 NHL Entry Draft.

2018-19: Ranked third on team in playoff scoring...Signed a three-year, entry-level contract with Minnesota (3/19)...Ranked first on the Wildcats during the regular season in PIM (sixth in QMJHL), second in GWG (7), third in PPG (7), assists, points and shots on goal (175) and fourth in goals...Tallied a career-high five points (3-2=5) at Shawinigan (11/29)...2017-18: Ranked T-3rd on team in goals and T-5th in playoff scoring...Ranked second amongst team rookies in goals, assists and scoring during

regular season...Did not play in first game until Dec. 28 due to illness...Represented Russia at the 2018 Five Nations Under-18 Tournament and registered two assists in four games...2016-17: Posted seven points (5-2=7) in five games to help Russia claim a bronze medal at the 2016 World Under-17 Hockey

				REGU	<u>Lar seas</u>	ON			P	PLAYOFFS	5	
SEASON	CLUB	LEAGUE	GP	G	Α	PTS	PIM	GP	G	Α	PTS	PIM
2017-18	Moncton	QMJHL	29	9	19	28	36	12	3	4	7	14
2018-19	Moncton	QMJHL	64	25	49	74	94	10	4	6	10	23



## FILIP LINDBERG

Position: Goaltender Catches: Left Height: 6-1 Weight: 195 Born: January 31, 1999; Espoo, Finland

Acquired: Selected in the seventh round (197th overall) of the 2019 NHL Entry Draft.

2018-19: Ranked second in the NCAA in GAA. T-2nd in SV% and T-10th in shutouts...Amongst NCAA freshmen ranked T-1st in shutouts and T-5th in wins...Named National Goaltender of the Month for April after backstopping the Minutemen to their first NCAA Frozen Four appearance...Massachusetts lost, 3-0, to the University of Minnesota Duluth in the NCAA championship game...Stopped all 18 shots faced in Finland's 5-0 win vs. Kazakhstan (12/27) in his only appearance at the 2019 IIHF World Junior Championship...Finland won gold medal...2017-18: Named the Scholastic Player of the Year in Finland's Junior A League and to the Second All-Star Team.

				REGU	LAR SEA	SON				P	LAYOFFS	3	
SEASON	CLUB	LEAGUE	GP	W	L	OT	GAA	SO	GP	W	L	GAA	SO
2018-19	UMassAmherst	H-East	17	11	4	0	1.60	4	-	-	-	-	_

## **JACK McBAIN**

Position: Forward Shoots: Left Height: 6-4 Weight: 206

Born: January 6, 2000; Toronto, Ontario

Acquired: Selected in the third round (63rd overall) of the 2018 NHL Entry Draft.

2018-19: Led the team in PIM and ranked second amongst freshmen in goals...Netted first career GWG vs. Harvard (2/4). Recorded a career-high three points (1-2=3) at UConn (2/1)...2017-18: Ranked T-1st on team in assists, second in goals and scoring and third in PIM...Received the OJHL Top Prospect Award and was named to the OJHL All-Prospect First Team.. Captured a gold medal at the 2017 Ivan Hlinka Memorial Tournament...Tied for the tournament lead with six points (2-4=6)

in four games as an alternate captain for Canada East at the 2017 World Junior A Challenge...Represented Canada at the 2018 IIHF Under-18 World Championship and collected three points (1-2=3) in five games...2016-17: Ranked T-1st on team in assists and fourth in goals and scoring...Earned a silver medal at the 2016 World Under-17 Hockey Challenge...His dad, Andrew, was selected eighth overall by Winnipeg in the 1983 NHL Entry Draft and played 608 career NHL games with the Jets, Pittsburgh, Vancouver and Ottawa.

				REGU	LAR SEAS	ON			P	LAYOFFS		
SEASON	CLUB	LEAGUE	GP	G	Α	PTS	PIM	GP	G	Α	PTS	PIM
2016-17	Toronto	OJHL	42	12	29	41	36	11	4	8	12	12
2017-18	Toronto	OJHL	48	21	37	58	74	4	6	3	9	15
2018-19	Boston College	H-East	35	6	7	13	39	_		_		

DDVOC MICHEL
BRYCE <b>Misley</b>
DITIOL WIIGHT

Position: Center Shoots: Left Height: 6-1 Weight: 195

Born: September 5, 1999: Calgary, Alberta

Acquired: Selected in the fourth round (116th overall) of the 2017 NHL Entry Draft.

2018-19: Played in 32 of 34 games...Recorded his first career collegiate goal in Vermont's 3-2 OT loss vs. Clarkson (1/6). 2017-18: Appeared in 30 games during freshman season...Tallied first career assist vs. Colorado College (10/6)...2016-17: Ranked second on team in playoff scoring...Led Oakville in GWG (5), ranked T-1st in PPG (9), third in goals and scoring and T-3rd in assists during regular season...2015-16: Ranked T-1st on team in GWG (2), T-2nd in goals and third in PIM during playoffs...Ranked T-2nd on team in PPG (10), sixth in goals and seventh in scoring...Father, Johnny, played professional hockey in Italy and Germany (1985-90).



				REGU	LAR SEAS	ON			F	PLAYOFFS		
SEASON	CLUB	LEAGUE	GP	G	Α	PTS	PIM	GP	G	Α	PTS	PIM
2015-16	Oakville	OJHL	53	19	20	39	23	13	7	4	11	20
2016-17	Oakville	OJHL	46	26	36	62	14	16	5	9	14	14
2017-18	University of Vermont	H-East	30	0	5	5	10	_	-	-	_	_
2018-19	University of Vermont	H-East	32	2	2	4	12	_	-	-	_	_

-		NI	KIIA NEĐIEI
Position: Center	Shoots: Left	Height: 6-1	Weight: 155

Born: September 10, 2001; Brooklyn, New York

Acquired: Selected in the sixth round (172nd overall) of the 2019 NHL Entry Draft.

2018-19: Led his team to an undefeated high school season... Named the New Jersey Prep Player of the Year by The Trentonian. Named to the High School All-USA Hockey Third Team...The Brown University commit will play for the Chilliwack Chiefs of the British Columbia Hockey League (BCHL) in 2019-20.



				REGU	LAR SEAS	ON				PLAYOFFS	3	
SEASON	CLUB	LEAGUE	GP	G	Α	PTS	PIM	GP	G	Α	PTS	PIM
2018-19	Lawrenceville	High-NJ	31	30	29	59	0	_	_		-	_



# **FUTURE WILD**

# **HOW THE WILD WAS BUILT**





## ANDREI **SVETLAKOV**

Position: Center Shoots: Left Height: 6-0 Weight: 202

Born: April 6, 1996; Moscow, Russia

Acquired: Selected in the sixth round (178th overall) of the 2017 NHL Entry Draft.

2018-19: Helped CSKA Moscow win Gagarin Cup...Led team forwards and ranked fourth on team with a plus-10 rating in the playoffs...Won 59.7% of faceoffs during regular season...2017-18: Ranked fourth on the team in PIM, faceoff percentage (54.4%) and faceoffs won (253) and fifth in faceoffs taken (465)...2016-17: Ranked T-2nd on team in goals and PIM during playoffs...2015-16: Notched four points (3-1=4) in seven games as Russia won a silver medal at 2016 IHF World Junior Championship...Named KHL Rookie of the Week (1/31/16).

		REGULAR SEASON							PLAYOFFS					
SEASON	CLUB	LEAGUE	GP	G	Α	PTS	PIM	GP	G	Α	PTS	PIM		
2015-16	CSKA Moscow	KHL	30	7	3	10	14	8	0	2	2	6		
2016-17	CSKA Moscow	KHL	37	4	12	16	42	10	3	0	3	18		
2017-18	CSKA Moscow	KHL	37	7	10	17	44	12	1	1	2	6		
2018-19	CSKA Moscow	KHL	44	8	7	15	25	18	2	6	8	12		



## **NICK SWANEY**

Position: Right Wing Shoots: Left Height: 5-10 Weight: 174

Born: September 9, 1997: Lakeville, Minnesota

**Acquired:** Selected in the seventh round (209th overall) of the 2017 NHL Entry Draft.

2018-19: Helped Bulldogs won their second consecutive NCAA Championship defeating the University of Massachusetts, 3-0 (4/13)...Ranked first on the team in SHG (2) and shots on goal (137), T-1st in GWG (4), second in goals and fourth in scoring... Named NCHC Player of the Month (1/30)...Named NCHC Offensive Player of the Week in back-to-back weeks (1/21, 1/28)... Recorded his first career hat trick and a career-high 12 shots vs. Omaha (1/25)...2017-18: Recorded nine shots in the University

of Minnesota Duluth's 2-1 victory over Notre Dame in the NCAA Frozen Four Championship game at Xcel Energy Center (4/7/18)...Ranked T-4th amongst NCHC freshmen in PPA (6) and PPP (10), T-5th in assists and T-6th in scoring...Named Bauer NCHC Rookie of the Week twice (10/22, 1/29)...Netted first collegiate goal vs. Merrimack (10/20)...2016-17: Led the USHL in GWG (8), ranked eighth in goals and T-10th in scoring...Added six PPG and two SHG... Led team in shots on goal (32) during the playoffs...Tallied a goal in the USHL/NHL Top Prospects Game...Won gold medal with United States at World Junior A Challenge...2015-16: Ranked T-1st on team in GWG (5), second in goals, third in scoring and fourth in shots on goal (167)...Added four PPG and two SHG...Led team in goals and scoring in playoffs...2012-15: Recorded 126 points (50-76=126) in 74 contests during three seasons with Lakeville South High School.

		REGULAR SEASON							PLAYOFFS					
SEASON	CLUB	LEAGUE	GP	G	Α	PTS	PIM	GP	G	Α	PTS	PIM		
2013-14	Waterloo	USHL	4	1	0	1	2	-	-	-	_	_		
2014-15	Waterloo	USHL	15	9	4	13	0	-	-	-	-	_		
2015-16	Waterloo	USHL	54	30	20	50	26	9	5	4	9	2		
2016-17	Waterloo	USHL	47	26	25	51	12	8	1	1	2	6		
2017-18	Univ. of Minnesota-Duluth	NCHC	35	6	16	22	6	-	-	-	-	_		
2018-19	Univ. of Minnesota-Duluth	NCHC	40	15	10	25	0	-	-	-	_	_		



## MARSHALL WARREN

Position: Defenseman Shoots: Left Height: 5-11 Weight: 163 Born: April 20, 2001; Laurel Hollow, New York

**Acquired:** Selected in the sixth round (166th overall) of the 2019 NHL Entry Draft.

2018-19: Ranked second amongst team defensemen in shots on goal (102), T-2nd in goals and fourth in scoring... Served as an alternate captain for Team USA at the 2019 Under-18 IIHF World Championship... Tallied three assists in seven games to help United States win bronze medal... 2017-18: Ranked second amongst team defensemen in goals and fourth in scoring... Won a gold medal team with Team USA at the 2017 World Under-17 Hockey Challenge.

				REGU	LAR SEAS	ON			P	LAYOFFS	3	
SEASON	CLUB	LEAGUE	GP	G	Α	PTS	PIM	GP	G	Α	PTS	PIM
2017-18	U.S. National U-17	USHL	34	5	13	18	18	8	2	3	5	6
2018-19	U.S. National U-18	USHL	26	4	9	13	10	-	-	-	_	_

YEAR	DRAFT (RD/PICK)	FREE AGENT (SIGNED)	TRADE/WAIVERS (TEAM, DATE)
2001	MIKKO KOIVU (1/6)		
2010	JASON ZUCKER (2/59)	JARED SPURGEON (9/23)	
2011	JONAS BRODIN (1/10) NICK SEELER (5/131)		
2012	MATT DUMBA (1/7)	ZACH PARISE (7/4) RYAN SUTER (7/4)	
2013	CARSON SOUCY (5/137)		
2014	LOUIE BELPEDIO (3/80) KAAPO KAHKONEN (4/109)	HUNTER WARNER (9/23)	
2015	JOEL ERIKSSON EK (1/20) JORDAN GREENWAY (2/50) KIRILL KAPRIZOV (5/135)		DEVAN DUBNYK (ARI, 1/14)
2016	LUKE KUNIN (1/15) BRANDON DUHAIME (4/106) DMITRY SOKOLOV (7/196)	SAM ANAS (4/15) ERIC STAAL (7/1) ALEX STALOCK (7/1)	
2017	IVAN LODNIA (3/85) MASON SHAW (4/97) BRYCE MISLEY (4/116) ANDREI SVETLAKOV (6/178) NICK SWANEY (7/209)	KYLE RAU (7/1) DEREK BARIBEAU (9/18) BRENNAN MENELL (9/26)	MARCUS FOLIGNO (BUF, 6/30)
2018	FILIP JOHANSSON (1/24) JACK MCBAIN (3/63) ALEXANDER KHOVANOV (3/86) CONNOR DEWAR (3/92) SIMON JOHANSSON (5/148) DAMIEN GIROUX (5/155) SHAWN BOUDRIAS (6/179) SAM HENTGES (7/210)	MATT BARTKOWSKI (7/1) COLTON BECK (11/1) J.T. BROWN (7/1) MICHAEL LIAMBAS (7/1) GREG PATERYN (7/1)	WILLIAM BITTEN (MTL, 10/3) STEPAN FALKOVSKY (11/21)
2019	MATTHEW BOLDY (1/12) VLADISLAV FIRSTOV (2/42) HUNTER JONES (2/59) ADAM BECKMAN (3/75) MATVEY GUSKOV (5/149) MARSHALL WARREN (6/166) NIKITA NESTERENKO (6/172) FILIP LINDBERG (7/197)	MAT ROBSON (3/18) NICO STURM (4/1) GERALD MAYHEW (5/10) MATS ZUCCARELLO (7/1) RYAN JONES (7/1) GABRIEL DUMONT (7/1) LUKE JOHNSON (7/1)	VICTOR RASK (CAR, 1/17) BRAD HUNT (VGK, 1/21) RYAN DONATO (BOS, 2/20) KEVIN FIALA (NSH, 2/25) FEDOR GORDEEV (TOR, 5/30)

man with the said

# **IOWA WILD**

# **ALLEN AMERICANS**





## PRIMARY DEVELOPMENT AFFILIATE AMERICAN HOCKEY LEAGUE

Address: Iowa Events Center • C/O Iowa Wild • 730 Third Street • Des Moines, IA 50309

Phone: (515) 564-8700

Website: iowawild.com Twitter: @IAWild

Home Rink: Wells Fargo Arena

Team Colors: Forest Green, Iowa Wheat, Harvest Gold and Iron Range Red

**2018-2019 Record**: 37-26-8-5 = 87 points

Affiliation: Became Minnesota's primary developmental affiliate on April 22, 2013.

### **CLUB DIRECTORY**

Owner	Minnesota Sports & Entertainment (MSE)
General Manager	Tom Kurvers
President	
Head Coach	Tim Army
Assistant Coach	Brett McLean
Assistant Coach	Alex Tanguay
Head Athletic Trainer	
Head Equipment Manager	Rich Krouse
Senior Director, Broadcasting & Team Services	Joe O'Donnell
Media Relations Manager	Jacob Born

			IOWA W	ILD 2019.	-20 SCHEDULE			
OCTOBER			DECEMBE	R	·	FEBRUAF	RY	·
10/04/19	7:00 PM	Rockford	12/01/19	3:00 PM	@ San Antonio	2/05/20	7:00 PM	San Antonio
10/06/19	3:00 PM	Milwaukee	12/04/19	10:30 AM	@ San Antonio	2/08/20	6:00 PM	Stockton
10/11/19	7:00 PM	Texas	12/06/19	7:00 PM	@ Milwaukee	2/09/20	3:00 PM	Stockton
10/12/19	7:00 PM	Texas	12/07/19	7:00 PM	Tucson	2/11/20	7:00 PM	San Antonio
10/18/19	7:00 PM	@ Manitoba	12/10/19	7:00 PM	Tucson	2/14/20	7:00 PM	San Diego
10/19/19	6:00 PM	@ Manitoba	12/14/19	8:00 PM	@ Ontario	2/15/20	6:00 PM	San Diego
10/25/19	9:05 PM	@ Tucson	12/15/19	5:00 PM	@ Ontario	2/19/20	7:00 PM	@ Milwaukee
10/26/19	9:05 PM	@ Tucson	12/18/19	9:00 PM	@ Stockton	2/21/20	7:00 PM	@ Texas
10/30/19	6:00 PM	@ Grand Rapids	12/20/19	7:00 PM	Grand Rapids	2/22/20	7:00 PM	@ Texas
NOVEMBE	-n		12/21/19	7:00 PM	Grand Rapids	2/25/20	7:00 PM	Chicago
	7:00 PM	@ Milwaukee	12/27/19	7:00 PM	@ Rockford	2/29/20	8:00 PM	@ Stockton
11/01/19 11/02/19	6:00 PM	@ Rockford	12/28/19	6:00 PM	Chicago	MARCH		
11/02/19	10:30 AM		12/31/19	2:00 PM	Texas	3/02/20	9:00 PM	@ San Jose
11/07/19	7:00 PM	Chicago Ontario	JANUARY	,		3/02/20	9:00 PM	@ San Jose
11/10/19	3:00 PM	Ontario	1/03/20	7:00 PM	Rockford	3/04/20	6:00 PM	@ Manitoba
11/16/19	7:00 PM	@ Chicago	1/03/20	7:00 PM	@ Chicago	3/07/20	2:00 PM	@ Manitoba
11/10/19	5:00 PM	Chicago	1/04/20	9:00 PM	@ San Diego	3/11/20	6:00 PM	@ Grand Rapids
11/17/13	7:00 PM	Milwaukee	1/10/20	9:00 PM	@ San Diego	3/11/20	3:00 PM	San Antonio
11/23/19	7:00 FM	Bakersfield	1/11/20	9:00 PM	@ Bakersfield	3/13/20	7:00 PM	San Antonio
11/24/19	3:00 PM	Bakersfield	1/11/20	8:30 PM	@ Bakersfield	3/20/20	7:00 FM	Milwaukee
11/24/19	7:00 PM	@ Texas	1/17/20	7:00 PM	San Jose	3/21/20	6:00 PM	@ Rockford
11/30/19	7:00 PM	@ Texas	1/17/20	6:00 PM	San Jose	3/27/20	7:00 PM	Rockford
11/30/13	7:00 I WI	₩ IEXAS	1/20/20	12:00 PM	Texas	3/28/20	12:30 PM	Rockford
			1/22/20	6:00 PM	@ Grand Rapids	3/31/20	7:00 PM	@ San Antonio
			1/24/20	7:00 PM	Manitoba		7.00 T WI	San Antonio
			1/25/20	6:00 PM	Manitoba	APRIL		
			1/31/20	7:00 PM	Grand Rapids	4/02/20	7:00 PM	@ San Antonio
			1/31/20	7.0011	arana napias	4/04/20	7:00 PM	@ Chicago
						4/05/20	3:00 PM	@ Chicago
						4/08/20	7:00 PM	Manitoba
						4/10/20	7:00 PM	Manitoba

All times central. Dates and times subject to

6:00 PM

@ Rockford

## ECHL DEVELOPMENT AFFILIATE

Address: 200 E. Stacy Road • Allen, TX 75002

Phone: (972) 912-1000

Website: allenamericans.com Twitter: @AllenAmericans

Home Rink (capacity): Allen Event Center (8,100)

Team Colors: Red, Blue, Silver

Championships: Ray Miron President's Cup (CHL, 2013, 2014); Kelly Cup (ECHL, 2015, 2016)

Affiliation: Announced affiliate with Minnesota Wild and Iowa Wild on July 21, 2018.



### **CLUB DIRECTORY**

Owner	Jack D. Gulati
President and General Manager	Matt Canavan
Director, Hockey Ops & Head Coach	Steve Martinson
Assistant Coach	Jason Deitsch
Athletic Trainer	Phillip Dolan
Equipment Manager	Tim Abbott
Vice President, Broadcasting & Communications	Tommy Daniels
Vice President, Corporate Partnerships	Robert Ciccotelli
Vice President, Sales & Marketing	Robert Fatta

OCTOBER			DECEMBE	R		FEBRUAR	v	
10/11/19	7:05 PM	Rapid City	12/01/19	4:05 PM	@ Tulsa	2/01/20	7:05 PM	Wichita
10/12/19	7:05 PM	@ Tulsa	12/04/19	8:05 PM	@ Idaho	2/08/20	7:05 PM	@ Kansas City
10/18/19	7:05 PM	Utah	12/06/19	8:05 PM	@ Idaho	2/12/20	8:05 PM	@ Rapid City
10/19/19	7:05 PM	Utah	12/07/19	8:05 PM	@ Idaho	2/14/20	8:05 PM	@ Rapid City
10/26/19	7:05 PM	ldaho	12/10/19	7:05 PM	Wichita	2/15/20	8:05 PM	@ Rapid City
10/27/19	4:05 PM	ldaho	12/13/19	6:05 PM	@ Adirondack	2/18/20	7:05 PM	Tulsa
NOVEMBE	D		12/14/19	6:05 PM	@ Adirondack	2/21/20	7:05 PM	Tulsa
1/01/19	7:05 PM	Rapid City	12/15/19	3:05 PM	@ Brampton	2/22/20	7:05 PM	Wichita
11/01/19	7:05 FW 7:05 PM	Rapid City	12/18/19	6:05 PM	@ Worcester	2/23/20	4:05 PM	@ Tulsa
11/02/19	7:05 FM	@ Tulsa	12/20/19	7:05 PM	Rapid City	2/28/20	7:05 PM	@ Wichita
11/03/19	7:05 PM	Norfolk	12/21/19	7:05 PM	Rapid City	2/29/20	7:05 PM	Wichita
11/00/13	7:05 PM	Norfolk	12/22/19	4:05 PM	@ Wichita	MARCH		
11/12/19	6:05 PM	@ Cincinnati	12/27/19	8:05 PM	@ Idaho	3/03/20	7:05 PM	@ Tulsa
11/14/19	6:05 PM	@ Cincinnati	12/28/19	8:05 PM	@ Idaho	3/06/20	7:05 PM	@ Kansas City
11/17/19	4:05 PM	Idaho	12/31/19	7:05 PM	ldaho	3/07/20	7:05 PM	Tulsa
11/19/19	7:05 PM	@ Kanas City	JANUARY			3/11/20	8:05 PM	@ Utah
11/22/19	7:05 PM	Wichita	1/02/20	7:05 PM	Kansas City	3/13/20	8:05 PM	@ Utah
11/23/19	7:05 PM	Wichita	1/03/20	7:05 PM	Kansas City	3/14/20	8:05 PM	@ Utah
11/24/19	4:05 PM	@ Wichita	1/04/20	7:05 PM	Wichita	3/19/20	7:05 PM	Rapid City
11/30/19	7:05 PM	@ Tulsa	1/07/20	7:05 PM	@ Wichita	3/26/20	7:05 PM	Idaho
			1/10/20	7:05 PM	Kalamazoo	3/27/20	7:05 PM	ldaho
			1/11/20	7:05 PM	Kalamazoo	3/28/20	7:05 PM	Tulsa
			1/13/20	7:05 PM	Utah	APRIL		
			1/14/20	7:05 PM	Utah	4/01/20	7:05 PM	@ Vanaga City
			1/18/20	7:05 PM	@ Kansas City	4/01/20 4/04/20	7:05 PM 7:05 PM	@ Kansas City @ Tulsa
			1/20/20	1:05 PM	Kansas City			
			1/24/20	8:05 PM	@ Utah	4/05/20	4:05 PM	Tulsa
			1/25/20	8:05 PM	@ Utah			
			1/30/20	7:05 PM	Tulsa	All times cer	ntral Dates and	times subject to
			1/31/20	7:05 PM	@ Witchita	change.	Datoc and	

4/11/20






# 2018-19 SEASON NOTES

# 2018-19 SEASON NOTES





#### **ROAD LEADERS**

- Minnesota went 14-8-2 in its last 24 road contests and ranked T-4th in the NHL in road wins and points (30) since Dec. 29.
- Overall the Wild was 21-18-2 on the road its third most road wins and points (44) in a season.
- Zach Parise led the team in road scoring with 34 points (15-19=34), Eric Staal ranked second with 30 points (10-20=30), Jared Spurgeon ranked third with 20 points (9-11=20) and Jason Zucker was fourth with 19 points (7-12=19).
- Devan Dubnyk was 14-6-2 with a 2.38 GAA, a .920 SV% and two shutouts in his last 22 road starts, and led the NHL in road wins since Dec. 29.

### **NHL DEBUT**

 Nico Sturm made his NHL debut vs. BOS (2/4) and registered three shots, two hits, two blocked shots and won 4-of-10 face-offs in 13:20 of ice time. He is the 83rd player to make his NHL debut with the Wild

### **ALL-STAR GOALIE**

- Devan Dubnyk led the NHL in games played (67), tying his career high, and ranked T-1st in road wins (19).
- He made 35 saves in a 3-2 win at VGK (3/29) to register his 30th win of the season — the fifth consecutive season Dubnyk has reached the 30-win mark. He is one of three goalies in the NHL to win 30 games in each of the last five seasons (Holtby, Rinne).
- Dubnyk's win at Las Vegas also established a franchise record for road wins in a career. He recorded his 78th road win in 143 games with the Wild. Niklas Backstrom tallied 77 road wins in 187 games.
- He represented Minnesota at the 2019 NHL All-Star Game for the third time in the last four seasons (2019, 2017 and 2016). His three All-Star Game appearances are the most in franchise history.
- Since his first game with Minnesota on Jan. 15, 2015, the 32-yearold is 165-98-26 with a 2.32 GAA, a .920 SV% and 22 SO in 298 games. He leads the NHL in games played, ranks second in wins and GAA, T-2nd in shutouts and T-3rd in SV% (min. 200 games).

#### OFFENSE BY DEFENSE

- Minnesota led the NHL in PPG (16) and percentage of goals scored by defensemen (20.9%) and ranked fifth in goals scored (44) by defensemen
- Wild defensemen totaled 150 of the team's 571 points, ranking T-5th in the NHL at 26.3%.

#### **SURGING SPURGEON**

- Jared Spurgeon established career highs in games played, points, goals, assists, shots on goal and hits.
- His goal total ranked T-3rd and his point ranked T-6th in franchise history by a defenseman.
- . He ranked T-8th amongst NHL defensemen in goals.
- Spurgeon ranked third amongst NHL defensemen in goals since Jan. 3, tallying 24 points (10-14=24) in 44 contests.
- He ranked 17th in the NHL in TOI/game at 24:09. Since Dec. 15, he ranked seventh in the NHL at 25:33.
- The defenseman led the team in blocked shots (24th in NHL) and shorthanded TOI, ranked second in TOI/game and fifth in scoring, goals, assists, shots on goal and hits.
- The Edmonton native has scored 10-plus goals in three of his last four seasons joining Matt Dumba as the only Wild defensemen to record 10-plus goals in three-or-more seasons in franchise history.
- Spurgeon is the franchise leader in goals scored by a defenseman and ranks T-1st in GWG (13) and PPG (26) with Brent Burns.

#### **ROOKIE SCORING**

 Minnesota ranked seventh in percentage of points (11.2%), eighth in games played (221), ninth in percentage of goals (11.4%), 10th in points (64) and T-10th in goals (24) scored by rookies.

#### BOOM GOES THE "DON-ATO"-MITE

- Ryan Donato tallied 16 points (4-12=16) in 22 games with the Wild, leading NHL rookies in scoring since Feb. 21.
- He ranked T-2nd amongst NHL rookies in shots/game (2.5) and seventh in shots (139).

- Donato tallied two assists vs. WSH (3/22) for his sixth multi-point game with the Wild and eighth this season.
- He recorded back-to-back multi-point games for the first time in his career with two assists vs. NYI (3/17) and two goals vs. NYR (3/16). His two-goal game vs. the Rangers was his second career multi-goal game.
- The 22-year-old tallied a point in his first five games with Minnesota (2-5=7, 2/21/-3/2). Per NHL Stats, the streak was T-2nd longest in franchise history to begin a career with the Wild (Demitra - 6 games; Parise - 5 games).
- Donato registered two assists and a career-high four PIM in his Wild debut at NYR (2/21). Per NHL Stats, he is the 11th player in team history to record two-or-more points in his team debut.

#### **SEAL TEAM**

- Nick Seeler led NHL rookies with 116 blocked shots and ranked fourth in PIM (64). His blocked shot total ranks second in franchise history (Prosser-124, 2011-12) and his PIM total is the fourth most by a rookie.
- He led the team in PIM and ranked fourth in blocked shots.

#### **GREEN MEANS GOALS**

- Jordan Greenway ranked T-11th amongst NHL rookies in goals.
- He recorded his third career multi-point game with two assists at CGY (3/2).
- Greenway recorded a goal in consecutive games for first career goal streak (2/21, 2/22).
- The 22-year-old led the Wild and ranked first amongst NHL rookies with six first goals in a game. Eight of his 12 goals were the Wild's first goal of the game.
- Greenway ranked second on the Wild with eight first period goals.
- His goal total was the fourth best in franchise history by a rookie.

#### **SUTE UP**

- Ryan Suter led the NHL in TOI/game at 26:42, the fourth time in the last seven seasons he has led the NHL in TOI/game.
   He skated a season-high 32:36 at MTL (1/7), the most by an NHL
- player in a regulation game and second overall (Jeff Petry, 33:51).

  Super ranked 14th amongst NHL defensemen in scoring and T-14th
- Suter ranked 14th amongst NHL defensemen in scoring and T-14th in assists
- He recorded his 40th assist of the season vs. WPG (4/2) the third time in his career he has recorded 40 assists in a season (third time in the last four seasons). Suter is the only defenseman in Wild history to record 40 assists in a season.
- Suter tallied an assist vs. NYI (3/17) for his 300th career point with the Wild - the seventh player in franchise history to reach the milestone.
- The Madison, Wisc., native ranks second amongst active NHL defensemen and second in franchise history in assists.
- He led the Wild in assists, ranked T-1st in multi-point games (12),
   T-3rd in PPP (15), fourth in scoring and fifth in blocked shots.
- Suter skated in his 1,000th NHL game vs. LA (10/25) to become the 325th player (322nd skater) and 109th defenseman in NHL history to reach the milestone. He is the sixth player to play his 1,000th game in a Wild sweater: Eric Staal (3/19/17 at WPG); Matt Cooke (3/11/14 vs. EDM); Matt Cullen (1/10/12 vs. SJ); Andrew Brunette (2/1/11 vs. LA) and Keith Carney (2/24/08 vs. CGY).
- He tallied the GWG and an assist at DAL (10/19) to register his 499th and 500th career points, respectively to become the sixth active NHL defenseman and 65th all-time to reach the 500-point milestone

 Per NHL Stats, he became the 11th U.S.-born defenseman in NHL history to reach the milestone and the 51st defenseman in NHL history to play in 1,000 games and record 500 points.

#### FASV PARIS

- Zach Parise tallied two first period goals vs. WPG (4/2) his first
  multi-goal game of the season and 48th of his career.
- He led the Wild with nine first period goals.
- Parise led the Wild with 61 points (28-33=61) in 74 games. Last season, he tallied 24 points (15-9=24) in 42 contests.
- He tallied his 30th assist of the season at WPG (2/26) his first 30-assist season since 2011-12 and sixth of his career.
- Parise recorded 10 or more shots three times this season, the most by an NHL player. He tallied a career high and tied the franchise record with 11 shots vs. ANA (1/17).
- He also led the Wild in goals, PPG (10) and shots on goal, ranked T-1st in multi-point games (12), second in PPP (16), T-2nd in GWG (5) and third in assists.
- Parise registered his 341st career goal vs. BUF (11/17) to become the all-time leading goal scorer amongst Minnesota-born players.
- The Minneapolis native ranks first amongst active U.S.-born skaters in goals (361) and fourth in scoring.
- He recorded his 700th career point at LA (11/8) to become the fifth Minnesota-born skater to reach the 700-point milestone: Phil Housley, Neal Broten, Dave Christian, and Matt Cullen.

#### IT'S STAAL GOOD

- Eric Staal tallied his 12th multi-point game of the season with a goal and an assist at VGK (3/29).
- He recorded his 20th goal of the season and team-leading sixth GWG vs. NYR (3/16). He has reached the 20-goal plateau in all three of his seasons with the Wild and 12 of his 15 NHL seasons.
- Staal ranked T-1st on the team in multi-point games, second in scoring, goals and shots on goal, T-2nd in PPG (7), T-3rd in PPP (15) and fourth in assists.
- Staal recorded his 400th career NHL goal at STL (11/3) to become the sixth active NHL player to reach the milestone, 96th all-time.
- The Thunder Bay, Ont. native skated in his 1,100th NHL game at DAL (10/19) to become the seventh active skater and 188th all-time to reach the milestone.
- Staal ranks third amongst active players in shots on goal, fifth in goals, sixth in scoring, seventh in games, T-7th in GWG, ninth in PPG and 10th in assists.

#### **ZUCKER TIME**

- Jason Zucker tallied a goal in his 400th game vs. DAL (3/14) to become the 18th player to play 400 games in a Wild sweater.
- He scored all three goals in the Wild's 3-0 win at TB (3/7). Per NHL Stats, the hat trick marked the 23rd time in NHL history that a player has scored three-plus goals in a game, that were the only goals for his team, and his team earned a shutout. He and Ryan Smyth are the only players in NHL history to accomplish this twice.
- His first career hat trick came in a 3-0 win at MTL (11/9/17).
- Zucker led the Wild with three multi-goal games and ranked T-2nd in PPG (7) and GWG (5), third in goals and shots on goal and sixth in hite

#### **EVERY GAME**

- Jonas Brodin, Marcus Foligno, Jared Spurgeon and Ryan Suter played in all 82 games.
- Kevin Fiala ranked T-2nd in the NHL in games played with 83 (64 with Nashville and 19 with Minnesota).



# 2018-19 GAME-BY-GAME

# 2018-19 STAT BREAKDOWN



GAME	DATE	OPPONENT	RESULT	W	L	OT	RECORD	PTS	DIVISION/ Conf. Rank	WILD GOALS (By #)	WILD Goaltenders	ATT.
1 2	10/4 10/6	@ COL VGK	1-4 1-2		L	S0	0-1-0 0-1-1	0	t-6th/t-8th t-6th/t-11th	11 24	Dubnyk Dubnyk	*18,086 *19,077
3	10/11	CHI	4-3	W	L	0T	1-1-1	3	t-6th/t-11th	12,16,20s,16	Dubnyk	*18,652
4	10/13	CAR	4-5		L	0T	1-1-2	4	t-5th/t-10th	3p,46,16p,64	Dubnyk	*18,715
5	10/15	@ NSH	2-4	w	L		1-2-2	4	t-6th/t-11th	24p,9	Stalock	*17,165
<u>6</u> 7	10/16 10/19	@ DAL	2-1 3-1	W			2-2-2 3-2-2	<u>6</u> 8	t-5th/t-7th t-4th/t-5th	64,12 24,20,11	Dubnyk Dubnyk	*18,795 18,346
8	10/20	TB	5-4	W		OT	4-2-2	10	t-4th/t-5th	3,17,11,16,64	Stalock	*19,080
9	10/25	LA	4-1	W			5-2-2	12	5th/t-5th	21,25,64s,9	Dubnyk	*18,778
10 11	10/27	@ VAN	3-2 2-5	W	_		6-2-2 6-3-2	14	t-4th/t-4th 5th/t-5th	64,12p,25s	Dubnyk	*19,093 16,546
12	10/30	@ EDM	4-3	W			7-3-2	16	t-2nd/t-2nd	18,20p 11p,46,12p,64p	Dubnyk Stalock	*18,347
13	11/3	@ STL	5-1	W			8-3-2	18	2nd/t-3rd	12,36,23,24,21	Dubnyk	17,767
14	11/6	@ SJ	3-4		L		8-4-2	18	2nd/5th	11p,46,24	Dubnyk	15,853
15 16	11/8	@ LA @ ANA	3-1 5-1	W			9-4-2 10-4-2	20	2nd/3rd 2nd/2nd	22p,11,64s 18,16,64,25,64	Dubnyk Stalock	17,621 16,464
17	11/11	@ STL	3-2	- W			11-4-2	24	2nd/2nd	11,14,64	Dubnyk	16,735
18	11/13	WSH	2-5		L		11-5-2	24	2nd/2nd	9,24p	Dubnyk	*19,101
19	11/15	VAN	6-2	W			12-5-2	26	2nd/2nd	3,9p,22p,12,24,16	Dubnyk	*19,014
20	11/17	@ CHI	2-3 1-3		<u> </u>		12-6-2 12-7-2	26 26	2nd/2nd 2nd/2nd	11,24p 11p	Dubnyk Stalock	*18,947 *21,373
22	11/21	OTT	6-4	W			13-7-2	28	2nd/2nd	18,24p,12p,24,12,21	Dubnyk/STALOCK	*19,035
23	11/23	WPG	4-2	W			14-7-2	30	2nd/2nd	22,21,12,11	Stalock	*19,116
24	11/27	ARI	3-4		L		14-8-2	30	3rd/3rd	3,11p,16	Dubnyk	*18,706
25 26	11/29	@ CBJ TOR	2-4 3-5		+		14-9-2 14-10-2	30	t-3rd/t-3rd 5th/8th	64,11 12,18,16	Dubnyk Dubnyk	15,210 *19,107
27	12/4	@ VAN	3-2	W			15-10-2	32	5th/7th	11p,20p,16p	Dubnyk	17,122
28	12/6	@ CGY	0-2		L		15-11-2	32	5th/9th		Stalock	17,690
29	12/7	@ EDM	2-7		L		15-12-2	32	5th/t-9th	17,22	DUBNYK/Stalock	*18,347
30	12/11	MTL FLA	7-1 5-1	W			16-12-2 17-12-2	34	5th/10th 4th/9th	22,24p,3s,12,46p,24p,11p 22,22,12,11,25	Dubnyk Dubnyk	*18,681 *18,714
32	12/15	CGY	1-2				17-12-2	36	4th/t-9th	18	Dubnyk	*18,882
33	12/18	SJ	0-4		Ĺ		17-14-2	36	5th/10th		Dubnyk	*18,870
34	12/20	@ PIT	1-2		L		17-15-2	36	5th/11th	18	Dubnyk	*18,435
35 36	12/22	@ CHI	1-2 2-5		<u> </u>	OT.	17-15-3 17-16-3	37	5th/11th 5th/11th	16 11.12	Dubnyk DUBNYK/Stalock	*19,074 *21,735
37	12/29	@ WPG	3-1	W			18-16-3	39	5th/t-10th	44,3,21	Dubnyk	*15,321
38	12/31	PIT	2-3		L		18-17-3	39	5th/t-10th	9p,11	Dubnyk	*19,163
39	1/3	@ TOR	4-3	W			19-17-3	41	5th/t-10th	3,9,46,11	Dubnyk	*19,244
40	1/5	@ 0TT @ MTL	4-3 1-0	W			20-17-3 21-17-3	43	5th/10th	46,18,46,11	Dubnyk	14,424 20,601
42	1/8	@ BOS	0-4				21-17-3	45	5th/t-8th 5th/t-8th	64	Dubnyk Stalock	*17,565
43	1/10	WPG	3-2	W			22-18-3	47	5th/8th	18,16p,16	Dubnyk	*19,072
44	1/12	DET	2-5		L		22-19-3	47	5th/8th	19,22p	Dubnyk	*19,087
45	1/14	@ PHI	4-7	W	L	00	22-20-3	47	5th/t-8th	16p,14,17,20 22.12	DUBNYK/Stalock	19,123
46 47	1/15	ANA	3-2 0-3	w		SO	23-20-3 23-21-3	49	5th/8th 5th/t-8th	22,12	Stalock STALOCK/Dubnyk	*19,017 *18,907
48	1/19	CBJ	2-1	W			24-21-3	51	5th/t-8th	18,11	Dubnyk	*19,054
49	1/21	@ VGK	4-2	W			25-21-3	53	3rd/6th	17,12,3,9	Dubnyk	*18,328
50 51	2/1	@ COL	5-2 1-3	W			26-21-3 26-22-3	55 55	3rd/6th	12,46,12p,3,20p	Dubnyk	17,310 18,124
52	2/2	@ DAL CHI	4-3			OT	26-22-4	56	4th/7th 4th/7th	77p 16p,9,49	Dubnyk Stalock	*19,114
53	2/5	@ BUF	4-5		Ĺ	SO	26-22-5	57	4th/7th	46,46,3,11	Dubnyk	16,847
54	2/7	EDM	1-4		L		26-23-5	57	4th/7th	14	Dubnyk	*18,904
55	2/9	@ NJ	4-2	W			27-23-5 27-24-5	59	4th/7th	17,11p,14,19	Dubnyk	15,783
56 57	2/10	@ NYI PHI	1-2 4-5				27-24-5	59 59	t-4th/t-7th 5th/8th	64p 11p,19,19,46	Dubnyk Dubnyk	13,835 *18,607
58	2/15	NJ	4-5		Ī		27-25-6	60	5th/8th	77p,14,36,64	Dubnyk	*19,041
59	2/17	STL	0-4		L		27-26-6	60	5th/8th		Stalock	*19,102
60	2/19	ANA @ NYR	0-4	W	L		27-27-6	60	5th/8th 5th/8th	ACn CA 11 10	Dubnyk	*18,533
62	2/21	@ NYR @ DET	4-1 3-2	W			28-27-6 29-27-6	62	5th/8th 5th/8th	46p,64,11,18 19,18,12p	Dubnyk Dubnyk	17,271 *19,515
63	2/24	STL	2-1	·		0T	30-27-6	66	5th/8th	16,6	Dubnyk	*18,645
64	2/26	@ WPG	3-2	W			31-27-6	68	4th/7th	77p,16p,14	Dubnyk	*15,321
65	3/2	@ CGY	4-2	W		00	32-27-6	70	5th/8th	12,10,20,6	Dubnyk	*19,289
66	3/3	NSH @ NSH	2-3 4-5		L	SO SO	32-27-7 32-27-8	71	t-4th/t-7th t-4th/t-7th	21,16 22,26,21,22	Stalock Dubnyk	*18,885 *17,668
68	3/7	@ TB	3-0	W		00	33-27-8	74	5th/8th	16,16,16	Dubnyk	*19,092
69	3/8	@ FLA	2-6		L		33-28-8	74	5th/8th	23,17	DUBNYK/Stalock	12,388
70	3/11	SJ	0-3		L		33-29-8	74	5th/8th	10-	Dubnyk	*18,907
72	3/14	NYR NYR	1-4 5-2	W	L		33-30-8 34-30-8	76	5th/9th 5th/9th	16p 6,6,12,46p,23	Dubnyk Dubnyk	*18,919
73	3/17	NYI	2-3		L	0T	34-30-9	77	5th/9th	11p,46p	Stalock	*18,696
74	3/19	COL	1-3		Ī		34-31-9	77	5th/9th	11p	Dubnyk	*18,785
75	3/22	@ WSH	2-1	W			35-31-9	79	5th/8th	18,19	Dubnyk	*18,506
76 77	3/23	@ CAR NSH	5-1 0-1		+		35-32-9 35-33-9	79 79	6th/t-9th 6th/t-9th	12p	Dubnyk Dubnyk	16,751 *18,833
78	3/25	@ VGK	3-2	W	L		36-33-9	81	6th/10th	29,12p,22p	Dubnyk Dubnyk	*18,492
79	3/31	@ ARI	0-4		L		36-34-9	81	6th/10th		Dubnyk	*17,431
0.0	4/2	WPG	5-1	W			37-34-9 37-35-9	83	6th/10th 6th/10th	11,11,49,14,17	Dubnyk	*18,590 *19,074
80	4/4	BOS	0-3					83			Stalock	

Overall Record	
Road Record	
Scoring First	20-6-3
Opponent Scoring First	17-30-6
Leading After First Period	17-2-3
Trailing After First Period	
Tied After First Period	10-18-3
Leading After Second Period	22-2-3
Trailing After Second Period	3-29-3
Tied After Second Period	12-5-3
Outshooting Opponent	21-22-5
Outshot By Opponent	
Even Shots	0-0-1

Overtime Record - 2018-19 Overtime Record - Franchise	
Shootout Record - 2018-19 Shootout Record - Franchise	
vs. WESTERN CONFERENCEvs. Centralvs. Pacificvs.	12-10-4
vs. EASTERN CONFERENCE	9-6-1

SEASON CATEGORY LEADERS							
GAMES PLAYED	Four Players	82	TIME ON ICE	Ryan Suter	2,188:45		
POINTS	Zach Parise	61	TOI/GAME	Ryan Suter	26:42		
GOALS	Zach Parise	28	FACEOFF WIN %	Mikko Koivu	54.6		
ASSISTS	Ryan Suter	40	GAMES (GOALIE)	Devan Dubnyk	67		
POWER-PLAY GOALS	Zach Parise	10	MINUTES (GOALIE)	Devan Dubnyk	3,855		
SHORT-HANDED GOALS	Two Players	1	WINS	Devan Dubnyk	31		
GAME-WINNING GOALS	Eric Staal	6	LOSSES	Devan Dubnyk	28		
EVEN-STRENGTH GOALS	Zach Parise	18	WINNING PERCENTAGE	Devan Dubnyk	0.523		
SHOOTOUT GOALS	Two Players	1	OVERTIME LOSSES	Devan Dubnyk	6		
3+ GOAL GAMES	Jason Zucker	1	GOALS-AGAINST AVG.	Devan Dubnyk	2.54		
SHOTS ON GOAL	Zach Parise	229	SAVE PERCENTAGE	Devan Dubnyk	0.913		
PENALTY MINUTES	Nick Seeler	64	SHUTOUTS	Devan Dubnyk	2		
PLUS/MINUS	Matt Bartkowski	+2	GOALS ALLOWED	Devan Dubnyk	163		

OUR STATE. OUR TEAM. OUR ICE. imes 2019-2020 MINNESOTA WILD TEAM GUIDE



# 2018-19 STAT BREAKDOWN

# 2018-19 STAT BREAKDOWN



	<b>GOALS BY PERIOD</b>	
PERIOD	WILD	OPP.
1	60	69
2	77	73
3	70	86
OT	3	5
Total	210	233
Avg.	2.6	2.8

	SHOTS BY PERIOD	
PERIOD	WILD	OPP.
1	807	799
2	874	874
3	865	718
OT	21	28
Total	2567	2419
Avg.	31.3	29.5

	<b>GOAL PRODUCTION</b>	1
GOALS	WILD	OPP.
0	0-11-0	2-0-0
1	1-10-2	14-1-0
2	4-10-2	15-4-2
3	12-3-1	4-9-2
4	10-2-4	2-12-1
5	7-0-0	0-7-4
6	2-0-0	0-1-0
7	1-0-0	0-2-0

PENALTIES						
	PIM	PIM/G				
Home	362	8:50				
Away	294	7:10				
TOTAL	656	8:00				

MARGIN OF VICTORY						
GOALS	TOTAL	HOME	AWAY			
1 <b>G</b>	18-9-9	8-6-7	10-3-2			
2G	8-7	2-2	6-5			
3G+	11-20	6-10	5-10			

POWER PLAY						
	G	ATT	PCT	NHL RANK		
Home	25	124	20.2	T-14th		
Away	24	117	20.5	11th		
OVERALL	49	241	20.3	14th		
4 SHORT-HANDED GOALS ALLOWED (T-5th in NHL)						

	P	ENALTY KI	LL	
	GA	ATT	PCT	NHL RANK
Home	20	129	84.5	6th
Away	24	111	78.4	T-23rd
OVERALL	44	240	81.7	7th

	GOAL SITUATION	
	WILD	OPP.
6-on-5	6	16
6-on-4	1	0
6-on-3	0	0
5-on-5	141	156
5-on-4	43	4
5-on-3	4	0
4-on-4	1	5
4-on-3	1	0
3-on-3	3	4
3-on-4	0	1
3-on-5	0	1
3-on-6	0	0
4-on-5	2	41
4-on-6	3	0
5-on-6	8	4
Empty Net	12	17
Pen. Shot	0	1
TOTAL	210	233

	2018-19 10-GAME COMPARISONS									
GAME	RECORD	GF-GA	POWER PLAY	PENALTY KILL	SF-SA					
1-10	6-2-2	29-27	4-31 (12.9%)	38-44 (86.4%)	303-350					
11-20	6-4-0	35-27	10-35 (28.6%)	22-26 (84.6%)	319-275					
21-30	4-6-0	31-34	11-33 (33.3%)	18-22 (81.8%)	329-262					
31-40	4-5-1	23-26	1-17 (5.9%)	22-26 (84.6%)	325-293					
41-50	6-4-0	24-28	5-32 (15.6%)	28-34 (82.4%)	287-281					
51-60	1-6-3	22-38	6-33 (18.2%)	24-36 (66.7%)	327-285					
61-70	6-2-2	27-25	4-27 (14.8%)	18-24 (75.0%)	308-310					
71-82	4-7-1	20-32	8-33 (24.2%)	26-28 (92.9%)	370-363					

	2018-19 MONTHLY COMPARISONS									
MONTH	RECORD	GF-GA	POWER PLAY	PENALTY KILL	SF-SA					
October	7-3-2	35-35	8-39 (20.5%)	46-53 (86.8%)	370-418					
November	7-6-0	45-36	10-43 (23.2%)	25-31 (80.6%)	415-333					
December	4-8-1	30-37	8-30 (26.7%)	23-28 (82.1%)	430-361					
January	8-4-0	32-34	5-36 (13.9%)	34-40 (85.0%)	347-349					
February	5-6-3	34-44	10-42 (23.8%)	31-47 (66.0%)	472-407					
March	5-7-3	30-44	8-46 (17.4%)	31-34 (91.2%)	455-439					
April	1-2-0	5-7	0-5 (0.0%)	6-7 (85.7%)	78-112					

	POWER-PI	<u>.ay sci</u>	JRING	
PLAYER	G	Α	PTS	PP TOI/GM
Zach Parise	10	6	16	2:54
Eric Staal	7	8	15	2:49
Ryan Suter	3	12	15	3:04
Jason Zucker	7	7	14	2:14
Matt Dumba	6	6	12	2:43
Mikko Koivu	2	10	12	2:22
Jared Spurgeon	4	7	11	2:26
Ryan Donato	0	5	5	1:56
Kevin Fiala	1	3	4	3:04
Brad Hunt	3	1	4	2:10
Pontus Aberg	0	3	3	2:04
Jonas Brodin	0	1	1	0:16
Marcus Foligno	0	1	1	0:03
Luke Kunin	0	1	1	1:17

SHUKI-HANDED SCUKING								
PLAYER	G	Α	PTS	SH TOI/GM				
Zach Parise	0	2	2	1:10				
Ryan Suter	1	1	2	2:18				
Jonas Brodin	1	0	1	2:07				
Eric Fehr	0	1	1	1:53				
Marcus Foligno	0	1	1	1:48				
Mikko Koivu	0	1	1	1:37				
Jared Spurgeon	0	1	1	2:21				
Eric Staal	0	1	1	0:15				

	MULTI-	-POIN	T GAN	MES	
PLAYER	2PT	3PT	4PT	TOTAL	TEAM RECORD
Ryan Suter	10	2		12	10-0-2
Eric Staal	9	3		12	10-2-0
Zach Parise	10	2		12	10-1-1
Jared Spurgeon	7	3		10	7-2-1
Mikko Koivu	4	2		6	3-3-0
Ryan Donato	6			6	5-0-1
Jason Zucker	2	3		5	5-0-0
Luke Kunin	5			5	4-0-1
Matt Dumba	4			4	4-0-0
Jordan Greenway	3			3	3-0-0
Jonas Brodin	2			2	2-0-0
Eric Fehr	2			2	2-0-0
Kevin Fiala	2			2	1-0-1
Marcus Foligno		1		1	1-0-0
Nick Seeler		1		1	1-0-0
Pontus Aberg	1			1	1-0-0
J.T. Brown	1			1	0-1-0
Brad Hunt	1			1	0-0-1



# **2018-19 FINAL STATS**

# 2018-19 HOME/ROAD SPLITS



	DOC	DLAVED		0.0	TOI	<b>/</b> 0	0		DTC	,	DIM	DD	CII	OW	000	CHO/
#	POS	PLAYER		GP	TOI		G	A	PTS	+/-	PIM	PP	SH	GW	SOG	SH%
11	LW	Zach Parise		74	18:		28	33	61	-2	26	10	0	5	229	12.2
_12	С	Eric Staal		81	18:		22	30	52	-7	34	7	0	6	215	10.2
_20	D	Ryan Suter		82	26:		7	40	47	-8	41	3	1	2	136	5.2
_46	D	Jared Spurgeon		82	24:	)9	14	29	43	-1	20	4	0	0	152	9.2
_16	RW	Jason Zucker		81	17:	)5	21	21	42	-9	28	7	0	5	214	9.8
9	С	Mikko Koivu		48	18:	18	8	21	29	-2	22	2	0	0	89	9.0
*18	LW	Jordan Greenway		81	13:	38	12	12	24	-12	29	0	0	0	109	11.0
_24	D	Matt Dumba		32	23:	23	12	10	22	-5	21	6	0	1	93	12.9
_17	LW	Marcus Foligno		82	11:	58	7	12	19	-1	55	0	0	0	91	7.7
25	D	Jonas Brodin		82	20:	33	4	14	18	-15	30	0	1	2	111	3.6
*19	С	Luke Kunin		49	15:	53	6	11	17	-9	27	0	0	1	88	6.8
*6	LW	Ryan Donato		22	15:	33	4	12	16	-4	4	0	0	1	64	6.3
21	С	Eric Fehr		72	11:	03	7	8	15	-8	30	0	0	0	67	10.5
14	С	Joel Eriksson Ek		58	13:	30	7	7	14	-7	20	0	0	2	111	6.3
23	RW	J.T. Brown		56	9:1	0	3	5	8	0	29	0	0	0	56	5.4
22	RW	Kevin Fiala		19	17:	38	3	4	7	-12	10	1	0	1	43	7.0
29	D	Greg Pateryn		80	17:	)7	1	6	7	-11	41	0	0	0	100	1.0
*36	D	Nick Seeler		71	12:	20	2	5	7	-4	64	0	0	1	67	3.0
26	RW	Pontus Aberg		22	12:	52	1	5	6	-4	6	0	0	0	27	3.7
77	D	Brad Hunt		29	14:4	46	3	2	5	-5	6	3	0	0	47	6.4
49	С	Victor Rask		23	12:	11	2	1	3	-1	4	0	0	0	30	6.7
44	D	Matt Bartkowski		2	10:4	12	1	0	1	2	0	0	0	0	2	50.0
37	С	Kyle Rau		6	7:0	1	0	1	1	0	0	0	0	0	6	0.0
10	RW	Matt Read		12	11:4	15	1	0	1	-2	2	0	0	0	13	7.7
*47	D	Louie Belpedio		2	13:	08	0	0	0	0	0	0	0	0	0	-
2	D	Anthony Bitetto		18	13:	11	0	0	0	-8	4	0	0	0	15	0.0
39	D	Nate Prosser		15	10:	13	0	0	0	1	2	0	0	0	10	0.0
*7	С	Nico Sturm		2	12:		0	0	0	0	0	0	0	0	7	0.0
#	COA	ALTENDER	GP	W	1	OT	SA		GA	GAA	SV	2	٧%	SO	PIM	MIN
					-											
_40	υev	an Dubnyk	67	31	28	6	1877	′	163	2.54	1714		913	2	2	3855
32	Λ1	( Stalock	21	6	8	3	525		53	2.99	472		399	0	4	1065

				НО	IME					RC	DAD		
#	PLAYER	GP	G	A	PTS	+/-	PIM	GP	G	A	PTS	+/-	PIM
25	Jonas Brodin	41	3	7	10	-10	8	41	1	7	8	-5	22
_17	Marcus Foligno	41	2	7	9	-5	24	41	5	5	10	4	31
46	Jared Spurgeon	41	5	18	23	-1	12	41	9	11	20	0	8
12	Eric Staal	41	12	10	22	-2	18	40	10	20	30	-5	16
20	Ryan Suter	41	1	28	29	-2	21	41	6	12	18	-6	20
*18	Jordan Greenway	40	5	4	9	-13	17	41	7	8	15	1	12
16	Jason Zucker	40	14	9	23	6	14	41	7	12	19	-15	14
29	Greg Pateryn	39	0	2	2	-9	15	41	1	4	5	-2	26
11	Zach Parise	38	13	14	27	-5	20	36	15	19	34	3	6
*36	Nick Seeler	37	1	0	1	-7	28	34	1	5	6	3	36
21	Eric Fehr	36	4	5	9	-4	22	36	3	3	6	-4	8
23	J.T. Brown	30	1	3	4	-3	27	26	2	2	4	3	2
14	Joel Eriksson Ek	28	3	4	7	-3	10	30	4	3	7	-4	10
*19	Luke Kunin	25	3	3	6	-11	19	24	3	8	11	2	8
9	Mikko Koivu	22	5	11	16	-5	16	26	3	10	13	3	6
24	Matt Dumba	17	8	7	15	2	13	15	4	3	7	-7	8
77	Brad Hunt	14	1	2	3	-3	4	15	2	0	2	-2	2
49	Victor Rask	12	2	1	3	3	2	11	0	0	0	-4	2
26	Pontus Aberg	11	0	3	3	-3	6	11	1	2	3	-1	0
*6	Ryan Donato	10	3	2	5	-4	0	12	1	10	11	0	4
2	Anthony Bitetto	9	0	0	0	-4	0	9	0	0	0	-4	4
22	Kevin Fiala	9	0	3	3	-5	4	10	3	1	4	-7	6
39	Nate Prosser	9	0	0	0	-1	2	6	0	0	0	2	0
10	Matt Read	4	0	0	0	0	0	8	1	0	1	-2	2
37	Kyle Rau	3	0	1	1	1	0	3	0	0	0	-1	0
44	Matt Bartkowski	1	0	0	0	0	0	1	1	0	1	2	0
*47	Louie Belpedio	1	0	0	0	1	0	1	0	0	0	-1	0
*7	Nico Sturm	1	0	0	0	0	0	1	0	0	0	0	0

	HOME							ROAD					
#	GOALTENDER	GP	W-L-OT	GAA	SV%	SO	GP	W-L-OT	GAA	SV%	SO		
40	Devan Dubnyk	33	12-15-4	2.56	0.911	0	34	19-13-2	2.51	.916	2		
32	Alex Stalock	10	4-3-3	3.06	0.900	0	11	2-5-0	2.92	.898	0		

<sup>\*</sup>Rookie



# 2018-19 SEASON HIGHS & LOWS

# 2018-19 INJURY REPORT



	TEAM
Consecutive Games Won	5 – (2x) – 2/21-3/2; 10/16-10/27
Consecutive Games Earning a Point	8 – 2/21-3/7 (6-0-2)
Consecutive Games Lost, Regulation	3 - (3x) - 3/8-3/14; 12/15-12/20; 11/27-12/1
Consecutive Games Lost, Regulation and OT/SO	5 - (2x) - 2/10-2/19/19 (0-4-1); 12/15-12/27 (0-4-1)
Most Goals For, Period	4 – (2x) – 12/11 vs. MTL (2nd); 11/23 vs. WPG (3rd)
Most Goals Against, Period	4 – 12/7 at EDM (3rd)
Most Goals For, Game	7 – 12/11 vs. MTL
Most Goals Against, Game	7 – (2x) – 1/14 at PHI; 12/7 at EDM
Most Power-Play Goals For, Period	2 – (3x) - 12/11 vs MTL (2nd and 3rd); 12/4 at VAN (2nd)
Most Power-Play Goals For, Game	4 – 12/11 vs. MTL
Most Power-Play Goals Against, Period	2 – 2/17 vs. STL (1st)
Most Power-Play Goals Against, Game	2 - (6x) - 2/17 vs. STL; 2/12 vs. PHI; 2/5 at BUF; 2/2 vs. CHI; 1/8 at BOS; 12/27 at CHI
Most Power-Play Attempts For, Game	6 – (3x) – 1/23 at COL; 11/23 vs. WPG; 11/13 vs. WSH
Most Power-Play Attempts Against, Game	9 – 10/13 vs. CAR
Most Shots For, Period	20 – 11/3 at STL (2nd)
Most Shots For, Game	48 – 12/27 at CHI
Most Shots Against, Period	24 – 10/19 at DAL (2nd)
Most Shots Against, Game	57 – 10/13 vs. CAR
Fewest Shots For, Period	0 – 1/10 vs. WPG (3rd)
Fewest Shots For, Game	18 – 11/11 at STL
Fewest Shots Against, Period	1 – 11/27 vs. ARI (2nd)
Fewest Shots Against, Game	14 – 11/27 vs. ARI
Most Penalty Minutes Both Teams, Game	51 – 1/7 at MTL
Most Penalty Minutes Wild, Game	25 – 1/7 at MTL
Fewest Penalty Minutes Both Teams, Game	4 – 3/14 vs. DAL
Fewest Penalty Minutes Wild, Game	0 - 11/6 at SJ

	INDIVIDUAL
Most Goals, Game	3 – Zucker, 3/7 at TB
Most Assists, Game	3 – (5x) – Suter, 12/13 vs. FLA; Granlund, 12/11 vs. MTL; Spurgeon, 11/27 vs. ARI; Granlund, 11/21 vs. OTT; Koivu, 11/8 at LA
Most Points, Game	3 – (22x)
Most Goals, Period	2 – (6x) – Parise, 4/2 vs. WPG (1st); Donato, 3/16 vs. NYR (1st); Kunin, 2/12 vs. PHI (1st); Spurgeon, 2/5 at BUF (2nd); Zucker, 1/10 vs. WPG (2nd); Spurgeon, 1/5 at OTT (2nd)
Most Assists, Period	2 – (9x) – Spurgeon, 2/12 vs. PHI (1st); Kunin, 2/5 at BUF; Coyle, 1/5 at OTT (2nd); Granlund (2nd) and Suter (3rd), 12/11 vs. MTL; Granlund, 12/4 at VAN (2nd); Spurgeon, 11/27 vs. ARI (2nd); Dumba, 11/23 vs. WPG (3rd); Parise, 10/13 vs. CAR (3rd)
Most Points, Period	2 – (31x)
Most Shots, Game	11 – Parise, 1/17 vs. ANA
Most Penalty Minutes, Game	17 – Seeler, 1/7 at MTL
Most Hits, Game	8 — (3x) — Foligno, 3/31 at ARI; Pateryn, 3/29 at VGK; Foligno, 11/13 vs. WSH
Most Blocked Shots, Game	6 – (4x) – Seeler, 3/16 vs. NY; Spurgoen, 2/1 at DAL; Seeler, 11/29 at CBJ; Pateryn, 10/30 at EDM
Most PPG, Game	2 — Dumba, 12/11 vs. MTL
Most PPG, Season	10 – Parise
Most Shorthanded Goals, Season	2 – Granlund
Most GWG, Season	6 –Staal
Most Overtime Goals	1 – (3x), Donato, 2/24 vs. STL; Granlund, 10/20 vs. TB; Zucker, 10/11 vs. CHI
Consecutive Games With a Goal	3 – (6x), Parise (3-3=6, 12/31-1/5); Niederreiter (4-1=5, 12/7-12/13); Parise (3-0=3, 11/23-1/29); Dumba (3-1=4, 11/13-11/17); Granlund (4-1=5), 11/7-11/11; Granlund (3-1=4), 10/20-10/27
Consecutive Games with an Assist	5 – Koivu (2-6=8), 11/13-11/21
Consecutive Games with a Point	10 – Granlund (6-7=13), 10/13-11/3
Most Saves, Game	52 – Dubnyk, 10/13 vs. CAR

INJURY	DATE OF INJURY	GAMES OUT	RETURN
Illness	4/4/19	2	
ACL and meniscus tear	2/5/19	29	
Ruptured Right Pectoralis Muscle	12/15/18	50	
Lower Body	3/22/19	4	4/2
Lower Body	3/11/19	7	3/29
Upper Body	3/7/19	2	3/14
Lower Body	2/12/19	12	3/11
Lower Body	2/26/19	1	3/3
Upper Body	2/12/19	6	Traded to WPG 2/25
Lower Body	2/1/19	8	2/19
Illness	2/5/19	1	2/7
Lower Body	1/7/19	9	2/1
Illness	1/20/19	1	1/23
Upper Body	12/27/18	2	1/3
Illness	12/15/18	1	12/18
Lower Body	12/6/18	4	12/18
Illness	11/27/18	1	11/29
Illness	11/23/18	1	11/27
Illness	11/15/18	1	11/17
Lower Body	11/6/18	3	11/12
Illness	11/6/18	1	11/8
Lower Body	10/16/18	7	11/6
Lower Body	10/13/18	6	10/27
ACL tear in left knee	3/4/18	2	Assigned to Iowa 10/7
	Illness ACL and meniscus tear Ruptured Right Pectoralis Muscle Lower Body Lower Body Upper Body Lower Body Upper Body Lower Body Illness	Illness	Illness

OTAL MAN GAMES LOST 16



# 2018-19 TRANSACTIONS

# THE LAST TIME...



#### IIIIV

- 7/30/19 Relieved General Manager Paul Fenton of his duties
- 7/16/19 Re-signed LW Ryan Donato to a two-year contract, D Carson Soucy to a one-year, two-way contract and C Nico Sturm to a one-year, two-way contract
- 7/1/19 Agreed to terms with RW Mats Zuccarello on a five-year contract, RW Ryan Hartman on a two-year contract and C Gabriel Dumont and C Luke Johnson on two-year, two-way contracts

#### JUNE

- 6/25/19 Named Matt Hendricks Assistant Director of Player Development
- 6/24/19 Agreed to terms with D Brad Hunt on a two-year contract
- 6/22/19 Selected F Vladislav Firstov, G Hunter Jones, F Adam Beckman, F Matvey Guskov, D Marshall Warren, F Nikita Nesterenko and G Filip Lindberg in 2019 NHL Entry Draft
- 6/22/19 Acquired 75th selection (Adam Beckman) in the 2019 NHL Entry
  Draft from the Nashville Predators in exchange for a third round
  selection in the 2020 NHL Entry Draft
- 6/22/19 Acquired 59th selection (**Hunter Jones**) in the 2019 NHL Entry Draft from the Carolina Hurricanes in exchange for the 73rd (Patrik Puistola) and 99th (Cade Webber) selections in the 2019 NHL Entry Draft
- 6/21/19 Selected F Matthew Boldy in the 2019 NHL Entry Draft

#### MAY

5/10/19 Signed F Gerald Mayhew to a two-year, two-way contract

#### **APRIL**

- 4/17/19 Signed F Brandon Duhaime to a two-year, entry-level contract
- 4/17/19 Named Chris O'Hearn Director of Hockey Operations
- 4/9/19 Reassigned LW Ryan Donato, F Jordan Greenway and F Luke
  Kunin to lowa (AHL)
- 4/1/19 Signed F Nico Sturm to one-year, entry-level contract
- 4/1/19 Reassigned F Matt Read to Iowa (AHL)

### MARCH

- 3/21/19 Recalled F Matt Read from Iowa (AHL)
- 3/19/19 Signed F Alexander Khovanov to a three-year, entry-level contract
- 3/18/19 Signed G Mat Robson to a two-year, entry-level contract
- 3/18/19 Reassigned F Matt Read to Iowa (AHL)
- 3/17/19 Recalled F Matt Read from Iowa (AHL) under emergency conditions
- 3/9/19 Reassigned F Matt Read to Iowa (AHL)
- 3/8/19 Recalled F Matt Read from lowa (AHL) under emergency conditions
- 3/7/19 Reassigned F Matt Read to Iowa (AHL)
- 3/6/19 Recalled F **Matt Read** from lowa (AHL) under emergency conditions
- 3/5/19 Reassigned F Matt Read to Iowa (AHL)
- 3/5/19 Signed F **Connor Dewar** to a three-year, entry-level contract
- 3/4/19 Recalled F **Matt Read** from lowa (AHL) under emergency conditions
- 3/3/19 Reassigned F Matt Read to Iowa (AHL)
- 8/1/19 Recalled F **Matt Read** from lowa (AHL) under emergency conditions

#### **FEBRUARY**

- 2/25/19 Agreed to terms with C **Eric Staal** on a two-year contract
- 2/25/19 Acquired F **Kevin Fiala** from the Nashville Predators in exchange for F **Mikael Granlund**
- 2/25/19 Acquired 2020 seventh-round draft pick from the Winnipeg Jets in exchange for F Matt Hendricks
- 2/21/19 Recalled F J.T. Brown from Iowa (AHL)
- 2/20/19 Acquired F Ryan Donato and a conditional fifth-round selection in the 2019 NHL Entry Draft from the Boston Bruins in exchange for F Charlie Coyle.
- 2/19/19 Reassigned F Cal O'Reilly to Iowa (AHL)
- 2/18/19 Reassigned F **Kyle Rau** to Iowa (AHL) and recalled F **Cal O'Reilly** from Iowa (AHL)
- 2/6/19 Recalled F Joel Erikson Ek from Iowa (AHL)
- 2/4/19 Recalled F Luke Kunin and F Kyle Rau from Iowa (AHL) and assigned F J.T. Brown and D Nate Prosser to Iowa

#### **JANUARY**

- 1/30/19 Acquired D Michael Kapla from New Jersey in exchange for D Ryan Murphy
- 1/25/19 Claimed D Anthony Bitetto off waivers from Nashville
- 1/24/19 Reassigned F Joel Eriksson Ek and F Luke Kunin to Iowa (AHL)
- 1/21/19 Acquired D **Brad Hunt** and a sixth-round selection in the 2019 NHL Entry Draft from the Vegas Golden Knights in exchange for Minnesota's 2019 conditional fifth-round pick
- 1/21/19 Reassigned D Louie Belpedio to Iowa (AHL)
- 1/18/19 Recalled D Louie Belpedio from Iowa (AHL)
- 1/17/19 Acquired F Victor Rask from Carolina in exchange for F Nino Niederreiter
- 1/16/19 Acquired F **Pontus Aberg** from Anaheim in exchange for F **Justin**
- 1/8/19 Recalled F Joel Eriksson Ek from Iowa (AHL) and reassigned D Ryan Murphy to Iowa (AHL)
- 1/1/19 Recalled D Ryan Murphy from Iowa (AHL)
- 1/1/19 Reassigned D Matt Bartkowski to Iowa (AHL)

#### DECEMBER

- 12/29/18 Recalled D Matt Bartkowski from Iowa (AHL)
- 12/28/18 Assigned F Joel Eriksson Ek to Iowa (AHL)
- 12/9/18 Recalled F Luke Kunin from Iowa (AHL)

#### NOVEMBER

- 11/23/18 Reassigned G Kaapo Kahkonen to lowa (AHL)
- 11/23/18 Recalled G **Kaapo Kahkonen** under emergency conditions from lowa (AHL)
- 11/21/18 Acquired D **Stepan Falkovsky** from the Los Angeles Kings in exchange for F **Pavel Jenys**
- 11/11/18 Reassigned F Matt Read to Iowa (AHL)
- 11/8/18 Recalled F Matt Read from Iowa (AHL)
- 11/4/18 Recalled D Nate Prosser from Iowa (AHL)
- 11/2/18 Assigned D **Nate Prosser** to Iowa (AHL) on Conditioning
- 11/1/18 Signed F Colton Beck to a two-year, two-way contract


THE LAST TIME:	HOME	ROAD
Recorded a shutout	4/2/18, 3-0 vs. EDM (Dubnyk, 22 saves)	3/7/19, 3-0 at TB (Dubnyk, 25 saves)
Were shut out	4/4/19, 3-0 vs. BOS (Halak, 26 saves)	4/6/19, 3-0 at DAL (Bishop, 24 saves)
Won a 1-0 game	11/17/16, 1-0 vs. BOS (Dubnyk, 25 saves)	1/7/19, 1-0 at MTL (Dubnyk, 32 saves)
Lost a 1-0 game	3/25/19, 1-0 vs. NSH (Saros, 29 saves)	3/2/17, 1-0 at CBJ (Dubnyk, 39 saves)
Won by 5 or more goals	4/2/19, 5-1 win vs. WPG	3/23/19, 5-2 win at COL
Lost by 5 or more goals	2/15/19, 5-4 OT loss vs. NJ	3/23/19, 5-1 loss at CAR
Overcame 2-goal deficit to win	11/23/18 vs. WPG (down 2-0 in 2nd, 4-2 win)	1/3/19 at TOR (down 2-0 in 1st, 4-3 win)
Overcame 3-goal deficit to win	11/16/17 vs. NSH (down 3-0 in 2nd, 6-4 win)	10/8/15 at COL (down 4-1 in 3rd, 5-4 win)
Overcame 4-goal deficit to win	1/9/10 vs. CHI (down 5-1 in 3rd, 6-5 SO win)	Never
Surrendered 2-goal lead in loss	2/12/19 vs. PHI (ahead 3-1 in 2nd, 5-4 loss)	1/14/19 at PHI (ahead 2-0 in 1st, 7-4 loss)
Surrendered 3-goal lead in loss	2/15/19 vs. NJ (ahead 4-1 in 2nd, 5-4 OTL)	10/27/14 at NYR (ahead 3-0 in 3rd, 5-4 loss)
Had a penalty shot	12/20/16, Staal vs. Varlamov (unsuccessful)	11/6/17, Granlund vs. Rask (unsuccessful)
Scored on a penalty shot	3/22/14, Coyle vs. Howard	12/16/14, Niederreiter vs. Raanta
Allowed a penalty shot goal	3/11/19, Couture vs. Dubnyk	1/21/14, Jordie Benn vs. Kuemper
Had a hat trick	2/27/18, Staal vs. STL (8-3 win)	3/9/17, Zucker at TB (3-0 win)
Allowed a hat trick	1/12/19, Bertuzzi vs. DET (5-2 loss)	1/14/19, Van Riemsdyk at PHI (7-4 loss)
Scored a shorthanded goal	12/11/18, Coyle vs. MTL (7-1 win)	1/8/18, Granlund at LA (3-1 win)
Allowed a shorthanded goal	4/2/19, Trouba vs. WPG (5-1 win)	3/31/17, Faksa at DAL (4-1 loss)
Scored an empty net goal	3/16/19, Brown vs. NYR (5-2 win)	3/9/17, Zucker at TB (3-0 win)
Allowed an empty net goal	4/4/19, Senyshyn vs. BOS (3-0 loss)	3/31/19, Archibald, Hinostroza at ARI (4-0 loss)
Did not record penalty	2/14/17 vs. ANA (1-0 loss)	11/6/18 at SJ (4-3 loss)
Opponent did not record penalty	3/6/07 vs. SJ (3-0 loss)	11/12/15 at CAR (3-2 OT win)
Played in a penalty free game	Never	11/30/13 at COL (3-2 SO loss)
Won an overtime game	2/24/19 vs. STL (Donato)	12/10/17 at SJ (Niederreiter)
Lost an overtime game	3/17/19 vs. NYI (Nelson)	4/5/18 at LA (Brown)
Won a shootout	1/15/19 vs. LA (Zucker)	1/30/18 at CBJ (Parise)
Lost a shootout	3/3/19 vs. NSH (Johansen)	3/5/19 at NSH (Johansen)
Recorded 20+ shots in a period	4/2/18 vs. EDM (21 in 3rd, 3-0 win)	11/3/18 at STL (20 in 2nd, 5-1 win)
Allowed 20+ shots in a period	1/12/19 vs. DET (21 in 2nd, 5-2 loss)	10/30/18 at EDM (22 in 1st, 4-3 win)
Recorded O shots in a period	1/10/19 vs. WPG (0 in 3rd, 3-2 win)	11/08/01 at BOS (0 in 3rd, 5-3 win)
Allowed O shots in a period	3/3/13 vs. EDM (0 in 2nd, 4-2 win)	Never
Recorded 50 or more shots	Record is 48 vs. COL 10/9/14	Record is 48 at CHI 12/27/18; at WPG 3/19/17 3/17/11 at SJ
Surrendered 50 or more shots	10/13/18 vs. CAR (57 in 5-4 OT loss)	Record is 56 at BOS (11/8/01)



# 2017-18 MINNESOTA WILD

# **2017-18 GAME-BY-GAME**





#	POS	PLAYER			GP	TOI/G	G	Α	PTS	+/-	PIM	PP	SH	G	N SI	OG	SH%
12	C	ERIC STAAL			82	17:48	42	34	76	8	42	11	2		4 2	41	17.4
64	RW	MIKAEL GRANLUND			77	18:46	21	46	67	13	18	7	1		2 1	93	10.9
16	LW	JASON ZUCKER			82	16:57	33	31	64	8	44	7	1		7 2	22	14.9
20	D	RYAN SUTER			78	26:46	6	45	51	-1	34	1	0		2 1	49	4.0
24	D	MATT DUMBA			82	18:29	14	36	50	15	41	2	0		4 1	76	8.0
9	C	MIKKO KOIVU			82	18:29	14	31	45	9	46	3	0		2 1	70	8.2
3	С	CHARLIE COYLE			66	16:31	11	26	37	8	18	0	1		1 1	17	9.4
46	D	JARED SPURGEON			61	24:32	9	28	37	-6	8	3	0		2 1	10	8.2
22	RW	NINO NIEDERREITER			63	16:31	18	14	32	14	36	7	0		4 1	33	13.5
11	LW	ZACH PARISE			42	17:04	15	9	24	0	14	2	0		4 1	19	12.6
17	LW	MARCUS FOLIGNO			77	10:51	8	15	23	2	72	1	0		2	79	10.1
26	LW	DANIEL WINNIK			81	13:34	6	17	23	5	27	0	0		0	82	7.3
7	С	MATT CULLEN			79	11:53	11	11	22	-1	20	0	0		1 1	04	10.6
63	LW	TYLER ENNIS			73	11:58	8	14	22	-1	12	2	0		3 1	15	7.0
25	D	JONAS BRODIN			73	21:36	6	15	21	23	30	0	0		1	77	7.8
14	С	JOEL ERIKSSON EK*			75	12:46	6	10	16	2	22	0	0		0 1	24	4.8
39	D	NATE PROSSER			56	13:27	3	6	9	8	19	0	1		1 :	27	11.1
23	D	GUSTAV OLOFSSON*			41	12:46	0	8	8	0	14	0	0		0 :	22	0.0
59	RW	ZACK MITCHELL*			23	10:32	3	2	5	-2	4	1	0		1	17	17.6
6	D	RYAN MURPHY			21	19:00	2	3	5	8	16	1	0		0 :	25	8.0
19	С	LUKE KUNIN*			19	12:58	2	2	4	-3	13	0	1		0 ;	32	6.3
36	D	NICK SEELER*			22	14:32	0	4	4	10	21	0	0		0	17	0.0
47	D	LOUIE BELPEDIO*			1	15:47	0	2	2	1	0	0	0		0	0	0.0
41	С	LANDON FERRARO			2	4:25	1	0	1	1	0	0	0		0	3	33.3
18	LW	JORDAN GREENWAY*			6	11:26	0	1	1	0	0	0	0		0	4	0.0
37	С	KYLE RAU*			3	11:01	0	1	1	0	0	0	0		0	4	0.0
82	С	JUSTIN KLOOS*			1	8:39	0	0	0	0	2	0	0		0	0	0.0
18	С	CAL O'REILLY			1	8:16	0	0	0	0	0	0	0		0	1	0.0
60	D	CARSON SOUCY*			3	14:50	0	0	0	-2	2	0	0		0	4	0.0
#	GOALT	ENDER	GP	W	L	OT	SA	GA	GAA		SV	SV%	SO	Α	PIM		MIN
40	10 DEVAN DUBNYK			35	16	7	1769	145	2.52	16	24	.918	5	3	12		3450
32	VIEA	STALOCK	28	23	10	10	727	71	2 85	7	16	910	1	Λ	Λ		1/195

*	Rookia	

GAME	DATE	OPPONENT	RESULT	W		OT RE	CORD	PTS	DIVISION/ Conf. Rank	WILD GOALS (By #)	WILD Goaltenders	ATT
1	10/5	@ DET	2-4		L		0-1-0	0	6th/12th	14,10	Dubnyk	19,51
3	10/7 10/12	@ CAR @ CHI	4-5 5-2	W	_L_	S0	0-1-1 1-1-1	3	4th/t-10th 6th/t-10th	16p,10,12,9 12,10,16p,10,9	Stalock Dubnyk	*18,68
4	10/12	CBJ	4-5		L	OT	1-1-2	4	t-6th/t-10th	12,63p,41,63p	Dubnyk	*19,06
5	10/20	@ WPG	3-4		L		1-2-2	4	7th/t-13th	10,9,17p	Dubnyk	*15,32
7	10/21	@ CGY VAN	4-2 0-1	W			2-2-2	6	7th/t-12th	10p,20,46,26	Stalock	18,43
8	10/24	NYI	6-4	W			2-3-2 3-3-2	<u>6</u> 8	7th/13th 7th/t-12th	17,16,12s,19s,59,25	Dubnyk Dubnyk	*18,69
9	10/28	PIT	2-1	W			4-3-2	10	t-6th/t-10th	26,9	Dubnyk	*19,064
10	10/31	WPG	1-2	111	L		4-4-2	10	7th/13th	19	Stalock	*18,81
11	11/2	MTL CHI	6-3 0-2	W			5-4-2 5-5-2	12	t-6th/t-12th 7th/13th	7,22,63,20,46p,17	Dubnyk Dubnyk	*18,924
13	11/6	@ BOS	3-5		ī		5-6-2	12	7th/13th	22,64,12s	DUBNYK/Stalock	*1756
14	11/8	@ TOR	2-4		L		5-7-2	12	7th/13th	16,16p	Dubnyk	*19,049
15 16	11/9	@ MTL @ PHI	3-0 1-0	W			6-7-2 7-7-2	14	7th/13th 7th/13th	16s,16,16 16	Dubnyk Dubnyk	*21,302 19,309
17	11/14	PHI	3-0	W			8-7-2	18	t-5th/t-10th	22,12,16	Dubnyk	*18,76
18	11/16	NSH	6-4	W			9-7-2	20	t-4th/t-6th	24,22p,20,12p,16,46	Dubnyk	*18,88
19 20	11/18 11/20	@ WSH NJ	1-3 3-4		<u> </u>	OT TO	9-8-2 9-8-3	20	6th/t-10th t-5th/t-9th	22p 22p,64p,64	Stalock	*18,500 *19,04
21	11/20	@ BUF	5-4	W	L		0-8-3	23	t-4th/t-8th	63,64,22p,22,64p	Dubnyk Dubnyk	17,41
22	11/24	COL	3-2	W		SO 1	1-8-3	25	4th/t-6th	16,22p	Stalock	*19,084
23	11/25	@ STL	3-6		<u> </u>		1-9-3	25	t-4th/t-9th	3s,59p,12p	Dubnyk	18,610
24 25	11/27 11/30	@ WPG VGK	2-7 4-2	W	L		-10-3	25 27	t-5th/t-10th 6th/11th	16,10 64,25,12,12	Stalock Dubnyk	*15,32 *19,08
26	12/2	STL	2-1	W			-10-3	29	t-5th/t-9th	20,24	Dubnyk	*19,10
27	12/5	@ LA	2-5		L		-11-3	29	t-5th/t-9th	3,63	Dubnyk	*18,230
28	12/8 12/10	@ ANA @ SJ	3-2 4-2	W			-11-3 -11-3	31	t-5th/t-10th t-4th/t-8th	16,59,24 6p,12,12,22	Dubnyk Stalock	16,47 17,20
30	12/10	CGY	2-1	W			i-11-3	35	t-4th/t-6th	ор,12,12,22 7	Dubnyk/STALOCK	*18,76
31	12/14	TOR	2-0	W		17	-11-3	37	t-4th/t-6th	63,64	Stalock	*18,85
32	12/16	EDM	2-3		Ļ		-12-3	37	t-4th/t-7th	24,24	Stalock	*19,03
33	12/17 12/19	@ CHI @ OTT	1-4 6-4	W	_L_	1/	'-13-3 3-13-3	37 39	6th/t-9th t-4th/t-6th	24 12,10,9,39,25,12p	Stalock Stalock	*21,81 13,80
35	12/22	@ FLA	2-4	***	L		3-14-3	39	t-5th/t-8th	20p,26	Stalock	13,25
36	12/23	@ TB	0-3		L		3-15-3	39	t-5th/t-9th		Stalock	*19,092
37 38	12/27 12/29	NSH	4-2 4-2	W		19	)-15-3 )-15-3	41	5th/8th 5th/8th	46,12,64p,16 64,64p,24,64	Stalock	*19,10 *19,14
39	12/30	@ NSH	0-3	-11			)-16-3	43	5th/9th	04,04p,24,04	Dubnyk Stalock	*17,45
40	1/2	FLA	5-1	W		21	-16-3	45	5th/9th	7,7,12,12,3	Dubnyk	*19,029
41	1/4	BUF	6-2	W		22	-16-3	47	5th/t-7th	22,26,22p,22,9,3	Dubnyk	*19,01
42	1/6	@ COL CGY	2-7 2-3		+		2-17-3 2-17-4	47	t-5th/t-8th t-5th/t-7th	12,12p 64,46	Dubnyk Stalock	*18,040 *19,01
44	1/10	@ CHI	2-1	W			17-4	50	5th/7th	25,20	Dubnyk	*21,72
45	1/13	WPG	4-1	W			-17-4	52	4th/t-6th	64p,16,24,24	Dubnyk	*19,20
46	1/14	TB	2-3 5-3	W	L		-17-5 -17-5	53 55	4th/t-6th t-5th/t-7th	16p,26 46p,11,39,17,16	Dubnyk Dubnyk	*18,92 *19,00
48	1/22	OTT	3-1	W			i-17-5	57	t-5th/t-7th	11,16,64p	Stalock	*18,90
49	1/25	@ PIT	3-6		L	26	-18-5	57	t-5th/t-8th	12,64p,25	DUBNYK/Stalock	*18,45
50	1/30	@ CBJ	3-2	W			-18-5	59	5th/t-6th	16p,3	Dubnyk	17,73
51 52	2/2	@ DAL	5-2 1-6	W			3-18-5 3-19-5	61	5th/7th 5th/t-7th	12p,3,63,46p,12 16	Dubnyk STALOCK/Dubnyk	*19,05 *18,53
53	2/6	@ STL	6-2	W			-19-5	63	5th/7th	22,17,9p,16,24,12p	Dubnyk	17,82
54	2/8	ARI	3-4		L		19-6	64	5th/t-6th	12,7,4	Dubnyk	*18,81
55 56	2/10	NYR NYR	3-0	W			)-19-6 19-6	66	5th/t-6th 5th/t-6th	3,9p,3 12,11,17	<u>Dubnyk</u> Dubnyk	*19,22 *18,88
57	2/15	WSH	2-5		L		-20-6	68	5th/t-7th	22,12p	Dubnyk	*19,02
58	2/17	ANA	2-3		L		-20-7	69	5th/t-7th	9,16	Dubnyk	*19,19
59 60	2/19	@ NYI @ NJ	5-3 4-2	W			2-20-7 3-20-7	71	5th/t-7th 4th/t-6th	14,7,16,63,16 4,14,10,12	Dubnyk Stalock	15,342 13,310
61	2/23	@ NYR	4-2	W			-20-7	75	3rd/4th	64,12,12p,64	Dubnyk	*18.00
62	2/25	SJ	3-2	W		OT 35	-20-7	77	3rd/4th	7,12,46	Dubnyk	*19,10
63	2/27	STL	8-3	W			-20-7	79	3rd/4th	16p,64,64,12p,9,46,12,12	Dubnyk	*19,26
65	3/1	@ ARI @ COL	3-5 1-7		<u> </u>		i-21-7 i-22-7	79 79	3rd/4th 3rd/t-4th	11,9p,7 9	Stalock DUBNYK/Stalock	10,90 17,32
66	3/4	DET	4-1	W			-22-7	81	3rd/4th	12p,11,16,16	Dubnyk	*19,03
67	3/6	CAR	6-2	W		38	3-22-7	83	3rd/4th	12p,22,11p,26,12,7	Dubnyk	*19,01
68 69	3/9	@ VAN @ EDM	5-2 1-4	W			)-22-7 )-23-7	85 85	3rd/4th 3rd/4th	11,7,12,3,17	Dubnyk Dubnyk	17,91 *18,34
70	3/13	COL	1-5		L		1-23-7	85	3rd/4th	9	Dubnyk	*19,17
71	3/16	@ VGK	4-2	W		40	1-24-7	87	3rd/t-4th	16,3,24,11	Stalock	*18,29
72	3/17	@ ARI	3-1	W			-24-7 -24-8	89	3rd/t-4th 3rd/4th	22p,17,12	Dubnyk	13,73 *19.08
73 74	3/19	NSH	3-4 4-1	W	L		-24-8	90	3rd/4th 3rd/5th	11,12,14 14,22,16,11	Dubnyk Dubnyk	*19,08
75	3/25	BOS	1-2		L	OT 42	-24-9	93	3rd/5th	9	Stalock	*19,18
76	3/27	@ NSH	1-2	147	L		24-10	94	3rd/5th	12 C4+ 24+ 11 1C+ 11	Dubnyk	*17,42
77 78	3/29	@ DAL	5-2 1-4	W			24-10 25-10	96 96	3rd/5th 3rd/5th	64s,24p,11,16p,11 11p	Dubnyk Dubnyk	*19,35 *18,53
79	4/2	EDM	3-0	W			25-10	98	3rd/t-4th	11,11,14	Dubnyk	*19,18
80	4/4	@ ANA	1-3		L	44-	26-10	98	3rd/t-4th	24p	Dubnyk	*17,49
81	4/5	@ LA	4-5		- 1	OT 44-	26-11	99	3rd/5th	6,24,12,39s	Stalock	*18,23



# 2016-17 MINNESOTA WILD

# **2016-17 GAME-BY-GAME**





#	POS	PLAYER			GP	TOI/G	G	Α	PTS	+/-	PIM	PP	SH	GW	SOG	SH%
64	С	MIKAEL GRANLUND			81	18:49	26	43	69	23	12	7	3	4	177	14.7
12	С	ERIC STAAL			82	18:36	28	37	65	17	34	4	1	8	211	13.3
9	С	MIKKO KOIVU			80	19:07	18	40	58	27	34	2	0	4	139	12.9
22	RW	NINO NIEDERREITER			82	15:04	25	32	57	17	53	8	0	3	186	13.4
3	С	CHARLIE COYLE			82	16:42	18	38	56	13	36	4	0	5	159	11.3
29	RW	JASON POMINVILLE			78	14:14	13	34	47	2	4	0	0	2	176	7.4
16	LW	JASON ZUCKER			79	15:17	22	25	47	34	30	1	0	3	172	12.8
11	LW	ZACH PARISE			69	17:26	19	23	42	-3	30	6	0	4	194	9.8
20	D	RYAN SUTER			82	26:55	9	31	40	34	36	4	1	1	164	5.5
46	D	JARED SPURGEON			76	24:02	10	28	38	33	20	1	0	2	144	6.9
24	D	MATT DUMBA			76	20:20	11	23	34	15	59	6	0	1	131	8.4
56	С	ERIK HAULA			72	13:49	15	11	26	5	28	1	0	4	134	11.2
25	D	JONAS BRODIN			68	19:34	3	22	25	5	20	2	0	2	85	3.5
7	RW	CHRIS STEWART			79	10:23	13	8	21	3	94	0	0	0	82	15.9
19	С	MARTIN HANZAL			20	15:31	4	9	13	-2	10	1	0	0	43	9.3
6	D	MARCO SCANDELLA			71	18:20	4	9	13	-2	25	0	0	0	88	4.5
10	С	JORDAN SCHROEDER			37	9:47	6	7	13	5	0	0	0	0	37	16.2
44	С	TYLER GRAOVAC			52	9:50	7	2	9	7	10	0	0	2	48	14.6
5	D	CHRISTIAN FOLIN			51	14:56	2	6	8	10	26	0	0	0	39	5.1
14	С	JOEL ERIKSSON EK*			15	10:37	3	4	7	1	4	0	0	1	15	20.0
39	D	NATE PROSSER			39	12:44	2	5	7	0	12	0	0	0	20	10.0
23	D	GUSTAV OLOFSSON*			13	13:29	0	3	3	-1	2	0	0	0	7	0.0
21	С	RYAN WHITE			19	9:57	2	1	3	-8	14	0	0	0	17	11.8
47	С	CHRISTOPH BERTSCHY*			5	8:08	0	1	1	0	4	0	0	0	5	0.0
63	RW	KURTIS GABRIEL*			13	5:49	0	1	1	0	29	0	0	0	3	0.0
4	D	MIKE REILLY*			17	12:23	1	0	1	1	2	0	0	0	19	5.3
42	С	PATRICK CANNONE*			3	7:53	0	0	0	0	0	0	0	0	2	0.0
59	RW	ZACK MITCHELL*			11	8:26	0	0	0	-1	0	0	0	0	10	0.0
53	RW	ALEX TUCH*			6	10:42	0	0	0	-3	0	0	0	0	8	0.0
ш	COALT	TNDED	GP	w	1	ОТ	CA	GA	CAA		cv	CUO/	co	۸ ۲	IM.	MIN
				40	19	5	<b>SA</b> 1842	141	<b>GAA</b> 2.25		<b>SV</b> 701	.923	<b>SO</b> 5	A F	PIM 10	MIN 3758
_	D DEVAN DUBNYK		65	40	19		1842	141	2.23		101	.923	5	0	10	3/38

40	D DEVAN DUBNYK	65	40	19	5	1842	141	2.25	1701	.923	5	0	10	3758
3	5 DARCY KUEMPER	18	17	8	5	562	55	3.13	507	.902	0	1	4	1053
32	2 ALEX STALOCK	2	1	1	0	54	3	1.51	51	.944	0	0	0	119
	11													

<sup>\*</sup> Rookie


-			12,12	-	there's	10,772	Comme I		- Transport		electrical and and	diameter
GAME	DATE	OPPONENT	RESULT	W	L	OT	RECORD	PTS	DIVISION/ Conf. Rank	WILD GOALS (By #)	WILD Goaltenders	ATT.
1	10/13	@ STL	2-3		L		0-1-0	0	t-4th/t-6th	20,3	Dubnyk	*19,673
2	10/15	WPG	4-3	W			1-1-0	2	t-2nd/t-5th	7,24p,12,25	Dubnyk	*19,024
3 4	10/18 10/20	TOR TOR	6-3 3-2	W			2-1-0 3-1-0	<u>4</u>	t-2nd/t-5th t-2nd/t-4th	56,29,3p,9,17,46 12,27,12	Kuemper Dubnyk	*18,644 *18,968
5	10/20	@ NJ	1-2	VV	L	OT	3-1-1	7	t-1st/t-3rd	14	Dubnyk	*16,514
- 6	10/23	@ NYI	3-6		L		3-2-1	7	2nd/4th	11,11.22	Kuemper	11,583
<del>7</del> 8	10/25	@ BOS @ BUF	5-0 4-0	W			4-2-1 5-2-1	9 11	t-1st/t-2nd 1st/2nd	3,7,20p,16,29 14,16,20,9	Dubnyk Dubnyk	*17,565 18,122
9	10/27	DAL	4-0	W			6-2-1	13	1st/2nd	64s,22,12p,44	Dubnyk	*19,031
10	11/1	BUF	1-2		L		6-3-1	13	t-1st/t-2nd	64p	Dubnyk	*18,864
11 12	11/5 11/10	@ COL @ PIT	0-1 4-2	W	L		6-4-1 7-4-1	13 15	3rd/5th t-3rd/t-6th	3p,22,12,29	Dubnyk Dubnyk	16,256 *18,458
13	11/12	@ PHI	2-3	-"	L		7-5-1	15	t-4th/t-7th	22,64	Dubnyk	19,591
14	11/13	@ 0TT	1-2	W		OT.	8-5-1	17	t-3rd/t-5th	20s,24	Kuemper	14,265
15 16	11/15	BOS	0-1 1-0	W	L		8-6-1 9-6-1	17 19	t-4th/t-7th t-4th/t-5th	64	Dubnyk Dubnyk	*19,048 *18.774
17	11/19	COL	2-3	-"	L		9-7-1	19	t-4th/t-6th	3p,44	Dubnyk	*19,238
18	11/21	@ DAL	2-3		L	OT.	9-7-2	20	t-4th/t-8th	22p,56	Kuemper	*18,532
19 20	11/23	WPG PIT	3-1 2-6	W			10-7-2 11-7-2	22	3rd/t-6th 3rd/5th	9,25p,11 3,22p,3,11p,64,22p	Dubnyk Dubnyk	*19,022 *19,212
21	11/26	@ STL	3-4	VV	L	SO	11-7-2	25	3rd/t-4th	9,56,3	Dubnyk	*19,396
22	11/29	@ VAN	4-5		L		11-8-3	25	t-3rd/t-6th	29,29,16,56	Kuemper	17,917
23	12/2	@ CGY @ EDM	2-3 2-1	W	L	SO OT	11-8-4 12-8-4	26 28	3rd/t-7th t-3rd/t-6th	7,9	Dubnyk	18,390
24 25	12/7	@ TOR	3-2	W		- 01	13-8-4	30	3rd/t-6th	3,9 16,7,12	Dubnyk Dubnyk	18,347 *18,944
26	12/9	EDM	3-2	W		S0	14-8-4	32	3rd/t-5th	24,16	Dubnyk	*19,019
27	12/11	STL	3-1	W			15-8-4	34	3rd/t-5th	24,22,64	Dubnyk	*18,363
28 29	12/13 12/15	FLA @ NSH	5-1 5-2	W			16-8-4 17-8-4	36 38	t-2nd/t-2nd t-2nd/t-2nd	11,56,12,9,16 25p,3,12,12,64	Dubnyk Dubnyk	*18,754 *17,113
30	12/17	ARI	4-1	W			18-8-4	40	2nd/2nd	20p,44,7,12	Kuemper	*19,036
31	12/20	COL	2-0	W			19-8-4	42	2nd/2nd	3p,9	Dubnyk	*19,018
32	12/22	@ MTL @ NYR	4-2 7-4	W			20-8-4 21-8-4	44	2nd/2nd 2nd/2nd	10,46,12s,16 64,9,22,6,16,24p,3	Dubnyk Kuemper	*21,288 *18,006
34	12/27	@ NSH	3-2	W		OT.	22-8-4	48	2nd/2nd	11p,7,46	Dubnyk	*17,141
35	12/29	NYI	6-4	W			23-8-4	50	2nd/2nd	6,7,46,10,56,64	Dubnyk	*19,252
36	12/31	@ SJ	2-4 5-4	W	L		23-9-4 24-9-4	50 52	2nd/2nd 2nd/2nd	64p,16 12p,11,12,9,9	Dubnyk Dubnyk	*19,307 *17,562
38	1/7	@ LA	3-4	VV	L	OT	24-9-5	53	2nd/2nd	9,3,11p	Kuemper	*18,230
39	1/8	@ ANA	2-1	W			25-9-5	55	2nd/2nd	24p,46	Dubnyk	15,645
40 41	1/12	@ DAL	7-1 5-4	W			26-9-5 27-9-5	57 59	2nd/2nd	5,12,10,22,16p,20p,22	Dubnyk Kuemper	*19,104 *18,532
42	1/14	@ CHI	3-4	W			28-9-5	61	t-1st/t-1st 1st/1st	9,12,24,7,16 22p,7,29	Dubnyk	*22,051
43	1/17	NJ	3-4		L		28-10-5	61	t-1st/t-1st	46p,16,56	Dubnyk	*19,051
44	1/19	ARI	4-3	W			29-10-5	63	1st/1st	12,22p,7,22p	Dubnyk	*19,027
45 46	1/21	NSH	5-3 2-4	W			30-10-5 30-11-5	65 65	1st/1st t-1st/t-1st	56,16,56,20,16 64,29	Dubnyk Kuemper	*19,288 *19,087
47	1/24	@ DAL	3-2	W		S0	31-11-5	67	1st/1st	29,9p	Dubnyk	17,877
48	1/26	STL	5-1	W			32-11-5	69	1st/1st	56,44,9p,22,64	Dubnyk	*19,064
49 50	2/1	@ EDM @ CGY	5-2 1-5	W	-		33-11-5 33-12-5	71 71	1st/1st 1st/1st	44,16,11,44,7 16	Kuemper Dubnyk	18,347 18,044
51	2/4	@ VAN	6-3	W			34-12-5	73	1st/1st	4,64,64s,11,9,64	Dubnyk	18,212
52	2/7	@ WPG	4-2	W			35-12-5	75	1st/1st	22,29,29,22	Dubnyk	*15,294
<u>53</u> 54	2/8 2/10	TB	3-4 2-1	W	L	OT SO	35-12-6 36-12-6	76 78	1st/1st 1st/1st	46,11,56 22p	Kuemper Dubnyk	*19,326 *19,178
55	2/12	DET	6-3	W		30	37-12-6	80	1st/1st	64p,22p,3,11,5,11p	Dubnyk	*19,141
56	2/14	ANA	0-1		L		37-13-6	80	1st/1st		Dubnyk	*19,047
<u>57</u> 	2/16	DAL NSH	3-1 5-2	W			38-13-6 39-13-6	82 84	1st/1st 1st/1st	20p,56,46 64p,16,9,16,12	Kuemper Dubnyk	*19,084
59	2/21	CHI	3-5	VV	L		39-13-6	84	1st/1st	64p,11,64p	Dubnyk	*19,333
60	2/27	LA	5-4	W		OT.	40-14-6	86	1st/1st	22,10,21,16,64	Dubnyk	*19,118
61	2/28	@ WPG @ CBJ	6-5 0-1	W			41-14-6	88	1st/1st	64,44,56p,6,21,16s	Kuemper/DUBNYK	*15,294
62	3/2	SJ	3-1	W			41-15-6 42-15-6	<u>88</u> 90	1st/1st 1st/1st	11p,12,12	Dubnyk Dubnyk	15,987 *19,168
64	3/7	STL	1-2		L		42-16-6	90	1st/1st	9	Dubnyk	*19,124
65	3/9	@ TB	1-4		L		42-17-6	90	1st/1st	6	Dubnyk	*19,092
<u>66</u> 67	3/10 3/12	@ FLA @ CHI	7-4 2-4	W			43-17-6 43-18-6	92 92	1st/1st 1st/1st	16,12,29,12,11,64,3 12,64	Kuemper/DUBNYK Dubnyk/KUEMPER	16,232 *22,147
68	3/14	@ WSH	2-4		Ĺ		43-19-6	92	2nd/2nd	24,12p	Dubnyk	*18,506
69	3/16	@ CAR	1-3		L		43-20-6	92	2nd/2nd	64s	Dubnyk	10,894
70 71	3/18	@ WPG	2-3 4-5		L	-	43-21-6 43-22-6	92 92	2nd/2nd 2nd/2nd	12,24p 3,64p,7,7	Dubnyk Dubnyk	*19,337 *15,294
72	3/21	SJ	3-2	W			44-22-6	94	2nd/2nd	24p,19,3	Dubnyk	*19,104
73	3/23	PHI	1-3		L		44-23-6	94	2nd/2nd	11	Dubnyk	*19,004
74 75	3/25 3/26	VAN @ DET	2-4 2-3		L	OT	44-24-6 44-24-7	94	2nd/2nd 2nd/2nd	20,12 12,39	Kuemper Dubnyk	*19,184 *20,027
76	3/28	@ DET WSH	2-3 4-5		- 1	0T	44-24-7	96	2nd/2nd 2nd/2nd	29,19,46,12	Dubnyk	*19,188
77	3/30	OTT	5-1	W			45-24-8	98	2nd/2nd	22,22,14,24p,29	Stalock	*19,044
78	4/1	@ NSH	0-3	147	L		45-25-8	98	2nd/2nd		Stalock	*17,113
	4/2	COL	5-2 5-3	W			46-25-8 47-25-8	100	2nd/2nd 2nd/2nd	19,46,56,11p,10 11,10,22,3,22	Dubnyk Dubnyk	*19,164
81	4/6	@ COL	4-3	W			48-25-8	104	2nd/2nd	16,39,22,64	Dubnyk	15,565
82	4/8	@ ARI	3-1	W			49-25-8	106	2nd/2nd	56,12p,19p	Kuemper	*17,490
ALL CAPS	indicates	decision, * indi	rates sell out	n_nowe	r_nlav	anal s_s	hort_handed	nal ne.	nenalty shot			



# 2015-16 MINNESOTA WILD

# 2015-16 GAME-BY-GAME





#	POS	PLAYER			GP	TOI/G	G	Α	PTS	+/-	PIM	PP	SH	GW	SOG	SH%
9	С	MIKKO KOIVU			82	19:56	17	39	56	6	40	10	1	2	141	12.1
11	LW	ZACH PARISE			70	19:18	25	28	53	-3	36	7	0	7	234	10.7
20	D	RYAN SUTER			82	28:36	8	43	51	10	30	3	1	2	188	4.3
64	С	MIKAEL GRANLUND			82	18:07	13	31	44	-12	20	2	1	3	160	8.1
22	RW	NINO NIEDERREITER			82	15:33	20	23	43	9	36	2	0	1	159	12.6
3	С	CHARLIE COYLE			82	17:18	21	21	42	1	16	2	0	4	140	15.0
26	LW	THOMAS VANEK			74	15:37	18	23	41	-10	22	6	0	5	146	12.3
29	RW	JASON POMINVILLE			75	16:22	11	25	36	10	12	3	0	2	187	5.9
56	С	ERIK HAULA			76	12:44	14	20	34	21	24	0	2	2	99	14.1
46	D	JARED SPURGEON			77	22:41	11	18	29	11	14	5	0	2	122	9.0
24	D	MATT DUMBA			81	16:50	10	16	26	1	38	6	0	3	152	6.6
16	LW	JASON ZUCKER			71	15:35	13	10	23	-4	20	0	1	1	158	8.2
6	D	MARCO SCANDELLA			73	20:42	5	16	21	6	22	2	0	0	126	4.0
14	RW	JUSTIN FONTAINE			60	11:51	5	11	16	3	20	0	0	1	54	9.3
18	LW	RYAN CARTER			60	11:08	7	5	12	-3	48	0	1	0	62	11.3
25	D	JONAS BRODIN			68	20:25	2	5	7	-5	18	0	0	0	58	3.4
7	LW	CHRIS PORTER			61	9:38	4	3	7	-6	6	0	0	0	45	8.9
4	D	MIKE REILLY*			29	12:05	1	6	7	-4	8	0	0	0	27	3.7
19	С	JARRET STOLL			51	11:16	3	3	6	-4	16	0	0	0	23	13.0
5	D	CHRISTIAN FOLIN			26	14:35	0	4	4	-1	11	0	0	0	14	0.0
10	С	JORDAN SCHROEDER			26	9:25	2	2	4	2	2	0	0	0	30	6.7
12	RW	DAVID JONES			16	11:09	2	1	3	1	0	0	0	0	17	11.8
39	D	NATE PROSSER			54	11:23	0	3	3	1	39	0	0	0	20	0.0
27	С	ZAC DALPE			2	10:15	1	0	1	0	0	0	0	0	3	33.3
47	С	CHRISTOPH BERTSCHY*			3	6:57	0	0	0	0	0	0	0	0	3	0.0
54	RW	BRETT BULMER			3	6:43	0	0	0	-1	7	0	0	0	2	0.0
63	RW	KURTIS GABRIEL*			3	4:30	0	0	0	1	10	0	0	0	1	0.0
44	С	TYLER GRAOVAC*			2	11:37	0	0	0	-1	0	0	0	0	2	0.0
23	D	GUSTAV OLOFSSON*			2	9:12	0	0	0	0	0	0	0	0	1	0.0
28	D	TYSON STRACHAN			2	7:33	0	0	0	1	0	0	0	0	0	0.0
#	GOALT	ENDER	GP	W	L	OT	SA	GA	GAA		SV SI	1%	SO	A P	IM	MIN

# GOALTENDER	GP	W	L	OT	SA	GA	GAA	SV	SV%	SO	Α	PIM	MIN
40 DEVAN DUBNYK	67	32	26	6	1,829	150	2.33	1,679	0.918	5	0	8	3,861
35 DARCY KUEMPER	21	6	7	5	507	43	2.43	464	0.915	2	0	2	1,063

<sup>\*</sup> Rookie

-			120	-		20771	or and					and the same
GAME	DATE	OPPONENT	RESULT	W	L	OT	RECORD	PTS	DIVISION/ CONF. RANK	WILD GOALS (By #)	WILD Goaltenders	ATT.
1	10/8	@ COL	5-4	W			1-0-0	2	t-1st/t-1st	11,11,22,26,11p	Dubnyk	*18,007
2	10/10	STL	3-2	W			2-0-0	4	t-1st/t-1st	3,11p,3	Dubnyk	*19,096
<u>3</u> 4	10/15 10/16	@ ARI @ LA	4-3 1-2	W	_	OT	3-0-0 3-0-1	- 6 7	t-1st/t-2nd 3rd/t-4th	11p,26,9s,64 9p	Dubnyk Kuemper	12,029 *18,230
- 5	10/18	@ ANA	1-2		L	UI	3-1-1	7	5th/7th	22	Dubnyk	16,784
6	10/22	CBJ	3-2	W			4-1-1	9	4th/4th	11,22,26p	Dubnyk	*18,650
7	10/24	ANA	3-0	W			5-1-1	11	t-3rd/t-3rd	24,26,18s	Dubnyk	*19,034
<u>8</u> 9	10/25 10/27	@ WPG EDM	4-5 4-3	W	L_		5-2-1 6-2-1	11	t-3rd/t-3rd t-2nd/t-2nd	16,9p,14,11 20,6p,20,3	Kuemper/DUBNYK Dubnyk	*15,294 *18,936
10	10/30	CHI	5-4	W			7-2-1	15	t-2nd/t-2nd	16,18,3,46p,22	Dubnyk	*19,140
11	10/31	@ STL	2-3		_L	OT_	7-2-2	16	t-3rd/t-3rd	16,56	Dubnyk	17,728
12	11/5	NSH TB	1-0	W			7-3-2 8-3-2	16 18	5th/t-5th t-3rd/t-3rd	6p,24p 46	Dubnyk Dubnyk	*19,024 *19,066
14	11/10	WPG	5-3	W			9-3-2	20	t-3rd/t-3rd	22,26,56s,26,7	Dubnyk	*19,153
15 16	11/12	@ CAR @ DAL	3-2 2-3	W	_	OT OT	10-3-2 10-3-3	22	3rd/3rd t-2nd/t-2nd	16,26,16 22,6	Dubnyk Dubnyk	9,511 *18,532
17	11/17	@ PIT	3-4		t	UI	10-3-3	23	4th/5th	64,46p,9p	Dubnyk	*18,495
18	11/19	@ BOS	2-4		L		10-5-3	23	t-4th/t-5th	16,10	Dubnyk	*17,565
19 20	11/21	NSH VAN	4-0 2-3	W	_		11-5-3 11-6-3	25 25	t-3rd/t-4th 5th/7th	20p,64,25,26p 26p,3	Dubnyk Dubnyk	*19,056 *18,877
21	11/27	WPG	1-3		Ĺ		11-7-3	25	5th/7th	18	Dubnyk	*19,055
22	11/28	DAL	3-4		L	OT.	11-7-4	26	5th/8th	26,3,9	Kuemper	*19,024
23	12/1 12/3	@ CHI TOR	2-1 1-0	W			12-7-4 13-7-4	28 30	5th/t-6th t-3rd/t-4th	29,20 24p	Dubnyk Dubnyk	*21,580 *18,880
25	12/5	COL	3-0	W			14-7-4	32	t-3rd/t-4th	24,14,29	Dubnyk/KUEMPER	*19,173
26	12/7	@ COL	1-2		Ļ	OT.	14-7-5	33	t-3rd/t-4th	11	Kuemper	16,589
27	12/11 12/12	@ ARI @ SJ	1-2 2-0	W	L	OT_	14-7-6 15-7-6	34	5th/6th t-3rd/t-4th	46 11,9	Kuemper Kuemper	14,404 16,766
29	12/15	VAN	6-2	W			16-7-6	38	t-3rd/t-4th	26p,16,11p,9,20p,6	Kuemper	*18,804
30	12/17	NYR	5-2	W			17-7-6	40	t-3rd/t-4th	9,24p,29p,7,9	Dubnyk	*19,090
31	12/19 12/21	@ NSH DAL	2-3 3-6		+		17-8-6 17-9-6	40	4th/5th 4th/5th	11,16 46,3,22	Dubnyk Dubnyk	*17,117
33	12/22	MTL	2-1	W			18-9-6	42	4th/t-4th	29,3	Kuemper	*19,105
34	12/26 12/28	PIT	1-3 3-1	W	_L		18-10-6 19-10-6	42	4th/5th t-3rd/t-4th	16 3,9p,9	Dubnyk	*19,234 *19,110
35	12/31	@ STL	3-1	W			20-10-6	46	4th/5th	22,56,26	Dubnyk Dubnyk	*19,110
37	1/2	@ TB	2-3		L	S0	20-10-7	47	4th/5th	3,46	Dubnyk	*19,092
38	1/3	@ FLA @ CBJ	1-2 4-2	W	L		20-11-7	47	4th/5th 4th/5th	16 11.11.11.64	Dubnyk Dubnyk	15,426 12,411
40	1/7	PHI	4-2	VV	L	OT	21-11-8	50	4th/5th	6,16,11	Dubnyk	*19,125
41	1/9	@ DAL	2-1	W			22-11-8	52	4th/5th	18,26	Dubnyk	*18,532
42	1/10	NJ BUF	1-2 2-3		L		22-12-8 22-13-8	52 52	4th/5th 4th/5th	11 20s,26	Kuemper Dubnyk	*19,028 *19,034
44	1/15	WPG	0-1		Ĺ		22-13-8	52	4th/5th	203,20	Dubnyk	*19,222
45	1/16	@ NSH	0-3		Ļ		22-15-8	52	4th/5th	10	Dubnyk	*17,302
46	1/20	@ ANA @ LA	1-3 3-0	W	L		22-16-8 23-16-8	52 54	4th/5th 4th/5th	19 11p,3,56s	Dubnyk Kuemper	15,962 *18,230
48	1/23	@ SJ	3-4	-"-	L		23-17-8	54	5th/6th	7,3p,19	Kuemper	16,956
49	1/25	ARI	1-2		_L	S0	23-17-9	55	t-4th/t-5th	3 200 00-	Dubnyk	*19,020
50 51	2/2	@ NYI @ NYR	3-5 2-4		+		23-18-9	55 55	6th/8th 6th/t-8th	3,29,22p 18,24p	Dubnyk Dubnyk	13,331 *18,006
52	2/6	@ STL	1-4		Ĺ		23-20-9	55	6th/9th	24p	Dubnyk	*19,318
53 54	2/9	WSH	3-4			OT.	23-20-10 23-21-10	56 56	6th/9th 6th/9th	56,14,9p 3,20p,64	Kuemper Dubnyk	*19,087 *19,213
55	2/11	BOS	2-4		L		23-21-10	56	6th/t-9th	26,4	Kuemper	*19,191
56	2/15	@ VAN	5-2	W			24-22-10	58	6th/t-9th	11,46,14,3p,22	Dubnyk	18,437
57 58	2/17	@ CGY @ EDM	5-3 5-2	W			25-22-10 26-22-10	60	6th/9th 6th/9th	56,16s,9p,29,3 29p,24p,26,64,3	Dubnyk Kuemper	*19,289 *16,839
59	2/21	CHI	6-1	W			27-22-10	64	6th/9th	24,26p,22,29,18,56	Dubnyk	*50,426
60	2/23	NYI	1-4		L		27-23-10	64	6th/9th	7	Dubnyk	*19,085
61	2/25 2/26	@ PHI @ WSH	2-3 2-3		_ <u>L</u>		27-24-10 27-25-10	64	6th/9th 6th/9th	26p,64 9p,22	Dubnyk Kuemper	18,631 *18,605
63	2/28	FLA	3-1	W			28-25-10	66	6th/9th	3,56,29p	Dubnyk	*19,093
64	3/1	COL	6-3 2-1	W			29-25-10	68	t-5th/t-8th	22,29,56,3,3,22	Dubnyk	*19,107 *18.915
65	3/3	@ TOR @ BUF	3-2	W		SO	30-25-10 31-25-10	70 72	t-5th/t-8th 5th/8th	9p,64p 12,9p	Dubnyk Dubnyk	*19,070
67	3/6	STL	4-2		L		31-26-10	72	5th/8th	20,24	DUBNYK/Kuemper	*19,040
68	3/10	EDM MTI	1-2	W	L		31-27-10	72	6th/9th	11 22 64 64p 56	Kuemper	*19,058
69 70	3/12	@ MTL @ OTT	2-3	VV	L	OT.	32-27-10 32-27-11	74	t-5th/t-8th 5th/8th	22,64,64p,56 22,18,	Dubnyk Dubnyk	*21,288 *18,966
71	3/17	@ NJ	4-7		Ĺ		32-28-11	75	6th/9th	22p,46p,14,9	Dubnyk	15,114
72	3/19	@ CHI	3-2 3-2	W		S0 S0	33-28-11 34-28-11	77	6th/9th 6th/9th	12,16 56,22	Dubnyk	*19,044 *22,059
74	3/22	LA LA	2-1	W		30	35-28-11	81	5th/8th	56,9p	Dubnyk Dubnyk	*19,018
75	3/24	CGY	6-2	W			36-28-11	83	5th/8th	11,11,11p,46p,46p,22	Dubnyk	*19,032
<u>76</u> 77	3/26	@ COL CHI	4-0 4-1	W			37-28-11 38-28-11	85 87	5th/8th 5th/8th	11,10,11p,64s 19,46,56,22	Dubnyk Dubnyk	*18,007 *19,190
78	3/31	OTT	2-3	-17	L		38-29-11	87	5th/8th	11,56	Dubnyk	*19,032
79	4/1	@ DET	2-3		L		38-30-11	87	5th/8th	25,64	Dubnyk	*20,027
80 81	4/3	@ WPG SJ	1-5 0-3		<u> </u>		38-31-11 38-32-11	87 87	5th/8th 5th/8th	64	Dubnyk Dubnyk	*15,294 *19,061
82	4/9	CGY	1-2		Ė		38-33-11	87	5th/8th	27	Dubnyk/KUEMPER	*19,247
								ALL CAPS	indicates decisio	on, * indicates sell out, p-power-play		-nenalty shot

ALL CAPS indicates decision, \* indicates sell out, p-power-play goal, s-short-handed goal, ps-penalty shot



# 2014-15 MINNESOTA WILD

# **2014-15 GAME-BY-GAME**





#	POS	PLAYER			GP	TOI/G	G	Α	PTS	+/-	PIM	PP	SH	GW	SOG	SH%
11	LW	ZACH PARISE			74	19:11	33	29	62	21	41	11	0	3	259	12.7
29	RW	JASON POMINVILLE			82	18:17	18	36	54	9	8	3	0	4	252	7.1
26	LW	THOMAS VANEK			80	16:13	21	31	52	-6	37	5	0	2	171	12.2
9	С	MIKKO KOIVU			80	19:16	14	34	48	2	38	4	0	4	179	7.8
64	С	MIKAEL GRANLUND			68	17:54	8	31	39	17	20	0	0	2	99	8.1
20	D	RYAN SUTER			77	29:04	2	36	38	7	48	1	0	1	150	1.3
22	RW	NINO NIEDERREITER			80	14:33	24	13	37	2	28	6	1	5	149	16.1
3	С	CHARLIE COYLE			82	14:33	11	24	35	13	39	1	0	4	120	9.2
14	RW	JUSTIN FONTAINE			71	11:57	9	22	31	13	12	0	0	2	104	8.7
16	LW	JASON ZUCKER			51	15:04	21	5	26	-9	18	1	1	3	124	16.9
46	D	JARED SPURGEON			66	22:37	9	16	25	3	6	3	0	2	128	7.0
6	D	MARCO SCANDELLA			64	21:43	11	12	23	8	56	1	0	4	112	9.8
21	С	KYLE BRODZIAK			73	13:03	9	11	20	-6	47	0	1	0	86	10.5
25	D	JONAS BRODIN			71	24:10	3	14	17	21	8	0	0	1	95	3.2
55	D	MATT DUMBA*			58	15:01	8	8	16	13	23	2	0	2	86	9.3
56	С	ERIK HAULA			72	12:09	7	7	14	-7	32	1	0	1	92	7.6
18	С	RYAN CARTER			53	10:05	3	10	13	3	55	0	1	0	47	6.4
44	RW	CHRIS STEWART			20	15:31	3	8	11	4	25	0	0	0	39	7.7
24	LW	MATT COOKE			29	12:36	4	6	10	0	13	0	0	0	24	16.7
5					40	15:12	2	8	10	3	13	0	0	0	39	5.1
10	С	JORDAN SCHROEDER			25	10:51	3	5	8	9	2	0	0	0	48	6.3
39	D	NATE PROSSER			63	12:48	2	5	7	-1	32	0	0	1	38	5.3
27	LW	BRETT SUTTER			6	9:19	0	3	3	1	4	0	0	0	6	0.0
19	LW	STEPHANE VEILLEUX			12	7:42	1	1	2	0	10	0	0	1	9	11.1
2	D	KEITH BALLARD			14	12:03	0	1	1	-3	26	0	0	0	5	0.0
23	LW	SEAN BERGENHEIM			17	10:45	1	0	1	-4	6	0	0	0	24	4.2
4	D	STU BICKEL			9	5:26	0	1	1	1	46	0	0	0	3	0.0
7	D	JONATHON BLUM			4	9:52	0	1	1	-3	2	0	0	0	3	0.0
33	D	JORDAN LEOPOLD			18	13:19	0	1	1	1	8	0	0	0	17	0.0
44	D	JUSTIN FALK			13	9:08	0	0	0	-6	7	0	0	0	10	0.0
53	С	TYLER GRAOVAC*			3	9:13	0	0	0	0	0	0	0	0	4	0.0
#	# GOALTENDER		GP	W	L	OT	SA	GA	GAA		sv s	٧%	SO	A PI	M	MIN

# 6	GOALTENDER	GP	W	L	OT	SA	GA	GAA	SV	SV%	SO	Α	PIM	MIN
40 E	DEVAN DUBNYK	39	27	9	2	1064	68	1.78	996	.936	5	2	2	2,293
35 E	DARCY KUEMPER	31	14	12	2	718	68	2.60	650	.905	3	0	0	1,569
32 N	NIKLAS BACKSTROM	19	5	7	3	452	51	3.04	401	.887	0	0	2	1,005
33 J	OHN CURRY	2	0	0	1	25	5	4.17	20	.800	0	0	0	72

126

GAME	DATE	OPPONENT	RESULT	W	L OT	RECORD	PTS	DIVISION/	WILD GOALS	WILD Goaltenders	ATT.
1	10/9	COL	5-0	W		1-0-0	2	t-1st/t-1st	(BY #) 29.46.11.22.20	Kuemper	*19,098
2	10/9	@ COL	3-0	W		2-0-0	4	t-1st/t-1st	3,16,11	Kuemper	*18,139
3	10/17	@ ANA	1-2		L	2-1-0	4	4th/t-9th	16	Kuemper	*17,306
4	10/19	@ LA	1-2		L	2-2-0	4	5th/10th	24	Backstrom	*18,230
5	10/23	ARI	2-0	W		3-2-0	6	4th/9th	3,29	Kuemper	*18,551
6 7	10/25	TB @ NYR	7-2 4-5	W	1	4-2-0 4-3-0	8	4th/t-8th 4th/10th	6,9,56,16,11,46,16s 39,24,29,16	Kuemper Kuemper	*18,884 *18,006
8	10/28	@ BOS	4-3	W		5-3-0	10	4th/9th	22,11,14,6	Backstrom	*17,565
9	10/30	SJ	4-3	W	S0	6-3-0	12	3rd/t-6th	9,21,21	Kuemper	*18,633
10 11	11/1	PIT	4-1 1-4	W		7-3-0 7-4-0	14	t-1st/t-4th 5th/10th	64,55,26p,22p 22s	Kuemper Kuemper	*19,088 *18,788
12	11/4	@ OTT	0-3		l l	7-4-0	14	5th/10th	228	Backstrom	16,867
13	11/8	@ MTL	1-4		Ī.	7-6-0	14	5th/10th	29	Kuemper	*21,287
14	11/11	@ NJ	1-3	14/	L	7-7-0	14	t-5th/t-10th	188	Kuemper	14,256
15 16	11/13	@ DAL	6-3 2-1	W		8-7-0 9-7-0	16 18	t-5th/t-10th 5th/10th	18,22,21,22p,46p,22 56,64	Kuemper/BACKSTROM Kuemper	*18,925 17,543
17	11/16	WPG	4-3	W	OT.	10-7-0	20	5th/10th	22p,11,11,6	Backstrom/KUEMPER	*18,808
18	11/20	@ PHI	3-2	W		11-7-0	22	5th/10th	22p,6,16	Kuemper	*19,919
19 20	11/22	@ TB @ FLA	1-2 4-1	W	L	11-8-0 12-8-0	22	5th/10th	11 16,22,16,11	Kuemper	*19,204
21	11/24	LA LA	0-4	VV	1	12-8-0	24	4th/t-8th 5th/t-9th	10,22,10,11	Backstrom KUEMPER/Backstrom	*19,038
22	11/28	@ DAL	5-4	W	OT	13-9-0	26	5th/9th	22,16,64,26,6	Kuemper	*18,532
23	11/29	STL	2-3		L SO	13-9-1	27	5th/9th	9,11	Backstrom	*19,124
24 25	12/3 12/5	MTL ANA	2-1 4-5	W	1	14-9-1 14-10-1	29 29	5th/9th 5th/10th	16,29 9p,11p,25,14	Kuemper Kuemper	*19,034 *19,044
26	12/9	NYI	5-4	W	-	15-10-1	31	5th/10th	29p,9,56,26,22	Backstrom	*18,904
27	12/11	@ SJ	1-2		L	15-11-1	31	5th/10th	5	Kuemper	17,097
28 29	12/13 12/16	@ ARI @ CHI	4-3 3-5	W	SO	16-11-1 16-12-1	33	5th/10th 5th/10th	22,16,11	Backstrom	13,975 *21,472
30	12/17	BOS	2-3		L OT	16-12-1	33	5th/10th	26,22,6 21,29	Backstrom Backstrom	*18.841
31	12/20	NSH	5-6		L OT	16-12-3	35	5th/10th	16,11,6p,11p,26	Kuemper/BACKSTROM	*19,017
32	12/23	PHI	2-5		L	16-13-3	35	5th/10th	6,3p	Kuemper	*19,020
33	12/27 12/29	@ WPG	3-4 3-2	W	L OT	16-13-4 17-13-4	36 38	5th/10th 5th/10th	64,29,26p 18,14,6	Curry Kuemper	*19,177 *15,016
35	12/31	@ CBJ	1-3		L	17-14-4	38	6th/11th	11p	Kuemper	18,040
36	1/2	TOR	3-1	W		18-14-4	40	5th/10th	21,46,9p	Kuemper	*19,168
37 38	1/3	@ DAL SJ	1-7 3-4		L OT	18-15-4 18-15-5	40	6th/11th 6th/11th	26p 16,46,16	KUEMPER/Backstrom Kuemper	*18,532 *19,043
39	1/8	CHI	2-4		L	18-16-5	41	7th/12th	16,29p	Backstrom	*19,060
40	1/10	NSH	1-3		L	18-17-5	41	7th/12th	3	Backstrom	*19,052
41	1/11	@ CHI	1-4		L	18-18-5	41	7th/12th	24	Backstrom	*21,809
42	1/13	@ PIT @ BUF	2-7 7-0	W	L	18-19-5 19-19-5	41	7th/12th 7th/12th	25,14 11,26p,21s,55,46,24,56p	BACKSTROM/Curry Dubnyk	*18,642 18,963
44	1/17	ARI	3-1	W		20-19-5	45	7th/12th	3,16,11	Dubnyk	*19,111
45	1/19	CBJ	1-3		L	20-20-5	45	7th/12th	11p	Dubnyk	*19,064
46 47	1/20	@ DET @ EDM	4-5 2-1	W	L SO	20-20-6 21-20-6	46	7th/12th 7th/12th	9p,11p,26,11 22,3	Dubnyk/KUEMPER Dubnyk	*20,027 *16,839
48	1/29	@ CGY	1-0	W		22-20-6	50	7th/12th	11	Dubnyk	*19,289
49	2/1	@ VAN	4-2	W		23-20-6	52	7th/12th	11,46p,26,16	Dubnyk	18,438
50 51	2/3	COL	3-0 1-0	W		24-20-6 25-20-6	54 56	6th/10th 5th/9th	9,16,64	Dubnyk	*19,104 *19,244
52	2/9	VAN	5-3	W		26-20-6	58	5th/9th	3 10,29p,22,20p,21	Dubnyk Dubnyk	*18,804
53	2/10	@ WPG	1-2		L OT	26-20-7	59	5th/9th	29	Dubnyk	*15,016
54	2/12	FLA CAR	2-1	W		27-20-7	61	5th/9th	29,11p	Dubnyk	*19,055
55 56	2/14	@ VAN	6-3 2-3	W	1	28-20-7 28-21-7	63	5th/9th 5th/10th	26,26,10,39,56,11 22,22	Dubnyk Dubnyk	*19,220 18,465
57	2/18	@ CGY	3-2	W	OT	29-21-7	65	5th/10th	14,55,9	Dubnyk	19,277
58	2/20	@ EDM	4-0	W		30-21-7	67	5th/9th	14,22,10,14	Dubnyk	*16,839
59 60	2/22	DAL EDM	6-2 1-2	W	1	31-21-7 31-22-7	69	5th/7th 5th/8th	11,9,19,55p,64,11 26	Dubnyk Dubnyk	*18,754 *19,044
61	2/26	@ NSH	4-2	W		32-22-7	71	5th/7th	56,21,22,22	Dubnyk	*17,113
62	2/28	@ COL	3-1	W		33-22-7	73	5th/7th	56,14,29	Dubnyk	*18,087
63	3/3	TT0	3-2	W	S0	34-22-7	75	5th/t-6th	55,55	Dubnyk	*19,054
64 65	3/5 3/6	@ WSH @ CAR	2-1 3-1	W		35-22-7 36-22-7	77	4th/5th 4th/5th	29,29 3,64,11	<u>Dubnyk</u> Dubnyk	*18,506 10,857
66	3/8	COL	2-3		L	36-23-7	79	4th/5th	44,26	Dubnyk	*19,119
67	3/10	NJ.	6-2	W		37-23-7	81	4th/5th	23,44,46,26,29,26p	Dubnyk	*19,034
68	3/13	ANA @ STL	2-1 3-1	W	L	37-24-7 38-24-7	81	4th/t-5th 4th/5th	11p 26,22,21	Dubnyk Dubnyk	*19,045 *19,638
70	3/17	@ NSH	3-2	W	OT	39-24-7	85	4th/5th	3,3,55	Dubnyk	*17,209
71	3/19	WSH	2-3		L	39-25-7	85	4th/5th	5,46p	Dubnyk	*19,044
72	3/21	@ TOR	6-3 2-1	W		40-25-7	87	4th/5th	44,26,11,25,15,9p	Dubnyk Dubnyk	*19,204
73 74	3/23	@ NYI	2-1	W	S0	41-25-7 42-25-7	89 91	4th/5th 4th/5th	3,26 11	Dubnyk Dubnyk	18,366 *16,170
75	3/27	CGY	4-2	W		43-25-7	93	4th/5th	55p,26,9,11	Dubnyk	*19,040
76	3/28	LA	4-1	W		44-25-7	95	3rd/4th	22,9,22p,9	Dubnyk	*19,204
77 78	4/2	NYR DET	2-3 2-3		L SO	44-26-7 44-26-8	95 96	4th/t-5th 4th/5th	29,26 11,11p	Dubnyk Dubnyk	*19,244 *19,246
79	4/6	WPG	0-2		L 30	44-27-8	96	4th/6th	*******	Dubnyk	*19,010
80	4/7	@ CHI	2-1	W		45-27-8	98	4th/5th	64,16	Dubnyk	*21,851
81 82	4/9 4/11	@ NSH @ STL	4-2 2-4	W	L	46-27-8 46-28-8	100	4th/5th 4th/6th	16p,6,29,16 6,11p	Kuemper DUBNYK/Kuemper	*17,236 *19,155
		⊕ UIL									



# 2013-14 MINNESOTA WILD

# **2013-14 GAME-BY-GAME**





#	POS	PLAYER			GP	TOI/G	G	A	PTS	+/-	PIM	PP	SH	GW	SOG	SH%
29	RW	JASON POMINVILLE			82	18:35	30	30	60	3	16	7	0	5	226	13.3
11	LW	ZACH PARISE			67	20:26	29	27	56	10	30	14	1	5	245	11.8
9	С	MIKKO KOIVU			65	20:56	11	43	54	0	24	2	0	4	147	7.5
20	D	RYAN SUTER			82	29:25	8	35	43	15	34	3	0	0	150	5.3
64	С	MIKAEL GRANLUND			63	17:19	8	33	41	-3	22	2	0	2	104	7.7
22	RW	NINO NIEDERREITER			81	14:06	14	22	36	12	44	2	0	1	143	9.8
3	С	CHARLIE COYLE			70	17:05	12	18	30	-7	33	2	0	2	135	8.9
24	LW	MATT COOKE			82	15:24	10	18	28	8	54	0	1	3	104	9.6
15	RW	DANY HEATLEY			76	14:49	12	16	28	-18	18	4	0	2	110	10.9
46	D	JARED SPURGEON			67	22:38	5	21	26	15	16	2	0	1	91	5.5
21	С	KYLE BRODZIAK			81	16:13	8	16	24	0	61	0	1	1	115	7.0
14	RW	JUSTIN FONTAINE*			66	12:15	13	8	21	6	26	1	0	1	79	16.5
25	D	JONAS BRODIN			79	23:54	8	11	19	0	22	3	0	0	74	10.8
6	D	MARCO SCANDELLA			76	18:49	3	14	17	10	20	0	0	1	80	3.8
56	LW	ERIK HAULA*			46	10:09	6	9	15	14	29	0	1	1	56	10.7
26	LW	MATT MOULSON			20	17:58	6	7	13	7	8	1	0	3	43	14.0
2	D	KEITH BALLARD			45	13:37	2	7	9	-7	37	0	0	0	29	7.0
17	RW	TORREY MITCHELL			58	10:08	1	8	9	-3	21	0	0	0	47	2.1
39	D	NATE PROSSER			53	14:32	2	6	8	2	58	0	0	2	30	6.7
4	D	CLAYTON STONER			63	13:20	1	4	5	-6	84	0	0	0	48	2.1
16	LW	JASON ZUCKER			21	12:59	4	1	5	2	2	1	0	1	40	10.0
19	LW	STEPHANE VEILLEUX			34	8:26	3	0	3	-2	21	0	0	0	26	11.5
55	D	MATT DUMBA*			13	12:27	1	1	2	-5	2	1	0	0	12	8.3
28	С	ZENON KONOPKA			36	7:17	1	1	2	-5	55	0	0	0	15	6.7
8	С	CODY MCCORMICK			14	9:47	1	1	2	2	7	0	0	0	6	16.7
7	D	JONATHON BLUM			15	11:40	0	1	1	-1	0	0	0	0	11	0.0
5	D	CHRISTIAN FOLIN*			1	19:26	0	1	1	3	0	0	0	0	0	-
27	С	MIKE RUPP			13	6:13	0	1	1	1	23	0	0	0	6	0.0
54	RW	BRETT BULMER*			5	10:41	0	0	0	-2	2	0	0	0	7	0.0
18	С	JAKE DOWELL			1	7:09	0	0	0	-1	0	0	0	0	1	0.0
45	С	CARSON MCMILLAN*			1	8:06	0	0	0	0	0	0	0	0	0	-
		ENDER	GP	W	L	OT	SA	GA	GAA			SV%	SO		IM	MIN
37		HARDING	29	18	7	3	690	46	1.65			.933	3	0	0	1,668
30	ILYA B	RYZGALOV	12	7	1	3	269	24	2.12	2	245 0.	.911	3	0	0	679

1   192   IA	GAME	DATE	OPPONENT	RESULT	W	L OT	RECORD	PTS	DIVISION/ CONF. RANK	WILD GOALS (By #)	WILD Goaltenders	ATT
3   100   0   100   0   100	1									24,25p		
4   1910   1906   2-1   W						L UI						
6   1974     0   1975     2-1   W   3-1-2   S   3-2-mh-3-nd   21.25p   Harding   19.17   1975   19					W			4				
7												
Section					W							
9   19/19   G. F.   1-2   1, 50   3-3-3   9   1-48h. P.   25p   Harding   13,68   10   10072   1885   2-9   W   4-3-3   11   3.34h. P.   12.25   Harding   12,65   13   13   13   13   13   13   13   1						Ī						
11   10/24 CM   3-1   W   5-3-3   13   5-30rd 88h   220,11,159   MMONOGRASHERM   17,157   12   10/26   60   10   1-5   W   6-3-3   15   5-20rd 68h   12   12   22   22   13   10/27   13   10/27   13   10/27   13   10/27   13   10/27   13   10/27   13   10/27   13   10/27   13   10/27   13   10/27   13   10/27   13   13   13   13   13   13   13   1	9	10/19	@ FLA	1-2		L SO	3-3-3	9	t-4th/t-9th	25p	Harding	13,081
12   1076   O.CH											Harding UARDING / Registrom	
13   1078 CH										11p,21,29,29,14		
15   11/3 N		10/28	CHI	1-5		L	6-4-3	15	3rd/8th	29	Backstrom	*18,685
16   11/5   CGY								1/				
18				5-1			9-4-3					
19   11/13   TOR												
20												
22   11/19   60 MTL   2-6   1   13-5-4   30   1-34h/-7th   22,15p   HARDIMON/Genemer *21.75.   23   11/20   60 PTF   3-2   W   50   15-5-4   34   1-34h/-5th   22,11s   Backstrom *15,00     24   11/21   60 WPG   3-2   W   50   15-5-4   34   1-34h/-5th   22,11s   Backstrom *15,00     25   11/25   60 WFG   3-2   W   50   15-5-4   34   1-34h/-5th   Backstrom *15,00     26   11/27   ARI   1-3   L   15-5-4   34   1-34h/-5th   15   Backstrom *18,265     27   11/29   COL   1-3   L   15-5-4   34   1-34h/-5th   15   Harding *19,30     29   11/20   COL   1-3   L   15-5-4   34   44hh/-7th   15   Harding *19,30     20   11/20   CR   1-3   L   15-5-4   34   44hh/-7th   15   Harding *19,30     21   22   27   27   27   27   27   27	20	11/15	FLA	3-2	W	- 00	12-4-0					*18,102
23   11/20 @ OTT					W						Harding	*18,283
24   11/23					W	L				22,15p 29n.25.15.9		
27   11/27   ARI	24	11/23	@ WPG	3-2		S0	15-5-4	34	t-3rd/t-5th		Backstrom	*15,004
22   11/29   COL   1-3						L				15		
28   11/30   © COL   2-3   L   SO   15-8-5   35   4th/7th   24.9   Harding   17.657						<u> </u>						
30   12/5 CH    4-3 W	28	11/30	@ COL	2-3		L SO	15-8-5	35	4th/7th	24,9	Harding	17,857
31   12/6   © GBI												
32   12/8   S    3-1   W					VV	L				24,110,200,0		
12 12	32	12/8	SJ	3-1	W		18-9-5	41	t-2nd/t-5th			*18,411
35   12/14   @ COL   2-1   W   SO   19-11-5   43   1-3rd/1-7th   22   Harding   16.18						L						
36   12/17   VAN   3-2   W   SO   20-11-5   45   1-3rdn-7th   11p.3   Harding   *18,53   31   12/19   ØPIT   2-5   L   20-12-5   45   4th/8th   29   Backstrom   *18,00   39   12/23   ØPIH   1-4   L   20-13-5   45   4th/8th   29   Backstrom   *18,00   39   12/23   ØPIH   1-4   L   20-14-5   45   4th/8th   29   Backstrom   *18,00   44   12/27   ØWPG   4-6   L   20-15-5   45   4th/8th   15,14,19.9th   Backstrom   *15,00   41   12/27   WWFG   4-6   L   20-15-5   45   4th/9th   15,14,19.9th   Backstrom   *15,00   41   12/27   WWFG   4-6   L   20-15-5   45   4th/9th   15,14,19.9th   Backstrom   *15,00   41   12/27   WWFG   4-6   L   20-15-5   45   5th/10th   20   Harding   *18,91   42   12/31   STL   L   2   L   20-17-5   45   5th/10th   20   Harding   *18,91   44   W   21-17-5   47   4th/9th   20   Harding   *18,91   44   W   21-17-5   47   4th/9th   20   Harding   *18,91   44   W   21-17-5   47   4th/9th   22,20p.20p.16p.20   Backstrom   *19,02   44   L/4   WSH   5-3   W   22-17-5   49   4th/9th   22,20p.20p.16p.20   Backstrom   *19,02   44   L/4   WSH   5-3   W   22-17-5   33   4th/9th   22,20p.20p.16p.20   Backstrom   *19,02   44   L/4   WSH   2-1   W   22-17-5   33   4th/9th   3-3   Backstrom   *19,02   44   L/4   WSH   2-2   W   22-18-5   53   4th/9th   3-3   Backstrom   *19,11   45   W   24-17-5   33   4th/9th   3-3   Backstrom   *19,11   W   24-17-5   W   24-17-					W	SO.					Harding	
38 12/22 @ NWR	36				W			45	t-3rd/t-7th		Harding	*18,531
39   12/23   © PHI						<u> </u>						
41   12/29   NY						Ĺ						
42   12/3   STL												
43 1/2 BUF 4-1 W 21-17-5 47 1-4th/t-9th 6,29,16,21 Backstrom *18,222 45 1/7 @ LA 2-1 W SO 23-17-5 51 4th/t-9th 22,209,20,16,20 Backstrom *19,117						L .						*18,851
46 17 @ LA 2-1 W SO 23-17-5 51 4th/h-8th 22 Kuemper *18,114 61 17 @ LA R 4-1 W 24-17-5 53 4th/8th 121,14p,14 Backstrom 10,072 47 1/11 COL 2-4 L 24-18-5 53 4th/8th 13,13 Backstrom *19,117 48 1/12 @ NSH 4-0 W 25-18-5 55 4th/8th 15,16,24,6 Kuemper 16,221 49 1/14 OTT 0-3 L 25-19-5 55 4th/8th 15,16,24,6 Kuemper 16,221 51 1/16 EDM 4-1 W 26-19-5 57 4th/7th 29,314,16 Kuemper *18,013 11/16 EDM 4-1 W 26-19-5 57 4th/7th 29,314,16 Kuemper *18,03 11/16 EDM 4-1 W 26-19-5 57 4th/7-7th 55,20,39 Kuemper *18,03 11/16 EDM 4-1 W 26-19-5 59 4th/7-7th 55,20,39 Kuemper *18,03 11/16 EDM 4-1 W 28-20-5 61 4th/7-7th 29,24 Kuemper *19,192 17/16 © SI 2-3 L 07 28-20-6 61 4th/7-7th 29,24 Kuemper *11,193 17/23 CHI 2-1 W 28-20-5 61 4th/7-7th 29,24 Kuemper *17,562 17/28 @ ANA 4-2 W 29-20-6 64 4th/7-7th 29,64p,11,56 Kuemper *17,562 17/28 @ ANA 4-2 W 29-20-6 64 4th/7-7th 29,64p,11,56 Kuemper *17,562 17/28 @ ANA 4-2 W 29-20-6 64 4th/7-7th 11,11,164,29 Kuemper *17,562 17/28 @ ANA 4-2 W 29-20-6 64 4th/7-7th 11,11,164,29 Kuemper *17,562 17/28 @ ANA 4-2 W 29-20-6 64 4th/7-7th 11,11,164,29 Kuemper *19,282 18/24 TB 2-1 W 30-21-7 67 4th/6-th 24,515p,2 Kuemper *19,283 18/24 TB 2-1 W 30-21-7 67 4th/6-th 24,515p,2 Kuemper *19,283 18/24 TB 2-1 W 30-21-7 67 4th/6-th 25,11p,22 Kuemper *18,654 18/24 18	43	1/2						47		6,29,16,21		*18,229
46   1/9												
48						50						
49	47					L				3,3		
50   1/16   EDM					W					15,16,24,6		
1/18   DAL   3-2   W   OT   27-19-5   59   4th/T/th   56,20,39   Kuemper   *19,192					W	L				29.39.14.16		
Sample	51	1/18	DAL	3-2		0T	27-19-5	59	4th/t-7th		Kuemper	*19,192
54         1/25         © SJ         2-3         L OT         28-20-6         62         4th/7th         24,2         Kuemper         *17,565           55         1/30         © COL         4-5         L         29-20-6         64         4th/7th         29,64p,11,56         Kuemper         15,022           56         1/30         © COL         4-5         L         29-21-6         64         4th/7th         120,125         Kuemper         *19,285           57         2/1         © CGY         3-4         L OT         29-21-7         65         4th/7th         24,15p,22         Kuemper         *19,285           58         2/4         TB         2-1         W         30-21-7         67         4th/6th         22p,15         Kuemper         *19,285           59         2/6         NSH         3-2         W         07         31-21-7         69         4th/6th         25,11p,22         Kuemper         *18,266           60         2/27         © EDM         3-0         W         32-21-7         71         4th/7th         64,19,15         Kuemper         *18,376           61         2/28         WAN         2-1         W         34-21-7					14/	L				20.24		
55         1/28         @ ANA         4-2         W         29-20-6         64         4th/7th         29-64-11,56         Kuemper         15,020           56         1/30         @ COL         4-5         L         29-21-6         64         4th/7th         11p.11,64,29         Kuemper/BACKSTROM         14,693           57         2/1         @ CGY         3-4         L         0T         29-21-7         65         4th/7th         11p.11,64,29         Kuemper         *19,285           58         2/4         TB         2-1         W         30-21-7         65         4th/7th         22p.15         Kuemper         *19,285           59         2/6         NSH         3-2         W         31-21-7         69         4th/6th         22p.15         Kuemper         *18,456           60         2/27         @ EDM         3-0         W         32-21-7         71         4th/7th         64,19,15         Kuemper         *18,636           61         2/28         @ WAN         2-1         W         S0         32-21-7         73         4th/7th         64,19,11         Kuemper         *18,638           62         3/3         CGY         3-2         W </td <td></td> <td></td> <td></td> <td></td> <td></td> <td>L OT</td> <td></td> <td></td> <td></td> <td></td> <td></td> <td></td>						L OT						
57         2/1         © CGY         3-4         L OT         29-21-7         65         4th/7th         24s,15p,2         Kuemper         *19,28f           58         2/4         TB         2-1         W         30-21-7         67         4th/6th         22p,15         Kuemper         *18,45f           59         2/6         NSH         3-2         W         01         31-21-7         69         4th/6th         25,1p,22         Kuemper         *18,65f           60         2/27         ØEDM         3-0         W         32-21-7         71         4th/7th         64,19,15         Kuemper         *18,636           61         2/28         ØVAN         2-1         W         33-21-7         73         4th/6th         11p         Kuemper         *18,633           61         2/28         ØVAN         2-1         W         34-21-7         75         4th/7th         21,46p,11         Kuemper         *18,545           63         3/8         ØDAL         3-4         L         34-22-7         75         4th/7th         56s,3p,21         Kuemper         *18,546           63         3/18         MDAL         3-4         L         50         34-					W		29-20-6			29,64p,11,56	Kuemper	15,020
58         2/4         IB         2-1         W         30-21-7         67         4th/6th         22p.15         Kuemper         *18.456           59         2/6         NSH         3-2         W         0T         31-21-7         69         4th/6th         25,11p.22         Kuemper         *18.766           60         2/27         © EDM         3-0         W         32-21-7         71         4th/7th         64.19.15         Kuemper         *18.66           61         2/28         @ VAN         2-1         W         30-21-7         73         4th/6th         11p         Kuemper         *18.91           62         3/3         CGY         3-2         W         34-21-7         75         4th/7th         \$21,46p,11         Kuemper         *18.91           63         3/8         ØDAL         3-4         L         34-22-7         75         4th/7th         56.30,21         Kuemper         *19.106           64         3/9         STL         2-3         L         S0         34-22-9         77         4th/7th         19.62.9         Kuemper         *19.106           65         3/11         EDM         3-4         L         S0						L OT						
60         2/27         © EDM         3-0         W         32-21-7         71         4th/7th         64.19.15         Kuemper         *16.83*           61         2/28         © WAN         2-1         W         33-21-7         73         4th/7th         11p         Kuemper         *18.91           62         3/3         CCY         3-2         W         34-21-7         75         4th/7th         21,46p,11         Kuemper         *18.91           63         3/8         © DAL         3-4         L         34-22-7         75         4th/7th         565,3p,21         Kuemper         *19,105           64         3/9         STL         2-3         L         SO         34-22-8         76         4th/7th         59,26         Byrgalov         *18,90           65         3/11         EDM         3-4         L         SO         34-22-9         77         4th/7th         11p,62.9         Kuemper         *18,55           66         3/13         NYR         2-1         W         35-22-9         79         4th/7th         22,11         Kuemper         *18,55           66         3/13         MYR         2-1         L         SO					W							
61 2/28 @ VAN 2-1 W SO 33-21-7 73 4th/6th 11p Kuemper *18,916 62 3/3 CGY 3-2 W 34-21-7 75 4th/7th 21,46p,11 Kuemper *18,916 63 3/8 @ DAL 3-4 L 34-22-7 75 4th/7th 21,46p,11 Kuemper *19,016 64 3/9 STL 2-3 L SO 34-22-8 76 4th/7th 29,26 Bryzgalov *18,905 65 3/11 EDM 3-4 L SO 34-22-9 77 4th/7th 11p,46,29 Kuemper *18,805 66 3/13 NTR 2-1 W 35-22-9 77 4th/7th 12p,46,29 Kuemper *18,805 66 3/13 NTR 2-1 W 35-22-9 77 4th/7th 22,11 Kuemper *18,855 66 3/13 WTR 2-1 W 35-22-9 80 4th/7th 29 Kuemper *18,855 67 3/15 CBI 1-2 L SO 35-22-10 80 4th/7th 29 Kuemper *19,047 68 3/17 @ BOS 1-4 L 35-23-10 80 4th/7th 29 Kuemper *17,565 69 3/18 @ NTI 6-0 W 36-23-10 80 4th/7th 29 Kuemper *17,565 69 3/18 @ NTI 6-0 W 36-23-10 80 4th/7th 29 Kuemper *17,575 77 3/20 @ NU 3-4 L OT 36-23-11 83 4th/7th 20,64,24 Bryzgalov *14,885 70 3/20 @ NU 3-4 L OT 36-23-11 83 4th/7th 20,64,24 Bryzgalov *14,875 71 3/22 DET 2-3 L 36-24-11 83 4th/7th 29,311,26 Bryzgalov *20,066 73 3/20 VAN 2-5 L 37-24-11 85 4th/7th 29,3,11,26 Bryzgalov *20,066 73 3/20 VAN 2-5 L 37-25-11 85 4th/7th 11,46,11 Bryzgalov *20,066 73 3/29 @ ARI 3-1 W 38-26-11 87 4th/7th 11,46,11 Bryzgalov *19,047 75 3/29 @ ARI 3-1 W 38-26-11 89 4th/7th 11,46,11 Bryzgalov *19,047 75 3/29 @ ARI 3-1 W 38-26-11 89 4th/7th 11,46,11 Bryzgalov *19,047 75 3/29 @ ARI 3-1 W 38-26-11 89 4th/7th 11,46,11 Bryzgalov *19,040 79 44/7 @ WPG 1-0 W 41-26-12 94 4th/7th 3,56 Bryzgalov *19,040 79 44/7 @ WPG 1-0 W 41-26-12 94 4th/7th 3 Bryzgalov *19,040 79 44/7 @ WPG 1-0 W 41-26-12 94 4th/7th 3 Bryzgalov *19,040 79 44/7 @ WPG 1-0 W 41-26-12 94 4th/7th 3 Bryzgalov *19,040 79 44/7 @ WPG 1-0 W 41-26-12 94 4th/7th 3 Bryzgalov *19,040 79 44/7 @ WPG 1-0 W 41-26-12 94 4th/7th 3 Bryzgalov *19,040 79 44/7 @ WPG 1-0 W 41-26-12 94 4th/7th 3 Bryzgalov *18,891 79 44/7 @ WPG 1-0 W 41-26-12 94 4th/7th 3 Bryzgalov *18,891 79 44/7 @ WPG 1-0 W 41-26-12 94 4th/7th 3 Bryzgalov *18,891 79 44/7 @ WPG 1-0 W 41-26-12 94 4th/7th 3 Bryzgalov *18,891 79 44/7 @ WPG 1-0 W 41-26-12 94 4th/7th 3 Bryzgalov *18,891 79 44/7 @ WPG 1-0 W 41-26-12 94 4th/7th 3 Bryzg						OT_						
62         3/3         CGY         3-2         W         34-21-7         75         4th/7th         21,46p,11         Kuemper         *18,54           63         3/8         @ DAL         3-4         L         34-22-7         75         4th/7th         568,3p,21         Kuemper         *19,108           64         3/9         STL         2-3         L         SO         34-22-8         76         4th/7th         12,926         Bryzgalov         *18,806           65         3/11         EDM         3-4         L         SO         34-22-9         77         4th/7th         119,62,99         Kuemper         *18,650           66         3/13         NYR         2-1         W         35-22-9         77         4th/7th         19,64,29         Kuemper         *18,656           68         3/15         CBI         1-2         L         SO         35-22-10         80         4th/7th         29         Kuemper         *19,042           68         3/18         @ NVI         6-0         W         36-23-10         82         4th/7th         29         Kuemper         *19,042           71         3/22         DFI         2-3         L						SO.						
64         3/9         STL         2-3         L         SO         34-22-8         76         4th/7th         29.26         Brygalov         *18.905           65         3/11         EDM         3-4         L         SO         34-22-9         77         4th/7th         11.946,29         Kuemper         *18.656           66         3/13         NYR         2-1         W         35-22-10         80         4th/7th         22,11         Kuemper         *18.656           67         3/15         CBI         1-2         L         SO         35-22-10         80         4th/7th         29         Kuemper         *19.042           68         3/17         @ BOS         1-4         L         35-23-10         80         4th/7th         29         Kuemper         *19.042           69         3/18         @ NYI         6-0         W         36-23-10         82         4th/7th         29         Kuemper         *19.042           70         3/20         Ø NI         3-4         L         0         36-23-11         83         4th/7th         20,646,644,14,26p         Brygalov         *14,388           70         3/20         Ø NI         3-4 <td></td> <td>3/3</td> <td>CGY</td> <td>3-2</td> <td></td> <td></td> <td>34-21-7</td> <td></td> <td>4th/7th</td> <td>21,46p,11</td> <td></td> <td>*18,543</td>		3/3	CGY	3-2			34-21-7		4th/7th	21,46p,11		*18,543
65         3/11         EDM         3-4         L         SO         34-22-9         77         4th/7th         11p.46,29         Kuemper         *18,556           66         3/13         NYR         2-1         W         35-22-9         79         4th/7th         22,11         Kuemper         *18,856           67         3/15         CBJ         1-2         L         SO         35-22-10         80         4th/7th         29         Kuemper         *19,042           68         3/13         Ø ND         1-4         L         35-23-10         80         4th/7th         29         Kuemper         *19,042           69         3/18         Ø NVI         6-0         W         36-23-10         82         4th/10-th         26,46,64,4,14,26p         Brygalov         *14,888           70         3/20         Ø NU         3-4         L         01         36-23-11         83         4th/7th         20,64,24         Brygalov         *14,777           71         3/22         DET         2-3         L         36-24-11         83         4th/7th         29p,3,11,26         Brygalov         *20,066           73         3/26         VAN         2-5						L						
66         3/13         NYR         2-1         W         35-22-9         79         4th/7th         22,11         Kuemper         *18,88*           67         3/15         CBJ         1-2         L         S0         35-22-10         80         4th/7th         29         Kuemper         *19,042           68         3/17         Ø BOS         1-4         L         35-23-10         80         4th/7th         29         Kuemper         *19,045           69         3/18         Ø NYI         6-0         W         36-23-10         82         4th/-6th         26,66,64,41,26p         Brygalov         *14,88           70         3/20         Ø DEI         2-3         L         36-23-10         82         4th/7th         20,64,24         Brygalov         *14,88           71         3/22         DEI         2-3         L         36-24-11         83         4th/7th         9p,3         Kuemper         *19,17           72         3/23         Ø DEI         4-3         W         01         37-24-11         85         4th/7th         29p,3,11,26         Brygalov         *20,066           73         3/26         VAN         2-5         L <t< td=""><td></td><td></td><td></td><td></td><td>_</td><td></td><td></td><td></td><td></td><td></td><td></td><td></td></t<>					_							
68 3/17 @ BOS 1-4 L 35-23-10 80 4th/7th 29 Kuemper *17,565 69 3/18 @ NYI 6-0 W 36-23-10 82 4th/7-bth 26,46,4,41,26p Bryzgalov *14,887 70 3/20 @ NU 3-4 L OT 36-23-11 83 4th/7th 20,64,64,41,26p Bryzgalov *14,887 71 3/22 DET 2-3 L 36-24-11 83 4th/7th 9p.3 Kuemper *19,1/7 71 3/22 DET 2-3 L 36-24-11 83 4th/7th 9p.3 Kuemper *19,1/7 72 3/23 @ DET 4-3 W OT 37-24-11 85 4th/7th 29p.3,11,26 Bryzgalov *20,066 73 3/25 VAN 2-5 L 37-25-11 85 4th/7th 3,22 Kuemper *19,0,17 4 3/27 @ STL 1-5 L 37-26-11 85 4th/7th 11 Kuemper *19,646 75 3/29 @ ARI 3-1 W 38-26-11 87 4th/7th 11 Kuemper *19,646 75 3/29 @ ARI 3-1 W 38-26-11 87 4th/7th 11,46,11 Bryzgalov *16,693 76 3/31 @ LA 3-2 W 39-26-11 89 4th/7th 11,26,9 Bryzgalov *18,116 77 4/3 @ CHI 2-3 L SO 39-26-12 90 4th/7th 3,56 Bryzgalov *21,791 78 4/5 PIT 4-0 W 40-26-12 92 4th/7th 3,56 Bryzgalov *19,406 79 4/7 @ WPG 1-0 W 41-26-12 94 4th/7th 3 Bryzgalov *19,006 79 4/7 @ WPG 1-0 W 41-26-12 94 4th/7th 3 Bryzgalov *15,000 80 4/8 BOS 4-3 W SO 42-26-12 96 4th/7th 22,215,26,21 Curry *18,836	66	3/13	NYR	2-1	W		35-22-9	79	4th/7th	22,11		*18,885
69 3/18 @ NYI 6-0 W 36-23-10 82 4th/-5th 26,46,64,41,426p Brygalov *14,58t 70 3/20 @ NU 3-4 L 0T 36-23-11 83 4th/7th 20p,64,24 Brygalov *14,58t 71 3/22 DET 2-3 L 36-24-11 83 4th/7th 20p,64,24 Brygalov *14,777 72 3/23 @ DET 4-3 W 0T 37-24-11 85 4th/7th 29p,3.11,26 Brygalov *20,066 73 3/26 VAN 2-5 L 37-24-11 85 4th/7th 29p,3.11,26 Brygalov *20,066 73 3/26 VAN 2-5 L 37-25-11 85 4th/7th 3,22 Kwemper *19,01/74 3/27 @ STL 1-5 L 37-26-11 85 4th/7th 11 Kwemper *19,644 75 3/29 @ ARI 3-1 W 38-26-11 87 4th/7th 11,46,11 Brygalov 16,691 76 3/31 @ LA 3-2 W 39-26-11 89 4th/7th 11,46,11 Brygalov *18,11 77 4/3 @ CHI 2-3 L SO 39-26-12 90 4th/7th 3,56 Brygalov *18,11 77 4/3 @ CHI 2-3 L SO 39-26-12 90 4th/7th 3,56 Brygalov *18,11 77 4/3 @ CHI 2-3 L SO 39-26-12 90 4th/7th 3,56 Brygalov *12,179 78 4/5 PIT 4-0 W 40-26-12 92 4th/7th 3 Brygalov *19,040 79 4/7 @ WPG 1-0 W 41-26-12 94 4th/7th 3 Brygalov *15,00+10 80 4/8 BOS 4-3 W SO 42-26-12 96 4th/16th 29p,29,20 Brygalov *18,893 81 4/10 STL 4-2 W 43-26-12 98 4th/7th 29p,29,20 Brygalov *18,893 81 4/10 STL 4-2 W 43-26-12 98 4th/7th 29p,29,20 Brygalov *18,893 81 4/10 STL 4-2 W 43-26-12 98 4th/7th 29p,29,20 Brygalov *18,893 81 4/10 STL 4-2 W 43-26-12 98 4th/7th 20 Curry *18,664 21 Curry *1						L SO						
70 3/20 @ NU 3.4 L 0T 36-23-11 83 4th/7th 20p.64,24 Brygalov 14,777 71 3/22 DET 2-3 L 36-24-11 83 4th/7th 9p.3 Kuemper *19,177 72 3/23 @ DET 4-3 W 0T 37-24-11 85 4th/7th 29p.3,11,26 Brygalov *20,066 73 3/25 VAN 2-5 L 37-25-11 85 4th/7th 3,22 Kuemper *19,017 74 3/27 @ STL 1.5 L 37-25-11 85 4th/7th 3,22 Kuemper *19,014 75 3/29 @ ARI 3-1 W 38-26-11 87 4th/7th 11 Kuemper *19,046 75 3/29 @ ARI 3-1 W 38-26-11 87 4th/7th 11,46.11 Brygalov 16,691 76 3/31 @ LA 3-2 W 39-26-12 89 4th/7th 11,46.11 Brygalov *18,181 77 4/3 @ CHI 2-3 L SO 39-26-12 90 4th/7th 3,56 Brygalov *18,17 78 4/5 PIT 4-0 W 40-26-12 92 4th/7th 5,91,9.8 Brygalov *19,405 79 4/7 @ WPG 1-0 W 41-26-12 94 4th/7th 3 Brygalov *19,405 80 4/8 BOS 4-3 W SO 42-26-12 96 4th/7th 3 Brygalov *15,900 80 4/8 BOS 4-3 W SO 42-26-12 96 4th/7th 29p.29,20 Brygalov *18,893 81 4/10 STL 4-2 W 43-26-12 98 4th/7th 29p.29,20 Brygalov *18,893 81 4/10 STL 4-2 W 43-26-12 98 4th/7th 29p.29,20 Brygalov *18,893					W	L						
72         3/23         @ DET         4-3         W         0T         37-24-11         85         4th/7th         29p,311.26         Brygalov         *20,06f           73         3/26         VAN         2-5         L         37-25-11         85         4th/7th         3,22         Kuemper         *19,014           74         3/27         Ø STL         1-5         L         37-26-11         85         4th/7th         11         Kuemper         *19,014           75         3/29         Ø ARI         3-1         W         38-26-11         87         4th/7th         11,46,11         Brygalov         16,691           76         3/31         @ LA         3-2         W         39-26-11         87         4th/7th         11,46,11         Brygalov         *18,111           77         4/3         @ CHI         2-3         L         SO         39-26-12         90         4th/7th         3,56         Brygalov         *21,79           78         4/5         PIT         4-0         W         40-26-12         92         4th/7th         5,9,19,8         Brygalov         *19,005           79         4/7         Ø WPG         1-0         W <t< td=""><td>70</td><td>3/20</td><td>0.10</td><td></td><td></td><td>L OT</td><td></td><td>83</td><td>4th/7th</td><td>20p,64,24</td><td>Bryzgalov</td><td>14,772</td></t<>	70	3/20	0.10			L OT		83	4th/7th	20p,64,24	Bryzgalov	14,772
73         3/26         VAN         2-5         L         37-25-11         85         4th/7th         3,22         Kuemper         *19,014           74         3/27         ® STL         1-5         L         37-26-11         85         4th/7th         11         Kuemper         *19,64           75         3/29         @ ARI         3-1         W         38-26-11         87         4th/7th         11,46,11         Bryzgalov         16,69           76         3/31         @ LA         3-2         W         39-26-11         89         4th/7th         11p.26.9         Bryzgalov         *18,118           77         4/3         @ CHI         2-3         L         S0         39-26-12         90         4th/7th         3,56         Bryzgalov         *21,791           78         4/5         PIT         4-0         W         40-26-12         92         4th/7th         3         Bryzgalov         *15,000           79         4/7         @ WPG         1-0         W         41-26-12         94         4th/7th         3         Bryzgalov         *15,000           80         4/8         BOS         4-3         W         S0         42-26-12					14/	L				9p,3		
74         3/27         @ STL         1-5         L         37-26-11         85         4th/7th         11         Kuemper         *19,646           75         3/29         @ ARI         3-1         W         38-26-11         87         4th/7th         11,46,11         Brygalov         16,691           76         3/31         @ LA         3-2         W         39-26-11         89         4th/7th         11p,26,9         Brygalov         *18,11           77         4/3         @ CHI         2-3         L         S0         39-26-12         90         4th/7th         3,56         Brygalov         *21,791           78         4/5         PIT         4-0         W         40-26-12         92         4th/7th         3,56         Brygalov         *19,400           79         4/7         @ WPG         1-0         W         41-26-12         94         4th/7th         3         Brygalov         *15,000           80         4/8         BOS         4-3         W         S0         42-26-12         96         4th/7th         29,20         Brygalov         *18,832           81         4/10         STL         4-2         W         43-26-12 <td></td> <td></td> <td></td> <td></td> <td>vv</td> <td>L</td> <td></td> <td></td> <td></td> <td></td> <td></td> <td>*19.014</td>					vv	L						*19.014
76         3/31         @ LA         3-2         W         39-26-11         89         4th/7th         11p,26,9         Brygalov         *18,118           77         4/3         @ CHI         2-3         L         S0         39-26-12         90         4th/7th         3,56         Brygalov         *21,791           78         4/5         PIT         4-0         W         40-26-12         92         4th/7th         56,9,19.8         Brygalov         *19,00           79         4/7         @ WPG         1-0         W         41-26-12         94         4th/7th         3         Brygalov         *15,00           80         4/8         BOS         4-3         W         S0         42-26-12         96         4th/76th         29p,29,20         Brygalov         *18,00           81         4/10         STL         4-2         W         43-26-12         98         4th/7th         22,21s,26,21         Curry         *18,69	74	3/27	@ STL	1-5		L	37-26-11	85	4th/7th	11	Kuemper	*19,646
77 4/3 @ CHI 2-3 L SO 39.26-12 90 4th/7th 3.56 Bryggalov *21,791 78 4/5 PIT 4-0 W 40-26-12 92 4th/7th 56,9,19,8 Bryggalov *19,405 79 4/7 @ WPG 1-0 W 41-26-12 94 4th/7th 3 Bryggalov *15,000 80 4/8 BOS 4-3 W SO 42-26-12 96 4th/16th 29p,29,20 Bryggalov *18,893 81 4/10 STL 4-2 W 43-26-12 98 4th/7th 29p,29,20 Curry *18,665			@ ARI									
78         4/5         PIT         4-0         W         40-26-12         92         4th/7th         56,9,19,8         Brygalov         *19,405           79         4/7         @ WPG         1-0         W         41-26-12         94         4th/7th         3         Brygalov         *15,00°           80         4/8         BOS         4-3         W         S0         42-26-12         96         4th/7tbt         29p,29,20         Brygalov         *18,893           81         4/10         STL         4-2         W         43-26-12         98         4th/7th         22,21s,26,21         Curry         *18,66					**	L SO						*21,791
80 4/8 BOS 4-3 W SO 42-26-12 96 4th/T6th 29p,29,20 Bnyzgalov *18,893 81 4/10 STL 4-2 W 43-26-12 98 4th/Tth 22,21s,26,21 Curry *18,664	78	4/5	PIT	4-0			40-26-12	92	4th/7th	56,9,19,8	Bryzgalov	*19,409
81 4/10 STL 4-2 W 43-26-12 98 4th/7th 22,21s,26,21 Curry *18,664						n9						*15,004
82 4/13 NSH 3-7 L 43-27-12 98 4th/7th 56,29,11p BRYZGALOV/Curry *18,658						30						*18,664
	82	4/13		3-7		L		98				*18,658

ALL CAPS indicates decision, \* indicates sell out, p-power-play goal, s-short-handed goal, ps-penalty shot

35 DARCY KUEMPER\*

32 NIKLAS BACKSTROM

33 JOHN CURRY

642 0.915

53 0.930

491 0.899

1,480

1,094

80

2.43

55



# 2012-13 MINNESOTA WILD

# 2012-13 GAME-BY-GAME





#	POS	PLAYER			GP	TOI/G	i G	Α	PTS	+/-	PIM	PP	SH	GW	SOG	SH%
11	L	ZACH PARISE			48	20:40	18	20	38	2	16	7	4	3	182	9.9
9	С	MIKKO KOIVU			48	21:05	11	26	37	2	26	0	3	3	127	8.7
20	D	RYAN SUTER			48	27:16	4	28	32	2	24	3	1	0	91	4.4
7	С	MATT CULLEN			42	15:53	7	20	27	9	10	0	0	3	79	8.9
10	R	DEVIN SETOGUCHI			48	14:26	13	14	27	5	20	5	3	0	97	13.4
15	R	DANY HEATLEY			36	18:32	11	10	21	-12	8	3	1	0	83	13.3
96	L	PIERRE-MARC BOUCHARD	)		43	13:56	8	12	20	3	8	0	2	0	71	11.3
46	D	JARED SPURGEON			39	21:32	5	10	15	1	4	4	2	0	67	7.5
63	R	CHARLIE COYLE*			37	15:03	8	6	14	3	28	1	2	0	50	16.0
77	D	TOM GILBERT			43	19:19	3	10	13	-11	18	1	0	0	36	8.3
21	С	KYLE BRODZIAK			48	17:21	. 8	4	12	-18	20	1	1	0	88	9.1
25	D	JONAS BRODIN*			45	23:12	. 2	9	11	3	10	1	0	0	51	3.9
22	R	CAL CLUTTERBUCK			42	13:44	4	6	10	-5	27	0	1	0	87	4.6
4	D	CLAYTON STONER			48	18:12	0	10	10	0	42	0	0	0	40	0.0
29	R	JASON POMINVILLE			10	20:10	4	5	9	0	0	1	1	0	24	16.7
64	С	MIKAEL GRANLUND*			27	13:10	2	6	8	-4	6	0	0	0	36	5.6
17	L	TORREY MITCHELL			45	10:26	4	4	8	-8	21	0	1	0	39	10.3
16	L	JASON ZUCKER*			20	11:15	4	1	5	4	8	0	0	0	34	11.8
27	L	MIKE RUPP			32	8:21	. 1	3	4	1	67	0	0	0	27	3.7
44	D	JUSTIN FALK			36	13:12	2 0	3	3	-9	40	0	0	0	27	0.0
5	D	BRETT CLARK			8	14:04	0	1	1	-9	0	0	0	0	6	0.0
6	D	MARCO SCANDELLA			6	14:25	1	0	1	-1	4	0	0	0	7	14.3
18	С	JAKE DOWELL			2	8:32	. 0	0	0	0	0	0	0	0	3	0.0
28	С	ZENON KONOPKA			37	8:26	0	0	0	-4	117	0	0	0	18	0.0
47	L	JOHAN LARSSON*			1	14:02	. 0	0	0	0	0	0	0	0	2	0.0
14	С	DARROLL POWE			8		0	0	0	1	9	0	0	0	5	0.0
39	D	NATE PROSSER			17	11:15	0	0	0	4	4	0	0	0	5	0.0
#	GOALT	ENDER	GP	W	L	OT	SA	GA	GAA	S	V SV%	ó	SO	A F	PIM	MIN
32	NIKLAS	S BACKSTROM	42	24	15	3	1072	98	2.48	974	0.909		2	2	2	2,368
35	DARCY	/ KUEMPER*	6	1	2	0	119	10	2.08	109	0.916		0	0	0	288
37	JOSH H	HARDING	5	1	1	0	73	10	3.24	63	0.863		1	0	0	185
31	MATT I	HACKETT*	1	0	1	0	33	5	5.08	28	0.848		0	0	0	59
* Deals																

*	Rookie	
---	--------	--

-			A17	- Aller	GR77	- Dynness	E con	-	Company of the last	No. of Concession, Name of Street, or other Persons, Name of Street, or ot	the aut
GAME	DATE	OPPONENT	RESULT	W L	OT	RECORD	PTS	DIVISION/	WILD GOALS	WILD Goaltenders	ATT.
1	1/19	COL	4-2	W		1-0-0	2	1st/t-1st	(BY #) 15p,64,15p,96	Backstrom	*19,298
2	1/20	DAL	1-0	W		2-0-0	4	1st/t-1st	11	Harding	*18,296
3	1/22	NSH	1-3	L		2-1-0	4	1st/t-2nd	15	Backstrom	17,540
4	1/25	@ DET	3-5	L		2-2-0	4	t-3rd/t-6th	11p,77,11	Harding	*20,066
5	1/27	@ STL	4-5	L	OT	2-2-1	5	t-1st/t-3rd	11p,11p,9,15	Backstrom	18,265
6	1/29	CBJ	3-2	W		3-2-1	7	1st/3rd	9,77,96	Backstrom	17,584
7	1/30	CHI	3-2	W	SO	4-2-1	9	1st/3rd	7,22	Harding/BACKSTROM	*18,550
	2/1	@ ANA	1-3	L		4-3-1	9	t-2nd/t-5th	6	Backstrom	13,007
9	2/4	@ ARI	1-2	L		4-4-1	9	t-3rd/t-8th	11	Backstrom	9,508
10	2/7	VAN	1-4	L		4-5-1	9	3rd/11th	77p	BACKSTROM/Harding	*18,352
11	2/9	NSH	2-1	W	OT	5-5-1	11	t-2nd/t-10th	22,10p	Backstrom	*18,806
12	2/11	@ CGY	2-1	W	SO	6-5-1	13	t-2nd/t-8th	21	Backstrom	*19,289
13	2/12	@ VAN	1-2	L		6-6-1	13	t-2nd/t-9th	10p	Kuemper	*18,910
14	2/14	COL	3-4	L	SO	6-6-2	14	2nd/t-9th	11,27,9	Backstrom	*18,822
15	2/17	DET	3-2	W		7-6-2	16	2nd/8th	15,16,17	Kuemper	*19,117
16	2/21	@ EDM	3-1	W		8-6-2	18	2nd/T7th	7,10,7	Backstrom	*16,839
17	2/23	@ CGY	1-3	L		8-7-2	18	2nd/t-10th	63	Backstrom	*19,289
18	2/26	CGY	2-1	W	OT	9-7-2	20	2nd/t-10th	16,11p	Backstrom	*18,703
19	2/28	@ ARI	4-3	W		10-7-2	22	2nd/t-6th	16,15,15,46p	Backstrom	11,547
20	3/1	@ ANA	2-3	L		10-8-2	22	2nd/t-7th	21,10	Kuemper	15,264
21	3/3	EDM	4-2	W		11-8-2	24	2nd/t-4th	46,9,63,15p	Backstrom	*18,675
22	3/5	@ CHI	3-5	L		11-9-2	24	2nd/t-8th	10,20p,21	BACKSTROM/Kuemper	*21,836
23	3/9	@ NSH	2-1	W	SO	12-9-2	26	2nd/t-9th	11p	Backstrom	*17,113
24	3/10	VAN	4-2	W		13-9-2	28	t-1st/t-3rd	11,16,46p,11	Backstrom	*18,846
25	3/12	ANA	1-2	L		13-10-2	28	3rd/t-8th	10p	Backstrom	*18,808
26	3/14	COL	5-3	W		14-10-2	30	2nd/5th	17,10,25,9,9	Backstrom	*18,989
27	3/16	@ COL	6-4	W		15-10-2	32	t-1st/t-3rd	20p,10,22,21,96,10	Backstrom	17,708
28	3/18	@ VAN	3-1	W		16-10-2	34	1st/3rd	25p,63,7	Backstrom	*18,910
29	3/20	@ DET	4-2	W		17-10-2	36	1st/3rd	10,21p,9,10p	Backstrom	*20,066
30	3/23	SJS	2-0	W		18-10-2	38	t-1st/t-3rd	11,46p	Backstrom	*19,358
31	3/25	@ DAL	7-4	W		19-10-2	40	t-1st/t-3rd	11,9,11,7,21s,15,96	Backstrom	16,167
32	3/27	ARI	4-3	W	OT	20-10-2	42	t-1st/t-3rd	17,7,20,9	Backstrom	*19,076
33	3/29	@ DAL	3-5			20-11-2	42	2nd/4th	10,46p,17	Hackett	17,376
34	3/30	LA	4-3	W	SO	21-11-2	44	t-1st/t-3rd	7,63,11p	Backstrom	*19,223
35	4/1	STL	1-4	L		21-12-2	44	t-1st/t-3rd	15	Backstrom	*18,786
36	4/3	@ SJS	2-4	L		21-13-2	44	t-1st/t-3rd	63,15	Backstrom	*17,562
37	4/4	@ LA	0-3	L		21-14-2	44	2nd/t-5th	,	BACKSTROM/Kuemper	*18,118
38	4/7	@ CBJ	3-0	W		22-14-2	46	2nd/6th	20p,63p,29	Backstrom	15,909
39	4/9	CHI	0-1	L		22-15-2	46	2nd/t-6th		Backstrom	*19,158
40	4/11	STL	0-2	L		22-16-2	46	2nd/7th		Backstrom	*18,947
41	4/13	CBJ	2-3		SO	22-16-3	47	2nd/7th	96,29p	Backstrom	*19,187
42	4/15	@ CGY	4-3	W		23-16-3	49	2nd/6th	9,29,96,29	Backstrom	*19,289
43	4/16	@ EDM	5-3	W		24-16-3	51	2nd/6th	21,63,64,11p,21	Backstrom	*16,839
44	4/18	@ SJS	1-6	L		24-17-3	51	2nd/7th	96	BACKSTROM/Kuemper	*17,562
45	4/21	CGY	1-4	L		24-18-3	51	2nd/t-7th	11	Backstrom	*19,039
46	4/23	LA	2-1	W		25-18-3	53	2nd/7th	63, 22	Backstrom	*18,825
47	4/26	EDM	1-6			25-19-3	53	2nd/t-8th	9	BACKSTROM/Harding	*18,575
48	4/27	@COL	3-1	W		26-19-3	55	2nd/8th	11, 10p, 96	Backstrom	*17,731
									ion, * indicates sell out, p-power-pla		

ALL CAPS indicates decision, \* indicates sell out, p-power-play goal, s-short-handed goal, ps-penalty shot



# 2011-12 MINNESOTA WILD

# 2011-12 GAME-BY-GAME

GAME DATE OPPONENT

WILD GOALS (BY #)



\*19,040 11,278

WILD GOALTENDERS



#	POS	PLAYER			GP	TOI/G	G	Α	PTS	+/-	PIM	PP	SH	GW	SOG	SH%
15	L	DANY HEATLEY			82	20:56	24	29	53	2	28	8	0	3	238	10.1
9	С	MIKKO KOIVU			55	21:21	12	32	44	10	28	2	1	2	129	9.3
21	С	KYLE BRODZIAK			82	19:03	22	22	44	-15	66	5	0	0	160	13.8
10	R	DEVIN SETOGUCHI			69	17:35	19	17	36	-17	28	7	0	2	174	10.9
7	С	MATT CULLEN			73	18:56	14	21	35	-10	24	4	0	0	164	8.5
22	R	CAL CLUTTERBUCK			74	16:21	15	12	27	-4	103	3	4	2	161	9.3
25	R	NICK JOHNSON*			77	14:26	8	18	26	-6	45	0	0	1	146	5.5
46	D	JARED SPURGEON			70	21:35	3	20	23	-4	6	2	0	1	92	3.3
96	С	PIERRE-MARC BOUCHARD			37	16:19	9	13	22	-1	18	2	0	3	84	10.7
14	C	DARROLL POWE			82	13:59	6	7	13	-20	57	0	0	1	109	5.5
6	D	MARCO SCANDELLA*			63	21:46	3	9	12	-22	19	1	0	1	77	3.9
39	D	NATE PROSSER			51	19:14	1	11	12	-17	57	0	0	0	32	3.1
48	L	GUILLAUME LATENDRESSE			16	15:11	5	4	9	6	20	1	0	1	36	13.9
44	D	JUSTIN FALK			47	19:26	1	8	9	-13	54	1	0	0	46	2.2
26	С	ERIK CHRISTENSEN			29	10:24	6	1	7	-13	6	2	0	1	34	17.6
43	С	WARREN PETERS			58	10:35	1	4	5	-15	54	0	0	0	54	1.9
77	D	TOM GILBERT			20	24:03	0	5	5	-5	8	0	0	0	22	0.0
4	D	CLAYTON STONER			51	17:35	1	4	5	3	62	0	0	0	47	2.1
38	D	STEVEN KAMPFER			13	14:56	2	1	3	-7	2	0	0	0	12	16.7
45	R	CARSON MCMILLAN*			11	11:03	1	2	3	1	11	0	0	1	8	12.5
19	R	BRETT BULMER*			9	11:01	0	3	3	1	6	0	0	0	7	0.0
2	D	MIKE LUNDIN			17	20:12	0	2	2	-1	4	0	0	0	9	0.0
23	L	JEFF TAFFE			5	12:54	0	2	2	2	0	0	0	0	7	0.0
36	С	CHAD RAU*			9	10:53	2	0	2	-1	0	0	0	2	7	28.6
34	С	DAVID MCINTYRE*			7	10:54	1	1	2	-1	2	0	0	0	6	16.7
19	L	STEPHANE VEILLEUX			21	9:48	0	2	2	-2	15	0	0	0	16	0.0
41	R	JED ORTMEYER			35	9:43	1	1	2	-8	14	0	0	1	41	2.4
28	L	MATT KASSIAN*			24	5:32	2	0	2	-2	55	0	0	0	13	15.4
16	L	JASON ZUCKER*			6	11:01	0	2	2	-2	2	0	0	0	10	0.0
27	С	CODY ALMOND			10	10:12	1	0	1	-5	15	0	0	0	7	14.3
79	С	JAROD PALMER*			6	13:20	1	0	1	-2	4	0	0	0	14	7.1
47	D	CHAY GENOWAY*			1	18:16	0	1	1	0	0	0	0	0	1	0.0
29	R	JON DISALVATORE			1	14:27	0	0	0	0	2	0	0	0	2	0.0
59	D	KRIS FREDHEIM*			3	11:58	0	0	0	-2	2	0	0	0	0	0.0
17	R	NICK PALMIERI			9	10:35	0	0	0	-3	2	0	0	0	13	0.0
65	D	TYLER CUMA*			1	11:09	0	0	0	0	2	0	0	0	0	0.0
72	L	KRISTOPHER FOUCAULT*			1	8:50	0	0	0	0	0	0	0	0	0	0.0
20	D	KURTIS FOSTER			14	15:53	0	0	0	1	4	0	0	0	15	0.0
16	RW	BRAD STAUBITZ			43	6:30	0	0	0	-7	73	0	0	0	17	0.0
#	GOALT	ENDER	GP	W	L	OT	SA	GA	GAA		SV	SV%	SO	A F	PIM	MIN
32	NIKLAS	BACKSTROM	46	19	18	7	1299	105	2.43	11	194	.919	4	2	2	2,589
37	JOSH H	ARDING	34	13	12	4	981	81	2.62		900	.917	2	0	0	1,854
- 0.1	AAATT II	LOUIST !	10	_			000	00	0.07		000	000				

2   19/19   0   MT	UAIIL	DAIL	OI I ONLINI	ILLO	ULI	" -		KLOOKD	1 13	CONF. RANK	(BY #)	GOALTENDERS	A1 1.
2   1910   0   MT	1	10/08	CBJ	4-	-2	W		1-0-0	2	3rd/12th	7,6p,15p.	10 Backstrom	*19,040
3   19/11   19/11   3-14   30   1-1-1   3   1-19/95   2-15/92-5   8-24-6-100   19/12	-2					· I			2		7		11,278
4   19/13   EMP						Ī	SO.				21.10p.2	5 Backstrom	*19,455
S						W							15,878
S   10/18   PT						· I							17,104
7   10/20   GEDM   2-1   W   SQ   3-2-2   8   Zondi-Sin   15   Backstrom   18     8   10/22   GWM   2-3   L   2-3-3   1   Zondi-Sin   10/21   Backstrom   18     9   10/27   AMR   2-3   L   2-3-3   1   Zondi-Sin   10/21   Backstrom   18     11   11/20   GPE   2-1   W   C   3-3-3   1   Zondi-Sin   Genome   2-2     12   11/20   GPE   2-1   W   C   3-3-3   1   Zondi-Sin   Genome   2-2     13   11/20   SSI   Zondi-Sin   Genome   2-2   W   C   2-3-3   L   Zondi-Sin   Genome   2-2     14   11/20   GPE   2-3   W   C   2-3-3   L   Zondi-Sin   Genome   2-2     15   11/21   GPE   2-3   W   C   2-3-3   L   Zondi-Sin   Genome   2-2     14   11/20   GPE   2-3   W   C   2-3-3   L   Zondi-Sin   Genome   2-2     15   11/21   GPE   2-3-3   W   C   2-3-3   L   Zondi-Sin   Genome   2-2     16   11/21   GPE   2-3-3   W   C   2-3-3   L   Zondi-Sin   Genome   2-2     17   11/31   GPE   2-3-3   W   C   2-3-3   L   Zondi-Sin   Genome   2-2     17   11/31   GPE   2-3-3   W   C   2-3-3   L   Zondi-Sin   Genome   2-2     17   11/31   GPE   2-3-3   W   C   2-3-3   L   Zondi-Sin   Genome   2-2     18   11/15   GOIS   4-2   W   D   2-3-3   L   Zondi-Sin   Genome   2-2     19   11/17   GPE   2-3-3   W   C   2-3-3   L   Zondi-Sin   Genome   2-2     19   11/17   GPE   2-3-3   W   C   2-3-3   L   Zondi-Sin   Genome   2-2   L   Zondi-Sin   Genom				2-	-4	Ť		2-2-2					17,297
8   1072   GWM						W	20						*16,839
9 1077 MM 2-3						**							*18,860
10   10/29   DCT							UI	3-2-3					
11   110						14/		3-3-3			40p,/p		15,723
12   11/33   VAN							0.7						17,233
13   1105 STR							UI						*20,066
14   11/98   © CCY								b-3-3					16,534
15   11/10 @ SS													16,917
16   11/2   0.14K						W					14,15p,4		*19,289
17   11/3										2nd/t-4th	21	Backstrom	*17,562
18						L							*18,118
19   11/17   COL   1-0   W								9-5-3	21		21,7,46	Backstrom	13,803
20   11/19   SIL   3-2   W   SO   12-5-3   27   Ist/Tist   59.99   Harding   17   21   11/23   ISSH   3-2   W   13-5-3   29   Ist/Tist   15/21/225   Harding   18   22   11/25   EDM   2-5   L   13-6-3   29   Ist/Tist   100.95   Harding   18   23   11/27   Coty   2-5   L   13-6-3   29   Ist/Tist   100.95   Harding   18   23   11/27   Coty   2-5   L   13-7-3   29   Ist/Tist   22.85   MANSTROMMending   18   24   11/28   ISSL   12/28   MANSTROMMending   18   24   11/28   ISSL   12/28   MANSTROMMending   18   22.85   MANSTROMMending   18   23   12/28   MANSTROMMending   18   23   12/28   MANSTROMMending   18   23   12/28   MANSTROMMending   18   23   12/28   MANSTROMMending   18   25   25   25   25   25   25   25   2	18	11/15						10-5-3					10,833
22   11/23   RSH   3-2   W						<u> </u>		11-5-3					16,779
22   11/25   EMM	20			3-	-2		S0			1st/T1st	9s,9p	Harding	17,259
22   11/25   EDM	21					W		13-5-3			15,21p,22	2s Harding	16,981
24   11/28   TBL			EDM			L				1st/t-1st	10p,96	Harding	*18,092
24   11/28   TBL	23	11/27	CGY	2-	-5	L		13-7-3	29	1st/2nd	22p,25	BACKSTROM/Harding	16,864
25   11/30    © EDM				3-	-1	W		14-7-3					16,628
25   12/12   ND						W	S0						*16,839
28   17/16 @ SIS   2-1 W	26	12/02				W		16-7-3	35			21 BACKSTROM/Harding	17,310
28   17/16 @ SIS   2-1 W	27	12/04		5-	-3	W		17-7-3	37			5.22s Harding	14,002
29   12/08   © LNK	28	12/06				W							*17,562
30   12/10	29												*18,118
31   12/13   @ WPG			@ API										10,976
32   12/14 CH    3-4						** <u> </u>					/12n		*15,004
33   12/17   NY    1-2   L SO   20-8-5   45   1st/1st   22   Backstrom   *18   35   12/20   © CGY   1-2   L   20-10-5   45   1st/2nd   96   Harding   *15   36   12/22   EDM   1-4   L   20-11-5   45   1st/2nd   96   Harding   *15   36   12/22   EDM   1-4   L   20-11-5   45   1st/2nd   96   Harding   *15   36   12/22   EDM   1-4   L   20-11-5   45   1st/2nd   15   Backstrom   *16   37   12/26   COL   2-4   L   20-12-5   45   2ndr-5th   96,22   Backstrom   *15   38   12/28   RNSH   1-2   L   SO   20-12-6   46   2ndr-5th   96,22   Backstrom   *15   39   12/29   EDM   4-3   W   21-12-6   48   2ndr/5th   97,996,15   Backstrom   *15   40   12/31   AR   2-4   L   21-13-6   48   2ndr/5th   96,7   Backstrom   *15   41   10/4   © VAN   0-3   L   21-14-6   48   2ndr/5th   96,7   Backstrom   *15   41   10/4   © VAN   0-3   L   21-14-6   48   2ndr/5th   Harding   *18   42   10/7   © CGY   1-3   L   21-15-6   48   2ndr/5th   15   Backstrom   *15   43   11/0   SIS   5-4   W   SO   22-15-6   50   2ndr-5th   224,32,57   Harding   *18   44   11/2   © CH   2-5   L   22-16-6   50   2ndr-5th   224,32,57   Harding   *18   45   11/4   © STL   2-3   L   SO   22-15-7   51   2nd/8th   34,46p   Harding   *15   45   11/4   © CH   2-5   L   22-16-7   51   2nd/8th   34,46p   Harding   *15   45   11/4   © CH   2-5   L   22-18-7   51   2nd/8th   34,46p   Harding   *15   45   11/4   © COL   3-2   W   23-18-7   53   3nd/9th   25   Backstrom   *15   45   11/4   © COL   3-2   W   23-18-7   53   3nd/9th   25   Backstrom   *15   45   11/4   © COL   3-2   W   23-18-7   53   2nd/8th   34,45p   34,45							20				21 7 0		*19.254
34   12/19   @ VAN													*18,209
35   12/20 @ CGV							30						*18,890
36   12/22   @ EDM											0.0		*19,289
37   12/26   COL   C.4													*16,839
38   12/28   © NSH   1-2   L SO   20-12-6   46   2nd/s-th   15   Harding   *17   40   12/31   ARI   2-4   L   21-12-6   48   2nd/sth   9/39-96,15   Backstrom   *19   40   12/31   ARI   2-4   L   21-13-6   48   2nd/sth   96,7   Backstrom   *19   41   17/04   60 WM   0-3   L   21-14-6   48   2nd/sth   Harding   *19   42   17/07   © CGY   1-3   L   21-15-6   48   2nd/s-th   15   Backstrom   *19   42   17/07   © CGY   1-3   L   21-15-6   48   2nd/s-th   15   Backstrom   *19   44   17/12   0 CHH   2-5   L   22-15-6   50   2nd/s-th   10.21   HARDING/Hackett   *21   45   17/4   0 STL   2-3   L SO   22-15-6   50   2nd/s-th   10.21   HARDING/Hackett   *22   45   17/4   0 STL   2-3   L SO   22-15-7   51   2nd/sth   34.46p   Harding   *15   44   17/12   0 CHH   2-5   L   22-15-7   51   2nd/sth   34.46p   Harding   *15   47   17/4   0 CH   1-4   L   22-18-7   51   2nd/sth   14   Harding   *15   47   17/4   0 CH   1-4   L   22-18-7   51   3nd/sth   14   Harding   *15   48   17/4   0 CH   3-2   W   22-18-7   51   3nd/sth   10p.22.36.21.15   Harding   *15   47   17/4   0 CH   3-2   W   22-18-7   52   2nd/sth   44p.15.45   Backstrom   16   15   17/4   17/4   0 CH   1-4   L   22-18-7   57   2nd/sth   44p.15.45   Backstrom   16   15   20/24   0 CH   0 DH   1-3   L   25-19-7   57   2nd/sth   51   15   20/22   Backstrom   17   15   20/24   0 CH   0 DH   1-3   L   25-20-8   58   2nd/sth   51   15   26/24   Backstrom   17   15   20/24   0 CH   0 DH   1-3   L   25-20-8   58   2nd/sth   15   15   26/24   Backstrom   17   15   20/24   0 DH   1-3   L   25-20-8   58   2nd/sth   15   15   20/24   Backstrom   18   15   20/24   Backstrom   18   15   20/24   Backstrom   18   25/24-8   58   4th/12th   10   Backstrom   18   25/24-8   58   4th/12th   10   Backstrom   19   25/24-9   59   4th/12th   10   Backstrom   19   25/24-9   59   4th/12th   10   Backstrom   19   25/24-9   20/24   2													
39   12/29   EDM		12/26											*19,290
40   12/31   ARI	38	12/28				L	. SO	20-12-6					*17,113
42   107	39		EDM			W		21-12-6			9,79,96,1		*19,194
43   1/10   © CGY						L				2nd/5th	96,/		*19,297
43   1/10   SIS   5-4   W   SO   22-15-6   50   2ndf-6th   22-43,257   Harding *18   44   1/12   © CHI   2-5   L   22-16-7   51   2ndf8th   34,45p   Harding *15   45   1/14   © STI   2-3   L   SO   22-16-7   51   2ndf8th   34,45p   Harding *15   46   1/17   © PHI   1-5   L   22-17-7   51   2ndf8th   34,45p   Harding *15   47   1/19   © TOR   L-4   L   22-18-7   51   2ndf8th   14   Harding *15   47   1/19   © TOR   L-4   L   22-18-7   51   2ndf8th   14   Harding *15   48   1/11   DAL   5-2   W   23-18-7   53   3nd/9th   25   Backstrom *18   48   1/21   DAL   5-2   W   23-18-7   53   3nd/9th   10p.22,36,21,15   Harding *15   49   1/24   © COL   3-2   W   24-18-7   55   2nd/8th   44p.15,45   Backstrom   16   50   1/31   NSH   4-5   L   24-19-7   55   2nd/8th   44p.15,45   Backstrom   16   50   1/31   NSH   4-5   L   24-19-7   55   2nd/8th   15,15p.22,21   Harding   17   51   200   © COL   1-0   W   25-19-7   57   2nd/8th   5   Backstrom   14   52   2/04   © DAL   1-2   L   SO   25-19-8   58   2nd/8th   21   Backstrom   18   53   207   © COL   1-3   L   25-20-8   58   2nd/8th   21   Backstrom   17   55   271   CBJ   L   27   27   27   27   27   27   27		1/04											*18,890
44   1/12   @ CHI						L							*19,289
46		1/10	SJS			W	SO	22-15-6			22,43,25,	,7 Harding	*18,986
46						L							*21,490
48		1/14		2-	-3	L	. SO	22-16-7	51	2nd/8th	34,46p	Harding	*19,150
48 1/21 DAL 5-2 W 23-18-7 53 3rd/9th 10p.22.36.21 15 Harding *19 49 1/24 @ COL 3-2 W 24-18-7 55 2nd/8th 44p.15,45 Backstrom 16 50 1/31 NSH 4-5 L 24-19-7 55 2nd/8th 15,15p.22.21 Harding 17 51 2/02 @ COL 1-0 W 25-19-7 57 2nd/8th 5 Backstrom 14 52 2/04 @ DAL 1-2 L SO 25-19-8 58 2nd/8th 21 Backstrom *18 53 2/07 @ CBI 1-3 L 25-19-8 58 2nd/8th 21 Backstrom *18 53 2/07 @ CBI 1-3 L 25-20-8 58 2nd/8th 39 Backstrom 11 54 2/09 VAN 2-5 L 25-11-8 58 1-2nd/9th 39 Backstrom 17 55 2/11 CBI 1-3 L 25-22-8 58 2nd/9-8th 39 Backstrom 17 55 2/11 CBI 1-3 L 25-22-8 58 2nd/9-8th 15,10p Backstrom *18 56 2/14 ANA 1-2 L 2 L 25-21-8 58 1-2nd/9-8th 10 Backstrom *18 57 2/16 WPG 3-4 L SO 25-39-8 59 4th/12th 10 Backstrom *19 58 2/18 @ STL 0-4 L 25-24-9 59 4th/12th 10,10p,9 Backstrom *19 59 2/19 BOS 2-0 W 26-24-9 59 4th/12th 10,10p,9 Backstrom *19 50 2/23 @ PLA 3-2 W SO 27-24-9 63 4th/12th 21,7p Backstrom *19 60 2/23 @ PLA 3-2 W SO 27-24-9 63 4th/12th 21,7p Backstrom 13 61 2/24 @ DAL 1-4 L 27-25-9 63 4th/12th 21,7p Backstrom 13 62 2/26 SIS 4-3 W 28-25-9 65 4th/12th 21,7p Backstrom 17 63 3/28 LAK 0-4 L 28-26-9 65 4th/12th 21,7p Backstrom 17 64 3/01 @ MTL 4-5 L SO 28-26-10 66 4th/12th Backstrom 17 65 3/02 @ DET 0-6 L 28-27-10 66 4th/12th Backstrom 17 67 3/06 @ COL 1-7 L 28-29-10 66 4th/12th 28.28,15,10 BACKSTROM/Hackett 17 67 3/06 @ COL 1-7 L 28-29-10 68 4th/12th 21,33 HARDING/Hackett 17 68 3/01 @ MTL 4-5 L SO 28-26-10 66 4th/12th 21,33 HARDING/Hackett 17 69 3/10 @ MTL 4-5 L SO 28-26-10 68 4th/13th 10 Hackett 17 70 3/13 DAL 0-1 L 29-31-10 68 4th/13th 12,2,56p Hackett 17 71 3/17 CAR 3-3 L SO 28-29 L GA 4th/13th 12,2,56p Hackett 17 73 3/22 CGY 3-2 W SO 33-32-10 70 4th/13th 21,33 HARDING/Hackett 17 74 3/29 FLA 3-2 W SO 33-35-10 74 4th/13th 12,2,56p Hackett 18 75 3/25 @ WSH 0-3 L 31-33-10 72 4th/13th 12,2,56p Hackett 18 76 3/27 WSH 2-3 L 31-33-10 72 4th/13th 12,2,56p Hackett 18 77 3/29 FLA 3-2 W SO 33-35-10 74 4th/13th 12,2,56p Hackett 18 78 3/31 LAK 4-3 W SO 33-35-10 78 4th/13th 12,2,56p Hackett 18 79 4/01 @ CHI 5-4 W SO 34-35-11 81 4th/12th 15 Bac	46	1/17	@ PHI	1-	-5	L		22-17-7	51	2nd/8th	14	Harding	*19,787
49 1/24 @ COL 3-2 W 24-18-7 55 2nd/8th 44p,15,45 Backstrom 16 50 1/31 NSH 4-5 L 24-19-7 55 2nd/8th 5 Backstrom 17 51 2/02 @ COL 1-0 W 25-19-7 57 2nd/8th 5 Backstrom 14 52 2/04 @ DAL 1-2 L SO 25-19-8 58 2nd/8th 21 Backstrom 18 53 2/07 @ CBJ 1-3 L 25-20-8 58 2nd/t-8th 39 Backstrom 11 54 2/09 VAN 2-5 L 25-21-8 58 1-2nd/t-9th 15,10p Backstrom 17 55 2/11 CBJ 1-3 L 25-22-8 58 4th/12th 10 Backstrom 18 56 2/14 ANA 1-2 L 25-23-8 58 4th/12th 15p Harding 17 57 2/16 WPG 3-4 L SO 25-39-9 9 4th/12th 15p Harding 17 58 2/13 @ STL 0-4 L 25-24-9 59 4th/12th 10,10p,9 Backstrom 19 58 2/19 BOS 2-0 W 26-24-9 59 4th/12th 10 Backstrom 19 59 2/19 BOS 2-0 W 26-24-9 61 4th/12th 10 Backstrom 13 61 2/24 @ DAL 1-4 L 27-25-9 63 4th/12th 10 Backstrom 13 62 2/26 SJS 4-3 W SO 27-24-9 63 4th/12th 10 Backstrom 13 62 2/26 SJS 4-3 W SO 27-24-9 64 4th/12th 10 Backstrom 13 63 2/28 LAK 0-4 L 28-26-9 65 4th/12th 10 Backstrom 13 64 3/01 @ MTL 4-5 L SO 28-26-10 66 4th/12th Backstrom 17 65 3/02 @ DET 0-6 L 28-27-10 66 4th/12th Backstrom 17 66 3/04 COL 0-2 L 28-28-10 66 4th/12th Backstrom 17 67 3/06 @ COL 1-7 L 28-29-10 68 4th/12th 10 Backstrom 17 68 3/08 @ ARI 3-2 W SO 29-29-10 68 4th/13th 10 HACKETI/Harding 13 68 3/08 @ ARI 3-2 W SO 29-29-10 68 4th/13th 10 HACKETI/Harding 17 70 3/13 DAL 0-1 L 29-30-10 68 4th/13th 10 HACKETI/Harding 17 71 3/17 CAR 3-5 L 29-31-10 68 4th/13th 11 Hackett 17 70 3/13 DAL 0-1 L 29-31-10 68 4th/13th 15,14 Hackett 17 71 3/17 CAR 3-5 L 29-31-10 68 4th/13th 15,14 Hackett 17 71 3/17 CAR 3-5 L 29-31-10 68 4th/13th 15,14 Hackett 17 73 3/29 CGY 3-2 W SO 3-29-10 68 4th/13th 15,14 Harding 17 73 3/29 CGY 3-2 W SO 3-29-10 68 4th/13th 15,14 Harding 17 74 3/24 @ BUF 1-3 L 3-3 L 3-3-3-10 72 4th/13th 15,14 Harding 17 75 3/25 @ WSH 0-3 L 3-3-3-3-10 70 4th/13th 15,14 Harding 17 76 3/27 NYR 2-3 L 3-3-3-3-10 70 4th/13th 15,14 Harding 17 77 3/29 FLA 3-2 W SO 3-3-3-10 77 4th/13th 15,14 Harding 17 78 3/29 CGY 3-2 W SO 3-3-3-10 77 4th/13th 15,14 Harding 17 79 3/29 FLA 3-2 W SO 3-3-3-10 77 4th/13th 15,14 Harding 17 79 3/29 FLA 3-2 W SO 3-3-3-10 77 4t	47	1/19	@ TOR	1-	-4	L			51	3rd/9th	25	Backstrom	*19,421
49 1/24 @ COL 3-2 W 24-18-7 55 2nd/8th 44p,15,45 Backstrom 16 50 1/31 NSH 4-5 L 24-19-7 55 2nd/8th 5 Backstrom 17 51 2/02 @ COL 1-0 W 25-19-7 57 2nd/8th 5 Backstrom 14 52 2/04 @ DAL 1-2 L SO 25-19-8 58 2nd/8th 21 Backstrom 18 53 2/07 @ CBJ 1-3 L 25-20-8 58 2nd/t-8th 39 Backstrom 11 54 2/09 VAN 2-5 L 25-21-8 58 1-2nd/t-9th 15,10p Backstrom 17 55 2/11 CBJ 1-3 L 25-22-8 58 4th/12th 10 Backstrom 18 56 2/14 ANA 1-2 L 25-23-8 58 4th/12th 15p Harding 17 57 2/16 WPG 3-4 L SO 25-39-9 9 4th/12th 15p Harding 17 58 2/13 @ STL 0-4 L 25-24-9 59 4th/12th 10,10p,9 Backstrom 19 58 2/19 BOS 2-0 W 26-24-9 59 4th/12th 10 Backstrom 19 59 2/19 BOS 2-0 W 26-24-9 61 4th/12th 10 Backstrom 13 61 2/24 @ DAL 1-4 L 27-25-9 63 4th/12th 10 Backstrom 13 62 2/26 SJS 4-3 W SO 27-24-9 63 4th/12th 10 Backstrom 13 62 2/26 SJS 4-3 W SO 27-24-9 64 4th/12th 10 Backstrom 13 63 2/28 LAK 0-4 L 28-26-9 65 4th/12th 10 Backstrom 13 64 3/01 @ MTL 4-5 L SO 28-26-10 66 4th/12th Backstrom 17 65 3/02 @ DET 0-6 L 28-27-10 66 4th/12th Backstrom 17 66 3/04 COL 0-2 L 28-28-10 66 4th/12th Backstrom 17 67 3/06 @ COL 1-7 L 28-29-10 68 4th/12th 10 Backstrom 17 68 3/08 @ ARI 3-2 W SO 29-29-10 68 4th/13th 10 HACKETI/Harding 13 68 3/08 @ ARI 3-2 W SO 29-29-10 68 4th/13th 10 HACKETI/Harding 17 70 3/13 DAL 0-1 L 29-30-10 68 4th/13th 10 HACKETI/Harding 17 71 3/17 CAR 3-5 L 29-31-10 68 4th/13th 11 Hackett 17 70 3/13 DAL 0-1 L 29-31-10 68 4th/13th 15,14 Hackett 17 71 3/17 CAR 3-5 L 29-31-10 68 4th/13th 15,14 Hackett 17 71 3/17 CAR 3-5 L 29-31-10 68 4th/13th 15,14 Hackett 17 73 3/29 CGY 3-2 W SO 3-29-10 68 4th/13th 15,14 Harding 17 73 3/29 CGY 3-2 W SO 3-29-10 68 4th/13th 15,14 Harding 17 74 3/24 @ BUF 1-3 L 3-3 L 3-3-3-10 72 4th/13th 15,14 Harding 17 75 3/25 @ WSH 0-3 L 3-3-3-3-10 70 4th/13th 15,14 Harding 17 76 3/27 NYR 2-3 L 3-3-3-3-10 70 4th/13th 15,14 Harding 17 77 3/29 FLA 3-2 W SO 3-3-3-10 77 4th/13th 15,14 Harding 17 78 3/29 CGY 3-2 W SO 3-3-3-10 77 4th/13th 15,14 Harding 17 79 3/29 FLA 3-2 W SO 3-3-3-10 77 4th/13th 15,14 Harding 17 79 3/29 FLA 3-2 W SO 3-3-3-10 77 4t	48	1/21	DAL	5-	-2	W		23-18-7	53	3rd/9th	10p,22,36,2	1,15 Harding	*19,213
51         2/02         ⊕ COL         1-0         W         25-19-7         57         2nd/8th         5         Backstrom         14           52         2/04         ⊕ DAL         1-2         L         25-9-8         58         2nd/8th         21         Backstrom         *11           53         2/07         ⊕ CBJ         1-3         L         25-20-8         58         2nd/1-9th         1510p         Backstrom         17           55         2/11         CBJ         1-3         L         25-21-8         58         1-2nd/1-9th         1510p         Backstrom         *18           56         2/14         ANA         1-2         L         25-23-8         58         4th/12th         10         Backstrom         *18           57         2/16         WPG         3-4         L         25-23-8         58         4th/12th         15p         Harding         *19           58         2/18         ØSTIL         0-4         L         25-24-9         59         4th/12th         110p.9         Backstrom         *19           59         2/19         BOS         2-0         W         26-24-9         69         4th/12th         4th/2	49		@ COL			W		24-18-7			44p,15,4	5 Backstrom	16,291
51         2/02         ⊕ COL         1-0         W         25-19-7         57         2nd/8th         5         Backstrom         14           52         2/04         ⊕ DAL         1-2         L         25-9-8         58         2nd/8th         21         Backstrom         *11           53         2/07         ⊕ CBJ         1-3         L         25-20-8         58         2nd/1-9th         1510p         Backstrom         17           55         2/11         CBJ         1-3         L         25-21-8         58         1-2nd/1-9th         1510p         Backstrom         *18           56         2/14         ANA         1-2         L         25-23-8         58         4th/12th         10         Backstrom         *18           57         2/16         WPG         3-4         L         25-23-8         58         4th/12th         15p         Harding         *19           58         2/18         ØSTIL         0-4         L         25-24-9         59         4th/12th         110p.9         Backstrom         *19           59         2/19         BOS         2-0         W         26-24-9         69         4th/12th         4th/2	50	1/31	NSH	4-	-5	L		24-19-7	55	2nd/8th	15,15p,22,	21 Harding	17,325
52         204         @ DAL         1-2         L         S0         25-19-8         58         2nd/8th         21         Backstrom         *18           53         2/07         @ CBJ         1-3         L         25-20-8         58         2nd/r-8th         39         Backstrom         11           54         2/09         VRN         2-5         L         25-21-8         58         2nd/r-9th         15,10p         Backstrom         17           55         2/11         CBJ         1-3         L         25-22-8         58         4th/12th         10         Backstrom         *18           56         2/14         ANA         1-2         L         25-23-8         58         4th/12th         10         Backstrom         *19           57         2/16         WPG         3-4         L         S0         25-23-9         59         4th/12th         10,10p.9         Backstrom         *19           58         2/13         ØSDS         2-0         W         26-24-9         61         4th/12th         10,10p.9         Backstrom         *19           59         2/19         BOS         2-0         W         26-24-9         61		2/02				W		25-19-7	57	2nd/8th	5	Backstrom	14,186
53         2/07         ⊗ (BI)         1-3         L         25-20-8         58         2-ndt/-8th         39         Backstrom         11           54         2/09         VAN         2-5         L         25-21-8         58         1-2ndt/-9th         15,10p         Backstrom         17           55         2/11         CBJ         1-3         L         25-22-8         58         4th/12th         10         Backstrom         *18           56         2/14         ANA         1-2         L         25-23-8         58         4th/12th         15p         Harding         *19           58         2/18         ØSTL         0-4         L         25-24-9         59         4th/12th         10,10p.9         Backstrom         *19           59         2/19         BOS         2-0         W         26-24-9         59         4th/12th         36,7p         Backstrom         *19           60         2/23         ØPLA         1.4         L         27-25-9         63         4th/12th         21,7p         Backstrom         13           61         2/26         SIS         4-3         W         28-26-9         65         4th/12th <td< td=""><td>52</td><td>2/04</td><td>@ DAL</td><td>1-</td><td>-2</td><td>L</td><td>. S0</td><td>25-19-8</td><td>58</td><td></td><td>21</td><td></td><td>*18,532</td></td<>	52	2/04	@ DAL	1-	-2	L	. S0	25-19-8	58		21		*18,532
54         209         VAN         2-5         L         25-21-8         58         t-2ndt-19th         15,10p         Backstrom         17           55         2/11         CBJ         1-3         L         25-22-8         58         4th/12th         10         Backstrom         *18           56         2/14         ANA         1-2         L         25-23-8         58         4th/12th         15p         Harding         17           57         2/16         WPG         3-4         L         20-23-9         59         4th/12th         10,10p,9         Backstrom         *19           59         2/18         @ STL         0-4         L         25-24-9         59         4th/12th         10,10p,9         Backstrom         *19           60         2/23         @ FLA         3-2         W         26-24-9         61         4th/12th         26,7p         Backstrom         *19           60         2/24         @ DAL         1-4         L         27-24-9         63         4th/12th         21,7p         Backstrom         *19           61         2/24         @ DAL         1-4         L         27-25-9         63         4th/12th	53	2/07	@ CBJ	1-	-3	L		25-20-8	58		39		11,237
55   27  1   CB    1-3   L   25-22-8   58   4th/12th   10   Backstrom   *18   56   27  4   ANA   1-2   L   25-23-8   58   4th/12th   15p   Harding   77   57   27  6   WPG   3-4   L   SO   25-23-9   59   4th/12th   10,10p,9   Backstrom   *19   58   27  8   ØSTL   0-4   L   25-24-9   59   4th/12th   10,10p,9   Backstrom   *19   59   27  9   BOS   2-0   W   26-24-9   61   4th/12th   21,7p   Backstrom   *19   60   2723   @FIA   3-2   W   SO   27-24-9   63   4th/12th   21,7p   Backstrom   31   61   2724   @FDAL   1-4   L   27-25-9   63   4th/12th   21,7p   Backstrom   13   62   2726   SIS   4-3   W   28-25-9   65   4th/12th   22,55p,7.41   Backstrom   17   63   2728   LAK   0-4   L   28-26-9   65   4th/12th   28,28,15,10   BACKSTROM/Hackett   31   64   30.1   @MTL   4-5   L   SO   28-26-10   66   4th/12th   28,28,15,10   BACKSTROM/Hackett   32   65   3702   @FIT   0-6   L   28-27-10   66   4th/12th   28,28,15,10   BACKSTROM/Hackett   37   63   3708   @ARI   3-2   W   SO   29-29-10   68   4th/12th   10   HACKETT/HARDING/Hackett   17   67   3706   @COL   1-7   L   28-28-10   68   4th/13th   10   HACKETT/HARDING/Hackett   17   17   37/13   DAL   0-1   L   29-30-10   68   4th/13th   21,38   HARDING/Hackett   17   37/13   DAL   0-1   L   29-30-10   68   4th/13th   21,28,26   Hackett   17   37/13   DAL   0-1   L   29-31-10   68   4th/13th   21,25,260   Hackett   17   37/13   DAL   0-1   L   29-31-10   68   4th/13th   21,25,260   Hackett   17   37/13   DAL   0-1   L   29-31-10   68   4th/13th   21,25,260   Hackett   17   37/13   DAL   0-1   L   29-31-10   68   4th/13th   21,25,260   Hackett   17   37/13   DAL   0-1   L   29-31-10   68   4th/13th   21,25,260   Hackett   17   37/13   DAL   0-1   L   29-31-10   68   4th/13th   21,25,260   Hackett   17   37/13   DAL   0-1   L   29-31-10   68   4th/13th   21,25,260   Hackett   17   37/13   DAL   0-1   L   29-31-10   68   4th/13th   21,25,260   Hackett   18   37/13   37/13   37/13   37/13   37/13   37/13   37/13   37/13   37/13   37/13   37/13   37/13   37/13   37/13   37/13						1							17,859
Section   Sect						ī							*18,958
57         2/16         WPG         3-4         L         SO         25-23-9         59         4th/12th         10,10,9         Backstrom         *19           58         2/18         @ STL         0-4         L         25-24-9         59         4th/12th         1         Harding         *19           59         2/19         BOS         2-0         W         26-24-9         61         4th/12th         36,7p         Backstrom         *13           60         2/23         @ FLA         3-2         W         S0         27-24-9         63         4th/12th         21,7p         Backstrom         *13           61         2/24         @ DAL         1.4         L         27-25-9         63         4th/12th         21,7p         Backstrom         17           62         2/26         SIS         4-3         W         28-25-9         65         4th/12th         22,5p,741         Backstrom         17           64         3/01         @ MTL         4-5         L         S0         28-26-10         66         4th/12th         28,28,15,10         BACKSTROM/Harding         *21           65         3/02         @ DET         0-6         L						ī							17,552
58         2/18         @ STL         0-4         L         25-24-9         59         4th/12th         Harding         *19           59         2/19         BOS         2-0         W         26-24-9         61         4th/12th         36,7p         Backstrom         *18           60         2/23         @ FLA         3-2         W         SO         27-24-9         63         4th/12th         10p         Backstrom         13           61         2/24         @ DAL         1.4         L         27-25-9         63         4th/12th         10p         Backstrom         17           63         2/28         LSK         0.4         3         W         28-25-9         65         4th/12th         10p         Backstrom         17           63         2/28         LAK         0.4         L         28-26-9         65         4th/12th         Backstrom         17           64         3/01         Ø DET         0.6         L         28-26-9         65         4th/12th         28.28,15,10         Backstrom         17           65         3/02         Ø DET         0.6         L         28-27-10         66         4th/12th         28.2		2/16				ī	90						*19,060
59   2/19   BOS   2-0   W   26-24-9   61   4th/12th   36.7p   Backstrom   *19   60   2/23   @ PLA   3-2   W   SO   27-24-9   63   4th/12th   21.7p   Backstrom   13   61   2/24   @ DAL   1-4   L   27-25-9   63   4th/12th   10p   BACKSIROM/Hackett   13   62   2/26   SIS   4-3   W   28-25-9   65   4th/12th   22.55p,7.41   Backstrom   17   63   2/28   LAK   0-4   L   28-26-9   65   4th/12th   22.55p,7.41   Backstrom   17   64   3/01   @ MIL   4-5   L   SO   28-26-10   66   4th/12th   28.28.15,10   BACKSIROM/Harding   *21   65   3/02   @ DET   0-6   L   28-27-10   66   4th/12th   28.28.15,10   BACKSIROM/Harding   *21   66   3/04   COL   0-2   L   28-28-10   66   4th/1-12th   HARDING/Hackett   *70   47   47   47   47   47   47   47											10,100,		*19,150
60 2/23 ⊕ FLA 3-2 W SO 27-24-9 63 4th/12th 21,7p Backstrom 13 61 2/24 ⊕ DAL 1-4 L 27-25-9 63 4th/12th 10p BACKSTROM/Hackett 13 62 2/26 SIS 4-3 W 28-25-9 65 4th/12th 22,55p,7,41 Backstrom 17 63 2/28 LAK 0-4 L 28-26-9 65 4th/12th 28,28,15,10 BACKSTROM/Hackett 13 64 3/01 ⊕ MTL 4-5 L SO 28-26-10 66 4th/12th Backstrom 17 65 3/02 ⊕ DET 0-6 L 28-27-10 66 4th/12th 19,28,28,15,10 BACKSTROM/Harding *21 65 3/02 ⊕ DET 0-6 L 28-27-10 66 4th/12th HARDING/Hackett *10 67 3/06 ⊕ COL 1-7 L 28-28-10 66 4th/12th HARDING/Hackett *17 67 3/06 ⊕ COL 1-7 L 28-29-10 66 4th/13th 10 HACKETI/Harding 13 68 3/08 ⊕ ARI 3-2 W SO 29-29-10 68 4th/13th 21,33 HARDING/Hackett 17 69 3/11 CGY 3-4 L 29-30-10 68 4th/13th 21,33 HARDING/Hackett 17 70 3/13 DAL 0-1 L 29-31-10 68 4th/13th 21,25,26p Hackett 17 71 3/17 CAR 3-5 L 29-32-10 68 4th/13th 21,25,26p Hackett 17 71 3/17 CAR 3-5 L 29-32-10 68 4th/13th 21,25,26p Hackett 17 71 3/17 CAR 3-5 L 29-32-10 68 4th/13th 21,25,26p Hackett 17 73 3/22 CGY 3-2 W SO 31-32-10 70 4th/13th 26,21 Harding 17 73 3/22 CGY 3-2 W SO 31-32-10 72 4th/13th 15p,14 Harding 17 74 3/24 ⊕ BUF 1-3 L 31-33-10 72 4th/13th 15p,14 Harding 17 75 3/25 ⊕ WSH 0-3 L 31-34-10 72 4th/13th 14,25,26 Backstrom 16 77 3/29 FLA 3-2 W SO 33-35-10 74 4th/13th 21,26,9 Backstrom 18 78 3/31 LAK 4-3 W SO 33-35-10 77 4th/13th 14,25,26 Backstrom 18 79 4/01 ⊕ CHI 5-4 W SO 34-35-10 78 4th/12th 15 Backstrom *18 80 4/03 ⊕ NSH 1-2 L SO 34-35-11 81 4th/12th 15 Backstrom *18 81 4/07 ARI 1-4 L S-35-6-11 81 4th/12th 15 Backstrom *18						W					36.7n		*19,198
61 2/24 ⊕ DAL 1.4 L 27-25-9 63 4th/12th 10p BACKSTROMHAckett 13 62 2/26 SJS 4-3 W 28-25-9 65 4th/12th 22,55p,7.41 Backstrom 17 63 2/28 LAK 0.4 L 28-26-9 65 4th/12th 22,55p,7.41 Backstrom 17 64 3/01 ⊕ MTL 4-5 L SO 28-26-10 66 4th/12th 28,28,15,10 BACKSTROMHArding *21 65 3/02 ⊕ DET 06 L 28-27-10 66 4th/12th 14DNDK/Hackett *20 66 3/04 COL 02 L 28-28-10 66 4th/12th 14DNDK/Hackett *20 66 3/04 COL 02 L 28-28-10 66 4th/13th 10 HACKET/Harding 13 68 3/08 ⊕ ARI 32 W SO 28-29-10 68 4th/13th 10 HACKET/Harding 13 68 3/08 ⊕ ARI 32 W SO 28-29-10 68 4th/13th 21,38 HARDING/Hackett 11 69 3/11 CGY 34 L 29-30-10 68 4th/13th 21,38 HARDING/Hackett 17 70 3/13 DAL 01 L 29-31-10 68 4th/13th 22,56,60 Hackett 17 71 3/17 CAR 35 L 29-32-10 68 4th/13th 21,25,26p Hackett 17 71 3/17 CAR 35 L 29-32-10 68 4th/13th 21,25,26p Hackett *18 72 3/19 VAN 20 W 30-32-10 70 4th/13th 26,21 Harding 17 33/22 CGY 32 W SO 31-32-10 72 4th/13th 26,21 Harding 17 33/22 CGY 32 W SO 31-32-10 72 4th/13th 38 Harding 17 74 3/24 ⊕ BUF 13 L 31-33-10 72 4th/13th 38 Harding *18 75 3/25 ⊕ WSH 03 L 31-33-10 72 4th/13th 21,26,9 Backstrom 16 77 3/29 FLA 32 W SO 33-35-10 74 4th/13th 21,26,9 Backstrom 18 79 4/01 ⊕ CHI 5-4 W SO 33-35-11 81 4th/12th 15 Backstrom *18 84 4/07 ARI 14 L 35-36-11 81 4th/12th 15 Backstrom *18 84 4/07 ARI 14 L 35-36-11 81 4th/12th 15 Backstrom *18 84 4/07 ARI 14 L 35-36-11 81 4th/12th 15 Backstrom *18 84 4/07 ARI 14 L 35-36-11 81 4th/12th 15 Backstrom *18 84 4/07 ARI 14 L 35-36-11 81 4th/12th 15 Backstrom *18 84 4/07 ARI 14 L 35-36-11 81 4th/12th 15 Backstrom *18 84 4/07 ARI 14 L 35-36-11 81 4th/12th 15 Backstrom *18 84 4/07 ARI 14 L 35-36-11 81 4th/12th 15 Backstrom *18 84 4/07 ARI 14 L 35-36-11 81 4th/12th 15 Backstrom *18 84 4/07 ARI 14 L 35-36-11 81 4th/12th 15 Backstrom *18 84 4/07 ARI 14 L 35-36-11 81 4th/12th 15 Backstrom *18 84 4/07 ARI 14 L 35-36-11 81 4th/12th 15 Backstrom *18 84 4/07 ARI 14 L 35-36-11 81 4th/12th 15 Backstrom *18 84 4/07 ARI 14 L 35-36-11 81 4th/12th 15 Backstrom *18							SU				21.7n		13,130
62         2/26         SIS         4-3         W         28-25-9         65         4th/12th         22,55p,7,41         Backstrom         17           63         2/28         LAK         0-4         L         28-26-9         65         4th/12th         Backstrom         17           64         3/01         @ MIL         4-5         L         S0         28-26-10         66         4th/12th         BackStr0Mhlarding         *21           65         3/02         @ DET         0-6         L         28-27-10         66         4th/12th         HARDING/Hackett         *20           66         3/04         COL         0-2         L         28-28-10         66         4th/1-12th         Hackett         17           67         3/06         @ COL         1-7         L         28-28-10         66         4th/1-12th         10         HACKET/Harding         13           68         3/08         @ ARI         3-2         W         SO         29-29-10         68         4th/13th         1         Hackett         17           70         3/13         DAL         0-1         L         29-31-10         68         4th/13th         1         Hacket			@ DAI				- 50	27-25-9				BACKSTROM/Hackett	13,144
63 2/28 LAK 0-4 L 28-26-9 65 4th/12th Backstrom 17 64 3/01						w							17,401
65 3/02 ⊕ DET						- 1		20 20 0			۷۷,۵۵۵,۱٫۹		17,401
65 3/02 ⊕ DET						L	90				20 20 15		17,317 *21,273
66 3/04 COL 0-2 L 28-28-10 66 4th/t-12th Hackett 17 67 3/06							. 30				20,28,13,		*20,066
67 3/06 @ COL 1-7 L 28-29-10 66 4th/13th 10 HACKET/Harding 13 68 3/08 @ ARI 3-2 W SO 29-29-10 68 4th/13th 21,38 HARDING/Hackett 11 69 3/11 CGY 3-4 L 29-30-10 68 4th/13th 26,26,10 Hackett 17 70 3/13 DAL 0-1 L 29-31-10 68 4th/13th 21,25,269 Hackett 17 17 3/17 CAR 3-5 L 29-32-10 68 4th/13th 21,25,269 Hackett 17 18 17 3/12 CGY 3-2 W 30-32-10 70 4th/13th 26,021 Harding 17 18 3/22 CGY 3-2 W SO 31-32-10 72 4th/13th 15p,14 Harding 17 18 3/24 @ BUF 1-3 L 31-33-10 72 4th/13th 38 Harding 17 18 3/24 @ BUF 1-3 L 31-33-10 72 4th/13th 38 Harding 18 18 18 18 18 18 18 18 18 18 18 18 18						_							
68 3/08 @ ARI 3-2 W SO 29-29-10 68 4th/13th 21,38 HARDING/hackett 11 1 1 1 1 1 1 1 1 1 1 1 1 1 1 1 1 1											10	Hackett	17,354
69         3/11         CGY         3-4         L         29-30-10         68         4th/r-12th         26,26,10         Hackett         17           70         3/13         DAL         0-1         L         29-31-10         68         4th/13th         1         26,26,10         Hackett         17           71         3/17         CAR         3-5         L         29-32-10         68         4th/13th         21,25,26p         Hackett         *18           72         3/19         VAN         2-0         W         30-32-10         70         4th/13th         26,21         Harding         17           73         3/22         CGY         3-2         W         S0-32-10         72         4th/13th         26,21         Harding         17           74         3/24         @ BUF         1-3         L         31-31-10         72         4th/13th         38         Harding         *18           75         3/25         @ WSH         0-3         L         31-34-10         72         4th/13th         38         Harding         *18           76         3/27         NYR         2-3         L         31-35-10         72         4th/13th						14/							13,385
70         3/13         DAL         0-1         L         29-31-10         68         4th/13th         21,25,26p         Hackett         17           71         3/17         CAR         3-5         L         29-32-10         68         4th/13th         21,25,26p         Hackett         *18           72         3/19         VAN         2-0         W         30-32-10         70         4th/13th         26p,21         Harding         17           73         3/22         CGY         3-2         W         S0         31-32-10         72         4th/13th         15p,14         Harding         17           74         3/24         Ø BUF         1-3         L         31-34-10         72         4th/13th         38         Harding         17           75         3/25         Ø WSH         0-3         L         31-34-10         72         4th/13th         38         Harding         17           76         3/27         NYR         2-3         L         31-34-10         72         4th/13th         21p,9p         Harding         17           77         3/29         FLA         3-2         W         01         32-35-10         74						VV .	20						11,716
71   3/17   CAR   3-5   L   29-32-10   68   4th/13th   21,25,26p   Hackett   *18   72   3/19   VAN   2-0   W   30-32-10   70   4th/13th   26p,21   Harding   17   73   3/22   CGY   3-2   W   SO   31-32-10   72   4th/13th   15p,14   Harding   17   74   3/24   © BUF   1-3   L   31-33-10   72   4th/13th   38   Harding   *18   75   3/25   © WSH   0-3   L   31-33-10   72   4th/13th   38   Harding   *18   76   3/27   NYR   2-3   L   31-33-10   72   4th/13th   Hackett   *18   76   3/27   NYR   2-3   L   31-35-10   72   4th/13th   21p,9p   Harding   17   77   3/29   FLA   3-2   W   OT   32-35-10   74   4th/13th   21p,69   Backstrom   16   78   3/31   LAK   4-3   W   SO   33-35-10   76   4th/13th   21p,69   Backstrom   *18   4/03   © NSH   1-2   L   SO   34-35-11   78   4th/12th   10,15p,421   Harding   *21   80   4/03   © NSH   1-2   L   SO   34-35-11   81   4th/12th   15   Backstrom   *18   82   4/07   ARI   1-4   L   35-36-11   81   4th/12th   15   Backstrom   *18   82   4/07   ARI   1-4   L   35-36-11   81   4th/12th   15   Backstrom   *18   82   4/07   ARI   1-4   L   35-36-11   81   4th/12th   15   Backstrom   *18   82   4/07   ARI   1-4   L   35-36-11   81   4th/12th   15   Backstrom   *18   82   4/07   ARI   1-4   L   35-36-11   81   4th/12th   15   Backstrom   *18   82   4/07   ARI   1-4   L   35-36-11   81   4th/12th   15   Backstrom   *18   82   4/07   ARI   1-4   L   35-36-11   81   4th/12th   15   Backstrom   *18   82   4/07   ARI   1-4   L   35-36-11   81   4th/12th   15   82   4/07   ARI   1-4   L   35-36-11   81   4th/12th   15   82   4/07   ARI   1-4   L   35-36-11   81   4th/12th   15   82   4/07   ARI   1-4   L   35-36-11   81   4th/12th   15   82   4/07   ARI   1-4   L   35-36-11   81   4th/12th   15   4/07   4											26,26,10		17,119
72 3/19 VAN 2-0 W 30-32-10 /0 4th/13th 26p,21 Harding 1/7 73 3/22 CGY 3-2 W S0 31-32-10 /72 4th/13th 38 Harding 1/7 74 3/24 @ BUF 1-3 L 31-33-10 72 4th/13th 38 Harding *18 75 3/25 @ WSH 0-3 L 31-34-10 72 4th/13th 38 Harding *18 76 3/27 NYR 2-3 L 31-35-10 72 4th/13th 21p,9p Harding 1/7 77 3/29 FLA 3-2 W OT 32-35-10 74 4th/13th 21p,9p Harding 1/7 78 3/31 LAK 4-3 W S0 33-35-10 75 4th/13th 21p,69 Backstrom 16 79 4/01 @ CHI 5-4 W S0 34-35-10 76 4th/13th 142,526 Backstrom *18 80 4/03 @ NSH 1-2 L S0 34-35-10 78 4th/12th 10,15p,421 Harding *21 80 4/03 @ NSH 1-2 L S0 34-35-11 81 4th/12th 15 Backstrom *18 82 4/07 ARI 1-4 L S0 35-36-11 81 4th/12th 15 Backstrom *18						L						Hackett	17,326
72 3/19 VAN 2-0 W 30-32-10 /0 4th/13th 26p,21 Harding 1/7 73 3/22 CGY 3-2 W S0 31-32-10 /72 4th/13th 38 Harding 1/7 74 3/24 @ BUF 1-3 L 31-33-10 72 4th/13th 38 Harding *18 75 3/25 @ WSH 0-3 L 31-34-10 72 4th/13th 38 Harding *18 76 3/27 NYR 2-3 L 31-35-10 72 4th/13th 21p,9p Harding 1/7 77 3/29 FLA 3-2 W OT 32-35-10 74 4th/13th 21p,9p Harding 1/7 78 3/31 LAK 4-3 W S0 33-35-10 75 4th/13th 21p,69 Backstrom 16 79 4/01 @ CHI 5-4 W S0 34-35-10 76 4th/13th 142,526 Backstrom *18 80 4/03 @ NSH 1-2 L S0 34-35-10 78 4th/12th 10,15p,421 Harding *21 80 4/03 @ NSH 1-2 L S0 34-35-11 81 4th/12th 15 Backstrom *18 82 4/07 ARI 1-4 L S0 35-36-11 81 4th/12th 15 Backstrom *18	71		OTHE			L		29-32-10			21,25,26	p Hackett	*18,394
74         3/24         @ BUF         1-3         L         31-33-10         72         4th/13th         38         Harding         *18           75         3/25         @ WSH         0-3         L         31-34-10         72         4th/13th         Harding         17           76         3/27         NYR         2-3         L         31-35-10         72         4th/13th         21p.9p         Harding         17           77         3/29         FLA         3-2         W         01         32-35-10         74         4th/13th         21p.9p         Harding         17           78         3/31         LAK         4-3         W         S0         33-35-10         76         4th/13th         21p.9p         Harding         17           79         4/01         © CHI         5-4         W         S0         33-35-10         76         4th/13th         212,65         Backstrom         *18           80         4/03         © NSH         1-2         L         S0         34-35-10         78         4th/12th         10,15p.421         Harding         *21           81         4/03         © NSH         1-2         L         S0								30-32-10			26p,21	Harding	17,188
75         3/25         © WSH         0-3         L         31-34-10         72         4th/13th         Hackett         *18           76         3/27         NYR         2-3         L         31-35-10         72         4th/13th         21p,9p         Harding         17           77         3/29         FLA         3-2         W         01         32-35-10         74         4th/13th         21,26,9         Backstrom         16           78         3/31         LAK         4-3         W         S0         33-35-10         76         4th/13th         14,25,26         Backstrom         *18           79         4/01         © CHI         5-4         W         S0         34-35-10         78         4th/12th         10,15p,4,21         Harding         *21           80         4/03         @ NSH         1-2         L         S0         34-35-10         78         4th/12th         15         Backstrom         *17           81         4/05         CHI         2-1         W         S0         34-35-11         79         4th/12th         15         Backstrom         *18           82         4/07         ARI         1-4         L </td <td></td> <td></td> <td></td> <td></td> <td></td> <td>W</td> <td>S0</td> <td>31-32-10</td> <td></td> <td></td> <td></td> <td></td> <td>17,002</td>						W	S0	31-32-10					17,002
75         3/25         © WSH         0-3         L         31-34-10         72         4th/13th         Hackett         *18           76         3/27         NYR         2-3         L         31-35-10         72         4th/13th         21p,9p         Harding         17           77         3/29         FLA         3-2         W         01         32-35-10         74         4th/13th         21,26,9         Backstrom         16           78         3/31         LAK         4-3         W         S0         33-35-10         76         4th/13th         14,25,26         Backstrom         *18           79         4/01         © CHI         5-4         W         S0         34-35-10         78         4th/12th         10,15p,4,21         Harding         *21           80         4/03         @ NSH         1-2         L         S0         34-35-10         78         4th/12th         15         Backstrom         *17           81         4/05         CHI         2-1         W         S0         34-35-11         79         4th/12th         15         Backstrom         *18           82         4/07         ARI         1-4         L </td <td></td> <td></td> <td></td> <td>1-</td> <td>-3</td> <td>L</td> <td></td> <td></td> <td></td> <td></td> <td>38</td> <td></td> <td>*18,690</td>				1-	-3	L					38		*18,690
76         3/27         NYR         2-3         L         31-35-10         72         4th/13th         21p.9p         Harding         17           77         3/29         FLA         3-2         W         0T         32-35-10         74         4th/13th         21,26,9         Backstrom         16           78         3/31         LAK         4-3         W         S0         33-35-10         76         4th/13th         14,25,26         Backstrom         *18           79         4/01         © CHI         5-4         W         S0         34-35-10         78         4th/12th         10,15p.4,21         Harding         *21           80         4/03         @ NSH         1-2         L         S0         34-35-11         79         4th/12th         15         Backstrom         *18           81         4/05         CHI         2-1         W         S0         35-35-11         81         4th/12th         22p         Harding         *18           82         4/07         ARI         1-4         L         35-36-11         81         4th/12th         15         Backstrom         *18			0 11011	0-	-3								*18,506
77         3/29         FIA         3-2         W         0T         32-35-10         74         4th/13th         21,26,9         Backstrom         16           78         3/31         LAK         4-3         W         S0         33-35-10         76         4th/13th         14,25,26         Backstrom         *18           79         4/01         © CHI         5-4         W         S0         34-35-10         78         4th/12th         10,15p.4,21         Harding         *21           80         4/03         © NSH         1-2         L         S0         34-35-11         79         4th/12th         15         Backstrom         *17           81         4/05         CHI         2-1         W         S0         34-35-11         81         4th/12th         15         Backstrom         *18           82         4/07         ARI         1-4         L         35-36-11         81         4th/12th         15         Backstrom         *18		3/27	NYR	2-	-3			31-35-10	72				17,880
78         3/31         LAK         4-3         W         SO         33-35-10         76         4th/13th         14,25,26         Backstrom         *18           79         4/01         @ CHI         5-4         W         SO         34-35-10         78         4th/12th         10,150,4,21         Harding         *21           80         4/03         @ NSH         1-2         L         SO         34-35-11         79         4th/12th         15         Backstrom         *17           81         4/05         CHI         2-1         W         SO         35-35-11         81         4th/12th         22p         Harding         *18           82         4/07         ARI         1-4         L         35-36-11         81         4th/12th         15         Backstrom         *18		3/29	FLA	3-	-2	W	OT		74	4th/13th			16,952
79         4/01         © CHI         5-4         W         S0         34-35-10         78         4th/12th         10,15p.4,21         Harding         *21           80         4/03         @ NSH         1-2         L         S0         34-35-11         79         4th/12th         15         Backstrom         *17           81         4/05         CHI         2-1         W         S0         35-35-11         81         4th/12th         22p         Harding         *18           82         4/07         ARI         1-4         L         35-36-11         81         4th/12th         15         Backstrom         *18													*18,209
80         4/03         @ NSH         1-2         L         SO         34-35-11         79         4th/12th         15         Backstrom         *17           81         4/05         CHI         2-1         W         SO         35-35-11         81         4th/12th         22p         Harding         *18           82         4/07         ARI         1-4         L         35-36-11         81         4th/12th         15         Backstrom         *18													*21,576
81         4/05         CHI         2-1         W         SO         35-35-11         81         4th/12th         22p         Harding         *18           82         4/07         ARI         1-4         L         35-36-11         81         4th/12th         15         Backstrom         *18				1-	-2	L	. SO	34-35-11					*17,113
82 4/07 ARI 1-4 L 35-36-11 81 4th/12th 15 Backstrom *18				2-	-1	W	S0	35-35-11					*18,643
						- 1							*18,864
													,00



# 2010-11 MINNESOTA WILD

# **2010-11 GAME-BY-GAME**





#	POS	PLAYER			GP	TOI/G	G	Α	PTS	+/-	PIM	PP	SH	GW	SOG	SH%
24	RW	MARTIN HAVLAT			78	18:21	22	40	62	-10	52	3	0	4	229	9.6
9	С	MIKKO KOIVU			71	19:29	17	45	62	4	50	7	1	3	191	8.9
15	LW	ANDREW BRUNETTE			82	16:47	18	28	46	-7	16	8	0	3	117	15.4
8	D	BRENT BURNS			80	25:02	17	29	46	-10	98	8	0	3	170	10.0
7	С	MATT CULLEN			78	18:01	12	27	39	-14	34	5	4	2	150	8.0
96	С	PIERRE-MARC BOUCHARD			59	15:42	12	26	38	-3	14	0	0	2	98	12.2
21	С	KYLE BRODZIAK			80	15:46	16	21	37	-4	56	2	1	1	126	12.7
20	RW	ANTTI MIETTINEN			73	17:01	16	19	35	-3	38	8	0	4	168	9.5
22	RW	CAL CLUTTERBUCK			76	15:50	19	15	34	-5	79	4	0	3	191	9.9
11	С	JOHN MADDEN			76	15:20	12	13	25	-9	10	1	1	4	107	11.2
3	D	MAREK ZIDLICKY			46	21:46	7	17	24	-6	30	3	0	0	53	13.2
55	D	NICK SCHULTZ			74	20:13	3	14	17	-4	38	0	0	0	46	6.5
12	RW	CHUCK KOBASEW			63	11:50	9	7	16	-6	19	0	0	1	74	12.2
23	LW	ERIC NYSTROM			82	13:18	4	8	12	-16	30	1	0	0	83	4.8
46	D	JARED SPURGEON*			53	15:04	4	8	12	-1	2	2	0	1	38	10.5
16	RW	BRAD STAUBITZ			71	6:30	4	5	9	-5	173	0	0	1	29	13.8
4	D	CLAYTON STONER*			57	16:51	2	7	9	5	96	0	0	1	40	5.0
19	С	PATRICK O'SULLIVAN			21	13:46	1	6	7	-1	2	0	0	0	37	2.7
5	D	GREG ZANON			82	21:32	0	7	7	-5	48	0	0	0	55	0.0
48	LW	GUILLAUME LATENDRESSE			11	12:42	3	3	6	2	8	1	0	1	18	16.7
25	D	CAM BARKER			52	16:24	1	4	5	-10	34	0	0	1	44	2.3
41	D	JUSTIN FALK*			22	14:09	0	3	3	-4	6	0	0	0	7	0.0
45	RW	CARSON MCMILLAN*			4	9:20	1	1	2	1	0	0	0	0	5	20.0
17	С	CASEY WELLMAN*			15	10:38	1	1	2	-1	4	0	0	1	20	5.0
6	D	MARCO SCANDELLA*			20	14:58	0	2	2	-9	2	0	0	0	13	0.0
18	LW	COLTON GILLIES			7	10:22	1	0	1	-2	2	0	0	0	3	33.3
43	С	WARREN PETERS			11	8:42	1	0	1	-2	4	0	0	0	11	9.1
34	D	MAXIM NOREAU*			5	14:17	0	0	0	-1	0	0	0	0	8	0.0
27	С	CODY ALMOND*			8	7:01	0	0	0	0	2	0	0	0	3	0.0
28	LW	MATT KASSIAN*			4	5:29	0	0	0	-1	12	0	0	0	1	0.0
38	LW	ROBBIE EARL			6	8:45	0	0	0	-3	0	0	0	0	6	0.0
42	D	DREW BAGNALL			2	13:00	0	0	0	-2	4	0	0	0	1	0.0
29	RW	JED ORTMEYER			4	9:23	0	0	0	-1	2	0	0	0	5	0.0
39	D	NATE PROSSER*			2	14:48	0	0	0	0	0	0	0	0	1	0.0
#	CUVII	ENDER	GP	w	L	ОТ	SA	GA	GAA		SV SV	%	SO	A P	IM	MIN
32		S BACKSTROM	51	22	23	5	1566	132	2.66		34 0.9		3	1 1	2	2,977
		DACV21KOM	21	1.5	11	2	1000	132	2.00		34 0.9			1	2	1,700

#	GOALTENDER	GP	W	L	OT	SA	GA	GAA	SV	SV%	SO	Α	PIM	MIN
32	NIKLAS BACKSTROM	51	22	23	5	1566	132	2.66	1434	0.916	3	1	2	2,977
60	JOSE THEODORE	32	15	11	3	963	81	2.71	882	0.916	1	0	2	1,792
35	ANTON KHUDOBIN*	4	2	1	0	86	5	1.59	81	0.942	1	0	0	188

×	Rook	(le

			217	in the	Le interes	Dynna			(Action Control of the Control of th	Section of the least	No.
GAME	DATE	OPPONENT	RESULT	W L	OT	RECORD	PTS	DIVISION/ Conf. Rank	WILD GOALS (By #)	WILD Goaltenders	ATT.
1	10/7	CAR+	3-4	L		0-1-0	0	t-3rd/t-4th	47,7p,8p	Backstrom	12,355
2	10/8	@ CAR+	1-2	L	OT.	0-1-1	1	3rd/t-6th	15p	Backstrom	*13,465
3 4	10/14	EDM CBJ	4-2 2-3	W		1-1-1 1-2-1	3	t-1st/t-8th t-2nd/t-11th	20p,9p,9p,7p 8p,22	Backstrom Backstrom	*18,449 17,336
5	10/10	VAN	6-2	W		2-2-1	5	t-3rd/t-9th	3p,48,22p,11,15,7p	Backstrom	16,806
6	10/21	@ EDM	4-2	W		3-2-1	7	2nd/t-7th	21,21,48p,8	Backstrom	*16,839
7	10/22	@ VAN	1-5	L		3-3-1	7	4th/t-10th	20	Theodore	*18,860
<u>8</u> 9	10/25	LA WSH	2-3 2-1	W	SO_	3-3-2 4-3-2	8	t-2nd/t-9th t-3rd/t-9th	11,55 12,9p	Backstrom	17,094
10	10/28	CHI	1-3	VV I		4-3-2	10 10	t-3rd/t-9tii	3	Backstrom Backstrom	17,352 *18,376
11	11/2	SJ	1-0	W		5-4-2	12	t-3rd/t-9th	15p	Backstrom	16,502
12	11/5	CGY	2-1	W		6-4-2	14	2nd/8th	22,24	Backstrom	17,124
13 14	11/6 11/11	@ CBJ @ ATL	3-2 1-5	W		7-4-2 7-5-2	16 16	2nd/t-6th 2nd/t-8th	8p,8p,22 20p	Theodore Backstrom	13,457 10,055
15	11/12	@ FLA	1-2			7-6-2	16	3rd/t-10th	22p	Theodore	15,043
16	11/14	@ TB	4-1	W		8-6-2	18	2nd/t-8th	22p,11,20p,23	Backstrom	14,868
17	11/17	ANA	2-1	W	OT TO	9-6-2	20	3rd/t-10th	24,20	Backstrom	16,890
18 19	11/19 11/20	@ DET NYR	4-3 2-5	W	OT_	10-6-2 10-7-2	22	3rd/t-8th 3rd/10th	8,22,9,11 7s,24	Theodore Backstrom	*20,066 *18,695
20	11/24	PHI	1-6			10-7-2	22	3rd/t-12th	19	Theodore	16,516
21	11/26	NSH	5-2	W		11-8-2	24	3rd/t-10th	3,15,24,55,24	Theodore	17,814
22	11/27	@ COL	4-7			11-9-2	24	3rd/12th	20,7p,21,21	Backstrom	*18,007
23	11/29	@ CGY ARI	0-3 2-4			11-10-2 11-11-2	24	3rd/12th 3rd/13th	7,9	Theodore Theodore	*19,289 17,101
25	12/3	CGY	2-4		SO	11-11-2	25	3rd/13th	96,24	Backstrom	17,101
26	12/4	@ DAL	3-4	Ī	OT	11-11-4	26	3rd/13th	20,12,24	Theodore	14,344
27	12/9	@ ARI	3-2	W		12-11-4	28	3rd/13th	15,8,15p	Backstrom	7,749
28 29	12/11	@ LA @ ANA	3-2 2-6	W	OT_	13-11-4 13-12-4	30	3rd/13th 3rd/13th	9s,22,8p 8,3p	Theodore Backstrom	*18,118 14,338
30	12/12	OTT	1-3			13-12-4	30	4th/14th	21	Theodore	17,366
31	12/18	@ CGY	3-1	W		14-13-4	32	3rd/13th	20p,9,12	Backstrom	*19,289
32	12/20	CGY	4-1	W		15-13-4	34	3rd/13th	21,24p,11p,22	Backstrom	*18,315
33	12/23 12/26	@ COL DET	3-1 1-4	W		16-13-4 16-14-4	36 36	3rd/13th 3rd/13th	7s,7,15p 8p	Theodore Backstrom	16,323 *19,227
35	12/27	@ CBJ	3-4		S0	16-14-5	37	3rd/13th	12,9,22	Theodore	14,454
36	12/29	SJ	5-3	W		17-14-5	39	3rd/t-12th	21p,9,12,8,21	Backstrom	*19,131
37	12/31	NSH	1-4	L		17-15-5	39	3rd/13th	12	Backstrom	*18,285
38	1/2	@ NJ	6-5 2-1	W	0T	18-15-5 19-15-5	41	3rd/13th 3rd/t-12th	15,15p,55,8,96,25 22,4	Theodore Theodore	17,240 13,257
40	1/6	@ BOS	3-1	W		20-15-5	45	3rd/t-12th	24p,22,9	Theodore	*17,565
41	1/8	@ PIT	4-0	W		21-15-5	47	3rd/t-7th	12,24,22,21	Theodore	*18,263
42	1/9	DAL	0-4			21-16-5	47	3rd/t-8th		Theodore	*18,082
43	1/11	@ NSH COL	1-5 1-4			21-17-5 21-18-5	47	3rd/t-9th 3rd/t-10th	9 15	THEODORE/Khudobin Khudobin	15,311 *18,218
45	1/16	VAN	4-0	W		22-18-5	49	3rd/t-9th	15p,24,7s,11	Khudobin	*18,458
46	1/18	@ EDM	4-1	W		23-18-5	51	3rd/t-9th	7,8,96,15p	Khudobin	*16,839
47	1/19	@ CGY	6-0	W		24-18-5	53	3rd/9th	24,9p,11,22,12,24	Backstrom	*19,289
48	1/22	@ SJ @ CHI	3-4 4-2	W		24-19-5 25-19-5	53 55	3rd/10th 3rd/t-9th	9p,9p,8 24,12,20,96	Backstrom Backstrom	*17,562
50	2/1	LA	1-0	W	S0	26-19-5	57	2nd/9th	24,12,20,30	Backstrom	17,504
51	2/3	@ COL	4-3	W		27-19-5	59	2nd/t-7th	21,15,15,96	Theodore	13,818
52	2/5	@ ARI	0-1	W		27-20-5	59	t-2nd/t-9th	20 n 24 11	Backstrom	14,587
<u>53</u> 	2/11	© STL	3-2 5-4	W	SO	28-20-5 29-20-5	61	3rd/9th 3rd/9th	20p,24,11 15,22,22,24	Backstrom Theodore	*18,194 *19,150
55	2/12	STL	3-1	W		30-20-5	65	2nd/8th	22,20p,21	Backstrom	*19,322
56	2/15	VAN	1-4	L		30-21-5	65	3rd/t-9th	22p	Backstrom	*18,106
<u>57</u> 	2/16	@ CHI ANA	1-3 5-1	W		30-22-5 31-22-5	65	3rd/10th 3rd/10th	7p 9,7s,23p,21,24p	Theodore	*21,535 *18,967
59	2/18	DET	1-2	VV I	SO	31-22-5	68	3rd/t-7th	9,7s,23p,21,24p 24	Backstrom Backstrom	*18,967
60	2/22	EDM	4-1	W		32-22-6	70	t-2nd/t-5th	24,21,46p,96	Backstrom	17,321
61	2/24	@ LA	2-4	L		32-23-6	70	t-2nd/t-6th	23,8p	Backstrom	*18,118
62	2/25	@ ANA CHI	3-2 2-4	W	OT_	33-23-6 33-24-6	72	2nd/t-5th 3rd/t-8th	11,4,96 24,8	Theodore Backstrom	13,617 *19,155
64	3/2	@ NYI	1-4			33-25-6	72	3rd/11th	24,6	Backstrom	7,098
65	3/3	@ NYR	3-1	W		34-25-6	74	3rd/t-9th	21p,17,96	Theodore	*18,200
66	3/6	BUF	2-3	L	OT	34-25-7	75	3rd/t-9th	43,3p	Theodore	*18,091
67	3/8 3/10	COL @ NSH	5-2 0-4	W		35-25-7 35-26-7	77	3rd/t-8th 3rd/t-10th	24,15p,11,46,21s	Backstrom Backstrom	*18,441 15,343
69	3/11	@ DAL	0-4			35-27-7	77	3rd/11th		Theodore	14,545
70	3/14	@ VAN	2-4	Ī		35-28-7	77	3rd/11th	15,9	Backstrom	*18,860
71	3/17	@ \$J	2-3	Ī	CT	35-29-7	77	3rd/11th	11s,21	Backstrom	*17,562
72 73	3/19	CBJ MTL	4-5 1-8		OT_	35-29-8 35-30-8	78 78	3rd/11th 3rd/11th	16,22,20,96 9ps	Backstrom THEODORE/Backstrom	*18,305 *18,595
74	3/22	TOR	0-3	L		35-31-8	78	3rd/11th	JP3	Backstrom	*18,761
75	3/26	STL	3-6	Ī		35-32-8	78	3rd/11th	3,20p,20	Backstrom	*18,112
76	3/29	@ STL	3-2	W	S0	36-32-8	80	3rd/11th	23,96	Theodore	*19,150
	3/31 4/2	TB	4-2 1-3	W		37-32-8 37-33-8	82 82	3rd/11th 3rd/11th	20p,3,16,24 96	Backstrom Backstrom	*18,120 *18,591
79	4/2	@ DET	2-4			37-33-8	82	3rd/t-11th	16,45	Theodore	*20,066
80	4/7	@ VAN	0-5	Ī		37-35-8	82	3rd/12th		BACKSTROM/Theodore	*18,860
81	4/8	@ EDM	3-1	W		38-35-8 39-35-8	84	3rd/12th	8p,46,15	Theodore Backstrom	*16,839
82	4/10	DAL	5-3	W		JJ-33-8	86	3rd/12th	16,46,18,20,96	DAUKSLIUIII	*18,504

ALL CAPS indicates decision, \* indicates sell out, p-power-play goal, s-short-handed goal, ps-penalty shot



# 2009-10 MINNESOTA WILD

# **2009-10 GAME-BY-GAME**





#	POS	PLAYER			GP	TOI/G	G	Α	PTS	+/-	PIM	PP	SH	G	W S	OG	SH%
9	С	MIKKO KOIVU			80	20:44	22	49	71	-2	50	8	1		2 2	246	8.9
15	L	ANDREW BRUNETTE			82	17:01	25	36	61	-5	12	12	0		3 1	.29	19.4
14	R	MARTIN HAVLAT			73	17:55	18	36	54	-19	34	4	0		3 1	.69	10.7
3	D	MAREK ZIDLICKY			78	24:10	6	37	43	-16	67	4	0		3 1	16	5.2
20	R	ANTTI MIETTINEN			79	18:02	20	22	42	-2	44	5	0		4 ]	.75	11.4
48	L	GUILLAUME LATENDRESSE			55	16:27	25	12	37	1	12	7	0		4 ]	.33	18.8
25	С	ERIC BELANGER			60	15:45	13	22	35	-1	28	3	0		3 1	.20	10.8
11	R	OWEN NOLAN			73	16:35	16	17	33	-12	40	4	1		3 1	.51	10.6
21	С	KYLE BRODZIAK			82	15:19	9	23	32	-3	22	0	0		3 1	.40	6.4
22	R	CAL CLUTTERBUCK			74	14:16	13	8	21	-8	52	1	2		1 1	.36	9.6
8	D	BRENT BURNS			47	22:22	3	17	20	-15	32	2	0		0 1	.04	2.9
55	D	NICK SCHULTZ			80	20:58	1	19	20	-8	43	1	0		0	83	1.2
6	D	GREG ZANON			81	22:22	2	13	15	-10	36	0	0		0	59	3.4
12	R	CHUCK KOBASEW			42	13:50	9	5	14	-9	16	2	0		2	58	15.5
16	С	ANDREW EBBETT			49	13:05	8	6	14	-8	6	2	0		2	57	14.0
5	D	KIM JOHNSSON			52	23:46	6	8	14	3	26	3	0			84	7.1
34	D	SHANE HNIDY			70	13:32	2	12	14	-6	66	0	0		0	49	4.1
45	D	CAM BARKER			19	22:01	1	6	7	-2	10	1	0		0	31	3.2
38	L	ROBBIE EARL*			32	8:56	6	0	6	1	6	0	0		0	29	20.7
51	С	JAMES SHEPPARD			64	11:59		4	6	-14	38	0	0		0	64	3.1
67	L	BENOIT POULIOT			14	11:56		2	4	0	12	0	0		0	19	10.5
17	С	CASEY WELLMAN*			12	12:03	1	3	4	-2	0	0	0		0	18	5.6
24	L	DEREK BOOGAARD			57	6:09	0	4	4	-12	105	0	0		0	26	0.0
17	R	PETR SYKORA			14	11:59	2	1	3	-7	8	0	0		0	13	15.4
36	D	JOHN SCOTT			51	8:36	1	1	2	-3	90	0	0		0	22	4.5
7	D	CLAYTON STONER*			8	13:18	0	2	2	1	12	0	0		0	5	0.0
23	С	CODY ALMOND*			7	7:45	1	0	1	-3	9	0	0		0	6	16.7
39	D	NATE PROSSER*			3	19:36		1	1	2	8	0	0		0	4	0.0
26	D	JAIME SIFERS			14	12:59		0	0	11	6	0	0		0	9	0.0
29	R	PETR KALUS*			2	7:44	0	0	0	0	0	0	0		0	0	0.0
44	D	JUSTIN FALK*			3	7:32		0	0	-2	0	0	0		0	0	0.0
40	R	DANNY IRMAN*			2	4:38	0	0	0	-1	0	0	0		0	0	0.0
34	D	MAXIM NOREAU*			1	7:01	0	0	0	0	0	0	0		0	0	0.0
#	GOALT	ENDER	GP	W	L	OT	SA	GA	GAA		SV SV%		SO	Α	PIM		MIN
32	NIKLA	S BACKSTROM	60	26	23	8	1,632	158	2.72	1,47	4 .903		2	1	4		3,489
37	JOSH I	HARDING	25	9	12	0	692	66	3.05	62	26 .905		1	1	4		1,300
31	WADE	DUBIELEWICZ	3	1	1	0	34	5	2.97	2	29 .853		0	0	0		101
35	ANTON	I KHUDOBIN*	2	2	0	0	48	1	0.87	L	.979		0	0	0		69

GAME	DATE	OPPONENT	RESULT	W	L OT	RECORD	PTS	DIVISION/ Conf. Rank	WILD GOALS (By #)	WILD Goaltenders	ATT.
1	10/3	@ CBJ	1-2		L	0-1-0	0	t-3rd/t-11	15p	Backstrom	18,159
2	10/6	ANA	4-3	W	OT	1-1-0 1-2-0	2	t-3rd/t-7th	9p, 17, 25p, 15p 14p, 55p, 5	Backstrom	*18,256 14,995
3	10/8	@ LA @ SJ	3-6 2-4		l I	1-3-0	2	4th/t-13th t-4th/t-14th	14p, 55p, 5 15, 11p	Harding Backstrom	17,562
5	10/14	@ ANA	2-3		L	1-4-0	2	5th/15th	25, 15	Backstrom	15,111
6	10/16	@ EDM	2-5		L	1-5-0	2	5th/15th	67, 15p	Harding	16,839
- 7 - 8	10/17	@ VAN COL	1-2 3-2	W	L SO	1-6-0 2-6-0	<u>2</u> 4	5th/15th 5th/15th	9 8p, 9p	Backstrom Backstrom	18,810 *18,175
9	10/23	@ STL	1-3		L	2-7-0	4	5th/15th	12	Backstrom	19,150
10	10/24	CAR	3-2	W	TOT	3-7-0	6	5th/15th	15p, 21, 22	Backstrom	*18,145
11	10/26 10/28	@ CHI NSH	1-3 3-4		L	3-8-0 3-9-0	6	5th/15th 5th/15th	15p 8p, 22, 11	Backstrom Backstrom	20,046 *18,199
13	10/30	NYR	3-2	W		4-9-0	- 8	5th/15th	17, 25, 20	Backstrom	*18,106
14	10/31	@ PIT	2-1	W		5-9-0	10	5th/15th	21, 25	Backstrom	16,960
15	11/5	VAN DAL	2-5	W	L	5-10-0 6-10-0	10 12	5th/15th	21, 21	BACKSTROM/Harding	*18,105
16 17	11/10	@ TOR	3-2 5-2	W		7-10-0	14	5th/15th 5th/15th	22s, 9, 3 14p, 3p, 9, 6, 11s	Backstrom Backstrom	*18,555 19,063
18	11/12	@ TB	3-4		L OT	7-10-1	15	5th/14th	67, 5p, 11	Backstrom	14,530
19	11/13	@ WSH	1-3		L	7-11-1	15	5th/14th	22	Harding	18,277
20	11/15	@ CAR ARI	4-5 2-3		L OT	7-11-2 7-12-2	16 16	5th/14th 5th/14th	20, 38, 36, 38 15, 20	Backstrom Backstrom	12,194 *18,110
22	11/20	NYI	3-2	W		8-12-2	18	5th/14th	11, 9p, 11	Backstrom	*18,114
23	11/25	BOS	2-3		L SO	8-12-3	19	5th/15th	16p	Backstrom	*18,208
24	11/27	@ COL	5-3 3-2	W	SO	9-12-3 10-12-3	21	5th/15th 5th/15th	11, 12, 12p, 15p, 12 25, 48	Backstrom	*18,365 15,303
25 26	12/2	NSH	5-4	W	0T	11-12-3	25	4th/t-12th	20, 22, 48, 9p, 16	Harding Backstrom	*18,071
27	12/4	ANA	5-4	W	SO.	12-12-3	27	4th/t-12th	9, 20, 9, 20p	Backstrom	*18,265
28	12/5	@ NSH	5-3	W		13-12-3	29 29	4th/t-12th	16, 51, 15p, 20, 25p	Harding	13,145
29 30	12/7	@ ARI @ COL	0-2 1-0	W		13-13-3 14-13-3	31	5th/t-13th 5th/t-13th	20	Backstrom Backstrom	8,981 11,435
31	12/11	@ CGY	2-1	W		15-13-3	33	5th/13th	51, 14	Backstrom	19,289
32	12/12	@ VAN	3-4		L	15-14-3	33	5th/13th	34, 6, 14	Harding	18,810
33	12/15	@ MTL	2-1 3-1	W		16-14-3 17-14-3	35 37	t-4th/t-12th 4th/11th	48, 3 38, 9p, 22	Backstrom Backstrom	*18,086 21,273
35	12/17	@ OTT	1-4		L	17-14-3	37	4th/11th	36, 5p, 22 14	Backstrom	16,259
36	12/21	COL	3-4		L	17-16-3	37	4th/t-11th	22s, 11, 14	Backstrom	*18,244
37	12/23	EDM	3-1	W		18-16-3	39	4th/t-11th	15p, 11, 48	Backstrom	*18,250
38 39	12/26 12/28	@ LA	4-3 4-3	W		19-16-3 20-16-3	41	4th/11th 4th/t-10th	48, 34, 5, 48 14, 5p, 25, 25	Backstrom Backstrom	*18,554 18,118
40	12/29	@ ANA	2-4		L	20-17-3	43	4th/11th	20, 5p	Harding	16,960
41	12/31	LA	2-5		L	20-18-3	43	4th/11th	15, 11	Backstrom	*18,504
42	1/2	@ CHI	3-5 1-4		L	20-19-3	43	4th/11th 4th/11th	25, 9s, 15 48	Backstrom Harding	*19,155 21,381
44	1/6	CGY	4-1	W		21-20-3	45	4th/11th	25p, 21, 25, 22	Backstrom	"18,137
45	1/9	CHI	6-5	W		22-20-3	47	4th/11th	48, 5, 9, 3p, 48	Backstrom/HARDING	*19.310
46 47	1/11	VAN VAN	4-3 5-2	W		23-20-3 24-20-3	49 51	4th/t-10th 4th/10th	25, 14, 22, 48	Backstrom Backstrom	*19,044 *18,356
48	1/13	@ STL	0-1	w	ı	24-20-3	51	4th/10th	21, 9, 20p, 11, 20	Harding	19,150
49	1/16	@ ARI	4-6		L	24-22-3	51	4th/t-10th	48, 48p, 11p, 48	Backstrom	12,631
50	1/18	@ DAL	3-4		L	24-23-3	51	4th/12th	20p, 20, 9	BACKSTROM/Harding	16,302
51 52	1/21	DET CBJ	3-4 4-2	W	L SO	24-23-4 25-23-4	52 54	4th/12th 4th/12th	38, 14, 15 9, 9, 25, 38	Harding/BACKSTROM Backstrom	18,330 *18,173
53	1/27	DET	5-2	W		26-23-4	56	4th/11th	20p, 20, 16, 48, 14p	Harding	*18,316
54	1/28	@ COL	1-0	W		27-23-4	58	4th/10th	14	Harding	11,597
55 56	1/30 2/2	@ SJ @ DAL	2-5 2-4		L	27-24-4 27-25-4	58 58	4th/12th 4th/12th	11, 22p 48p, 15	Harding Dubielewicz	17,652 16,729
57	2/4	EDM	4-2	W		28-25-4	60	4th/12th	14, 20, 48, 14	Harding/KHUDOBIN	*18,168
58	2/6	PHI	2-1	W		29-25-4	62	4th/11th	22, 11	Khudobin	*18,640
59	2/10	ARI	2-3		L	29-26-4 29-27-4	62	4th/12th	48p, 14	Backstrom	*18,178 *18,257
60	2/12	VAN	2-3 6-2	W		30-27-4	62	4th/13th 4th/13th	15p, 16 48p, 21, 3p, 15p, 22, 45p	Backstrom Backstrom	*19,342
62	3/3	@ CGY	4-0	W		31-27-4	66	4th/13th	21, 15, 9, 14	Backstrom	19,289
63	3/5	@ EDM	1-2		L SO	31-27-5	67	4th/13th	48	Backstrom	16,839
65	3/7	FLA FLA	2-5 2-3		L SO	31-28-5 31-28-6	67	4th/13th 4th/13th	48, 48p 9p, 38	Backstrom Backstrom	*18,217 *18,191
66	3/11	@ DET	1-5	_	L 30 L	31-29-6	68	4th/13th	16	Harding	19,327
67	3/12	@ BUF	3-2	W		32-29-6	70	4th/12th	16p, 48, 15	Harding	18,690
68	3/14	STL	4-2	W		33-29-6	72	4th/11th	15, 9p, 48, 20	Harding	*18,580 *18,474
69 70	3/16	@ NSH	4-2 0-5	W		34-29-6 34-30-6	74	4th/10th 4th/11th	16, 20, 12, 14	Harding HARDING/Dubielewicz	16,615
71	3/19	@ CBJ	2-4		Ĺ	34-31-6	74	4th/12th	9, 12	Harding	16,419
72	3/21	CGY	4-3	W		35-31-6	76	4th/12th	15, 48p, 12, 12	Harding	*18,411
73 74	3/23	@ PHI	1-4 4-3	W	L OT	35-32-6 36-32-6	76 78	4th/13th 4th/13th	48p 3p, 14, 15, 21	Backstrom Backstrom	*18,551 19,716
75	3/26	@ DET	2-6	Tf	L VI	36-33-6	78	4th/13th	15p, 11	HARDING/Backstrom	20,066
76	3/29	LA	3-2	W		37-33-6	80	4th/13th	11p, 8, 14p	Backstrom	*18,284
77	3/31	CHI	0-4		L	37-34-6	80	4th/13th	00.00-	Backstrom	*18,933
78 79	4/2	@ VAN	2-3 3-4		L OT	37-35-6 37-35-7	80 81	4th/13th 4th/13th	22, 20p 15p, 23, 20	Backstrom Backstrom	*18,584 18,810
80	4/4	@ EDM	1-4		L	37-36-7	81	4th/13th	15p, 25, 20 15	Backstrom	16,839
			2-1	W	S0	38-36-7	83	4th/13th	12p		19,289
81 82	4/8	@ CGY DAL	3-4	- 11	L S0	38-36-8	84	4th/13th	9p, 9, 17	Backstrom/DUBIELEWICZ Backstrom	*19,109

ALL CAPS indicates decision; \* indicates sell out, p-power-play goal, s-short-handed goal

\* Rookie



# 2008-09 MINNESOTA WILD

# **2008-09 GAME-BY-GAME**





#	POS	PLAYER			GP	TOI/G	G	Α	PTS	+/-	PIM	PP	SH	G	W	SOG	SH%
9	С	MIKKO KOIVU			79	21:29	20	47	67	2	66	5	4		3	236	8.5
15	L	ANDREW BRUNETTE			80	16:56	22	28	50	-5	18	9	0		3	118	18.6
96	С	PIERRE-MARC BOUCHARD			71	16:58	16	30	46	-5	20	2	0		1	142	11.3
11	R	OWEN NOLAN			59	16:23	25	20	45	5	26	12	0		5	148	16.9
20	R	ANTTI MIETTINEN			82	18:16	15	29	44	-1	32	4	2		3	186	8.1
3	D	MAREK ZIDLICKY			76	22:06	12	30	42	-12	76	10	0		3	147	8.2
25	С	ERIC BELANGER			79	17:50	13	23	36	-5	26	4	0		4	147	8.8
47	D	MARC-ANDRE BERGERON			72	16:54	14	18	32	5	30	7	0		3	140	10.0
8	D	BRENT BURNS			59	22:25	8	19	27	-7	45	4	0		2	147	5.4
51	С	JAMES SHEPPARD			82	15:10	5	19	24	-14	41	0	0		1	88	5.7
5	D	KIM JOHNSSON			81	24:31	2	22	24	-3	44	1	0		0	93	2.2
19	L	STEPHANE VEILLEUX			81	15:47	13	10	23	-17	40	0	1		1	146	8.9
10	R	MARIAN GABORIK			17	19:59	13	10	23	3	2	2	1		2	68	19.1
22	R	CAL CLUTTERBUCK*			78	13:00	11	7	18	-5	76	1	0		1	136	8.1
41	D	MARTIN SKOULA			81	19:57	4	12	16	-12	10	0	0		0	55	7.3
49	С	DAN FRITSCHE			50	10:38	5	8	13	-5	12	1	1		0	54	9.3
67	L	BENOIT POULIOT*			37	11:50	5	6	11	1	18	2	0		1	34	14.7
55	D	NICK SCHULTZ			79	20:33		9	11	-4	31	0	0		0	48	4.2
28	L	PETER OLVECKY*			31	8:55		5	7	1	12	0	0		1	19	10.5
18	С	COLTON GILLIES*			45	8:13	2	5	7	-2	18	0	0		1	22	9.1
39	С	KRYSTOFER KOLANOS			21	10:36		3	6	3	16	1	0		0	30	10.0
26	D	KURTIS FOSTER			10	13:35	1	5	6	7	6	0	0		0	10	10.0
12	R	CRAIG WELLER			36	6:57	1	2	3	-3	47	1	0		0	27	3.7
24	L	DEREK BOOGAARD			51	4:59	0	3	3	3	87	0	0		0	13	0.0
6	D	TOMAS MOJZIS			4	7:14	0	1	1	-1	2	0	0		0	2	0.0
36	D	JOHN SCOTT*			20	9:14	0	1	1	-1	21	0	0		0	6	0.0
#	# GOALTENDER		GP	W	L	OT	SA	GA	GAA		SV	SV%	SO	Α	PIN	1	MIN
32			71	37	24	8	2.059	159	2.33			.923	8	0	(		4.088
		HARDING	19	3	9	1	453	32	2.21		21	.929	0	0	- 2		870

<sup>\*</sup> Rookie

GAME	DATE	OPPONENT	RESULT	W L	OT	RECORD	PTS	DIVISION/	WILD GOALS	WILD	ATT
1	10/11	BOS	4-3	W		1-0-0	2	2nd/5th	(BY #) 25p, 47p, 20, 25	GOALTENDERS Backstrom	*18,568
2	10/11	@ ATL	4-2	W		2-0-0	4	1st/2nd	15p, 10, 20, 20	Backstrom	11,843
3	10/16	@ FLA	6-2	W		3-0-0	6	1st/2nd	15, 5, 20p, 67, 20p, 9p	Backstrom	12,10
4	10/18	@ TB	1-0	W .	0.7	4-0-0	8	t-1st/t-3rd	07.10.0	Backstrom	15,19
5 6	10/23 10/25	CBJ CBJ	3-4 2-1	W	OT_	4-0-1 5-0-1	9	1st/3rd 1st/3rd	67, 19, 8p 96, 11	Backstrom Backstrom	*18,56 *18,56
7	10/27	CHI	3-2	W		6-0-1	13	1st/3rd	15, 20, 8p	Backstrom	*18,56
8	10/29	@ DAL	2-4			6-1-1	13	1st/3rd	47p, 15p	BACKSTROM/Harding	18,43
9	10/30	MTL	1-2	L		6-2-1	13	t-1st/t-3rd	8	Harding	*18,56
10	11/1	@ ARI	3-2	W		7-2-1	15	1st/3rd	67, 9, 25	Backstrom	14,81
11	11/4	@ SJ @ COL	1-3 3-1	W		7-3-1 8-3-1	15 17	1st/3rd 1st/3rd	39 96, 67p, 15	Backstrom Backstrom	17,18 14,56
13	11/8	@ VAN	0-2			8-4-1	17	t-1st/t-3rd	30, 07 p, 13	Backstrom	18,63
14	11/13	ARI	4-0	W		9-4-1	19	1st/3rd	3р, 15р, 25р, 3р	Backstrom	*18,56
15	11/15	CBJ	3-2	W	<u>S0</u>	10-4-1	21	1st/3rd	67p, 2	Backstrom	*18,56
16 17	11/18	@ PIT VAN	2-1 2-3	_W	SO_	11-4-1 11-5-1	23	t-1st/t-3rd 2nd/4th	9.9	Backstrom Backstrom	16,97 *18,56
18	11/22	STL	1-2			11-6-1	23	t-2nd/t-4th	19	Backstrom	*18,56
19	11/24	WSH	4-3	W		12-6-1	25	2nd/4th	22, 22p, 3p, 51	Backstrom	*18,56
20	11/26	DAL	3-4	L		12-7-1	25	3rd/7th	25, 11p, 15	Backstrom	*18,56
21	11/28	TB	4-2	W		13-7-1	27	2nd/5th	11, 51, 9, 25	Backstrom	*18,56
22	11/29	@ NSH	6-2	W		14-7-1 14-8-1	29	2nd/5th	96p, 15p, 11p, 9, 9p, 12p	Harding	13,99
23	12/1	STL COL	5-6 4-0	W		15-8-1	29 31	2nd/5th 1st/3rd	96, 9p, 96p, 11p, 8 25, 15p, 3p, 20	BACKSTROM/Harding Backstrom	*18,56 *18,56
25	12/5	VAN	1-2			15-9-1	31	2nd/4th	9	Backstrom	*18,56
26	12/6	@ NSH	0-1	L		15-10-1	31	t-2nd/t-4th	•	Harding	14,40
27	12/11	@ ARI	1-3	L		15-11-1	31	3rd/7th	20	Backstrom	13,29
28	12/13	@ LA	1-3	<u>_</u>		15-12-1	31	3rd/7th	8p	Backstrom	14,85
29 30	12/14 12/17	@ ANA CGY	2-4 2-3	<u></u>	OT	15-13-1 15-13-2	31	3rd/7th 3rd/8th	47p, 25 15, 10	Harding Backstrom	16,57 *18,56
31	12/17	NYI	4-1	W	- 01	16-13-2	34	3rd/8th	19, 18, 9, 96	Backstrom	*18,56
32	12/20	@ STL	2-4	L		16-14-2	34	3rd/9th	55, 96	Backstrom	19,15
33	12/23	CAR	3-2	W		17-14-2	36	3rd/8th	22, 10p, 19s	Backstrom	*18,56
34	12/28	CHI	1-4	<u>_</u>		17-15-2	36	4th/9th	22	Backstrom	* 18,56
35 36	12/29 12/31	@ CGY SJ	1-2 3-2	W	OT	17-16-2 18-16-2	36	5th/11th 3rd/8th	19 11p, 39p, 8	Harding Backstrom	19,28 *18,56
37	1/3	DET	2-3		SO	18-16-3	39	3rd/8th	11p, 35p, 6	Harding	*18,56
38	1/4	@ COL	2-0	W	- 00	19-16-3	41	3rd/8th	11p, 11	Backstrom	14,12
39	1/6	@ B0S	1-0	W		20-16-3	43	3rd/7th	3р	Backstrom	16,27
40	1/8	@ PHI	1-3	L		20-17-3	43	3rd/9th	19	Backstrom	19,59
41	1/10	@ CBJ	2-4	W		20-18-3 21-18-3	43	5th/11th 3rd/9th	20, 3p	Harding	16,60
42	1/13	ARI EDM	6-3 5-1	W		22-18-3	45	3rd/9th 3rd/8th	47, 11, 15, 9, 22, 51 39, 22, 96, 8, 25p	Backstrom Backstrom	*18,56 *18,56
44	1/17	ANA	0-3			22-19-3	47	3rd/9th	33, 22, 30, 0, 230	Backstrom	*18,56
45	1/19	@ CHI	4-1	W		23-19-3	49	3rd/8th	9, 3p, 3p, 22	Backstrom	21,32
46	1/20	LA	2-5	L		23-20-3	49	4th/9th	11p, 3p	BACKSTROM/Harding	*18,56
47	1/27	TOR	6-1	W .		24-20-3	51	t-2nd/t-8th	22, 47, 96, 15, 96, 11	Backstrom	*18,56
48	1/30	@ EDM @ VAN	1-3 4-3	W	OT	24-21-3 25-21-3	51	t-2nd/t-6th t-2nd/t-6th	15 9p, 47, 25, 47p	Backstrom Backstrom	16,83 18,63
50	2/4	ANA	3-0	W	- 01	26-21-3	55	t-2nd/t-6th	15p, 9, 96	Backstrom	*18,56
51	2/6	NSH	0-2	L		26-22-3	55	t-3rd/t-8th		Backstrom	*18,56
52	2/8	EDM	3-2	W	S0	27-22-3	57	2nd/7th	25, 20s	Backstrom	*18,56
53	2/11	COL	3-2	W .		28-22-3	59	2nd/t-6th	96, 11, 20	Backstrom	*18,56
54 55	2/12	@ DET OTT	2-4 3-5	<u>_</u>		28-23-3 28-24-3	59 59	3rd/t-7th 4th/10th	8p, 9s 96, 11p, 11	Harding Backstrom/HARDING	20,06 *18,56
56	2/19	CGY	2-3	<u>_</u>	OT	28-24-4	60	4th/t-9th	49s, 18	Backstrom	*18,56
57	2/21	DET	5-2	W		29-24-4	62	4th/9th	11, 11p, 96, 41, 19	Backstrom	*18,56
58	2/22	@ CHI	2-1	W		30-24-4	64	3rd/8th	49p, 28	Harding	22,44
59	2/24	LA @ CGY	1-2 1-4	<u></u> _	SO	30-24-5 30-25-5	65	t-3rd/t-7th	20s 47	Backstrom Backstrom	*18,56
60	2/28	@ FDM	2-3			30-25-5	65 65	t-3rd/t-7th 4th/t-10th	15p, 20p	Harding	19,28 16,83
62	3/3	@ VAN	2-4	ī		30-27-5	65	4th/11th	49, 3p	Backstrom	18,63
63	3/5	@ SJ	4-3	W	0T	31-27-5	67	4th/11th	47, 96, 3, 9	Backstrom	17,49
64	3/7	@ LA	3-4	L		31-28-5	67	4th/11th	11, 19, 25	Backstrom/HARDING	18,11
65	3/8	@ ANA	3-2	W	OT	32-28-5	69	4th/10th 4th/t-9th	19, 19, 15	Backstrom	17,30
66 67	3/10 3/12	@ COL	4-5 1-2		OT SO	32-28-6 32-28-7	70	4th/t-9th	28, 96, 11, 11 47p	Backstrom Backstrom	*18,56 14,21
68	3/14	@ DAL	2-3	Ť	OT	32-28-8	72	4th/10th	9p, 15	Backstrom	18,58
69	3/15	@ STL	3-5	L		32-29-8	72	4th/10th	15, 19, 47	BACKSTROM/Harding	19,15
70	3/17	COL	3-2	W	S0	33-29-8	74	4th/t-9th	19, 55	Backstrom	*18,56
71	3/20	@ NJ	0-4	L		33-30-8	74	4th/t-11th	11- 11 10	Backstrom	17,62
72 73	3/22	@ NYR	3-0 1-2	W		34-30-8 34-31-8	76 76	4th/t-9th 4th/11th	11p, 11, 19 10	Backstrom Backstrom	*18,56 18,20
74	3/25	@ NYI	6-2	W		35-31-8	78	4th/t-9th	10, 20p, 11p, 41, 15, 10p	Backstrom Backstrom	13,33
75	3/28	@ CGY	2-3	L		35-31-8	78	4th/11th	15, 51	Backstrom	19,28
76	3/29	@ EDM	3-2	W		36-32-8	80	4th/11th	15, 41, 10	Backstrom	16,83
77	3/31	VAN	1-2	L	OT.	36-32-9	81	t-3rd/t-10th	10	Backstrom	*18,56
78	4/3	CGY	4-0	W .		37-32-9	83	3rd/10th	15p, 22, 11, 10	Backstrom	*18,56
79 80	4/5	@ DET DAL	2-3 3-1	W		37-33-9 38-33-9	83	t-3rd/t-10th 3rd/10th	22, 10 10, 25p, 11p	Backstrom Backstrom	20,06 *18.56
81	4/10	NSH	8-4	W		39-33-9	85 87	3rd/10th	10, 25p, 11p 49, 15p, 47, 5p, 47p, 9s, 22, 3	Backstrom Backstrom	*18,56
82	4/11	@ CBJ	6-3	W		40-33-9	89	3rd/9th	26, 10s, 41, 10, 47, 9s	Harding	*18,56


ALL CAPS indicates decision; \* indicates sell out, p-power-play goal, s-short-handed goal - A - CHARLET CV. AD CALCULATION OF THE CO.



# 2007-08 MINNESOTA WILD

# **2007-08 GAME-BY-GAME**





#	POS	PLAYER			GP	TOI/G	G	Α	PTS	+/-	PIM	PPG	SHG	GWG	SOG	SH%
10	RW	MARIAN GABORIK			77	19:35	42	41	83	17	63	11	1	8	278	15.1
96	RW	PIERRE-MARC BOUCHARD			81	16:50	13	50	63	11	32	6	0	4	129	10.1
12	RW	BRIAN ROLSTON			81	20:04	31	28	59	-1	53	11	1	8	289	10.7
38	С	PAVOL DEMITRA			68	19:42	15	39	54	9	24	2	0	1	126	11.9
8	D	BRENT BURNS			82	23:05	15	28	43	12	80	8	0	4	158	9.5
9	С	MIKKO KOIVU			57	20:53	11	31	42	13	40	2	0	2	144	7.6
25	С	ERIC BELANGER			75	17:13	13	24	37	-6	30	7	1	3	115	11.3
21	RW	MARK PARRISH			66	14:56	16	14	30	2	16	7	0	0	95	16.8
5	D	KIM JOHNSSON			80	23:26	4	23	27	-4	42	2	0	0	87	4.6
26	D	KURTIS FOSTER			56	16:24	7	12	19	0	37	3	0	2	118	5.9
15	С	JAMES SHEPPARD*			78	10:36	4	15	19	0	29	0	0	1	57	7.0
17	LW	STEPHANE VEILLEUX			77	14:31	11	7	18	-13	61	0	0	0	136	8.1
92	LW	BRANKO RADIVOJEVIC			73	14:54	7	10	17	-14	48	1	0	3	91	7.7
55	D	NICK SCHULTZ			81	20:10	2	13	15	9	42	0	0	0	52	3.8
34	LW	AARON VOROS*			55	9:11	7	7	14	-7	141	0	0	1	52	13.5
17	LW	TODD FEDORUK			69	10:18	6	7	13	2	139	2	0	0	57	10.5
41	D	MARTIN SKOULA			80	20:28	3	8	11	-16	26	0	0	1	63	4.8
3	D	KEITH CARNEY			61	13:22	1	10	11	8	42	0	0	0	27	3.7
6	D	SEAN HILL			35	15:12	2	7	9	-16	32	1	0	1	18	11.1
33	D	PETTERI NUMMELIN			27	15:20	2	7	9	-2	2	1	0	1	31	6.5
83	RW	MATT FOY			28	7:49	4	4	8	-1	28	0	0	1	38	10.5
67	LW	BENOIT POULIOT*			11	8:49	2	1	3	-1	0	0	0	0	11	20.0
11	LW	CHRIS SIMON			38	7:10	1	2	3	-2	59	0	0	0	27	3.7
24	LW	DEREK BOOGAARD			34	3:55	0	0	0	-5	74	-0	0	0	6	0.0
16	С	STEVE KELLY			2	3:43	0	0	0	0	0	0	0	0	1	0.0
22	RW	CAL CLUTTERBUCK*			2	7:05	0	0	0	0	0	0	0	0	0	0.0
#	GOALT	GP	W	L	OT	SA	GA	GAA		SV	SV%	SO	A F	PIM	MIN	
32	32 NIKLAS BACKSTROM			33	13	8	1.629	131	2.31	1.4	198	.920	4	0	2	3,409
29				11	15	2	836	77	2.94		61	.910	1	1	0	1,570
* Rooki			29													_,_,

<sup>\*</sup> Rookie

			1700		a Carro	Dynn s					STATE OF THE STATE
GAME	DATE	OPPONENT	RESULT	W	L OT	RECORD	PTS	DIVISION/ Conf. Rank	WILD GOALS (BY #)	WILD Goaltenders	ATT.
1	10/4	CHI	1-0	W		1-0-0	2	t-1st/t-2nd	96	Backstrom	*18,568
2	10/6	CBJ	3-2	W		2-0-0	4	t-1st/t-1st	96, 25, 8	Backstrom	*18,568
3 4	10/10	@ ARI	2-0 3-2	W		3-0-0 4-0-0	<u>6</u> 8	1st/2nd 1st/1st	8, 39 10, 9p, 25s	Backstrom Backstrom	*18,568 12.088
5	10/14	@ ANA	2-0	W		5-0-0	10	1st/1st	12, 21	Harding	17,174
6	10/16	@ LA	3-4	147	L SO	5-0-1	11	1st/1st	38, 9, 12	Backstrom	14,239
<del>7</del> 8	10/20	@ STL COL	3-1 3-2	W		6-0-1 7-0-1	13 15	1st/1st 1st/1st	38p, 25, 8 21p, 12,p, 9	Harding Backstrom	19,150 *18,568
9	10/24	@ CGY	3-5		L	7-1-1	15	1st/1st	12p, 21p, 37	Backstrom	19,289
10	10/25	@ EDM	4-5		L SO	7-1-2	16	1st/2nd	15, 96, 12, 21	Harding	16,839
11	10/28	@ COL PIT	1-3 2-4		L I	7-2-2 7-3-2	16 16	1st/2nd 1st/2nd	25p 19, 12	Harding Harding	17,041 *18,568
13	11/1	STL	2-3		L	7-4-2	16	1st/2nd	10, 38	Harding	*18,568
14	11/3	CGY	4-1	W		8-4-2	18	1st/2nd	12, 10, 10p, 92	Backstrom	*18,568
15 16	11/5	@ COL	5-2 2-4	W	1	9-4-2 9-5-2	20	1st/2nd 2nd/4th	21p, 96p, 26p, 21p, 19 25p, 96p	Backstrom Backstrom	*18,568 15,434
17	11/13	@ CGY	2-3		Ĺ	9-6-2	20	2nd/5th	9, 9p	Backstrom	19,289
18	11/15	@ EDM	4-2	W		10-6-2	22	2nd/4th	41, 10p, 26p, 21	BACKSTROM; Harding	16,839
19 20	11/16	@ VAN COL	2-6 4-1	W	L	10-7-2 11-7-2	22	2nd/4th 1st/3rd	34, 8p 34, 83, 19, 8	HARDING; Backstrom Harding	18,630 *18,568
21	11/21	VAN	2-4	_ vv	L	11-8-2	24	2nd/5th	10, 10p	Harding	*18,568
22	11/23	CBJ	0-4		L	11-9-2	24	3rd/9th		Backstrom	*18,568
23	11/24	@ NSH	4-3	W		12-9-2 13-9-2	26	1st/3rd	34, 83, 10, 92	Backstrom	12,639
24	11/28	STL	3-1 3-2	W	OT	14-9-2	28 30	t-1st/t-3rd t-1st/t-3rd	19, 10, 15 8p, 12, 10	Backstrom Backstrom	*18,568 *18,568
26	12/2	VAN	2-1	W		15-9-2	32	1st/2nd	25p, 34	Backstrom	*18,568
27	12/5	PHI	1-3		L	15-10-2	32	2nd/5th	38p	Backstrom	*18,568
28	12/7	@ DET @ CBJ	0-5 2-1	W	L	15-11-2 16-11-2	32	2nd/5th 2nd/5th	34, 12	Harding Backstrom	19,508 15,666
30	12/11	@ SJ	1-4	-"-	L	16-12-2	34	2nd/5th	92p	Backstrom	17,064
31	12/14	@ ANA	5-2	W		17-12-2	36	2nd/6th	34, 10p, 25p, 12p, 8p	Harding	17,174
32	12/15 12/18	@ LA NSH	2-1 3-2	W		18-12-2 19-12-2	38 40	t-1st/t-3rd t-1st/t-3rd	10, 12p 10, 25, 12	Harding Harding	16,648 *18,568
34	12/20	NYR	6-3	W		20-12-2	42	t-1st/t-2nd	10, 10p, 10p, 96p, 10, 10	Harding	*18,568
35	12/22	DET	1-4		L	20-13-2	42	t-2nd/t-5th	5p	Backstrom	*18,568
36	12/26 12/27	@ DAL @ ARI	3-8 3-2	W	L	20-14-2	42	3rd/5th t-2nd/t-5th	34, 38, 38 25p, 21p, 12p	Harding Backstrom	18,532 13,756
38	12/29	EDM	5-4	W	OT	22-14-2	46	t-1st/t-3rd	5p, 12, 10, 8, 33p	Backstrom	*18,568
39	12/31	SJ	2-3		L	22-15-2	46	2nd/5th	18, 21	Backstrom	*18,568
40	1/3	@ NSH	6-3 1-4	W		23-15-2 23-16-2	48	t-1st/t-3rd	10s, 38, 96, 10, 25p, 21 21	Backstrom	*18,568
42	1/5	@ DAL	1-4		l l	23-10-2	48	3rd/6th 3rd/7th	21	Harding Backstrom	17,113 17,502
43	1/10	@ DET	6-5	W	S0	24-17-2	50	3rd/5th	41, 10, 17, 83, 25	Backstrom; HARDING	17,848
44	1/11	@ CHI	5-2 4-1	W		25-17-2 26-17-2	52	1st/3rd	83, 10, 96, 21, 10	Harding	21,139
45 46	1/13	CGY	2-3	VV	L SO	26-17-3	54 55	1st/3rd 1st/3rd	38, 15, 25, 10 8p, 26p	Harding Backstrom	*18,568 *18,568
47	1/18	ANA	2-4		L	26-18-3	55	2nd/6th	55, 9	Harding	*18,568
48	1/21	@ VAN	4-2	W		27-18-3	57	1st/3rd	12, 96, 9, 96	Backstrom	18,630
<u>49</u> 50	1/22	@ CGY @ COL	1-2 3-2	W	L	27-19-3 28-19-3	57 59	2nd/6th 1st/3rd	12 17, 12p, 38	Harding Backstrom	19,289 15,321
51	1/30	ANA	5-1	W		29-19-3	61	1st/3rd	12, 10, 9, 96, 15	Backstrom	*18,568
52	2/2	@ CBJ	4-1	W		30-19-3	63	1st/3rd	26, 12, 10, 10	Backstrom	18,529
53 54	2/5	DET DAL	2-3 0-1	_	L OT	30-19-4 30-20-4	64	1st/3rd 1st/3rd	12p, 38	Backstrom	*18,568 *18,568
55	2/9	NYI	4-3	W	OT OT	31-20-4	66	1st/3rd	26, 12, 12, 8	Backstrom Backstrom	*18,568
56	2/10	@ STL	2-1	W	S0	32-20-4	68	1st/3rd	10	Harding	16,477
<u>57</u> 	2/12	@ EDM @ VAN	2-4 5-4	W	L SO	32-21-4 33-21-4	- 68 - 70	1st/3rd 1st/3rd	38, 12p 19, 19, 26, 10	Backstrom; HARDING	16,839 18,630
59	2/14	NSH .	5-4	W	0T	34-21-4	72	1st/3rd	33, 21, 96p, 10, 10	Backstrom Backstrom	*18,568
60	2/19	VAN	2-3		L OT	34-21-5	73	1st/3rd	10p, 25p	Backstrom	*18,568
61	2/20	@ CHI	0-3		L	34-22-5	73	1st/3rd	01-	Harding	17,812
62	2/24	@ WSH	1-2 1-4		L I	34-23-5 34-24-5	73	2nd/6th 2nd/6th	21p 92	Backstrom Backstrom	*18,568 17,391
64	2/27	@ TB	3-2	W		35-24-5	75	1st/3rd	17p, 38, 12p	Backstrom	17,211
65	2/29	@ FLA	3-2	W		36-24-5	77	1st/3rd	9, 19, 8p	Backstrom	16,927
66	3/2	CHI	2-1	W	OT I	37-24-5 37-25-5	79 79	1st/3rd 1st/3rd	10, 41 38, 19	Backstrom Backstrom	*18,568
68	3/6	@ CAR	2-3		Ĺ	37-26-5	79	2nd/6th	38, 9	Harding	16,297
69	3/7	@ ATL	2-3		L SO	37-26-6	80	2nd/6th	12p, 8p	Backstrom	18,709
70	3/9	SJ	2-3		L SO	37-26-7	81	1st/3rd	26, 12	Backstrom	*18,568
71 72	3/13	NJ LA	3-4 2-0	W	L SO	37-26-8 38-26-8	82 84	2nd/6th 1st/3rd	19, 8, 10 12, 10	Backstrom Backstrom	*18,568 *18,568
73	3/17	COL	3-1	W		39-26-8	86	1st/3rd	8p, 92, 19	Backstrom	*18,568
74	3/19	@ SJ	3-4	W	L SO	39-26-9	87	1st/3rd	19, 10p, 10p	Backstrom	17,496
75 76	3/21	@ VAN @ CGY	2-1 4-5	W	L	40-26-9 40-27-9	89 89	1st/3rd 1st/3rd	12p, 92 67, 67, 5, 5	Backstrom Harding	18,630 19,289
77	3/24	@ EDM	3-5		Ĺ	40-28-9	89	1st/3rd	55, 6, 17	Backstrom; HARDING	16,839
78	3/26	EDM	3-1	W		41-28-9	91	1st/3rd	92, 6p, 12s	Backstrom	*18,568
79 80	3/28	COL	4-0 3-2	W	OT	42-28-9 43-28-9	93 95	1st/3rd 1st/3rd	96, 9, 8p, 17 12, 10p, 10	Backstrom Backstrom	*18,568 *18,568
81	4/3	CGY	3-1	W		44-28-9	97	1st/3rd	17p, 10, 10p	Backstrom	*18,568
82	4/6	@ COL	3-4		L OT	44-28-10	98	1st/3rd	21p, 3, 12	Harding	18,007
								ALL CARS	indicates decision: * indicates se		at honded and the


ALL CAPS indicates decision; \* indicates sell out, p-power-play goal, s-short-handed goal



# 2006-07 MINNESOTA WILD

# 2006-07 GAME-BY-GAME





#	POS	PLAYER			GP	TOI/G	G	Α	PTS	+/-	PIM	PPG	SHG	GW	SOG	SH%
12	LW	BRIAN ROLSTON			78	21:16	31	33	64	6	46	13	1	(	305	10.2
38	С	PAVOL DEMITRA			71	20:38	25	39	64	0	28	9	1	L	175	14.3
10	RW	MARIAN GABORIK			48	19:37	30	27	57	12	40	12	1	7	196	15.3
96	RW	PIERRE-MARC BOUCHARD			82	15:59	20	37	57	13	14	5	0	3	3 173	11.6
9	С	MIKKO KOIVU			82	17:28	20	34	54	6	58	9	2	2	162	12.3
28	С	TODD WHITE			77	17:13	13	31	44	8	24	6	1		162	8.0
21	RW	MARK PARRISH			76	14:19	19	20	39	9	18	5	0	L	141	13.5
8	D	BRENT BURNS			77	15:47	7	18	25	16	26	3	0	3	3 108	6.5
92	RW	BRANKO RADIVOJEVIC			82	12:58	11	13	24	-9	21	4	0	3	3 116	9.5
37	С	WES WALZ			62	14:53	9	15	24	3	30	0	1		. 77	11.7
26	D	KURTIS FOSTER			57	17:58	3	20	23	-3	52	0	0	(	135	2.2
5	D	KIM JOHNSSON			76	23:33	3	19	22	-4	64	3	0	(	98	3.1
33	D	PETTERI NUMMELIN			51	20:17	3	17	20	-15	22	0	0	(	69	4.3
19	LW	STEPHANE VEILLEUX			75	12:17	7	11	18	3	47	0	0		84	8.3
11	С	DOMINIC MOORE			69	12:38	8	9	17	4	56	0	0		111	7.2
18	RW	ADAM HALL			72	12:22	6	11	17	-11	26	3	0	(	103	5.8
3	D	KEITH CARNEY			80	15:31	4	13	17	22	58	0	0		31	12.9
41	D	MARTIN SKOULA			81	20:13	0	15	15	9	36	0	0	(	91	0.0
55	D	NICK SCHULTZ			82	20:12	2	10	12	0	42	0	0		69	2.9
17	С	WYATT SMITH			61	9:30	3	3	6	-8	16	1	0	(	) 44	6.8
18	RW	MATTIAS WEINHANDL			12	6:27	1	1	2	-2	10	0	0	(	) 3	33.3
24	LW	DEREK BOOGAARD			48	4:38	0	1	1	0	120	0	0	(	) 11	0.0
27	RW	JOEL WARD*			11	7:42	0	1	1	0	0	0	0	(	) 12	0.0
4	D	SHAWN BELLE*			9	9:56	0	1	1	4	0	0	0	(	) 3	0.0
83	RW	MATT FOY*			9	7:10	0	0	0	-1	4	0	0	(	) 6	0.0
23	С	JASON MORGAN			4	7:28	0	0	0	-1	4	0	0	(	0 (	0.0
67	LW	BENOIT POULIOT*			3	6:58	0	0	0	-1	0	0	0	(	) 1	0.0
6	D	ERIK REITZ*			1	10:36	0	0	0	1	0	0	0	(	) 0	0.0
#	GOALT	ENDER	GP	W	L	OT	SA	GA	GAA		SV	SV%	SO	Α	PIM	MIN
32		S BACKSTROM	41	23	8	6	1.028	73	1.97	9	955	.929	5	1	2	2,227
35		Y FERNANDEZ	44	22	16	1	1.158	103	2.55	1.0		.911	2	0	12	2.421
29		HARDING*	7	3	2	1	174	7	1.16		.67	.960	1	0	0	361

GAME	DATE	OPPONENT	RESULT	W	L OT	RECORD	PTS	DIVISION/ Conf. Rank	WILD GOALS (By #)	WILD Goaltenders	ATT.
1	10/5	COL	3-2	W	OT	1-0-0	2	t-1st/t-1st	92, 10, 28	Fernandez	*18,568
3	10/7 10/10	NSH VAN	6-5 2-1	W	SO	2-0-0 3-0-0	4 6	1st/t-1st 1st/t-1st	38p, 10p, 21p, 9p, 28p, 12 12p	Fernandez/BACKSTROM Fernandez	*18,568 *18,064
4	10/12	WSH	3-2	W	S0	4-0-0	8	1st/1st	5p, 5p	Fernandez	*18,064
5	10/14	CBJ	5-0	W	OT	5-0-0	10	1st/1st	12, 3, 10p, 9, 12p	Fernandez	*18,568
- 6 7	10/18	@ LA @ ANA	2-1 1-2	W	0T	6-0-0 6-1-0	12	1st/1st 1st/t-1st	12, 10 96	Fernandez Fernandez	14,617 13,430
8	10/21	@ SJ	4-1	W		7-1-0	14	1st/t-1st	21, 19, 37, 12	Fernandez	17,496
9	10/25	LA	3-1	W		8-1-0	16	1st/t-1st	12, 12, 28p	Fernandez	*18,568
10 11	10/27	@ COL	3-2 1-4	W	S0	9-1-0 9-2-0	18 18	1st/1st 1st/2nd	55, 12 38p	Fernandez Fernandez	*18,568 17,615
12	11/2	VAN	5-2	W		10-2-0	20	1st/2nd	28p, 12s, 55, 11p, 92p	Fernandez/BACKSTROM	*18,568
13	11/4	NSH	3-4		L	10-3-0	20	1st/2nd	33, 38, 21p	Fernandez	*18,568
14 15	11/7	@ SJ @ LA	1-3 3-2	W	L S0	10-4-0 11-4-0	20	1st/3rd 1st/3rd	28 12p, 26	Fernandez Fernandez	17,233 17,479
16	11/12	@ ANA	2-3	vv	L	11-5-0	22	1st/3rd	96, 96	Backstrom	16,306
17	11/14	@ ARI	3-4		L	11-6-0	22	1st/3rd	38, 21, 37	Fernandez	12,002
18 19	11/16	@ NSH	7-6 1-2	W	L SO	12-6-0 12-6-1	24 25	1st/3rd	37s, 9p, 11, 19, 38p, 8	Fernandez/BACKSTROM	12,759
20	11/20	@ OTT	3-5		L 30	12-0-1	25	1st/3rd 1st/3rd	9p 11. 12. 9s	Backstrom Fernandez	*18,568 18,094
21	11/22	@ MTL	2-4		L	12-8-1	25	t-1st/t-3rd	19, 11	Backstrom	21,273
22	11/24	ARI	4-0	W	1	13-8-1	27	1st/3rd	96p, 21, 11s, 92p	Backstrom	*18,568
23	11/25	@ CBJ	3-5 1-2		L	13-9-1 13-10-1	27 27	t-1st/t-3rd 2nd/7th	11, 96p, 19 18	Backstrom/FERNANDEZ Fernandez	15,493 *18,568
25	12/1	DET	0-3		Ĺ	13-11-1	27	2nd/7th		Fernandez	*18,568
26	12/2	@ DAL	3-4		L SO	13-11-2	28	2nd/7th	33, 12, 9	Backstrom	17,027
27	12/5 12/7	CGY	3-2 3-2	W	S0 S0	14-11-2 15-11-2	30	t-1st/t-3rd t-1st/t-3rd	28, 12 9p, 12p	Fernandez Fernandez	*18,568 *18,568
29	12/9	CHI	5-4	W	0T	16-11-2	34	t-1st/t-3rd	21p, 38, 9p, 21p, 21	Fernandez	*18,568
30	12/12	@ CGY	2-5		L	16-12-2	34	2nd/7th	11s, 28p	FERNANDEZ/Backstrom	19,289
31	12/14	@ EDM @ VAN	1-3 1-2		L	16-13-2 16-14-2	34	2nd/7th 5th/9th	28 38	Fernandez Backstrom	16,839 18,630
33	12/19	VAN	5-2	W		17-14-2	36	t-2nd/t-7th	38, 12, 92, 21, 92	Fernandez	*18,568
34	12/22	@ DET	1-3		L	17-15-2	36	t-3rd/t-9th	19	Fernandez	20,066
35 36	12/23	@ TOR	3-2 3-4	W		18-15-2 18-16-2	38	t-2nd/t-7th t-3rd/t-9th	9s, 21, 96 26, 37, 12p	Fernandez	*18,568
37	12/27	@ DET	1-3		l .	18-17-2	38	t-3rd/t-9th	38	Fernandez Backstrom	19,355 20,066
38	12/29	CBJ	4-3	W	OT	19-17-2	40	t-2nd/t-7th	12p, 38p, 12p, 37	Fernandez	*18,568
39	12/31	ANA	4-3	W		20-17-2	42	t-2nd/t-7th	96p, 12p, 96p, 21	Fernandez	*18,568
40	1/2	TB	5-1 2-3	W	1	21-17-2 21-18-2	44	t-1st/t-3rd t-2nd/t-7th	12p, 21, 21, 96, 96p 21, 38	Fernandez Fernandez	*18,568 *18,568
42	1/7	COL	1-2		L SO	21-18-3	45	3rd/8th	9	Fernandez	*18,568
43	1/9	@ CGY	0-3		L	21-19-3	45	4th/9th	10 10 00 10 07	Backstrom	19,289
44	1/11	@ VAN @ EDM	5-2 4-2	W		22-19-3 23-19-3	47	3rd/8th t-2nd/t-7th	10p, 12, 92p, 10, 37 10, 12, 3, 10	Fernandez Fernandez	18,630 16,839
46	1/14	@ CHI	4-3	W	S0	24-19-3	51	t-2nd/t-7th	96, 10s, 37	Fernandez	11,091
47	1/16	EDM	1-2		L	24-20-3	51	3rd/8th	37	Fernandez	*18,568
48	1/19	@ CHI DAL	3-0 1-2	W	L SO	25-20-3 25-20-4	53 54	3rd/8th 3rd/8th	10, 19, 10 9	Fernandez Fernandez/BACKSTROM	12,333 *18,568
50	1/26	CGY	2-1	W	S0	26-20-4	56	3rd/8th	12p	Backstrom	*18,568
51	1/27	@ CBJ	2-3		L	26-21-4	56	3rd/8th	12p, 11	Fernandez	18,136
52 53	1/30 2/1	@ STL @ COL	5-2 5-3	W		27-21-4 28-21-4	58 60	3rd/8th t-2nd/t-7th	96, 96, 38p, 38, 11 9p, 96, 10, 10, 9	Fernandez Backstrom	10,445 17,286
54	2/3	@ ARI	1-0	W		29-21-4	62	t-2nd/t-7th	10	Backstrom	17,280
55	2/6	@ DAL	2-4		L	29-22-4	62	3rd/8th	33, 11	Backstrom	17,660
56 57	2/8	FLA CAR	4-2 5-4	W		30-22-4 31-22-4	66	t-2nd/t-7th t-1st/t-3rd	21, 28, 38p, 8p 21, 96, 10p, 10p, 38	Backstrom	*18,568 *18,568
58	2/14	VAN	2-3	VV	L OT	31-22-5	67	3rd/8th	38, 10	Backstrom Backstrom	*18,568
59	2/17	@ NSH	4-1	W		32-22-5	69	3rd/8th	38p, 10p, 96, 92	Backstrom	17,113
60	2/18	@ STL	3-5 2-1	W	L SO	32-23-5	69	3rd/8th	18, 10p, 38	BACKSTROM/Harding	13,721
62	2/20	@ COL	4-3	W	30	33-23-5 34-23-5	71	2nd/7th 2nd/t-6th	12p 18, 17, 28p, 9	Backstrom Backstrom	*18,568 18,007
63	2/25	EDM	4-1	W		35-23-5	75	2nd/7th	28, 8p, 10, 96	Backstrom	*18,568
64	2/28	@ CGY	1-2		L SO	35-23-6	76	3rd/8th	38p	Backstrom/HARDING	19,289
65 66	3/1	@ EDM @ VAN	5-0 3-4	W	L SO	36-23-6 36-23-7	78 79	2nd/t-6th t-2nd/t-7th	38, 10p, 92, 10, 38p 92, 10, 5p	Harding Backstrom	16,839 18,630
67	3/6	SJ	0-3		L	36-24-7	79	3rd/8th	32, 10, 0p	BACKSTROM/Fernandez	*18,568
68	3/8	@ BOS	2-1	W		37-24-7	81	2nd/t-6th	12, 96	Backstrom	13,709
69 70	3/9	@ BUF COL	5-1 3-2	W	OT	38-24-7 39-24-7	83	2nd/t-5th 2nd/7th	11, 11, 38, 3, 28s 9p, 9, 8	Harding Backstrom	18,690 *18,568
71	3/11	@ VAN	3-2	W	0T	40-24-7	85 87	2nd/7th	9, 9, 8 9, 12, 8	Backstrom	18,630
72	3/15	@ EDM	2-1	W		41-24-7	89	2nd/7th	21, 10	Backstrom	16,839
73	3/17	@ CGY	4-2	W		42-24-7	91	2nd/t-5th 2nd/5th	10p, 19, 12, 38	Backstrom	19,289
74 75	3/20	STL	3-2 5-1	W		43-24-7	93 95	2nd/5th 2nd/6th	38, 28p, 10 38, 12, 10, 10p, 9p	Backstrom Backstrom	*18,568 *18,568
76	3/24	LA	4-1	W		45-24-7	97	1st/3rd	8, 12p, 96, 9	Harding	*18,568
77	3/27	CGY	0-1		L OT	45-24-8	98	2nd/7th	0 25	Backstrom	*18,568
78 79	3/29	@ COL	2-4 1-2		L .	45-25-8 45-26-8	98 98	2nd/7th 2nd/7th	8p, 21p 10p	Backstrom/HARDING Harding	*18,568 17,192
80	4/3	EDM	3-0	W		46-26-8	100	2nd/7th	9p, 26, 92p	Backstrom	*18,568
						47-26-8		2nd/7th	21, 3, 10		*18,568


LL CAPS indicates decision; \* indicates sell out, p-power-play goal, s-short-handed goa



# 2005-06 MINNESOTA WILD

# **2005-06 GAME-BY-GAME**





#	POS	PLAYER			GP	TOI/G	G	Α	PTS	+/-	PIM	PPG	SHG	GWG	SOG	SH%
12	LW	BRIAN ROLSTON			82	20:21	34	45	79	14	50	15	5	7	293	11.6
10	RW	MARIAN GABORIK			65	18:26	38	28	66	6	64	10	2	7	252	15.1
96	RW	PIERRE-MARC BOUCHARD			80	15:15	17	42	59	3	28	7	0	3	118	14.4
28	С	TODD WHITE			61	17:12	19	21	40	-1	18	5	0	0	109	17.4
25	С	RANDY ROBITAILLE			67	14:44	12	28	40	-5	54	7	0	2	112	10.7
37	С	WES WALZ			82	16:30	19	18	37	7	61	1	1	0	127	15.0
32	С	MARC CHOUINARD			74	12:59	14	16	30	1	34	6	2	3	112	12.5
26	D	KURTIS FOSTER*			58	19:13	10	18	28	-3	60	6	0	2	124	8.1
9	RW	ALEXANDRE DAIGLE			46	12:59	5	23	28	-6	12	2	0	1	59	8.5
11	LW	PASCAL DUPUIS			67	16:30	10	16	26	-10	40	4	0	2	151	6.6
17	D	FILIP KUBA			65	21:46	6	19	25	0	44	1	1	1	69	8.7
21	С	MIKKO KOIVU*			64	13:17	6	15	21	-9	40	3	0	0	96	6.3
41	D	MARTIN SKOULA			78	20:49	5	16	21	6	46	3	0	1	92	5.4
20	D	ANDREI ZYUZIN			57	18:53	7	11	18	-12	50	4	0	1	80	8.8
34	D	DANIEL TJARNQVIST			60	19:46	3	15	18	-11	32	3	0	1	54	5.6
17	LW	STEPHANE VEILLEUX			71	12:58	7	9	16	-13	63	0	0	1	87	8.0
8	D	BRENT BURNS			72	14:07	4	12	16	-7	32	1	0	1	73	5.5
55	D	NICK SCHULTZ			79	17:58	2	12	14	2	43	0	0	0	45	4.4
27	RW	KYLE WANVIG			51	10:39	4	8	12	-8	64	1	0	0	55	7.3
18	RW	MATTIAS WEINHANDL			68	14:43	4	7	11	-4	24	0	0	0	57	7.0
24	LW	DEREK BOOGAARD*			65	5:23	2	4	6	2	158	0	0	1	15	13.3
83	RW	MATT FOY*			19	10:59	2	3	5	-4	16	1	0	0	21	9.5
36	D	ALEX HENRY			63	11:26	0	5	5	-4	73	0	0	0	41	0.0
7	С	ERIK WESTRUM			10	10:48	0	1	1	-1	2	0	0	0	16	0.0
23	D	SCOTT FERGUSON			15	9:11	0	0	0	-3	22	0	0	0	6	0.0
56	D	ERIK REITZ*			5	13:09	0	0	0	-2	4	0	0	0	0	0.0
44	LW	ANDREI NAZAROV			2	4:48	0	0	0	-1	6	0	0	0	0	0.0
#	GUVI	ENDER	GP	w	L	ОТ	SA	GA	GAA		SV S	SV%	SO	Α	PIM	MIN
		Y FERNANDEZ	58	30	18	7	1612	130	2.29			919	1	3	6	3,411
		IE ROLOSON	24	6	17	1	759	68	3.00			910	1	0	6	1,361
		HARDING*	3	2	1	0	83	- 8	2.59			904	1	0	0	185
	,00111	I III DIII U	- 0		1		00	- 0	2.00		, ,	T	1	U		100

Rookie	

AME	DATE	OPPONENT	RESULT	W L	OT	RECORD	PTS	DIVISION/ Conf. Rank	WILD GOALS	WILD Goaltenders	AT
1	10/5	CGY	6-3	W		1-0-0	2	t-1st/t-1st	(BY #) 32, 8p, 27p, 32, 28, 32	Roloson	*19,3
2	10/8	@ ARI	1-2	L		1-1-0	2	t-3rd/t-6th	25p	Roloson	17,79
3	10/9	@ LA	1-2	L	OT_	1-1-1	3	t-2nd/7th	37	Fernandez	17,77
5	10/12 10/14	VAN	6-0 3-5	W		2-1-1 2-2-1	5 5	t-2nd/t-5th t-3rd/t-8th	20p, 32, 83p, 96p, 83, 12 37, 96p, 12p	Roloson Roloson	*18,50
6	10/14	ANA	4-1	W		3-2-1	7	2nd/6th	12p, 17p, 96, 27	Fernandez	*18,5
7	10/19	SJ	6-1	W		4-2-1	9	2nd/5th	2, 24, 32s, 96, 28, 17	Fernandez	*18,0
8	10/22	@ STL	3-2	W		5-2-1	11	2nd/5th	12p, 20p, 32	Fernandez	13,90
9	10/23 10/25	@ CHI VAN	2-4 1-3			5-3-1 5-4-1	11 11	2nd/5th 2nd/5th	10p, 10 9p	Roloson Fernandez	11,30 *18,50
11	10/28	@ CBJ	1-2	ī	SO	5-4-2	12	2nd/5th	96	Roloson	15,6
12	10/29	CBJ	3-1	W		6-4-2	14	2nd/5th	28p, 8, 28	Fernandez	*18,5
13	11/1	@ CGY	0-3	<u> </u>		6-5-2	14	2nd/6th	0.5	Fernandez	19.2
14 15	11/2 11/5	@ VAN @ SJ	1-2 3-1	W		6-6-2 7-6-2	14 16	2nd/7th t-3rd/t-8th	25 12p. 12. 12	Roloson Roloson	18.6
16	11/6	@ ANA	4-3	W	SO	8-6-2	18	2nd/5th	12s, 21, 19	Fernandez	14,0
17	11/8	ARI	2-4			8-7-2	18	t-2nd/8th	34p, 17s	ROLOSON, Fernandez	*18,50
18	11/11	@ DET	1-3			8-8-2	18	5th/t-9th	25p	Fernandez	20,0
19 20	11/14	@ CGY NSH	2-3 4-2	W		8-9-2 9-9-2	18 20	5th/t-10th 5th/10th	21, 25p 26, 19, 26, 12p	Roloson	19,28 *18,50
21	11/23	EDM	3-4			9-10-2	20	5th/10th	10p, 11p, 11	Fernandez Roloson	*18,5
22	11/25	STL	5-3	W		10-10-2	22	5th/10th	37, 10, 26, 96, 96p	Fernandez	*18,5
23	11/30	CBJ	2-3	L	S0	10-10-3	23	5th/11th	21p,25	Fernandez	*18,5
24	12/1	@ NSH	1-2 2-3		SO	10-11-3 10-11-4	23	5th/11th	26p	Roloson	10,13
25 26	12/3	@ NJ @ NYR	1-3		50	10-11-4	24	5th/11th 5th/13th	12p, 20 11	Fernandez Roloson	14,10
27	12/8	@ PIT	5-0	W		11-12-4	26	5th/12th	10, 9, 37, 12, 9p	Fernandez	14,6
28	12/10	@ PHI	2-3	L		11-13-4	26	5th/12th	55, 28p	Fernandez	19,5
29	12/11	BUF	2-3	L		11-14-4	26	5th/12th	21p, 12	Roloson	*18,5
30 31	12/13 12/15	@ NYI BOS	4-3 2-3	W		12-14-4 12-15-4	28 28	5th/12th 5th/12th	2, 10, 10p, 32	Fernandez	10,68 *18,56
32	12/17	MTL	4-3	W	OT	13-15-4	30	5th/12th	12p, 25p 12, 28, 12p, 26p	Fernandez Roloson	*18,5
33	12/19	DAL	2-1	W		14-15-4	32	5th/t-11th	28, 10	Fernandez	*18,5
34	12/22	@ C0L	3-4	L		14-16-4	32	5th/t-11th	8, 20p, 21	Roloson	18,0
35	12/23	COL	5-3	W		15-16-4	34	5th/t-10th	19, 8, 28, 10, 32p	Fernandez	*18,5
16 17	12/26 12/28	@ EDM @ EDM	4-1 4-2	W		16-16-4 17-16-4	36 38	5th/t-10th 5th/t-10th	11p, 10, 12s, 28 25, 10, 12p, 10	Fernandez Fernandez	16,8 16.8
38	12/29	@ CGY	2-4	<u>"</u>		17-17-4	38	5th/t-10th	27. 11	Roloson	19,2
39	12/31	VAN	4-3	W		18-17-4	40	5th/t-10th	28, 37, 26p, 25p	Fernandez	*18,5
10	1/3	@ DET	4-2	W		19-17-4	42	5th/t-9th	20, 17, 12, 9	Roloson	20,0
41 42	1/5	ANA	2-4 4-1	W	-	19-18-4 20-18-4	42	5th/t-9th 5th/9th	34p, 28 24, 25, 10, 28p	ROLOSON, Fernandez Fernandez	*18,50 *18,50
13	1/9	DAL	1-2			20-18-4	44	5th/10th	25 25	Fernandez	*18,5
14	1/14	CGY	1-4	L		20-20-4	44	5th/12th	26p	Fernandez	*18,5
45	1/16	OTT .	1-6	L		20-21-4	44	5th/12th	17	Roloson	*18,5
16	1/18	TOR	5-3	W		21-21-4	46	5th/t-11th	26p, 37, 32p, 10, 32s	Fernandez	*18,5 10,5
17 18	1/20	@ CHI	4-1 3-2	W		22-21-4 23-21-4	48 50	5th/t-11th 5th/t-10th	27, 10p, 27, 25p 37p, 12, 12	Fernandez Fernandez	*18,5
19	1/24	ARI	3-2	W		24-21-4	52	5th/t-9th	10, 12, 12s	Fernandez	*18,5
50	1/26	NSH	5-1	W		25-21-4	54	5th/t-9th	19, 9, 96, 28, 10	Fernandez	17,1
51	1/27	@ CBJ	3-4			25-22-4	54	5th/10th	96p, 28, 28p	Roloson	*18,5
52 53	1/30	@ COL	4-5 2-3			25-23-4 25-24-4	<u>54</u> 54	5th/11th 5th/11th	10, 28, 20, 17 12, 10	Fernandez, ROLOSON Fernandez	18,0
i4	2/2	@ SJ	3-2	W	SO	26-24-4	56	5th/t-11th	25p, 10	Fernandez	15,2 17,6
55	2/4	@ ARI	6-4	W		27-24-4	58	5th/10th	37, 10, 28p, 10, 97, 37	Fernandez	*18,5
6	2/7	LA	5-1	W		28-24-4	60	5th/10th	12p, 11p, 10p, 11p, 10p	Fernandez	*18,5
57	2/9 2/10	@ EDM	1-2	W		28-25-4	60	5th/10th	28 22 06p 06 11 20p 27	Fernandez	16,8
i8 i9	2/10	@ VAN	6-3 2-3	VV I	OT	29-25-4 29-25-5	62	5th/10th 5th/10th	32, 96p, 96, 11, 20p, 37 37, 11	Roloson Fernandez	18,6 18,0
60	2/28	@ COL	2-4	<u>_</u>	UI	29-26-5	63	5th/11th	96p, 10p	Fernandez	18,1
1	3/2	@ LA	2-3	ī		29-27-5	63	5th/11th	10, 10	Fernandez	17,0
2	3/3	@ ANA	2-4	L L		29-28-5	63	5th/11th	28, 10	Roloson	*18,5
3 4	3/5	LA COL	5-3 2-3	W	OT	30-28-5 30-28-6	65 66	5th/10th 5th/10th	37, 37, 55, 10s, 12p 37, 37	Fernandez Fernandez	*18,5 14,6
5	3/10	@ STL	1-2		0T	30-28-7	67	5th/11th	10	Fernandez	*18,5
6	3/12	EDM	4-3	W		31-28-7	69	5th/11th	12p, 12p, 41, 96p	Fernandez	*18,5
7	3/14	EDM	1-2	[		31-29-7	69	5th/11th	26р	Fernandez	*18,5
8 n	3/19	CGY	2-3	L		31-30-7	69	5th/11th	32p, 37	Fernandez Fornandez	*18,5
9 0	3/21	@ DAL	3-1 2-4	W		32-30-7 32-31-7	71	5th/11th 5th/11th	10p, 12s, 10 10p, 12p	Fernandez Fernandez	*18,5 *18,5
1	3/25	SJ	1-5			32-31-7	71	5th/11th	12	Fernandez	16,8
2	3/28	@ EDM	3-2	W		33-32-7	73	5th/11th	37s, 96, 12	Fernandez	18,6
3	3/29	@ VAN	1-2	L	00	33-33-7	73	5th/11th	12	Fernandez	18,6
4	3/31	@ VAN	2-1	-	S0	34-33-7	75	5th/11th	32p	Fernandez Fornandez	*18,5
5 6	4/2	STL	2-3 5-4	W	SO	34-34-7 35-34-7	<u>75</u> 77	5th/12th 5th/11th	96, 10p 19, 18, 32p, 37	Fernandez Harding	*18,5
7	4/4	EDM	2-1	W	S0	36-34-7	79	5th/11th	19	Fernandez	19,2
8	4/7	@ CGY	1-2			36-35-7	79	5th/11th	12s	Fernandez	18,0
9	4/9	@ COL	5-2	W		37-35-7	81	5th/11th	10, 11, 34p, 10s, 10	Fernandez	*18,5
0	4/11	© NSH	2-0	W		38-35-7 38-36-7	83	5th/11th	19, 96	Harding	12,0
2	4/13	@ NSH @ DAL	2-4 3-4		OT	38-36-8	83 84	5th/11th 5th/11th	12p, 37 21p, 18, 10	Harding Fernandez	18,5 *18.5


ALL CAPS indicates decision; \* indicates sell out, p-power-play goal, s-short-handed goal



# 2003-04 MINNESOTA WILD

# **2003-04 GAME-BY-GAME**





#	POS	PLAYER			GP	TOI/G	G	Α	PTS	+/-	PIM	PP	SH	GW	GTG	SOG	SH%
9	RW	ALEXANDRE DAIGLE			78	15:10	20	31	51	-4	14	6	0	3	0	145	13.8
15	LW	ANDREW BRUNETTE			82	15:32	15	34	49	3	12	7	0	3	1	90	16.7
10	RW	MARIAN GABORIK			65	18:17	18	22	40	10	20	3	0	4	0	220	8.2
33	С	SERGEI ZHOLTOK			59	16:13	13	16	29	4	19	3	0	3	1	115	11.3
24	LW	ANTTI LAAKSONEN			77	16:03	12	14	26	0	20	0	1	1	0	100	12.0
11	LW	PASCAL DUPUIS			59	15:48	11	15	26	5	20	2	0	1	0	127	8.7
18	RW	RICHARD PARK			73	16:30	13	12	25	0	28	4	0	1	1	142	9.2
37	С	WES WALZ			57	16:18	12	13	25	5	32	0	3	2	0	70	17.1
34	С	JIM DOWD			55	14:07	4	20	24	6	38	2	0	2	0	41	9.8
17	D	FILIP KUBA			77	24:06	5	19	24	-7	28	2	1	2	0	114	4.4
96	LW	PIERRE-MARC BOUCHARD			61	14:00	4	18	22	-7	22	2	0	0	0	60	6.7
32	С	MARC CHOUINARD			45	15:58	11	10	21	4	17	3	1	2	0	70	15.7
20	D	ANDREI ZYUZIN			65	20:22	8	13	21	4	48	4	0	1	1	104	7.7
28	С	JASON WIEMER			62	13:57	7	11	18	-6	106	1	0	0	2	89	7.9
55	D	NICK SCHULTZ			79	20:19	6	10	16	12	16	1	0	0	1	72	8.3
2	D	WILLIE MITCHELL			70	22:36	1	13	14	12	83	0	0	0	0	58	1.7
19	LW	STEPHANE VEILLEUX			19	14:20	2	8	10	0	20	1	1	1	0	37	5.4
25	С	RICKARD WALLIN*			15	14:20	5	4	9	1	14	3	0	1	0	16	31.3
26	LW	CHRISTOPH BRANDNER			35	13:20	4	5	9	-2	8	1	0	0	0	50	8.0
12	LW	MATT JOHNSON			57	6:27	7	1	8	4	177	0	0	1	0	21	33.3
21	RW	ERIC CHOUINARD			48	13:36	3	4	7	-7	6	0	0	1	0	45	6.7
36	D	ALEX HENRY			71	14:53	2	4	6	4	106	0	0	0	0	37	5.4
8	RW	BRENT BURNS*			36	13:29	1	5	6	-10	12	0	0	0	0	34	2.9
6	D	JASON MARSHALL			12	15:36	1	4	5	-1	18	1	0	0	0	16	6.3
5	D	BRAD BOMBARDIR			56	20:14	1	2	3	-10	21	0	0	1	0	38	2.6
6	D	ZBYNEK MICHALEK*			22	14:13	1	1	2	-7	4	0	0	0	0	17	5.9
4	D	BRAD BROWN			30	9:41	0	1	1	-1	54	0	0	0	0	14	0.0
14	С	DARBY HENDRICKSON			14	14:12	1	0	1	-7	6	0	0	0	0	14	7.1
71	D	TRAVIS ROCHE*			5	16:07	0	1	1	-3	0	0	0	0	0	5	0.0
27	RW	KYLE WANVIG*			6	13:48	0	1	1	-2	10	0	0	0	0	16	0.0
	00417	THREE	0.0	14/		_		0.5	0.11		CV	CVO/	•	•			MIN
30		ENDER NE ROLOSON	<b>GP</b> 48	<b>W</b>	18		<b>SA</b> 1.323	<b>GA</b> 89	<b>GA</b> /		SV 234	.933	S	<b>U</b> 5	A P	IM 8	MIN 2,847
			37	11	18	9		90			234 966	.933		2 2	0	2	
33	IVIAIVIN	Y FERNANDEZ	ა/	11	14	9	1,056	90	2.49	1	900	.915		۷	U	۷	2,166

	IVV IVILL WAITIU			- 0	10.40	, ,	1	1	-2 10	· · ·	- 0	0	0 10	0.0
#	GOALTENDER	GP	W	L	T	SA	GA	GAA	SV	SV%	SO	A	PIM	MIN
30	DWAYNE ROLOSON	48	19	18	11	1,323	89	1.88	1,234	.933	5	1	8	2,847
35	MANNY FERNANDEZ	37	11	14	9	1,056	90	2.49	966	.915	2	0	2	2,166
* Rool	rie													


GAME	DATE	OPPONENT	RESULT	W L T OTL	RECORD		DIVISION/ Onf. Rank	WILD GOALS (By #)	WILD Goaltenders	ATT.
1	10/8	@ CHI	0-1	L	0-1-0-0	0	5th/15th		Roloson	13,903
3	10/10 10/12	NYR SJ	5-3 2-3	W	1-1-0-0 1-2-0-0	2	4th/8th 5th/11th	96,17,12,5,9 26,8	Fernandez ROLOSON/Fernandez	*18,568 *18,568
4	10/12	COL	2-5	i	1-3-0-0	2	5th/14th	9p,14	Fernandez	*18,568
5	10/18	VAN	2-2	T	1-3-1-0	3	5th/14th	34p,12	Roloson	*18,568
6	10/19	@ DAL	1-3	L	1-4-1-0	3	5th/14th	26p	Fernandez	18,213
	10/21	@ FLA	2-3	W	1-5-1-0 2-5-1-0	3	5th/15th 5th/14th	18,20p	Roloson	*18,064
9	10/24	@ TB	4-3 2-3	vv I	2-6-1-0	<u>5</u>	5th/14th	18,24,9p,37 96p,32p	Roloson Fernandez	15,539 16,223
10	10/28	@ BUF	3-1	W	3-6-1-0	7	5th/11th	37s,9p,15p	Fernandez	11,919
11	10/30	ATL	3-2	W	4-6-1-0	9	4th/10th	15p,37,17p	Fernandez	*18,064
12	11/1	WSH	2-1	W	5-6-1-0	11	3rd/7th	37,15p	Roloson	*18,568
13 14	11/4	@ COL @ CGY	4-4 3-0	W	5-6-2-0 6-6-2-0	12 14	3rd/7th 3rd/7th	24,15,26,24 32,18p,11	Fernandez Roloson	18,007 13,839
15	11/8	@ VAN	3-4		6-7-2-0	14	3rd/7th	11.10.9	Fernandez/ROLOSON	18,630
16	11/11	VAN	1-0	W	7-7-2-0	16	3rd/6th	33	Roloson	*18,568
17	11/13	EDM	0-2	L	7-8-2-0	16	4th/9th	15	Roloson	*18,568
18 19	11/15 11/19	@ PIT	1-1 6-2	W	7-8-3-0 8-8-3-0	17 19	4th/8th 4th/8th	15p 24,33,24,10,9,11	Roloson Roloson	*18,568 10,957
20	11/20	@ PHI	1-3	- vv	8-9-3-0	19	4th/9th	9	Fernandez	19,148
21	11/22	DET	2-5	Ĺ	8-10-3-0	19	4th/7th	18p,9	Roloson	*18,568
22	11/26	DAL	1-3	L	8-11-3-0	19	5th/13th	28	Fernandez	*18,568
23	11/28	SJ	1-2	L	8-12-3-0 8-12-4-0	19	5th/14th	15	Roloson	*18,568
24	11/30	@ EDM	1-1 1-0	W	9-12-4-0	20	5th/13th 5th/13th	37 10p	Fernandez Fernandez	*18,568 16,198
26	12/5	@ CGY	1-2	" L	9-13-4-0	22	5th/13th	11	Fernandez	14,669
27	12/6	@ VAN	1-1	T	9-13-5-0	23	5th/13th	26	Roloson	18,630
28	12/9	CGY	2-1	W	10-13-5-0	25	5th/13th	20, 11p	Fernandez	*18,568
29 30	12/11 12/13	TOR BUF	0-1 3-2	W	10-14-5-0 11-14-5-0	25 27	5th/13th	28,24,34	Roloson	*18,568 *18,568
31	12/15	@ ARI	5-2	W	12-14-5-0	29	5th/13th 4th/12th	28p,12,15,37,9	Fernandez Roloson	13,462
32	12/17	@ COL	3-2	W	13-14-5-0	31	4th/9th	11,17p,33	Roloson	18,007
33	12/18	@ EDM	1-1	T	13-14-6-0	32	4th/9th	33p	Fernandez	16,145
34	12/20	CBJ	5-2	W T	14-14-6-0 14-14-7-0	34	4th/8th	37s,12,20,37,33	Roloson	*18,568
35 36	12/23 12/26	MSH @ DET	3-3 2-2	T	14-14-7-0	35 36	4th/9th 4th/10th	10,18,28 10,37	Fernandez Roloson	*18,568 20,066
37	12/29	@ CGY	2-2	Ť	14-14-9-0	37	4th/10th	11,18p	Roloson	16,279
38	12/30	@ EDM	2-2	Ť	14-14-10-0	38	4th/10th	2,55	Fernandez	16,839
39	1/2	EDM	1-2	<u>L</u>	14-15-10-0	38	4th/11th	12	Roloson	*18,568
40	1/4	@ COL @ STL	1-3 1-1	L	14-16-10-0 14-16-11-0	38 39	4th/11th 4th/11th	28 20	Fernandez	18,007 19,411
42	1/7	CHI	7-4	W	15-16-11-0	41	4th/11th	28,21,55,18,21,11,24	Roloson Fernandez/ROLOSON	*18,568
43	1/9	ARI	0-2	L	15-17-11-0	41	4th/11th	LOJELJOOJIOJELJILJET	Roloson	*18,568
44	1/12	NSH	3-3	T	15-17-12-0	42	4th/11th	18,17s,33	Fernandez	*18,568
45	1/14	LA	2-2	T	15-17-13-0	43	4th/11th	15p,55	Roloson	*18,568
46	1/16	@ STL	4-2 2-2	W	16-17-13-0 16-17-14-0	45 46	4th/11th 4th/11th	15,9,17,24 96,55p	Roloson Fernandez	*18,568 19,530
48	1/17	@ NSH	0-2	<del></del>	16-18-14-0	46	4th/11th	30,330	Fernandez	11,572
49	1/21	CHI	4-2	W	17-18-14-0	48	4th/10th	11,18,34,18	Roloson	*18,568
50	1/23	@ ANA	2-6	L	17-19-14-0	48	4th/11th	9р,9р	Roloson	17,174
51	1/24	@ SJ	0-4	L	17-20-14-0	48	4th/11th	10- 24-	Fernandez	17,496
52 53	1/26	@ LA MTL	2-2 2-3	OTL	17-20-15-0 17-20-15-1	49 50	4th/11th 4th/11th	18p,34p 23p,24	Roloson Roloson	18,118 *18,568
54	1/31	@ CBJ	1-2	OTL	17-20-15-2	51	4th/11th	33	Roloson	18,136
55	2/2	STL	4-0	W	18-20-15-2	53	4th/10th	37,33,11,37s	Roloson	*18,064
56	2/4	@ NYR	4-3	W	19-20-15-2	55	4th/10th	24,33p,33p,10	Roloson	18,200
57 58	2/10	LA EDM	1-3 3-0	W	19-21-15-2 20-21-15-2	55 57	4th/10th 4th/10th	15p 33,32,11p	Roloson Roloson	*18,568 *18,568
59	2/15	CGY	1-2		20-21-15-2	57	4th/10th	33	Roloson	*18,568
60	2/17	@ NJ	4-4	T	20-22-16-2	58	4th/10th	10,33,10,10p	Fernandez	12,426
61	2/19	VAN	6-2	W	21-22-16-2	60	4th/10th	32,24s,15,32,36,10	Roloson	*18,568
62	2/22	COL	1-3	L	21-23-16-2	60	5th/11th	32	Roloson	*18,568
63	2/26	@ NSH @ DAL	0-4 1-3	L	21-24-16-2 21-25-16-2	60	5th/12th 5th/12th	15	Fernandez Fernandez	13,033 18,532
65	2/29	CAR	3-3	T	21-25-17-2	61	5th/12th	20p,20,10	Fernandez	*18,568
66	3/3	@ ANA	0-2	L	21-26-17-2	61	5th/12th		Fernandez	12,747
67	3/4	@ LA	1-1	I	21-26-18-2	62	5th/12th	28	Roloson	18,118
68	3/7	@ ARI	1-1	T	21-26-19-2	63	5th/12th	15	Roloson	14,603
69 70	3/9	@ SJ @ VAN	4-3 1-1		22-26-19-2 22-26-20-2	65 66	5th/12th 5th/12th	12,15,6,9 15p	Fernandez Roloson	14,703 18,630
71	3/14	CBJ	3-2	W	23-26-20-2	68	5th/11th	18,55,9	Fernandez	*18,568
72	3/16	OTT TTO	5-2	W	24-26-20-2	70	5th/11th	32p,25p,10,10p,10	Roloson	*18,568
73	3/18	@ B0S	2-0	W	25-26-20-2	72	5th/11th	18,19s	Fernandez	14,383
74	3/19	@ NYI	1-3	L	25-27-20-2	72	5th/11th	22.55	Roloson	14,022
75 76	3/22	@ CBJ	2-3 0-2	OTL	25-27-20-3 25-28-20-3	73 73	5th/11th 5th/12th	32,55	Fernandez Roloson	*18,568 17,732
77	3/25	@ CHI	8-2	W	26-28-20-3	75	5th/11th	20p,37,12,24,9,25p,9,10	Fernandez	11,116
	3/28	ANA	2-1	W	27-28-20-3	77	5th/11th	25,10	Roloson	*18,568
78				1	27 20 20 2	77		20p.9.9	Fernandez	20,066
79	3/29	@ DET	3-5	W L	27-29-20-3		5th/11th			
	3/29 3/31 4/2	COL DAL	3-5 5-4 4-2	W	28-29-20-3 29-29-20-3	79 81	5th/11th 5th/10th	9,96p,9,32p,32 21,25,25p,10	Roloson Fernandez	*18,568 *18,568



# 2002-03 MINNESOTA WILD

# 2002-03 **GAME-BY-GAME**





10   LW   MARIAN GABORIK   81   17:24   30   35   65   12   46   5   1   8   0   280   10.7	#	POS	PLAYER			GP	TOI/G	G	Α	PTS	+/-	PIM	PP	SH	GW	GTG	SOG	SH%
The content of the	10	LW	MARIAN GABORIK			81	17:24	30	35	65	12	46	5	1	8	0	280	10.7
15   LW   ANDREW BRUNETTE   82   14:29   18   28   46   -10   30   9   0   2   3   97   18.5	11	LW	PASCAL DUPUIS			80	17:30	20	28	48	17	44	6	0	4	1	183	10.9
33 RW   SERGEI ZHOLTOK   78   16:36   16   26   42   1   18   3   0   2   2   153   10.5	7	С	CLIFF RONNING			80	17:25	17	31	48	-6	24	8	0	5	0	171	9.9
STATE   STAT	15	LW	ANDREW BRUNETTE			82	14:29	18	28	46	-10	30	9	0	2	3	97	18.5
24 LW ANTITLARKSONEN   82 15:55 15 16 31 4 26 1 2 4 2 106 14.2	33	RW	SERGEI ZHOLTOK			78	16:36	16	26	42	1	18	3	0	2	2	153	10.5
17	37	С	WES WALZ			80	15:56	13	19	32	11	63	0	0	4	0	115	11.3
34   C   JIM DOWD   78   13:03   8   17   25   -1   31   3   1   2   0   79   10.1     18   RW   RICHARD PARK   81   16:36   14   10   24   -3   16   2   2   3   1   149   9.4     96   C   PIERRE-MARC BOUCHARD*   50   13:16   7   13   20   1   18   5   0   1   0   53   13.2     20   D   ANDREI ZYUZIN   67   21:38   4   13   17   -8   36   2   0   0   0   113   3.5     5   D   BRAD BOMBARDIR   58   22:01   1   14   15   15   16   1   0   0   0   55   1.8     2   D   WILLIE MITCHELL   69   21:28   2   12   14   13   84   0   1   1   0   67   3.0     77   D   LUBOMIR SEKERAS   60   18:52   2   9   11   -12   30   1   0   1   0   50   4.0     28   LW   JEREMY STEVENSON   32   10:48   5   6   11   6   69   1   0   1   0   29   17.2     55   D   NICK SCHULTZ   75   18:28   3   7   10   11   23   0   0   1   0   70   4.3     16   RW   BILL MUCKALT   8   13:00   5   3   8   5   6   0   0   0   0   1   3   38.5     12   L   MATT JOHNSON   60   7:24   3   5   8   -8   201   0   0   1   0   24   12.5     14   C   DARBY HENDRICKSON   28   15:16   1   5   6   -3   8   0   0   0   0   34   2.9     23   D   JASON MARSHALL   45   11:24   1   5   6   4   69   0   0   0   0   0   0   0     19   LW   STEPHANE VEILLEUX*   38   12:08   3   2   5   -6   23   1   0   0   0   5   2.5     3   D   LADISLAV BENYSEK   14   11:26   0   0   0   0   0   0   0   0   0	24	LW	ANTTI LAAKSONEN			82	15:55	15	16	31	4	26	1	2	4	2	106	14.2
18 RW RICHARD PARK   81   16:36   14   10   24   -3   16   2   2   3   1   149   9.4	17	D	FILIP KUBA			78	23:56	8	21	29	0	29	4	2	1	0	129	6.2
96   C   PIERRE-MARC BOUCHARD*   50   13:16   7   13   20   1   18   5   0   1   0   53   13:2	34	С	JIM DOWD			78	13:03	8	17	25	-1	31	3	1	2	0	79	10.1
20	18	RW	RICHARD PARK			81	16:36	14	10	24	-3	16	2	2	3	1	149	9.4
5 D         BRAD BOMBARDIR         58         22:01         1         14         15         15         16         1         0         0         55         1.8           2 D         WILLIE MITCHELL         69         21:28         2         12         14         13         84         0         1         1         0         67         3.0           77         D         LUBOMIR SEKERAS         60         18:52         2         9         11         -12         30         1         0         1         0         50         4.0           28         LW         JEREMY STEVENSON         32         10:48         5         6         11         6         69         1         0         1         0         20         17.2           55         D         NICK SCHULTZ         75         18:28         3         7         10         11         23         0         0         1         0         70         4.3           16         RW         BILL MUCKALT         8         13:00         5         3         8         5         6         0         0         0         0         13         38.5	96	С	PIERRE-MARC BOUCHARD	*		50	13:16	7	13	20			5	0	1	0	53	13.2
2 D   WILLIE MITCHELL   69   21:28   2   12   14   13   84   0   1   1   0   67   3.0     77 D   LUBOMIR SEKERAS   60   18:52   2   9   11   -12   30   1   0   1   0   50   4.0     28   LW   JEREMY STEVENSON   32   10:48   5   6   11   6   69   1   0   1   0   29   17.2     55 D   NICK SCHULTZ   75   18:28   3   7   10   11   23   0   0   1   0   70   4.3     16   RW   BILL MUCKALT   8   13:00   5   3   8   5   6   0   0   0   0   1   3   38.5     12   L   MATT JOHNSON   60   7:24   3   5   8   -8   201   0   0   1   0   24   12.5     14   C   DARBY HENDRICKSON   28   15:16   1   5   6   -3   8   0   0   0   0   34   2.9     23   D   JASON MARSHALL   45   11:24   1   5   6   4   69   0   0   0   0   0   40   2.5     4   D   BRAD BROWN   57   9:14   0   1   1   -1   90   0   0   0   0   0   0     19   LW   STEPHANE VEILLEUX*   38   12:08   3   2   5   -6   23   1   0   0   0   5   2   5.8     3   D   LADISLAV BENYSEK   14   11:26   0   0   0   -3   8   0   0   0   0   5   20.0     27   RW   KYLE WANVIG*   7   9:14   1   0   1   0   13   0   0   0   0   5   20.0     25   C   RICKARD WALLIN*   4   7:44   1   0   1   1   0   0   0   0   0   0	20	D	ANDREI ZYUZIN			67	21:38	4	13	17	-8	36	2	0	0	0	113	3.5
The color of the		D	BRAD BOMBARDIR			58	22:01	1		15		16	1	0	0	0		
28   LW   JEREMY STEVENSON   32   10:48   5   6   11   6   69   1   0   1   0   29   17.2	2	D	WILLIE MITCHELL			69	21:28	2	12	14	13	84	0	1	1	0	67	3.0
The second color of the	77	D	LUBOMIR SEKERAS			60	18:52	2	9	11	-12	30	1	0	1	0	50	4.0
16 RW BILL MUCKALT	28	LW	JEREMY STEVENSON			32	10:48	5	6	11	6	69	1	0	1	0		17.2
12   L MATT JOHNSON   60   7:24   3   5   8   -8   201   0   0   1   0   24   12:5     14   C DARBY HENDRICKSON   28   15:16   1   5   6   -3   8   0   0   0   0   34   2.9     23   D JASON MARSHALL   45   11:24   1   5   6   4   69   0   0   0   0   0   40   2.5     4   D BRAD BROWN   57   9:14   0   1   1   -1   90   0   0   0   0   0   10   0.0     19   LW STEPHANE VEILLEUX*   38   12:08   3   2   5   -6   23   1   0   0   0   52   5.8     3   D LADISLAV BENYSEK   14   11:26   0   0   0   -3   8   0   0   0   0   7   0.0     27   RW KYLE WANVIG*   7   9:14   1   0   1   0   13   0   0   0   0   5   20.0     25   C RICKARD WALLIN*   4   7:44   1   0   1   1   0   0   0   1   0   1   1	55	D	NICK SCHULTZ			75	18:28	3	7	10	11	23	0	0	1	0	70	4.3
14		RW	BILL MUCKALT			8	13:00	5		8		6	0	0	0	0	13	38.5
23         D         JASON MARSHALL         45         11:24         1         5         6         4         69         0         0         0         40         2.5           4         D         BRAD BROWN         57         9:14         0         1         1         -1         90         0         0         0         10         0.0           19         LW         STEPHANE VEILLEUX*         38         12:08         3         2         5         -6         23         1         0         0         0         52         5.8           3         D         LADISLAV BENYSEK         14         11:26         0         0         0         -3         8         0         0         0         7         0.0           27         RW         KYLE WANVIG*         7         9:14         1         0         1         0         13         0         0         0         5         20.0           25         C         RICKARD WALLIN*         4         7:44         1         0         1         1         0         0         0         0         0         0         0         0         0         0	12	L	MATT JOHNSON			60	7:24	3	5	8	-8	201	0	0	1	0	24	12.5
4 D BRAD BROWN   57   9:14   0   1   1   -1   90   0   0   0   0   0   0   0   0	14	С	DARBY HENDRICKSON			28	15:16	1		6	-3	8	0	0	0	0	34	
19   LW   STEPHANE VEILLEUX*   38   12:08   3   2   5   -6   23   1   0   0   0   52   5.8     3   D   LADISLAV BENYSEK   14   11:26   0   0   0   -3   8   0   0   0   0   7   0.0     27   RW   KYLE WANVIG*   7   9:14   1   0   1   0   13   0   0   0   0   5   20.0     25   C   RICKARD WALLIN*   4   7:44   1   0   1   1   0   0   0   1   0   1   1	23	D	JASON MARSHALL			45	11:24	1	5	6	4		0	0	0	0	40	2.5
3 D LADISLAV BENYSEK   14   11:26   0   0   0   -3   8   0   0   0   0   7   0.0     27 RW KYLE WANVIG*   7   9:14   1   0   1   0   13   0   0   0   0   5   20.0     25 C RICKARD WALLIN*   4   7:44   1   0   1   1   0   0   0   1   0   1   1		D	BRAD BROWN				9:14						0	0				
27         RW         KYLE WANVIG*         7         9:14         1         0         1         0         13         0         0         0         0         5         20.0           25         C         RICKARD WALLIN*         4         7:44         1         0         1         1         0         0         0         0         1         0         1         10.0           9         LW         HNAT DOMENICHELLI         1         11:11         0 <td></td> <td>LW</td> <td>STEPHANE VEILLEUX*</td> <td></td> <td></td> <td>38</td> <td></td> <td>3</td> <td>2</td> <td>5</td> <td></td> <td></td> <td>1</td> <td>0</td> <td></td> <td>0</td> <td></td> <td></td>		LW	STEPHANE VEILLEUX*			38		3	2	5			1	0		0		
25 C RICKARD WALLIN*   4 7:44 1 0 1 1 0 0 0 0 1 0 1 100.0								0						0		0		
9         LW         HNAT DOMENICHELLI         1         11:11         0																0		
6 LW JEAN-GUY TRUDEL         1         5:37 0         0         0         0         2         0 <td>25</td> <td>С</td> <td>RICKARD WALLIN*</td> <td></td> <td></td> <td>4</td> <td>7:44</td> <td>1</td> <td>0</td> <td>1</td> <td>1</td> <td>0</td> <td>0</td> <td>0</td> <td>1</td> <td>0</td> <td>1</td> <td>100.0</td>	25	С	RICKARD WALLIN*			4	7:44	1	0	1	1	0	0	0	1	0	1	100.0
38 D CURTIS MURPHY         1         8:56 0         0		LW	HNAT DOMENICHELLI			1	11:11	0	0	0	0		0	0	0	0	1	0.0
# GOALTENDER GP W L T SA GA GAA SV SV% SO A PIM MIN 30 DWAYNE ROLOSON 50 23 16 8 1,334 98 2.00 1,236 .927 4 1 4 2,945 35 MANNY FERNANDEZ 34 19 13 2 972 74 2.24 898 .924 2 1 6 1,979		LW	JEAN-GUY TRUDEL			1		0	0	0		2	0	0	0		0	0.0
30 DWAYNE ROLOSON 50 23 16 8 1,334 98 2.00 1,236 .927 4 1 4 2,945 35 MANNY FERNANDEZ 34 19 13 2 972 74 2.24 898 .924 2 1 6 1,979	38	D	CURTIS MURPHY			1_	8:56	0	0	0	0	0	0	0	0	0	0	0.0
35 MANNY FERNANDEZ 34 19 13 2 972 74 2.24 898 .924 2 1 6 1,979	#	GOALT	ENDER	GP	W	L	T	SA	GA	GA	A	SV	SV%	S	0	A	PIM	MIN
	30	DWAY	IE ROLOSON	50	23	16	8	1,334	98	2.0	0 1,	236	.927		4	1	4	2,945
31 DIETER KOCHAN 1 0 1 0 28 5 5.00 23 .821 0 0 60	35	MANN	Y FERNANDEZ	34	19	13	2	972	74	2.2	4	898	.924		2	1	6	1,979
	31	DIETEI	R KOCHAN	1	0	1	0	28	5	5.0	0	23	.821		0	0	0	60

30 DWAYNE ROLOSON	50	23	16	8	1,334	98	2.00	1,236	.927	4	1	4	2,945
35 MANNY FERNANDEZ	34	19	13	2	972	74	2.24	898	.924	2	1	6	1,979
31 DIETER KOCHAN	1	0	1	0	28	5	5.00	23	.821	0	0	0	60
* Rookie													


GAME   DAT	11 BOS 12 @ST 15 FLA 17 DAL 18	5-1 L 2-2 4-1 3-1 3-5 4-3 11 3-2 1 6-1 11 3-2 2-1 2-4 5-2 2-1 1 4-2 A 0-1 1-0 2-3 1-1 1-0 2-2 SH 4-3	W L L L L L L L L L L L L L L L L L L L	T OTL	REGORD  1-0-0-0 1-0-1-0 2-0-1-0 3-0-1-0 3-1-1-0 4-1-1-0 5-1-1-0 6-1-1-0 6-1-2-0 7-1-2-0 8-2-2-0 9-2-2-0 10-3-2-0 10-5-2-0 10-5-2-0 10-5-3-0 11-5-3-0 11-5-4-0	PTS  2 3 5 7 7 7 9 11 13 14 16 18 18 20 20 22 22 22 23 25	DIVISION/ CONF. RANK 1st/2nd 2nd/5th 1st/2nd 1st/1st 2nd/5th 1st/1st 1st/2nd 1	WILD GOALS (BY #)  18p,37,15,33,34s  7p,15p  16,245,5p,16  10p,10,16  37,16,24  16,10p,247p  11,15p,15  15p,10,11,037,15p  19p,11,24  10p,33,77  33,33  10,7  10p,10,56p,37	WILD GOALTENDERS Fernandez Roloson Fernandez	*18,568 16,294 *18,064 *18,568 *19,344 *18,064 11,137 10,236 18,007 *18,568 *18,568 15,693 11,107 *14,070 *18,064 *18,064 *18,064 *18,064 *18,064 *18,064
2 10/10 2 10/10 3 10/10 4 10/10 5 10/10 6 10/20 7 10/26 8 10/20 9 10/20 11	12	L 2-2 4-1 3-1 3-1 3-5 4-3 11 3-2 1 6-1 11 3-2 2-1 2-4 5-2 1 1-4 4-2 A 0-1 1-0 2-3 1-1 1-0 2-2 2-1 2-1 2-3 1-1 1-0 2-2 2-1 2-1 2-3 1-1 1-0 2-2 1-2 1-2 1-2 1-2 1-2 1-2 1-2 1-2 1-2	W W W W W L L W W W W W W W W W W W W W	T	1-0-1-0 2-0-1-0 3-0-1-0 3-1-1-0 4-1-1-0 5-1-1-0 6-1-2-0 7-1-2-0 8-1-2-0 9-2-2-0 10-3-2-0 10-5-3-0 11-5-3-0	3 5 7 7 9 11 13 14 16 18 18 20 20 22 22 22 22 23	1st/2nd 2nd/5th 1st/2nd 1st/1st 2nd/5th 1st/1st 1st/2nd 1st/2n	18p,37,15,33,34s 7p,15p 16,248,5p,16 10p,10,16 37,16,24 16,10p,24,7p 11,15p,15 15p,10,11,10,37,15p 19p,11,24 10p,33,77 33,33 10,7 10p,10s,7,10,24 11 7p,10,96p,37	Roloson Fernandez Fernandez Roloson Roloson Roloson Fernandez	16,294 *18,064 *18,568 *19,344 *18,064 11,137 10,236 18,007 *18,568 *18,064 *18,568 15,669
3 10/10 3 10/10 5 10/10 6 10/27 7 10/20 8 10/27 10 10 10/2 8 10/27 10 10 10/2 11 10/27 11 10/27 11 10/27 11 10/27 11 10/27 11 11/2 11	15	4-11 3-1 3-1 3-5 4-3 11 3-2 1-1 12 3-3 3-2 2-1 1-2-4 5-2 1-1-4 4-2 A 0-1 2-3 1-1 1-0 2-2 SH 4-3 4-2 1-2 L 0-5 2-2 M 1-2 1-2 1-2 1-2 1-2 1-2 1-2 1-2 1-2 1-2	W W W W L L W W W	T	2-0-1-0 3-0-1-0 3-1-1-0 4-1-1-0 6-1-1-0 6-1-2-0 7-1-2-0 8-1-2-0 8-2-2-0 9-3-2-0 10-3-2-0 10-5-3-0 11-5-3-0 11-5-4-0	5 7 7 9 11 13 14 16 18 18 20 20 22 22 22 22	1st/2nd 1st/1st 2nd/5th 1st/1st 1st/1st 1st/1st 1st/1st 1st/1st 1st/1st 1st/1st 1st/1st 1st/1st 1st/1st 1st/1st 1st/2nd 1st/2nd 1st/2nd	16,24s,5p,16 10p,10,16 37,16,24 16,10p,24,7p 11,15p,15 15p,10,11,10,37,15p 10p,33,77 33,33 10,7 10p,10s,7,10,24 11 7p,10,96p,37	Fernandez Fernandez Roloson Roloson Fernandez Roloson	*18,064 *18,568 *19,344 *18,064 11,137 10,236 18,007 *18,568 *18,064 *18,568 15,669 11,107
4 10/10  4 10/10  5 10/10  6 100  7 10/7  8 10/7  9 10/7  9 10/7  11 10/7  12 11/1  13 11/1  14 11/1  15 11/1  14 11/1  15 11/1  17 11/1  21 11/2  22 11/2  23 11/2  24 11/2  25 11/7  26 12/2  27 12/2  28 12/2  28 12/2  29 12/1  30 12/1  33 12/1  33 12/1  33 12/1  34 12/1  35 12/7  36 12/2  37 12/2  38 12/2  39 12/2  30 12/1  40 11/2  41 11/4  42 1/6  43 1/6  44 1/1  45 1/1  47 1/1  48 1/2  49 1/2  50 1/2  55 1/2  55 1/2	17 DAL 19 DET 122 CGY 24 @ CH 25 CGY 26 @ AR 27 @ CC 29 COL 31 SJ 27 WAN 27 @ AR 27 @ AR 27 @ AR 28 DAM 29 COL 21 @ WSH 21 @ COL 27 @ VAN 25 WAN 26 COL 27 @ VAN 27 @ WAN 28 EDM 29 COL 27 @ DAM 29 COL 27 @ WAN 29 COL 27 @ DAM 20 COL 27 @ DAM 20 COL 27 @ DAM 20 COL 27 @ DAM 27 COL 27 @ DAM 27 COL 27 CO	3-1 3-5 4-3 1 3-2 1 6-1 1 3-3 3 3-2 2-1 1 2-4 5-2 1 1-4 4-2 A 0-1 1-0 2-3 1-1 2-0 4-2 4-2 4-2 4-2 4-2 4-2 4-2 4-2 4-2 4-2	W W W W L L W W W	T	3-0-1-0 3-1-1-0 4-1-1-0 5-1-1-0 6-1-1-0 6-1-2-0 8-1-2-0 8-1-2-0 9-2-2-0 9-3-2-0 10-3-2-0 10-5-3-0 11-5-3-0 11-5-4-0	7 7 9 11 13 14 16 18 18 20 20 22 22 22 22 23	1st/1st 2nd/5th 1st/1st 1st/1st 1st/1st 1st/1st 1st/1st 1st/1st 1st/1st 1st/1st 1st/1st 1st/2nd 1st/2nd 1st/2nd	10p.10.16 37.16.24 16.10p.24.7p 11.15p.15 15p.10.11.10.37.15p 19p.11.24 10p.33.77 33.33 10,7 10p.10s.7.10.24 11 7p.10.96p.37	Fernandez Roloson Roloson Roloson Fernandez Roloson	*18,568 *19,344 *18,064 11,137 10,236 18,007 *18,568 *18,064 *18,568 11,107
6 10/20 8 100/20 9 107. 10 100. 11 10/20 11 10/20 11 10/20 11 10/20 11 10/20 11 10/20 11 10/20 11 11/20 11 11/20 11 11/20 11 11/20 11 11/20 12 11/20 12 11/20 13 11/20 14 11/20 15 11/20 16 11/20 17 11/20 18 11/20 18 12/20 18 12/20	22 CGY 24 @ CH 26 @ AR 27 @ CC 29 COL 31 SJ //2 VAN //7 @ AR //7 @ AR //7 @ AR //1 @ H //7 @ AR //1 @ H //7 @ AR //7 @ A	H 4-3  1 3-2  1 6-1  L 3-3  3-2  2-1  2-4  5-2  1 1-4  4-2  A 0-1  2-3  1-1  1-0  2-2  SH 4-3  4-2  1-2  L 0-5  L 0-5  2-2  Y 1-1	W W W W L W L	T	4-1-1-0 5-1-1-0 6-1-1-0 6-1-2-0 7-1-2-0 8-1-2-0 9-2-2-0 9-3-2-0 10-3-2-0 10-5-2-0 10-5-3-0 11-5-3-0	9 11 13 14 16 18 18 20 20 22 22 22 22 22	2nd/5th 1st/1st 1st/1st 1st/1st 1st/1st 1st/1st 1st/1st 1st/1st 1st/1st 1st/1st 1st/2nd 1st/2nd 1st/2nd	37,16,24 16,10p,24,7p 11,15p,15 15p,10,11,10,37,15p 19p,11,24 10p,33,77 33,33 10,7 10p,10s,7,10,24 11 7p,10,96p,37	Roloson Fernandez Roloson Fernandez Roloson Fernandez Roloson Fernandez Roloson Fernandez Roloson FERNANDEZ/Roloson Roloson Fernandez Roloson Roloson Fernandez Roloson	*19,344 *18,064 11,137 10,236 18,007 *18,568 *18,064 *18,569 11,107
7 10/20 9 10/20 10 10/20 11 10/20 12 11/11 10/20 12 11/11 10/20 13 11/11 10/20 14 11/11 15 11/11 15 11/11 15 11/11 17 11/11 18 11/11 19 11/12 22 11/20 22 11/20 23 11/20 24 11/20 25 11/20 26 12/20 27 12/20 28 12/20 33 12/13 33 12/13 33 12/13 34 12/13 35 12/20 36 12/20 37 12/20 38 12/20 39 12/30 30 12/20 31 12/13 31 12/13 32 12/13 33 12/13 34 12/13 37 12/20 38 12/20 39 12/30 30 12/20 31 12/13 31 12/13 32 12/13 33 12/13 34 12/13 36 12/20 37 12/20 40 11/20 44 11/20 44 11/20 45 11/20 46 11/20 47 11/20 48 11/20 49 11/20 49 11/20 50 1	24 @ Cr 22 6 @ AF 27 @ CC 29 9 COL 31 7/ @ AF	3-2	W W W W L W L	T	5-1-1-0 6-1-1-0 6-1-2-0 7-1-2-0 8-1-2-0 9-2-2-0 9-3-2-0 10-3-2-0 10-5-2-0 10-5-3-0 11-5-3-0 11-5-4-0	11 13 14 16 18 18 20 20 22 22 22 22 22 23	1st/1st 1st/1st 1st/1st 1st/1st 1st/1st 1st/1st 1st/1st 1st/1st 1st/2nd 1st/2nd 1st/2nd 1st/2nd	11,15p,15 15p,10,11,10,37,15p 19p,11,24 10p,33,77 33,33 10,7 10p,10s,7,10,24 11 7p,10,96p,37	Roloson Fernandez Roloson Fernandez Roloson Fernandez Roloson Fernandez Roloson FERNANDEZ/Roloson Roloson Fernandez Roloson	11,137 10,236 18,007 *18,568 *18,064 *18,568 15,693
8 10/2 9 10/2 10 10/2 11 10/2 12 11/1 13 11/1 14 11/1 15 11/1 16 11/1 17 11/1 18 11/1 20 11/1 21 11/2 22 11/2 23 11/2 24 11/2 25 11/2 26 12/2 27 12/2 33 12/1 33 12/1 34 12/1 35 12/2 38 12/2 38 12/2 39 12/3 30 12/1 31 12/2 41 11/2 42 11/2 44 11/2 44 11/2 45 11/2 46 11/1 47 11/1 48 11/2 48 11/2 49 11/2 50 11/2	26 @ ARA 27 @ CC 29 COL 31 SJ 27 VAN 28 @ SJ 29 GOL 31 SJ 29 GOL 31 SJ 21 WAN 21 @ ARA 21 @ MS 21 @ MS 22 EDM 21 @ MS 22 WAN 22 @ DE 23 NSH 25 VAN 27 @ DF 26 CC 27 @ VA 28 CC 29 COL 30 @ EC 31 @ EC 31 @ EC 32 GC 33 @ EC 34 @ CC 35 @ CC 36 CC 37 @ VA 38 GC 38	1   6-1   3-3   3-2   2-1   2-4   5-2   4-4   3-5   3-1   1-4   4-2   3-5   3-1   1-1   1-0   3-5   3-1   1-1   1-0   3-5   4-2   1-2   4-3   3-1   1-1   1-2   3-5   4-2   1-2   4-3   3-1   1-1   1-2   3-1   1-2   1-2   4-3   3-1   1-2   1-2   1-2   1-2   1-2   1-2   1-2   1-2   1-1	W W W L W L U	T	6-1-1-0 6-1-2-0 7-1-2-0 8-1-2-0 8-2-2-0 9-3-2-0 10-3-2-0 10-4-2-0 10-5-2-0 11-5-3-0 11-5-4-0	13 14 16 18 18 20 20 22 22 22 22 23	1st/1st 1st/1st 1st/1st 1st/1st 1st/1st 1st/1st 1st/2nd 1st/2nd 1st/2nd 1st/2nd	15p,10,11,10,37,15p 19p,11,24 10p,33,77 33,33 10,7 10p,10s,7,10,24 11 7p,10,96p,37	Fernandez Roloson Fernandez Roloson Fernandez Roloson Fernandez Roloson FERNANDEZ/Roloson Roloson Fernandez Roloson	10,236 18,007 *18,568 *18,064 *18,568 15,693
9 107.09 10 10 10 10 10 10 10 10 10 10 10 10 10 1	27 @ CC 29 COL 31 SJ 72 VAN 44 @ LA 77 @ AF 79 @ SJ 10 @ AN 112 EDM 114 PIT 16 WSH 19 LA 21 @ WSH 22 VAN 23 NSH 25 VAN 21 @ CC 73 @ CC 77 @ DA 26 CC 77 @ VA 10 TB 112 @ DE 114 @ NS 115 CAR	NU 3-3 3-2 2-1 2-4 5-2 1 1-4 4-2 A 0-1 1-0 1-0 1-0 1-0 1-0 1-0 1-0 1-0 1-0	W W L L W	T	6-1-2-0 7-1-2-0 8-1-2-0 8-2-2-0 9-2-2-0 9-3-2-0 10-3-2-0 10-5-2-0 10-5-3-0 11-5-3-0 11-5-4-0	14 16 18 18 20 20 22 22 22 22 23	1st/1st 1st/1st 1st/1st 1st/1st 1st/1st 1st/1st 1st/2nd 1st/2nd 1st/2nd 1st/2nd	19p.11,24 10p.33,77 33,33 10,7 10p.10s.7,10,24 11 7p,10,96p.37	Roloson Fernandez Roloson Fernandez Roloson Fernandez Roloson FERNANDEZ/Roloson Roloson Fernandez Roloson	*18,568 *18,064 *18,568 15,693
11   10/3   11   10/3   11   10/3   11   11   11   11   11   11   11	31 SJ //2 VAN //4 @ LAA //7 @ AR //7 @	2-1 2-4 5-2 1 1-4 4-2 A 0-1 2-3 1-1 1-0 2-2 SH 4-3 4-2 1-2 1-2 1-2 1-2 1-2 1-2 1-2 1-2 1-2 1	W L W L L W W	T T	8-1-2-0 8-2-2-0 9-2-2-0 9-3-2-0 10-3-2-0 10-4-2-0 10-5-2-0 11-5-3-0 11-5-4-0	18 18 20 20 22 22 22 22 23	1st/1st 1st/1st 1st/1st 1st/2st 1st/2nd 1st/2nd 1st/2nd 1st/2nd	33,33 10,7 10p,10s,7,10,24 11 7p,10,96p,37	Roloson Fernandez Roloson FERNANDEZ/Roloson Roloson Fernandez Roloson	*18,568 15,693
12   11/1   13   11/1   15   11/1   15   11/1   15   11/1   15   11/1   16   11/1   17   17   18   11/1   17   17   18   11/1   17   17   17   18   11/1   17   17   17   17   17   17	/2 VAN /4 @ LA /4 /7 @ AF /7 /7 @ AF /7 /7 @ AF /7 /9 @ SJ /1 /1 /1 /1 /1 /1 /1 /1 /1 /1 /1 /1 /1	2-4 5-2 1 1-4 4-2 A 0-1 2-3 1-1 1-0 2-2 SH 4-3 4-2 1-2 L 0-5 M 1-2 Y 1-1	W L L W	T T	8-2-2-0 9-2-2-0 9-3-2-0 10-3-2-0 10-4-2-0 10-5-2-0 10-5-3-0 11-5-3-0 11-5-4-0	18 20 20 22 22 22 22 23	1st/1st 1st/1st 1st/1st 1st/2nd 1st/2nd 1st/2nd 1st/2nd	10,7 10p,10s,7,10,24 11 7p,10,96p,37	Fernandez Roloson FERNANDEZ/Roloson Roloson Fernandez Roloson	*18,568 15,693
13   11/1   14   11/1   15   11/1   16   11/1   17   11/1   17   11/1   17   11/1   17   11/1   18   11/1   19   11/1   17   11/1   17   11/1   17   11/1   17   11/1   17   11/1   17   17	/4 @ LA /7 @ AFA /7 @ AFA /7 @ AFA /9 @ SJ /10 @ AFA /10 @ SJ /11 @ MSH /12 EDM /14 PIT /16 WSH /19 LA /12 @ WS /19 COL /17 @ DA /10 TB /12 @ DE /17 @ VA /10 TB /11 @ MS	5-2 1 1-4 4-2 A 0-1 2-3 1-1 1-0 2-2 SH 4-3 4-2 1-2 L 0-5 2-2 M 1-2 Y 1-1	W L L	T T	9-2-2-0 9-3-2-0 10-3-2-0 10-4-2-0 10-5-2-0 10-5-3-0 11-5-3-0 11-5-4-0	20 20 22 22 22 22 23	1st/1st 1st/1st 1st/2nd 1st/2nd 1st/2nd 1st/2nd	10p,10s,7,10,24 11 7p,10,96p,37	Roloson FERNANDEZ/Roloson Roloson Fernandez Roloson	11 107
15	/9 @ SJ 10 @ AM 110 @ AM 121 EDM 121 EDM 132 LA 133 WSH 125 VAN 127 @ DF 129 COL 1/3 @ ED 1/5 @ CC 1/7 @ VA 10 TB 112 @ DE 114 @ MS 115 CAR	A 0-1 2-3 1-1 1-0 2-2 SH 4-3 4-2 1-2 L 0-5 2-2 M 1-2 Y 1-1	W	T	10-3-2-0 10-4-2-0 10-5-2-0 10-5-3-0 11-5-3-0 11-5-4-0	22 22 22 23	1st/2nd 1st/2nd 1st/2nd 1st/2nd	7p,10,96p,37 15,11p	Roloson Fernandez Roloson	11 107
16	10 @ AM 12 EDM 14 PIT 16 WSH 19 LA 21 @ WS 23 NSH 25 VAN 27 @ DA 27 @ DA 27 @ CO 77 @ VA 10 TB 11 @ DE 14 @ NS	A 0-1 2-3 1-1 1-0 2-2 2-2 3-3 4-2 1-2 L 0-5 2-2 M 1-2 Y 1-1	W	T	10-4-2-0 10-5-2-0 10-5-3-0 11-5-3-0 11-5-4-0	22 22 23	1st/2nd 1st/2nd 1st/2nd	15,11p	Fernandez Roloson	17,496 14,070 *18,064
17	12 EDM 14 PIT 16 WSH 19 LA 21 @ WS 23 NSH 25 VAN 27 @ DP 29 COL //3 @ ED //5 @ CC //7 @ VA 11 ED 12 @ DB 14 @ NS	2-3 1-1 1-0 2-2 SH 4-3 4-2 1-2 L 0-5 2-2 M 1-2 Y 1-1	W	T	10-5-2-0 10-5-3-0 11-5-3-0 11-5-4-0	22	1st/2nd 1st/2nd		Roloson	*18,064
19   11/1	16 WSH 19 LA 21 @ WS 23 NSH 25 VAN 27 @ DP 29 COL //3 @ EC //7 @ VA 10 TB 11 @ DE 14 @ NS 15 CAR	1-0 2-2 SH 4-3 4-2 1-2 L 0-5 2-2 M 1-2 IY 1-1	W	T	11-5-3-0 11-5-4-0		1st/2nd	18	Fornandaz	
20 11/1 21 11/2 22 11/7. 23 11/7. 24 11/7. 25 11/2 25 11/2 26 12/2 27 12/2 28 12/2 29 12/1 30 12/1 33 12/1 33 12/1 34 12/1 35 12/2 37 12/2 38 12/2 37 12/2 38 12/2 40 17/2 44 11/4 45 11/4 47 11/1 48 11/2 49 17/2 49	19 LA 21 @ W3 23 NSH 25 VAN 27 @ DA 29 COL /3 @ ED /5 @ CO /7 @ VA 10 TB 12 @ DE 14 @ NS 15 CAR	2-2 SH 4-3 4-2 1-2 L 0-5 2-2-2 M 1-2 EY 1-1	W	Ī	11-5-4-0	25			Fernandez	*18,568
21 11/2 22 11/2 23 11/2 24 11/2 25 11/2 26 12/2 27 12/2 28 12/2 29 12/1 30 12/1 33 12/1 33 12/1 33 12/1 34 12/1 35 12/2 36 12/2 37 12/2 40 11/2 41 14/4 42 1/6 43 1/6 44 1/1 47 1/1 48 11/2 49 1/2 49 1/2 50 1/2 50 1/2 50 1/2 50 1/2 50 1/2 50 1/2	21 @ WS 23 NSH 25 VAN 27 @ DA 29 COL /3 @ ED /5 @ CO /7 @ VA 10 TB 12 @ DE 14 @ NS 15 CAR	SH 4-3 4-2 1-2 L 0-5 2-2 M 1-2 EY 1-1			11-3-4-0	26	1st/2nd 1st/2nd	11 10,33	Roloson	*18,568 *18,064
22 11/2 23 11/2 24 11/2 25 11/2 26 12/2 27 12/2 29 12/1 30 12/1 31 12/7 32 12/2 33 12/7 34 12/1 35 12/2 36 12/2 37 12/2 38 12/2 40 17/2 41 14/4 42 11/4 44 1/1 47 11/1 48 1/2/2 49 1/2 49 1/2 49 1/2 49 1/2 50 1/2	23 NSH 25 VAN 27 @ DA 29 COL /3 @ ED /5 @ CO /7 @ VA 10 TB 12 @ DE 14 @ NS 15 CAR	4-2 1-2 L 0-5 2-2 M 1-2 EY 1-1			12-5-4-0	28	2nd/4th	24,19,15p,11	Roloson Roloson	12,838
24 11/2 25 11/2 26 12/7 27 12/2 28 12/2 29 12/1 30 12/1 31 12/7 32 12/1 33 12/7 34 12/7 35 12/2 37 12/2 39 12/2 31 12/7 34 12/7 34 12/7 34 12/7 34 12/7 34 12/7 34 12/7 34 12/7 37 12/2 38 12/2 39 12/2 40 11/2 41 11/4 42 11/6 44 11/1 45 11/1 47 11/1 48 11/2 49 11/2 49 11/2 49 11/2 50 11/2 50 11/2 51 11/2	27 @ DA 29 COL /3 @ ED /5 @ CO /7 @ VA 10 TB 12 @ DE 14 @ NS 15 CAR	L 0-5 2-2 M 1-2 Y 1-1	L		13-5-4-0	30	2nd/3rd	15,10,10p,10	Fernandez	*18,568
25 11/2 26 12/2 27 12/2 28 12/2 29 12/1 30 12/1 33 12/1 33 12/1 33 12/1 35 12/2 38 12/2 37 12/2 38 12/2 37 12/2 38 12/2 37 12/2 38 12/2 37 12/2 49 12/2 14/4 14/4 14/1 44/4 14/1 44/4 14/4 44/4 14/4 44/4 14/4 44/4 14/4 44/4 14/4 44/4 14/4 48/4 12/2 49/4 48/4 12/2 49/4 12/2 49/4 12/5 50 1/2 55 11/2 55 11/2	29 COL /3 @ ED /5 @ CO /7 @ VA 10 TB 12 @ DE 14 @ NS 15 CAR	2-2 M 1-2 Y 1-1			13-6-4-0 13-7-4-0	30	2nd/3rd	15	Fernandez	*18,064
26 12/ 27 12/ 28 12/ 29 12/1 30 12/1 31 12/1 32 12/1 33 12/1 34 12/1 36 12/2 37 12/2 38 12/2 39 12/3 39 12/3 40 1/2 41 1/4 42 1/6 44 1/1 47 1/1 48 1/2 49 1/2 49 1/2 50 1/2 51 1/2	/3 @ ED /5 @ CG /7 @ VA 10 TB 12 @ DE 14 @ NS 15 CAR	M 1-2 Y 1-1		T	13-7-4-0	31	2nd/4th 2nd/4th	18p,24	Fernandez Roloson	18,532 *18,568
28 12/2 29 12/1 30 12/1 31 12/1 32 12/1 33 12/1 33 12/1 35 12/2 36 12/2 37 12/2 40 11/2 41 14/4 42 17/6 43 18/6 44 17/1 47 11/1 48 11/2 49 11/2 50 11/2 50 11/2 51 11/2	/7 @ VA 10 TB 12 @ DE 14 @ NS 15 CAR			. OTL	13-7-5-1	32	1st/3rd	11	Fernandez	15,527
29 12/1 30 12/1 31 12/1 32 12/1 32 12/1 33 12/1 34 12/1 35 12/2 37 12/2 39 12/2 39 12/2 39 12/2 40 17/2 41 1/1 44 1/1 45 1/1 47 1/1 48 1/2 49 1/2 49 1/2 50 1/2 51 1/2	10 TB 12 @ DE 14 @ NS 15 CAR		111	T	13-7-6-1	33	1st/2nd	15	Roloson	14,118
30 12/1 31 12/2 32 12/1 33 12/2 33 12/1 33 12/1 34 12/2 35 12/2 36 12/2 37 12/2 38 12/2 38 12/2 39 12/2 39 12/2 40 1/2 41 1/4 42 1/6 43 1/8 44 1/1 47 1/1 47 1/1 48 1/2 49 1/2 50 1/2 51 1/2	12 @ DE 14 @ NS 15 CAR	N 4-Z 5-3	W		14-7-6-1 15-7-6-1	35 37	2nd/4th 2nd/4th	17p,10,10,10 96p,18,37,10,2s	Roloson Fernandez	18,422 *18,064
32 12/13 33 12/13 34 12/17 35 12/2 36 12/2 38 12/2 38 12/2 38 12/2 40 17/2 41 1/4 42 1/4 44 1/1 46 1/1 47 1/1 48 1/2 49 1/2 50 1/2 50 1/2 51 1/2	15 CAR	T 3-2	W		16-7-6-1	39	1st/2nd	37,18,25	Roloson	20,058
33 12/1 34 12/1 35 12/2 36 12/2 38 12/2 39 12/3 39 12/3 40 11/2 41 1/4 42 1/6 44 1/1 45 1/1 46 1/1 47 1/1 48 1/2 49 1/2 50 1/2 51 1/2			L		16-8-6-1	39	2nd/4th	15p	Fernandez	14,224
34 12/1 35 12/2 36 12/2 37 12/2 38 12/2 40 1/2 41 1/4 42 1/6 43 1/8 44 1/1 46 1/1 47 1/1 48 1/2 49 1/2 50 1/2 51 1/2	17 EDM	2-1 4-3	W		17-8-6-1 18-8-6-1	41	2nd/4th 2nd/3rd	7,17p 27,10,18,18	Roloson Fernandez	*18,568 *18,568
36 12/2 37 12/2 38 12/2 39 12/3 40 1/2 41 1/4 42 1/6 43 1/8 44 1/1 45 1/1 46 1/1 47 1/1 48 1/2 49 1/2 50 1/2 51 1/2	19 NYI	2-4	" L		18-9-6-1	43	2nd/4th	33,7	Roloson	*18,568
37 12/2 38 12/2 39 12/3 40 1/2 41 1/4 42 1/6 43 1/8 44 1/1 45 1/1 46 1/1 47 1/1 48 1/2 49 1/2 51 1/2			L		18-10-6-1	43	2nd/4th	10,34p	Fernandez	18,007
38 12/2 39 12/3 40 1/2 41 1/4 42 1/6 43 1/8 44 1/1 45 1/1 47 1/1 48 1/2 49 1/2 51 1/2		2-3 II 2-2	L	Т	18-11-6-1 18-11-7-1	43	2nd/5th 2nd/4th	18s,10 37,19	Roloson Roloson	*18,568 18,863
39 12/3 40 1/2 41 1/4 42 1/6 43 1/8 44 1/1 45 1/1 47 1/1 48 1/2 49 1/2 50 1/2 51 1/2			W		19-11-7-1	46	2nd/4th	10,17p,34,24	Fernandez	12,006
41 1/4 42 1/6 43 1/8 44 1/1 45 1/1 46 1/1 47 1/1 48 1/2 49 1/2 50 1/2 51 1/2	31 ANA	4-1	W		20-11-7-1	48	2nd/4th	28,55,12,24	Roloson	*18,568
42 1/6 43 1/8 44 1/1 45 1/1 46 1/1 47 1/1 48 1/2 49 1/2 50 1/2 51 1/2			W		21-11-7-1 21-12-7-1	50 50	2nd/5th 2nd/5th	20,34 20p,15	Fernandez Roloson	16,839 15,974
43 1/8 44 1/1 45 1/1 46 1/1 47 1/1 48 1/2 49 1/2 50 1/2 51 1/2		2-3			21-12-7-1	50	2nd/5th	33p,11	Fernandez/ROLOSON	*18,568
45 1/1 46 1/1 47 1/1 48 1/2 49 1/2 50 1/2 51 1/2	8 CBJ	1-2	L		21-14-7-1	50	2nd/6th	96	Roloson	*18,568
46 1/1 47 1/1 48 1/2 49 1/2 50 1/2 51 1/2		2-1	W		22-14-7-1	52	2nd/5th	20p,7p	Roloson	*18,568
47 1/1 48 1/2 49 1/2 50 1/2 51 1/2		0-1 5-2	W		22-15-7-1 23-15-7-1	52 54	2nd/5th 2nd/5th	18,11p,28,11,10	Roloson Roloson	*18,568 *18,568
49 1/2 50 1/2 51 1/2	la Ana	0-1			23-16-7-1	54	2nd/5th		Roloson	*18,568
50 1/2 51 1/2			W		24-16-7-1	56	2nd/5th	55,24	Roloson	13,331
51 1/2		2-1 1-4	W		25-16-7-1 25-17-7-1	<u>58</u> 58	2nd/5th 2nd/5th	96p,10 10	Roloson Roloson	16,480 17,496
52 1/2				T	25-17-8-1	59	2nd/5th	55,33	Roloson	18,422
			L		25-18-8-1	59	2nd/5th	34	Kochan	16,469
53 2/5 54 2/7		2-1 4-3	W		26-18-8-1 27-18-8-1	61	3rd/6th 3rd/6th	17p,37 18,11,7p,24s	Roloson Roloson	*18,568 *18,568
55 2/9		2-3			27-19-8-1	63	2nd/5th	96p,11	Roloson	16,744
56 2/1	10 @ PH	I 1-0	W		28-19-8-1	65	3rd/6th	11	Fernandez	19,143
57 2/1 58 2/1		2-0 2-3	W		29-19-8-1 29-20-8-1	67	3rd/6th 3rd/6th	7p,37 18s,7	Roloson Fernandez	*18,568 *18,568
59 2/1			Ĺ		29-21-8-1	67	3rd/7th	34,11	Fernandez	18,007
60 2/1	19 NYR	2-4	Ĺ		29-22-8-1	67	3rd/7th	15р,33р	Roloson	*18,568
61 2/2		3-1 7 3.0	W		30-22-8-1	69	3rd/6th	37,37,17s	Fernandez	*18,568
62 2/2 63 2/2			W		31-22-8-1 32-22-8-1	71 73	3rd/7th 3rd/6th	18,77p,10 18,37,33p,10,7,7	Roloson Fernandez	17,371 21,273
64 3/1	1 @ ST	L 0-2	L		32-23-8-1	73	3rd/6th		Roloson	19,645
65 3/4		3-2	W	T	33-23-8-1	75	3rd/6th	15,20,2	Fernandez	*18,568
66 3/6					33-23-9-1 33-24-9-1	76 76	3rd/6th 3rd/6th	33,11p	Fernandez Roloson	13,540 13,224
68 3/9			W		34-24-9-1	78	3rd/7th	34p,33,33,17,11,28	Roloson/FERNANDEZ	15,484
69 3/1	2 DAL	4-2	W		35-24-9-1	80	3rd/6th	14,17s,15p,24	Fernandez	*18,568
70 3/1		3-1 U 0-5	W		36-24-9-1 36-25-9-1	82 82	3rd/6th 3rd/6th	96,34p,7	Roloson FERNANDEZ/Roloson	*18,568 18,136
72 3/1				T	36-25-10-1	83	3rd/7th	12,10,15p	Roloson	18,196
73 3/1	l9 @ FL	A 3-1	W		37-25-10-1	85	3rd/6th	24,33,11p	Roloson	15,344
74 3/2			W		38-25-10-1 39-25-10-1	87	3rd/7th	28,11p,37	Fernandez	18,532 *18,568
75 3/2 76 3/2		T 0-4	VV		39-25-10-1	89 89	3rd/7th 3rd/7th	12,33,24,28p	Roloson Roloson	20,058
77 3/2		0-1	Ī		39-27-10-1	89	3rd/6th		Fernandez	*18,568
78 3/2 79 3/3	26 STL	4-3 3-0	W		40-27-10-1 41-27-10-1	91	3rd/7th 3rd/6th	33,23,7,18 7n 96n 24n	Roloson Fernandez	*18,568 *18,568
80 4/2	26 STL 28 CHI		- vr		41-27-10-1	93	3rd/7th	7p,96p,24p	Roloson	*18,568
81 4/3	26 STL 28 CHI 31 CGY	R 1-2	L		41-29-10-1	93	3rd/7th	11p	Fernandez	*18,568
82 4/6	26 STL 28 CHI 31 CGY 2 @ CE 3 @ TO	4-3	W		42-29-10-1	95	3rd/6th	17,15,7p,10	Roloson	*18,568



# 2001-02 MINNESOTA WILD

# **2001-02 GAME-BY-GAME**





#	POS	PLAYER			GP	TOI/G	G	Α	PTS	+/-	PIM	PP	SH	GW	GTG	SOG	SH%
15	LW	ANDREW BRUNETTE			81	16:02	21	48	69	-4	18	10	0	2	1	106	19.8
10	LW	MARIAN GABORIK			78	16:47	30	37	67	0	34	10	0	4	1	221	13.6
34	С	JIM DOWD			82	15:34	13	30	43	-14	54	5	0	1	0	111	11.7
33	RW	SERGEI ZHOLTOK			73	16:04	19	20	39	-10	28	1	0	2	1	146	13.0
24	LW	ANTTI LAAKSONEN			82	16:20	16	17	33	-5	22	0	0	1	0	104	15.4
37	С	WES WALZ			64	16:42	10	20	30	0	43	0	2	5	0	97	10.3
11	LW	PASCAL DUPUIS*			76	15:08	15	12	27	-10	16	3	2	0	0	154	9.7
18	С	RICHARD PARK			63	16:28	10	15	25	-1	10	2	1	2	0	115	8.7
14	С	DARBY HENDRICKSON			68	16:43	9	15	24	-22	50	2	2	1	0	79	11.4
17	D	FILIP KUBA			62	25:30	5	19	24	-6	32	3	0	1	0	101	5.0
77	D	LUBOMIR SEKERAS			69	22:37	4	20	24	-7	38	4	0	1	0	82	4.9
22	RW	STACY ROEST			58	15:50	10	11	21	-3	8	1	4	2	1	98	10.2
44	С	AARON GAVEY			71	11:55	6	11	17	-21	38	1	0	0	0	75	8.0
2	D	WILLIE MITCHELL			68	21:25	3	10	13	-16	68	0	0	1	0	67	4.5
23	D	JASON MARSHALL			80	16:18	5	6	11	-8	148	1	0	0	0	73	6.8
55	D	NICK SCHULTZ*			52	16:08	4	6	10	0	14	1	0	1	0	47	8.5
3	D	LADISLAV BENYSEK			74	19:09	1	7	8	-12	28	0	0	0	0	44	2.3
9	LW	HNAT DOMENICHELLI			27	12:40	1	5	6	-5	10	0	0	0	0	57	1.8
25	D	ANDY SUTTON			19	10:57	2	4	6	-4	35	1	0	0	0	21	9.5
18	С	SEBASTIEN BORDELEAU			14	13:35	1	4	5	-1	8	0	0	0	0	25	4.0
26	RW	TONY VIRTA			8	13:23	2	3	5	0	0	0	0	0	0	15	13.3
12	LW	MATT JOHNSON			60	7:23	4	0	4	-13	183	0	0	1	0	23	0.0
4	D	BRAD BROWN			51	15:54	0	4	4	-11	123	0	0	0	0	23	17.4
5	D	BRAD BOMBARDIR			28	20:33	1	2	3	-6	14	1	0	0	0	24	4.2
31	С	ROMAN SIMICEK			6	13:16	2	0	2	1	8	0	0	0	0	28	0.0
23	RW	SERGEI KRIVOKRASOV			9	12:13	1	1	2	-1	17	0	0	1	0	13	7.7
36	LW	SYLVAIN BLOUIN			43	9:51	0	2	2	-11	130	0	0	0	0	4	50.0
6	D	MIKE MATTEUCCI			3	10:06	0	0	0	1	2	0	0	0	0	0	0.0
39	D	TRAVIS ROCHE*			4	12:30	0	0	0	-1	2	0	0	0	0	0	0.0
19	D	DAVID CULLEN*			17	14:02	0	0	0	-8	6	0	0	0	0	1	0.0
#	GOALT	ENDER	GP	w	L	Т	SA	GA	G/	Α	SV	SV%	S	0	Α	PIM	MIN
30	DWAYN	IE ROLOSON	45	14	20	7	1,132	112	2.6		,020	.901		5	0	8	2,506
		Y FERNANDEZ	44	12	24	5	1,157	125	.89		,032	.892		1	0	4	2,463
31	DEREK	GUSTAFSON	1	0	0	0	7	0	0.0	0	7	1.000		0	0	0	26

30 DWAYNE ROLOSON	45	14	20	/	1,132	112	2.68	1,020	.901	5	0	8	2,506
35 MANNY FERNANDEZ	44	12	24	5	1,157	125	.892	1,032	.892	1	0	4	2,463
31 DEREK GUSTAFSON	1	0	0	0	7	0	0.00	7	1.000	0	0	0	26
* Rookie													

KUU	ikie


						250022		DIVISION/	WILD GOALS	WILD	
GAME	DATE	OPPONENT	RESULT	W L	T OTL	RECORD	PTS	CONF. RANK	(BY #)	GOALTENDERS	ATT.
1	10/6	@ SJ	0-0		T	0-0-1-0	1	4th/t-11th	45.00.74.0	Roloson	16,774
3	10/7 10/10	@ LA BOS	4-3 2-1	W		1-0-1-0 2-0-1-0	<u>3</u> 5	2nd/3rd 2nd/2nd	15, 22, 71, 2 22, 22	Fernandez Fernandez	16,354 *18,568
4	10/10	CHI	6-4	W		3-0-1-0	7	t-1st/t-1st	42, 34, 22, 17, 15, 42	Roloson	*18,568
5	10/14	EDM	3-3		T	3-0-2-0	8	3rd/t-3rd	77, 22, 10	Fernandez	*18,064
6	10/16	SJ	3-3		T	3-0-3-0	10	t-1st/t-2nd	10, 34, 24	Roloson	*18,064
- 8	10/19 10/24	CAR	3-2 3-7		0TL	3-0-3-1 3-1-3-1	10	3rd/4th t-3rd/t-5th	33, 44 34, 15, 10	Fernandez FERNANDEZ/Roloson	*18,568 *18,064
9	10/27	@ CGY	2-4	Ĺ		3-2-3-1	10	4th/10th	10, 12	Roloson	14,088
10	10/30	@ NSH	4-2	W		4-2-3-1	12	4th/t-7th	14, 15, 25, 14	Roloson	12,522
11	10/31	NSH	4-6 4-2	W		4-3-3-1 5-3-3-1	12	4th/10th t-3rd/t-8th	31, 37, 34, 10 15, 24, 34, 31	Fernandez Roloson	*18,064 *19,014
13	11/4	EDM	0-2	L		5-4-3-1	14	t-3rd/9th	10, 24, 04, 01	Roloson	*18,064
14	11/6	@ NYR	1-3	L		5-5-3-1	14	4th/10th	11	Fernandez	17,454
15 16	11/8	@ BOS VAN	5-3 0-5	W		6-5-3-1 6-6-3-1	16 16	3rd/t-7th 3rd/9th	34, 17, 15, 33, 15	Roloson FERNANDEZ/Roloson	12,235 *18,568
17	11/11	ATL	4-2	W		7-6-3-1	18	3rd/t-7th	10, 10, 10, 11	Roloson	*18,064
18	11/14	@ COL	0-1	L		7-7-3-1	18	3rd/t-7th		Roloson	18,007
19	11/16	@ DET	3-8	L		7-8-3-1	18	5th/11th	18, 44, 15	ROLOSON/Fernandez	20,058
20	11/18 11/20	@ ARI	2-2 1-2		OTL	7-8-4-1 7-8-4-2	19 20	5th/11th t-4th/t-10th	33, 10 10	Roloson Roloson	*18,064 10,480
22	11/21	@ SJ	2-0	W	UIL	8-8-4-2	22	t-3rd/t-7th	14, 34	Fernandez	17,496
23	11/23	ARI	5-2	W		9-8-4-2	24	3rd/t-6th	34, 11, 37, 10, 10	Roloson	*18,568
24	11/25	DAL	3-4	L L		9-9-4-2	24	t-4th/t-7th	34, 77, 11	Roloson	*19,042
25 26	11/27	VAN FLA	2-1 6-0	W		10-9-4-2 11-9-4-2	26 28	3rd/t-6th 3rd/t-6th	33, 11 55, 11, 33, 24, 10, 44	Fernandez Roloson	*18,064 *18,064
27	12/2	STL	4-4		T	11-9-5-2	29	3rd/8th	3, 14, 11, 15	Roloson	*18,568
28	12/5	@ CHI	2-4	L		11-10-5-2	29	4th/10th	77, 2	Fernandez	11,085
29	12/8	@ PHI	1-5	<u>L</u> _		11-11-5-2	29	4th/10th	37	ROLOSON/Fernandez	19,548
30 31	12/10 12/14	@ MTL @ PIT	0-4 5-2	W		11-12-5-2 12-12-5-2	29 31	4th/10th 4th/10th	33, 33, 10, 11, 37	Fernandez Fernandez	17,727 13,378
32	12/16	COL	2-3		OTL	12-12-5-3	32	t-4th/t-9th	34, 14	Roloson	*18,568
33	12/18	ANA	1-5	L		12-13-5-3	32	t-4th/t-11th	15	Fernandez	*18,568
34 35	12/22	@ VAN @ COL	2-1 3-6	W		13-13-5-3 13-14-5-3	34	4th/11th 4th/11th	33, 37 34, 15, 44	Fernandez	16,337
36	12/26	DET	3-3		T	13-14-5-3	35	4th/11th	23, 18, 2	Roloson Fernandez	18,007 *18,568
37	12/28	@ EDM	2-3	L		13-15-6-3	35	4th/11th	44, 15	Roloson	16,839
38	12/29	@ CGY	3-4	L		13-16-6-3	35	5th/12th	23, 11, 12	Fernandez	16,730
39 40	12/31	@ DET TB	2-4 2-0	W		13-17-6-3 14-17-6-3	35 37	5th/12th 4th/11th	14, 10 10, 14	Fernandez Roloson	20,058 *18,568
41	1/4	NSH	2-1	W		15-17-6-3	39	4th/t-10th	15, 77	Fernandez	*18,568
42	1/6	BUF	1-4	L		15-18-6-3	39	5th/12th	24	Roloson	*18,568
43	1/8	MTL	4-2	W	-	16-18-6-3	41	4th/11th	24, 37, 37, 33	Fernandez	*18,568
44	1/10	@ NSH ANA	2-2 2-2		T T	16-18-7-3 16-18-8-3	42	4th/11th 4th/11th	33, 33 17, 24	Roloson Fernandez	12,734 *18,568
46	1/13	DAL	1-3	L		16-19-8-3	43	t-4th/t-11th	24	Fernandez	*18,568
47	1/15	@ CAR	0-2	L		16-20-8-3	43	5th/12th		Roloson	10,712
48	1/18	@ CBJ @ OTT	3-1 1-4	W		17-20-8-3 17-21-8-3	45 45	t-4th/t-11th 5th/12th	17, 17, 10 37	Fernandez Fernandez	18,136 17,398
50	1/23	@ ANA	2-3		OTL	17-21-8-4	46	5th/12th	18, 10	Roloson	9,511
51	1/24	@ LA	1-4	L		17-22-8-4	46	5th/13th	55	Fernandez	15,917
52	1/26	NJ	2-2		T	17-22-9-4	47	5th/t-12th	14, 22	Roloson	*18,568
53 54	1/28	LA CGY	2-3 0-2		OTL.	17-22-9-5 17-23-9-5	48	5th/12th 5th/13th	33, 15	Fernandez Roloson	*18,568 *18,568
55	2/5	@ TOR	1-3	Ĺ		17-24-9-5	48	5th/13th	11	Fernandez	19,217
56	2/6	@ WSH	1-2	L		17-25-9-5	48	5th/14th	18	Roloson	16,224
57 58	2/8	NYI	0-6 4-3	W		17-26-9-5 18-26-9-5	48 50	5th/14th 5th/13th	11, 18, 33, 33	FERNANDEZ/Roloson Roloson	*18,568
59	2/12	@ CBJ	3-3	**	T	18-26-10-5	51	5th/13th	33, 23, 33	Fernandez	18,136
60	2/13	DET	0-2	L		18-27-10-5	51	5th/t-13th		Roloson	*18,568
61	2/27	@ ANA	5-3	W		19-27-10-5	53	5th/13th	23, 55, 5, 12, 24	Roloson	10,022
62	3/2	@ VAN NYR	3-6 2-3	L	OTL	19-28-10-5 19-28-10-6	53 54	5th/13th 5th/13th	12, 22, 34 10, 24	FERNANDEZ/Roloson Roloson	18,422 *18,568
64	3/7	@ STL	3-0	W	OIL	20-28-10-6	56	5th/13th	24, 10, 10	Roloson	18,792
65	3/8	@ DAL	5-3	W		21-28-10-6	58	5th/13th	10, 14, 15, 22, 11	Fernandez	18,532
66	3/10	CBJ	5-0	W	OTI	22-28-10-6	60	5th/13th	10, 10, 11, 10, 33	Roloson	*18,568
67 68	3/12 3/17	OTT ARI	3-4 2-2		OTL T	22-28-10-7 22-28-11-7	61 62	5th/t-12th 5th/12th	18, 15, 11 10, 10	Fernandez Fernandez	*18,064 *18,568
69	3/18	CGY	4-2	W		23-28-11-7	64	5th/12th	22, 18, 18, 24	Roloson	*18,064
70	3/20	CBJ	1-3	I		23-29-11-7	64	5th/12th	15	Fernandez	*18,064
71 72	3/23	@ NYI @ STL	1-2 2-1	W		23-30-11-7 24-30-11-7	66	5th/12th 5th/12th	15 24, 37	Fernandez Fernandez	16,234 16,469
73	3/27	@ ATL	4-2	W		25-30-11-7	68	5th/12th	10, 22, 15, 24	Roloson	13,039
74	3/29	CHI	1-3	L		25-31-11-7	68	5th/12th	10	Fernandez	*19,004
75	3/31	@ CHI	1-2	L	OT:	25-32-11-7	68	5th/12th	23	Fernandez	14,835
76 77	4/2	@ EDM @ CGY	1-2 3-4		OTL	25-32-11-8 25-33-11-8	69 69	5th/12th 5th/12th	18 26, 33, 9	Fernandez Fernandez	16,839 13,831
78	4/4	@ VAN	3-4 4-5	L	OTL	25-33-11-8	70	5th/12th	55, 26, 44, 24	Roloson	18,160
79	4/8	SJ	3-1	W		26-33-11-9	72	5th/12th	11, 18, 33	Fernandez	*18,568
80	4/10	@ DAL	4-4	-	0TL	26-33-12-9	73	5th/12th	10, 24, 34, 15	Fernandez/ROLOSON	18,532
81 82	4/12 4/14	@ ARI EDM	1-7 2-4	L_		26-34-12-9 26-35-12-9	73 73	5th/12th 5th/12th	11 15, 24	ROLOSON/Gustafson Roloson	16,210 *18,568
- 04	7/17	LUIII	4-4			20 00-12-J	, ,	JUN 14UI		CAPS indicates decision, * ind	



# 2000-01 MINNESOTA WILD

# 2000-01 GAME-BY-GAME





#	POS	PLAYER			GP	TOI/G	G	Α	PTS	+/-	PIM	PP	SH	GW	GTG	SOG	SH%
18	С	SCOTT PELLERIN			58	18:40	11	28	39	6	45	2	2	2	0	117	9.4
10	LW	MARIAN GABORIK*			71	15:26	18	18	36	-6	32	6	0	3	0	179	10.1
77	D	LUBOMIR SEKERAS			80	21:13	11	23	34	-8	52	4	0	2	0	102	10.8
37	С	WES WALZ			82	16:45	18	12	30	-8	37	0	7	3	0	152	11.8
17	D	FILIP KUBA*			75	24:16	9	21	30	-6	28	4	0	4	1	141	6.4
14	С	DARBY HENDRICKSON			72	15:50	18	11	29	1	36	3	1	1	1	114	15.8
34	С	JIM DOWD			68	17:50	7	22	29	-6	80	0	0	0	1	92	7.6
24	LW	ANTTI LAAKSONEN			82	16:27	12	16	28	-7	24	0	2	1	0	129	9.3
22	С	STACY ROEST			76	14:01	7	20	27	3	20	1	0	1	0	125	5.6
44	С	AARON GAVEY			75	14:00	10	14	24	-8	52	1	0	2	0	100	10.0
25	RW	SERGEI KRIVOKRASOV			54	13:05	7	15	22	-1	20	2	0	1	0	107	6.5
21	D	SEAN O'DONNELL			63	23:00	4	12	16	-2	128	1	0	1	0	58	6.9
5	D	BRAD BOMBARDIR			70	20:50	0	15	15	-6	42	0	0	0	0	81	0.0
21	LW	CAM STEWART			54	13:12	4	9	13	-3	18	0	1	0	1	61	6.6
20	RW	MAXIM SUSHINSKY			30	14:01	7	4	11	-7	29	3	0	0	0	62	11.3
19	RW	JEFF NIELSEN			59	13:33	3	8	11	-16	4	1	0	1	0	82	3.7
2	D	WILLIE MITCHELL*			17	20:49	1	7	8	4	11	0	0	0	0	16	6.3
42	D	ANDY SUTTON			69	12:55	3	4	7	-11	131	2	0	0	0	64	4.7
3	D	LADISLAV BENYSEK*			71	18:25	2	5	7	-11	38	1	0	0	0	48	4.2
45	LW	PETER BARTOS			13	13:55	4	2	6	2	6	1	0	1	0	18	22.2
16	С	ROMAN SIMICEK			28	12:44	2	4	6	-4	21	0	0	0	0	14	14.3
36	LW	SYLVAIN BLOUIN			41	9:54	3	2	5	-5	117	0	0	0	0	37	8.1
7	D	CURTIS LESCHYSHYN			54	19:31	2	3	5	-2	19	1	0	1	0	43	4.7
23	LW	PAVEL PATERA			20	14:27	1	3	4	-8	4	0	0	0	0	14	7.1
12	LW	MATT JOHNSON			50	7:43	1	1	2	-6	137	0	0	0	0	21	4.8
23	LW	STEVE MCKENNA			20	7:59	1	1	2	0	19	0	0	0	0	12	8.3
11	LW	KAI NURMINEN			2	15:34	1	0	1	-1	2	0	0	0	0	1	100.0
11	LW	PASCAL DUPUIS*			4	15:36	1	0	1	0	4	1	0	0	0	8	12.5
15	D	J.J. DAIGNEAULT			1	11:38	0	0	0	-1	2	0	0	0	0	0	0.0
6	D	TRAVIS ROCHE*			1	15:22	0	0	0	0	0	0	0	0	0	0	0.0
40	D	CHRIS ARMSTRONG*			3	18:06	0	0	0	-3	0	0	0	0	0	4	0.0
26	RW	CHRISTIAN MATTE*			3	13:21	0	0	0	0	2	0	0	0	0	8	0.0
28	D	MIKE MATTEUCCI			3	11:29	0	0	0	-2	2	0	0	0	0	3	0.0
32	С	BRIAN BONIN			7	9:46	0	0	0	-3	0	0	0	0	0	7	0.0
#	GNALT	ENDER G	P	w		т	Δ2	GΔ	GΔ	Δ	V2	<b>SV%</b>	SI	n	Δ РІ	м	MIN

# GOALTENDER	GP	W	L	T	SA	GA	GAA	SV	SV%	SO	Α	PIM	MIN
35 MANNY FERNANDEZ	42	19	17	4	1,147	92	2.24	1,055	.920	4	1	6	2.461
29 JAMIE MCLENNAN	38	5	23	9	1,032	98	2.64	934	.905	2	1	4	2,230
30 DEREK GUSTAFSON	4	1	3	0	97	10	2.51	87	.897	0	0	0	239
31 ZAC BIERK	1	0	1	0	27	6	6.00	21	.778	0	0	2	60

*	Rookie	
---	--------	--

-			17.17	- riber	Teleponie.	W		and the same	The state of the s	No. of Concession, Name of Street, or other Persons, or other Pers	ata a ser
GAME	DATE	OPPONENT	RESULT	W L	T OTL	RECORD	PTS	DIVISION/ CONF. RANK	WILD GOALS (By #)	WILD Goaltenders	ATT.
1	10/6	@ ANA @ ARI	1-3	L		0-1-0-0	0	0/0	10	McLennan	16,520
<u>2</u> 3	10/7 10/11	PHI	1-4 3-3	L	T	0-2-0-0 0-2-1-0	0 1	5th/14th 5th/14th	34 14, 10, 37	Fernandez Fernandez	13,089 *18,827
4	10/13	@ STL	0-2	L		0-3-1-0	1	4th/14th		McLennan	19,576
<u>5</u>	10/15 10/18	TB	3-5 6-5	w L		0-4-1-0 1-4-1-0	<u>1</u> 3	5th/15th 5th/15th	77, 20, 20 20, 21, 20, 33, 10, 10	McLennan McLennan	*18,064 *18,064
7	10/20	SJ	1-3	" L		1-5-1-0	3	5th/14th	12	McLennan	*18,064
- 8	10/22	FLA	0-0		Ţ	1-5-2-0	4	5th/14th		McLennan	*18,064
9 10	10/24	@ MTL @ TOR	2-2 1-6		_T	1-5-3-0 1-6-3-0	<u>5</u> 5	5th/14th 5th/14th	37, 24 37	McLennan MCLENNAN/Fernandez	19,011 19,114
11	10/27	CGY		W		2-6-3-0	7	5th/14th	14, 17, 44	Fernandez	*18,064
12	10/29	CHI	2-3	_ Ļ		2-7-3-0		5th/13th	10, 33	Fernandez	*18,064
13 14	11/3 11/5	@ EDM @ CGY	0-3 3-2	W		2-8-3-0 3-8-3-0		4th/13th 4th/13th	37, 37, 24	McLennan Fernandez	12,811 15.330
15	11/7	@ COL	0-2	L		3-9-3-0	9	4th/13th	07,07,21	McLennan	18,007
16 17	11/8 11/10	@ CHI	0-1 5-2	W L		3-10-3-0 4-10-3-0	9 11	5th/14th 5th/15th	21. 17. 10. 22. 24	Fernandez Fernandez	*18,064 15,348
18	11/12	EDM	4-5	**	OTL	4-10-3-1	12	5th/15th	77, 77, 16, 22	Fernandez	*18,064
19	11/15	NYR	2-3	L		4-11-3-1	12	5th/15th	11, 77	Fernandez	*18,568
20	11/17 11/18	@ BUF @ BOS	1-3 6-1	W		4-12-3-1 5-12-3-1	12 14	5th/15th 5th/15th	45 20, 77, 77, 20, 14, 45	McLennan Fernandez	16,590 14,465
22	11/22	CGY	1-1		T	5-12-4-1	15	5th/15th	19	McLennan	*18,064
23	11/24	VAN		W		6-12-4-1 7-12-4-1	17 19	5th/15th	45, 20	Fernandez	*18,658 *18,064
24 25	11/26 11/28	@ SJ	1-4	W L		7-12-4-1	19	5th/14th 4th/13th	24, 24, 37, 24	Fernandez McLennan	17,247
26	11/30	@ ARI	0-2	L		7-14-4-1	19	5th/14th		Fernandez	12,447
27	12/2 12/7	@ LA @ CHI	2-3 4-2	W		7-15-4-1 8-15-4-1	19 21	5th/14th 5th/14th	34, 25 24, 44, 17, 37	Fernandez Fernandez	16,270 12.644
29	12/8	ANA	0-1	"	OTL	8-15-4-2	22	5th/14th	24, 44, 17, 37	McLennan	*18,064
30	12/10	NSH	1-2	L		8-16-4-2	22	5th/14th	14	McLennan	*18,064
31 32	12/13 12/14	@ WSH	1-1 1-2	T		8-16-5-2 8-17-5-2	23	5th/14th 5th/14th	33 44	Fernandez McLennan	*18,064 11,392
33	12/17	DAL	6-0	W		9-17-5-2	25	5th/14th	19, 10, 45, 14, 77, 14	Fernandez	*18,834
34	12/20 12/22	OTT LA	2-2 4-3	W	T	9-17-6-2 10-17-6-2	26 29	5th/14th 5th/14th	14, 14 37, 25, 34, 22	McLennan Fernandez	*18,064 *18,564
36	12/27	@ DET		W		11-17-6-2	30	5th/14th	10, 33, 33, 27, 24	Fernandez	19,995
37	12/29	ARI	2-2		T	11-17-7-2	31	5th/14th	42, 34	McLennan	*18,568
38	12/31	ANA ATL	3-2 1-1	W	T	12-17-7-2 12-17-8-2	33	5th/14th 5th/14th	33, 44, 77 4	Fernandez McLennan	*18,064 *18,064
40	1/5	DET	3-2	W		13-17-8-2	36	5th/14th	19, 17, 17	Fernandez	*18,568
41 42	1/6 1/10	@ STL WSH	1-5 3-0	w L		13-18-8-2 14-18-8-2	36	5th/13th 5th/13th	42 44, 33, 22	MCLENNAN/Fernandez Fernandez	19,913 *18,064
43	1/12	COL	0-5	" L		14-19-8-2	38	5th/13th		Fernandez	*18,815
44	1/14	@ NYR	2-4	L		14-20-8-2	38	5th/13th	25, 44	Fernandez	18,200
45 46	1/15 1/17	@ CBJ CBJ	0-3 3-2	W		14-21-8-2 15-21-8-2	38 40	5th/13th 5th/13th	10, 17, 27	Fernandez Fernandez	17,154 *18,064
47	1/19	NYI	3-2	W		16-21-8-2	42	5th/13th	14/, 24, 37	McLennan	*18,568
48	1/21	@ ANA	2-4 5-0	W L		16-22-8-2 17-22-8-2	42	5th/13th 5th/13th	27, 3 25, 16, 37, 33, 16	Fernandez Fernandez	*18,568 11,692
50	1/27	@ LA		W		18-22-8-2	46	5th/13th	42, 37, 10, 10	Fernandez	18,118
51	1/30	@ VAN	2-3		0TL	18-22-8-3	47	5th/13th	10, 44	McLennan	13,948
52 53	2/6	@ TB @ FLA	4-2 1-2	W		19-22-8-3 19-23-8-3	49	5th/13th 5th/12th	14, 10, 33, 25 14	McLennan Fernandez	11,122 12,422
54	2/9	@ DAL	2-1	W		20-23-8-3	51	5th/13th	34, 10	Fernandez	17,001
55	2/11	PIT @ PIT	4-2 1-2	W		21-23-8-3	53	5th/13th	34, 22, 4, 37	McLennan	*18,568
<u>56</u> 57	2/14	LA	0-4			21-24-8-3 21-25-8-3	53 53	5th/12th 5th/12th	37	Fernandez McLennan	16,997 *18,568
58	2/18	SJ		W		22-25-8-3	55	5th/13th	24+, 33, 36	Fernandez	*18,568
<u>59</u> 60	2/21 2/23	@ DAL @ COL	2-6 1-4	<u> </u>		22-26-8-3 22-27-8-3	55 55	5th/13th 5th/13th	77, 36 36	Fernandez McLennan	17,001 18,007
61	2/24	@ NSH	1-2	_ L		22-28-8-3	55	5th/13th	27	Fernandez	17,113
62	2/26	VAN	2-5	L		22-29-8-3	55	5th/13th	14, 33	McLennan	*18,064
63	3/1	@ CGY @ EDM	1-1 1-3			22-29-9-3 22-30-9-3	56 56	5th/13th 5th/13th	10 24	Fernandez McLennan	16,266 16,280
65	3/4	@ VAN	4-3	W		23-30-9-3	58	5th/13th	44, 25, 10, 44	Fernandez	18,014
66	3/6	@ NJ	3-3 2-6		T	23-30-10-3 23-31-10-3	59 59	5th/13th 5th/13th	37, 10, 21 44, 17	Fernandez Bierk	*18,568 15,171
68	3/9	@ NYI		W		24-31-10-3	61	5th/13th	34, 17, 21, 22	Gustafson	10,463
69	3/11	DET	2-3		OTL	24-31-10-4	62	5th/13th	14, 25	Fernandez	*18,568
70 71	3/14	@ PHI	0-1 0-3		OTL	24-31-10-5 24-32-10-5	63	5th/13th 5th/13th		McLennan FERNANDEZ/McLennan	*18,064 19,566
72	3/18	@ COL	3-4	Ĺ		24-33-10-5	63	5th/13th	10, 77, 14	McLennan	18,007
73	3/19	DAL	1-4	Ĺ	T	24-34-10-5 24-34-11-5	63	5th/13th	24	McLennan McLennan	*18,568
74 75	3/21	MSH @ DET	0-0 2-4	1		24-34-11-5	64	5th/13th 5th/13th	77, 14	McLennan Gustafson	*18,064 19,995
76	3/25	VAN	2-2		T	24-35-12-5	65	5th/14th	2, 17	McLennan	*18,568
77 78	3/28	@ NSH	0-2 1-4	<u>L</u>		24-36-12-5 24-37-12-5	65 65	5th/14th 5th/14th	37	Gustafson McLennan	*18,568 17,113
79	4/2	@ SJ	2-4	L		24-38-12-5	65	5th/14th	37, 11	McLennan	17,359
80	4/4	@ EDM	2-2	w	T	24-38-13-5	66	5th/15th	22, 23	McLennan	17,100
81	4/6	COL	3-2 2-4	W		25-38-13-5 25-39-13-5	68 68	5th/15th 5th/14th	14, 37, 14 37, 14	McLennan Gustafson	*18,568 *18,568
	.,,,					10 0			,	222,010011	,000

ALL CAPS indicates decision; \* indicates sell of



# DRAFT HISTORY

# DRAFT HISTORY



				2019 NHL	ENTRY	DRAFT	
RD	PICK	POS	PLAYER	HT	WT	BORN	CLUB (LEAGUE)
1	12	LW	Matthew Boldy	6-2	196	4/5/01	USNTDP
2	42	LW	Vladislav Firstov	6-1	181	6/19/01	Waterloo (USHL)
2	59	G	Hunter Jones	6-4	202	9/21/00	Peterborough (OHL)
3	75	LW	Adam Beckman	6-1	168	5/10/01	Spokane (WHL)
5	149	С	Matvey Guskov	6-2	182	1/30/01	London (OHL)
6	166	D	Marshall Warren	5-11	170	4/20/01	USNTDP
6	172	C	Nikita Nesterenko	6-0	157	9/10/01	Lawrenceville (High-NJ)
7	197	G	Filip Lindberg	6-0	180	1/31/99	Univ. of Massachusetts (H-East)
				2018 NHL			
RD	PICK	POS	PLAYER	HT	WT	BORN	CLUB (LEAGUE)
1	24	D	Filip Johansson	6-1	176	3/23/00	Leksand (Swe. Jr.)
3	63	C	Jack McBain	6-3	201	1/6/00	Toronto (OJHL)
3	86	C	Alexander Khovanov	5-10	198	4/12/00	Moncton (QMJHL)
3	92	C	Connor Dewar	5-10	177	6/26/99	Everett (WHL)
ა 5	148	D	Simon Johansson	6-2	170	6/14/99	Djurgardens (Swe. Jr.)
5	155	C	Damien Giroux	5-9	177	3/3/00	Saginaw (OHL)
6	179	RW	Shawn Boudrias	6-4	197	9/14/99	Gatineau (QMJHL)
р 7	210	C		6-0	175	7/26/99	
/	210	U	Sam Hentges				Des Moines/Tri-City (USHL)
				2017 NHL	ENTRY	DRAFT	
RD	PICK	POS	PLAYER	HT	WT	BORN	CLUB (LEAGUE)
3	85	RW	Ivan Lodnia	5-10	176	8/31/99	Erie (OHL)
4	97	С	Mason Shaw	5-8	173	11/3/98	Medicine Hat (WHL)
4	116	С	Bryce Misley	6-1	185	9/5/99	Oakville (OJHL)
5	147	D	Jacob Golden	5-11	163	3/20/99	London (OHL)
6	178	С	Andrei Svetlakov	6-0	202	4/6/96	CSKA Moscow (KHL)
7	209	RW	Nick Swaney	5-10	175	9/9/97	Waterloo (USHL)
				2016 NHL	<b>ENTRY</b>	DRAFT	
RD	PICK	POS	PLAYER	HT	WT	BORN	CLUB (LEAGUE)
1	15	С	Luke Kunin	6-0	191	12/4/97	Univ. of Wisconsin (Big Ten)
4	106	LW	Brandon Duhaime	6-1	200	5/22/97	Chicago/Tri-City (USHL)
7	196	F	Dmitry Sokolov	5-11	221	4/14/98	Sudbury (OHL)
7	204	D	Braydyn Chizen	6-9	195	5/9/98	Kelowna (WHL)
				2015 NHL	<b>ENTRY</b>	DRAFT	
RD	PICK	POS	PLAYER	НТ	WT	BORN	CLUB (LEAGUE)
1	20	С	Joel Eriksson Ek	6-2	190	1/29/97	Farjestad (Sweden)
2	50	F	Jordan Greenway	6-5	222	2/16/97	USNTDP
4	111	G	Ales Stezka	6-3	178	1/6/97	Liberec Jr. (Czech)
5	135	F	Kirill Kaprizov	5-10	190	4/26/97	Novokuznetsk (Russia)
6	171	D	Nicholas Boka	6-0	197	9/8/97	USNTDP
7	201	D	Gustav Bouramman	5-11	184	1/24/97	Sault Ste. Marie (OHL)
	204	D	Jack Sadek	6-2	185	4/19/97	Lakeville North (H.S.)
				2014 NHL			
RD	PICK	POS	PLAYER	HT	WT	BORN	CLUB (LEAGUE)
1	18	RW	Alex Tuch	6-4	221	5/10/96	USNTDP (USHL)
3	80	D	Louis Belpedio	5-10	194	5/14/96	USNTDP (USHL)
4	109	G	Kaapo Kahkonen	6-1	216	8/16/96	Espoo Jr. (Finland)
5	139	D	Tanner Faith	6-3	220	10/5/95	Kootenay (WHL)
6	160	D	Pontus Sjalin	6-0	170	6/12/96	Ostersunds Jr. (Sweden)
-	167	C	Chase Lang	6-1	181	9/13/96	Calgary (WHL)
	169	C	Reid Duke	6-0	195	1/28/96	Lethbridge (WHL)
	199	C	Pavel Jenys	6-2	184	4/2/96	Brno (Czech)

				20	)13 <u>NH</u> L	ENTRY	DRAFT	
RD	PICK	POS	PLAYER		HT	WT	BORN	CLUB (LEAGUE)
2	46	D	Gustav Olof	sson	6-3	191	12/1/94	Green Bay (USHL)
3	81	RW	Kurtis Gabr		6-4	214	4/20/93	Owen Sound (OHL)
4	107	D	Dylan Labb	е	6-1	190	1/9/95	Shawnigan (QMJHL)
5	137	D	Carson Sou	су	6-4	200	7/17/94	Spruce Grove (AJHL)
6	167	С	Avery Peters		6-2	200	6/20/95	Grand Rapids (HS-MN)
7	197	D	Nolan De Jo		6-2	186	4/25/95	Victoria (BCHL)
	200	G	Alexandre E		6-1	184	8/19/95	Rouyn-Noranda (QMJHL)
				20	<b>112 NHL</b>	ENTRY	DRAFT	
RD	F	PICK	POS	PLAYER			CLUB (LEA	GUE)
1		7	D	Matt Dumba			Red Deer (	WHL)
2		46	LW	Raphael Buss	ieres		Baie-Come	eau (QMJHL)
3		68	D	John Draeger			Shattuck-S	t. Mary's (High School - MN)
4		98	С	Adam Gilmou	r			gh School - MA)
5		128	D	Daniel Gunna	rsson		Lulea (Swe	eden)
6		158	С	Christoph Ber	tschy		Bern (Swit	zerland)
7		188	LW	Louis Nanne				h School - MN)
				2	D11 NHL	<b>ENTRY</b> I	DRAFT	
RD	-	PICK	POS	PLAYER			CLUB (LEA	GUE)
1		10	D	Jonas Brodin			Farjestad (	
_		28	C	Zack Phillips			Saint John	
2		60	LW	Mario Lucia			Wayzata (F	
5		131	D	Nick Seeler			Eden Prair	
6		161	G	Stephen Mich	alek		Loomis-Ch	affee (HS-CT)
7		191	С	Tyler Graovac			Ottawa (Ol	HL)
				20	)10 NHL	ENTRY	DRAFT	
RD	F	PICK	POS	PLAYER			CLUB (LEA	GUE)
1		9	C	Mikael Granlu	nd		HIFK (Finla	nd)
2		39	RW	Brett Bulmer			Kelowna (V	VHL)
		56	LW	Johan Larssor	1		Brynas Jr. (	(Sweden)
		59	LW	Jason Zucker			USNTDP	
6		159	G	Johan Gustafs				r. (Sweden)
7		189	RW	Dylen McKinla			Chilliwack	(WHL)
				20	109 NHL	. ENTRY	DRAFT	
RD	F	PICK	POS	PLAYER			CLUB (LEA	GUE)
1		16	D	Nick Leddy			Eden Prairi	
3		77	G	Matthew Hack			Plymouth (	OHL)
4		103	LW	Kristopher Fo			Calgary (W	
		116	RW	Alexander Fall				St. Mary's (High School- MN)
6		161	G	Darcy Kuempe	er		Red Deer (	*
		163	RW	Jere Sallinen			Blues Jr. (F	-
7		182	LW	Erik Haula				St. Mary's (HS-MN)
		193	С	Anthony Haml				rs AAA (Midget-TX)
				20	ID8 NHL	. ENTRY	DRAFT	
RD	F	PICK	POS	PLAYER			CLUB (LEA	GUE)
1		23	D	Tyler Cuma			Ottawa (Ol	1L)
2		55	D	Marco Scande	lla		Val-D'Or (C	QMJHL)
4		115	D	Sean Lorenz			USNTDP	
5		145	LW	Eero Elo			Lukko Rau	ma (FIN Jr.)



# DRAFT HISTORY

# DRAFT HISTORY



			2007 <u>NHL</u>	ENTRY DRAFT
RD	PICK	POS	PLAYER	CLUB (LEAGUE)
1	16	C	Colton Gillies	Saskatoon (WHL)
4	110	D	Justin Falk	Spokane (WHL)
5	140	С	Cody Almond	Kelowna (WHL)
6	170	D	Harri Ilvonen	Tappara (FIN Jr.)
7	200	RW	Carson McMillan	Calgary (WHL)
			2006 NHL	ENTRY DRAFT
RD	PICK	POS	PLAYER	CLUB (LEAGUE)
1	9	С	James Sheppard	Cape Breton (QMJHL)
2	40	С	Ondrej Fiala	Everett (WHL)
3	72	RW	Cal Clutterbuck	Oshawa (OHL)
4	102	D	Kyle Medvec	Apple Valley (HS-MN)
5	132	G	Niko Hovinen	Jokerit (FIN Jr.)
6	162	RW	Julian Walker	Basel (Swiss)
7	192	С	Chris Hickey	Cretin-Derham Hall (HS-MN)
			2005 NHL	ENTRY DRAFT
RD	PICK	POS	PLAYER	CLUB (LEAGUE)
1	4	LW	Benoit Pouliot	Sudbury (OHL)
2	57	LW	Matt Kassian	Kamloops (WHL)
3	65	G	Kristofer Westblom	Kelowna (WHL)
4	110	С	Kyle Bailey	Portland (WHL)
	122	C	Morten Madsen	Frolunda (SEL)
5	129	D	Anthony Aiello	Thayer Academy (HS-MA)
7	199	D	Riley Emmerson	Tri-City (WHL)
				ENTRY DRAFT
RD	PICK	POS	PLAYER	CLUB (LEAGUE)
1	12	D	A.J. Thelen	Michigan St. (NCAA)
2	42	LW	Roman Voloshenko	Krylja (RUS Jr.)
3	78	LW	Peter Olvecky	Trencin (SVK)
	79	D	Clayton Stoner	Tri-City (WHL)
4	111	F	Ryan Jones	Chatham (WOJHL)
	114	LW	Patrick Bordeleau	Val-D'Or (QMJHL)
	117	RW	Julien Sprunger	HC Fribourg (Swiss)
<u>5</u>	161 175	D RW	Jean-Claude Sawyer Aaron Boogaard	Cape Breton (QMJHL) Tri-City (WHL)
7	195	RW	Jean-Michel Rizk	Saginaw (OHL)
/	206	G	Anton Khudobin	Magnitogorsk (Russia)
9	272	C	Kyle Wilson	Colgate (NCAA)
,	2/2			ENTRY DRAFT
RD	PICK	POS	PLAYER	CLUB (LEAGUE)
1	20	D	Brent Burns	Brampton (OHL)
2	56	C	Patrick O'Sullivan	Mississauga (OHL)
3	78	C	Danny Irmen	Lincoln (USHL)
	157	LW	Marcin Kolusz	Novy Targ (POL)
6	187	G	Miroslav Kopriva	Kladno (CZE)
7	207	D	Grigory Misharin	Yekaterinburg (RUS Jr.)
•	219	LW	Adam Courchaine	Vancouver (WHL)
8	251	LW	Mathieu Melanson	Chicoutimi (QMJHL)
9	281	D	Jean-Michael Bolduc	Quebec (QMJHL)

				200	2 NHL ENTRY	DRAFT			
RD	PICK	POS	PLAYER	}		CLUB (LEA	GUE)		
1	8	С	Pierre-l	Marc Boud	hard	Chicoutimi	(QMJHL)		
2	38	G	Josh Ha	rding		Regina (WI			
3	72	F	Michae	I Erickson		Minnesota			
	73	G	Barry B	rust		Spokane (V	VHL)		
5	155	С	Armano	ds Berzins		Shawiniga	n (QMJHL)		
6	175	RW	Matt Fo	у		Merrimack	College (N	NCAA)	
7	204	С	Niklas	Eckerblon	1	Djugarden	(SWE)		
8	237	F	Christo	ph Brand	ner	Krefeld (DE	EL)		
9	268	D	Mikhail	Tyulyapk	n	N. Novgoro	d (RUS Jr.)	1	
	269	F	Mika H	annula		Malmo (SE	L)		
				200	1 NHL ENTRY	DRAFT			
RD	PICK	POS	PLAYER	}		CLUB (LEA	GUE)		
1	6	С	Mikko k	(oivu		TPS Turku	(FIN Jr.)		
2	36	RW	Kyle Wa	nvig		Red Deer (	WHL)		
3	74	D	Chris H	leid		Spokane (V	VHL)		
	93	С	Stepha	ne Veilleu	X	Val-D'Or (0	(MJHL)		
4	103	С	Tony Vi	rta		TPS Turku	(FIN Jr.)		
7	202	LW	Derek E	Boogaard		Prince Geo	rge (WHL)		
8	239	LW	Jake Ri	ddle		Seattle (Wi	HL)		
				200	O NHL ENTRY	DRAFT			
RD	PICK	POS	PLAYER	}		CLUB (LEA	GUE)		
1	3	RW	Marian	Gaborik		Dukla Tren	cin (SVK Jı	r.)	
2	33	D	Nick Sc	hultz		Prince Albe	ert (WHL)		
4	99	LW	Marc C	avosie		RPI (NCAA)			
5	132	RW	Maxim	Sushinsky	1	Avangard (	Omsk (RUS	S)	
6	170	D	Erik Re	itz		Erie (OHL)			
7	199	С	Brian P	'assmore		Oshawa (O	HL)		
	214	LW	Peter B	artos		HC Ceske I	Bude (CZE	)	
8	232	D		r Sekeras		HC Ocelari		(E)	
	255	С	Eric Joh	nansson		Tri-City (W	HL)		
				200	O EXPANSION	DRAFT			
POS	PLAYER	1	TEAM_	POS	PLAYER	TEAM	POS	PLAYER	TEAM
F	Michael Bros		SJ	F	Jeff Odgers	COL	D	Artem Anisimov	PHI
F	Jeff Daw		CHI	F	Scott Pellerin	STL	D	Chris Armstrong	SJ
F	Jim Dowd		EDM	F	Stacy Roest	DET	D	Ladislav Benysek	ANA
F	Darby Hendrickson		VAN	F	Cam Stewart	FLA	D	Ian Herbers	NYI
F	Joe Juneau		OTT	G	Zac Bierk	TB	D	Filip Kuba	CGY
F	Sergei Krivokrasov		CGY	G	Jamie McLennan	STL	D	Curtis Leschyshyn	CAR
F	Darryl Laplante				G Chris Terreri		D	Sean O'Donnell	LA
F	Jeff Nielsen	ANA			- G Chris Terreri I G Mike Vernon F			Oleg Orekhovsky	WSH
			<del></del> ·						

VAN

Stefan Nilsson



## **DRAFT NOTES**

## **DRAFT DAY TRADES**



- Of Minnesota's 145 total draft selections, 57 have played in the NHL and 52 have played in a regular-season Wild game.
- Ten Wild draft selections skated in a game for Minnesota during the 2018-19 season.
- The Wild has selected a forward in the first round in 13 of its 20 drafts. The 2017 NHL Entry Draft marked the second time
  the Wild did not have a first-round draft selection in franchise history (2013). Minnesota selected defenseman Jonas Brodin
  with the 10th overall selection and center Zack Phillips with the 28th overall selection in the 2011 NHL Entry Draft the
  Wild's sole year with two first-round draft picks.
- The Wild has selected 14 Minnesota natives in the NHL Entry Draft: Sam Hentges (Fridley, 2018), Nick Swaney (Burnsville, 2017), Jack Sadek (Lakeville, 2015), Avery Peterson (Grand Rapids, 2013), John Draeger and Louis Nanne (Edina, 2012), Mario Lucia (Wayzata, 2011), Nick Seeler (Eden Prairie, 2011), Nick Leddy (Eden Prairie, 2009), Kyle Medvec (Apple Valley, 2006), Chris Hickey (St. Paul, 2006), A.J. Thelen (Savage, 2004), Michael Erickson (Elk River, 2002) and Jake Riddle (Minneapolis, 2001).
- The 2002 NHL Entry Draft was the first draft in which the Wild selected a goaltender as Josh Harding (second round, 38th overall) and Barry Brust (third round, 73rd overall) were chosen. Overall, Minnesota has selected 15 goalies in 12 drafts: Harding, Brust, Kopriva (2003), Khudobin (2004), Westblom (2005), Hovinen (2006), Hackett (2009), Kuemper (2009), Gustafsson (2010), Michalek (2011), Belanger (2013), Kahkonen (2014), Stezka (2015) and Jones and Lindberg (2019).
- Minnesota has selected 11 Russian natives in its 20 drafts, including six in five straight drafts (2015-2019). The 2019 NHL
  Entry Draft included two Russian-born players (F Vladislav Firstov and F Nikita Nesterenko), the most Russian natives in
  a single draft since 2004. Firstov joins Roman Voloshenko (No. 42 in 2004) as the highest drafted Russian-born players in
  team history. The 2015 draft saw the Wild select a Russian-born player (F Kirill Kaprizov) for the first time in 10 drafts.
- The 2015 NHL Entry Draft was the first and only time in franchise history Minnesota did not select a Canadian native, after selecting at least two in each of its previous 15 drafts. Since 2000, the Wild has selected 59 Canadians, the most drafted nationality in franchise history.
- During the 2013 NHL Entry Draft, Minnesota selected Dylan Labbe in the fourth round (107th overall) he marked the 100th draft pick in franchise history.
- The Wild made a franchise-high 12 total selections in the 2004 Entry Draft and a franchise-low four total selections in the 2008 Entry Draft and 2016 Entry Draft.
- Minnesota has made 18 trades on draft day, and has had four drafts, three consecutively, where the Wild didn't make any trades (2012, 2016, 2017 and 2018).
- The Minnesota Wild first participated in the NHL Expansion and NHL Entry Draft in Calgary on June 24-25, 2000.
- The Wild selected Marian Gaborik as its first-ever selection in the first round (third overall) of the 2000 NHL Entry Draft.
- Gaborik is the highest Wild draft selection and Jean-Michel Bolduc is the lowest draft selection, taken 281st (ninth round)
  in the 2003 draft.

- June 23, 2001 Minnesota acquired a third-round selection (74th overall Chris Heid) from the New York Rangers in
  exchange for the Wild's third-round selection (79th overall Garth Murray) and fifth-round selection (139th overall Shawn
  Collymore) in the 2001 Entry Draft.
- June 22, 2002 Minnesota acquired Cliff Ronning from the Los Angeles Kings in exchange for the Wild's fourth-round selection (104th overall — Aaron Rome) in the 2002 Entry Draft.
- June 22, 2003 Minnesota acquired a third-round selection (78th overall Danny Irmen) from the Toronto Maple Leafs
  in exchange for the Wild's third-round selection (91st overall Martin Sagat) and fourth-round selection (125th overall —
  Konstantin Volkov) in the 2003 Entry Draft.
- July 30, 2005 Minnesota acquired Todd White from the Ottawa Senators in exchange for the Wild's fourth-round selection (95th overall – Cody Bass) in the 2005 Entry Draft.
- June 24, 2006 Minnesota acquired Pavol Demitra from the Los Angeles Kings in exchange for Patrick O'Sullivan and the Wild's first-round selection (16th overall – Trevor Lewis) in the 2006 Entry Draft.
- June 22, 2007 Minnesota acquired a first-round selection (16th overall Colton Gillies) from the Anaheim Ducks in exchange for the Wild's first-round selection (19th overall Logan MacMillan) and second-round selection (42nd overall Eric Tangradi) in the 2007 Entry Draft.
- June 20, 2008 Minnesota acquired a first-round selection (23rd overall Tyler Cuma) from the New Jersey Devils in
  exchange for the Wild's first-round selection (24th overall Mattias Tedendby) in the 2008 Entry Draft and a third-round
  selection (73rd overall Alexander Urbom) in the 2009 Entry Draft.
- June 26, 2009 Minnesota acquired a first-round selection (16th overall Nick Leddy), a third-round selection (77th overall Matt Hackett) and a seventh-round selection (182nd overall Erik Haula) from the New York Islanders in exchange for the Wild's first-round selection (12th overall Calvin de Haan) in the 2009 Entry Draft.
- June 27, 2009 Minnesota acquired Kyle Brodziak and a sixth-round selection (161st overall Darcy Kuemper) from the Edmonton Oilers in exchange for the Wild's fourth-round selection (99th overall – Kyle Bigos) and fifth-round selection (133rd overall – Olivier Roy) in the 2009 Entry Draft.
- June 26, 2010 Minnesota acquired a second-round selection (59th overall Jason Zucker) from the Florida Panthers in exchange for the Wild's third-round selection (69th overall Joe Basaraba) and fourth-round selection (99th overall Joonas Donskoi) in the 2010 Entry Draft.
- June 24, 2011 Minnesota acquired a first-round selection (28th overall Zack Phillips) along with Devin Setoguchi and
  Charlie Coyle from the San Jose Sharks in exchange for Brent Burns and a second-round selection (Pontus Aberg) in the
  2012 NHL Entry Draft.
- June 25, 2011 The Wild acquired a second-round selection (60th overall Mario Lucia) from the Vancouver Canucks in
  exchange for a third-round selection (71st overall David Honzik) and a fourth-round selection (101st overall Joseph
  LaBate) in the 2011 NHL Entry Draft.
- June 30, 2013 Minnesota acquired Nino Niederreiter from the New York Islanders in exchange for RW Cal Clutterbuck and a third-round selection (70th overall – Eamon McAdam) in the 2013 NHL Entry Draft.
- June 30, 2013 The Wild acquired a sixth-round selection (167th overall Chase Lang) in the 2014 NHL Entry Draft and
  the rights to F Benn Ferriero from the New York Rangers in exchange for D Justin Falk.
- June 28, 2014 Minnesota acquired a third-round selection (80th overall Louie Belpedio) in the 2014 NHL Entry Draft
  and a seventh-round selection (204th overall Jack Sadek) in the 2015 NHL Entry Draft from the Tampa Bay Lightning in
  exchange for a third-round selection (79th overall Brayden Point) in the 2014 NHL Entry Draft.
- June 27, 2015 Acquired a fifth-round selection (135th overall Kirill Kaprizov) in the 2015 Entry Draft from Boston in
  exchange for Minnesota's fifth-round selection (136th overall Cameron Clarke) in the 2016 Entry Draft.
- June 22, 2019 Acquired a second-round selection (59th overall Hunter Jones) in the 2019 Entry Draft from Carolina in
  exchange for Minnesota's third-round selection (73rd overall Patrik Puistola) and fourth-round selection (99th overall –
  Cade Webber) in the 2019 Entry Draft.
- June 22, 2019 Acquired a third-round selection (75th overall Adam Beckman) in the 2019 Entry Draft from Nashville in
  exchange for Minnesota's third-round selection in the 2020 Entry Draft.

\*\*\*\*\*\*\*\*\*\*\*\*\*



# **ALL-TIME AWARDS & ACCOLADES**

## **ALL-TIME STREAKS**



#### JACK ADAMS TROPHY

Selected by the National Hockey League Broadcasters' Association, awarded annually to the NHL coach judged to have contributed the most to his team's success.

Jacques Lemaire (2003)

#### LADY BYNG MEMORIAL TROPHY

Selected by the Professional Hockey Writers' Association, awarded annually to the NHL player adjudged to have exhibited the best type of sportsmanship and gentlemanly conduct combined with a high standard of playing ability.

• Mikael Granlund (2017 - Finalist)

#### KING CLANCY MEMORIAL TROPHY

Selected by a committee of senior NHL executives, awarded to the NHL player who best exemplifies leadership qualities on and off the ice and has made a noteworthy humanitarian contribution in his community.

- Jason Zucker (2019)
- Jason Zucker (2018 Finalist)

#### **BILL MASTERTON MEMORIAL TROPHY**

Selected by the Professional Hockey Writers' Association, awarded annually to the NHL player who best exemplifies the qualities of perseverance, sportsmanship, and dedication to ice hockey.

- Devan Dubnyk (2015)
- Josh Harding (2013)

#### JAMES NORRIS MEMORIAL TROPHY

Selected by the Professional Hockey Writers' Association, awarded to the NHL defenseman who demonstrates throughout the season the greatest all-round ability in the position.

Ryan Suter (2013 – Finalist)

#### LESTER PATRICK TROPHY

Presented by the NHL and USA Hockey since 1966 to honor a recipient's contribution to ice hockey in the U.S.

· Bob Naegele, Jr. (2008)

#### FRANK J. SELKE TROPHY

Selected by the Professional Hockey Writers' Association, awarded annually to the NHL forward who demonstrates the most skill in the defensive component of the game.

- Mikko Koivu (2017 Finalist)
- Wes Walz (2003 Finalist)

#### **VEZINA TROPHY**

160

Selected by NHL General Managers, awarded annually to the NHL goaltender judged to be the best at the position.

- Devan Dubnyk (2015 Finalist)
- Niklas Backstrom (2009 Finalist)

#### WILLIAM M. JENNINGS AWARD

The NHL goaltender(s) having played a minimum of 25 games for the team with the fewest goals scored against it.

Niklas Backstrom & Manny Fernandez (2007)

#### MBNA ROGER CROZIER SAVING GRACE AWARD

The goaltender having played a minimum of 25 games with the NHL's best save percentage.

- Niklas Backstrom (2007)
- Dwavne Roloson (2004)

#### **NHL FIRST ALL-STAR TEAM**

Rvan Suter (2013)

#### **NHL SECOND ALL-STAR TEAM**

Devan Dubnyk (2015)

#### NHL ALL-ROOKIE TEAM

Jonas Brodin (2013)

#### **NHL ALL-STARS**

- Devan Dubnyk (2019)
- Eric Staal (2018)
- Head Coach Bruce Boudreau (2017)
- Devan Dubnyk (2017)
- Rvan Suter (2017)
- Devan Dubnyk (2016)
- Rvan Suter (2015)
- Mikko Koivu (2012) Did not play due to
- Brent Burns (2011)
- Martin Havlat (2011)
- Niklas Backstrom (2009)
- Marian Gaborik (2008)
- Brian Rolston (2007)
- Filip Kuba (2004)
- Dwavne Roloson (2004)
- Marian Gaborik (2003)

#### **NHL ALL-STAR AWARDS**

- Marian Gaborik (2003 Fastest Skater)
- Marian Gaborik (2003 Second Star)

#### **NHL YOUNGSTARS**

- Nick Johnson (2012)
- Pierre-Marc Bouchard (2004)
- Nick Schultz (2003)
- Marian Gaborik (2002)

#### OLYMPIANS

## 2014

- Mikael Granlund: Finland (bronze)
- · Mikko Koivu; Finland Did not play due to injury
- Nino Niederrieter; Switzerland
- Zach Parise; USA
- Ryan Suter; USA

- Niklas Backstrom: Finland (bronze)
- Martin Haylat: Czech Republic
- Mikko Koivu: Finland (bronze)
- Antti Miettinen: Finland (bronze)
- Marek Zidlicky; Czech Republic

- Marian Gaborik; Slovakia
- Mikko Koivu: Finland (silver)
- Filip Kuba; Czech Republic (bronze)
- · Brian Rolston; USA
- . Daniel Tiarnqvist: Sweden (gold)

#### **NHL PLAYERS OF THE MONTH**

- Eric Staal (First Star February 2018)
- Devan Dubnyk (Third Star December 2016)
- Devan Dubnyk (Second Star March 2016)
- Devan Dubnyk (Third Star March 2015)
- Devan Dubnyk (First Star February 2015) Josh Harding (Third Star - November 2013)

#### NHL PLAYERS OF THE WEEK

- Manny Fernandez (12/26/05)
- Dwavne Roloson (12/15/03) Marian Gaborik (3/4/02)
- Marian Gaborik (10/21/02)

#### NHL THREE STARS OF THE WEEK

- Devan Dubnyk (Third Star 1/28/19)
- Eric Staal (First Star 2/26/17)
- Devan Dubnyk (Third Star 2/12/17)
- Jason Zucker (First Star 11/13/17)
- Jason Pominville (First Star 2/13/17)
- Mikael Granlund (Second Star 2/6/17)
- Eric Staal (Third Star 12/19/16)
- Devan Dubnyk (Second Star 10/31/16)
- Zach Parise (First Star 3/28/16)
- Erik Haula (Second Star 2/22/16)
- Mikko Koivu (Third Star 12/21/15)
- Devan Dubnyk (First Star 3/30/15)
- Devan Dubnyk (First Star 2/9/15)
- Devan Dubnyk (Third Star 2/2/15)
- Zach Parise (Third Star 1/26/15)
- Rvan Suter (Second Star 12/15/14)
- Darcy Kuemper (Second Star 10/13/14)
- Darcy Kuemper (Third Star 3/3/14) Zach Parise (First Star - 2/3/14)
- Rvan Suter (Third Star 1/6/14)
- Josh Harding (Third Star 11/18/13)
- Jason Pominville (First Star 11/4/13)
- Niklas Backstrom (Second Star 3/25/13)
- Niklas Backstrom (Third Star 3/4/13)
- Matt Hackett (Second Star 12/12/11)
- Josh Harding (First Star 11/7/11)
- Jose Theodore (Third Star 1/10/11)
- Guillaume Latendresse
- (Third Star 1/18/10)
- Niklas Backstrom (Second Star -10/20/08)
- Marian Gaborik (First Star 1/13/08)
- Marian Gaborik (First Star 12/23/07) Niklas Backstrom (Third Star - 12/3/07)
- Niklas Backstrom (First Star 12/19/06)

N	Goaltenders			Margin	
Date o	(Wild/Opp.)	Score	Opponent	of Victory	Date
3/20/11 7	Dubnyk/Enroth	7-0	@ BUF	7 goals	1/15/15
1/3/15 6	Dubnyk/Niemi, Price	7-1	vs. MTL	6 goals	12/11/18
3/6/12 6	Dubnyk/Price	7-1	vs. MTL	6 goals	1/12/17
3/2/12 6	Bryzgalov/Nilsson	6-0	@ NY Islanders	6 goals	3/18/14
12/7/18 5	Backstrom/Kiprusoff	6-0	@ CGY	6 goals	1/19/11
	Roloson/Cloutier	6-0	vs. VAN	6 goals	10/12/05
	Fernandez/Munro	8-2	@ CHI	6 goals	3/25/04
	Roloson/Luongo, Kidd	6-0	vs. FLA	6 goals	11/29/01
	Fernandez/Belfour	6-0	vs. DAL	6 goals	12/17/00

6 games - 3x, 3/19-3/29/16

5 games - 12/5-12/14/08

5 games - 10/8-10/17/09

	Margin			Goaltenders
Date	of Defeat	Opponent	Score	(Wild/Opp.)
3/20/11	7 goals	vs. MTL	8-1	Theodore, Backstrom/Auld
1/3/15	6 goals	@ DAL	7-1	Kuemper, Backstrom/Lehtonen
3/6/12	6 goals	@ COL	7-1	Hackett, Harding/Varlamov
3/2/12	6 goals	@ DET	6-0	Harding, Hackett/Howard
12/7/18	5 goals	17x, last @ EDM	7-2	Dubnyk, Stalock/Talbot

	WINNING JINLANJ	
Longest Winning Streaks	Longest Home Winning Streaks	Longest Road Winning Streaks
12 games - 12/4-12/27/16	8 games - 11/23-12/29/16	12 games - 2/18-4/9/15
9 games - 3/8-3/24/07	8 games - 10/5-11/2/06	7 games - 12/4/16-1/5/17
7 games - 3/14-3/27/13	8 games - 12/5/06-1/2/07	7 games - 11/13-12/10/11
7 games - 11/28-12/10/11	6 games - 5x, last, 2/3-2/22/15	5 games - 3x, last, 1/8-1/31/17

#### POINT STREAKS Overall Rnad 13 games - 12/2-12/27/16 (12-0-1) 13 games - 12/27/17-2/13/18 (10-0-3) 14 games - 12/2/16-1/31/17 (12-0-2) 10 games - 1/20-2/14/15 (8-0-2) 10 games - 1/16-3/15/14 (7-0-3) 12 games - 2/18-4/9/15 (12-0-0) 10 games - 3/8-3/27/07 (9-0-1) 10 games - 2/19-4/10/09 (6-0-4) 9 games - 2/22-3/17/07 (7-0-2) 9 games - 11/28-12/17/15 (6-0-3) 9 games - 1/6-2/6/10 (8-0-1) 7 games - 12/6-12/30/03 (2-0-5) 8 games - 5x, last, 11/23-12/29/16 (8-0-0) 9 games - 12/13-12/30/03 (4-0-5) 7 games - 11/13-12/10/11 (7-0-0)

#### **WINLESS STREAKS** Home Road Overall 12 games - 3/11-4/4/01 (0-7-5) 8 games - 1/7-2/13/16 (0-5-3) 12 games - 12/18/03-1/31/04 (0-4-8) 9 games - 1/19-2/8/02 (0-6-3) 8 games - 2/26-3/28/01 (0-3-5) 11 games - 12/13/11-1/19/12 (0-9-2) 8 games - 1/23-2/13/16 (0-6-2) 6 games - 2/2-2/19/19 (0-4-2) 8 games - 10/3-10/26/09 (0-8-0) 8 games - 3/10-3/26/11 (0-7-1) 6 games - 1/11-2/8/02 (0-3-3) 7 games - 2x, last, 3/31-10/12/02 (0-3-4) 8 games - 12/13-1/28/11 (0-5-3) 6 games - 11/13-11/30/03 (0-4-2)

	LUSING STREAKS	
Overall	Home	Road
6 games - 12/19-12/31/13	5 games - 2/28-3/17/12	8 games - 10/3-10/26/09
5 games - 3/12-3/19/17	4 games - 1/31-2/14/12	7 games - 12/12/06-1/9/07
5 games - 3/31-4/9/16	3 games - 6x, last, 3/31-49/16	6 games - 12/6-12/29/08
5 games - 1/10-1/20/16		5 games - 3x, last, 12/29/09-1/18/10

Season	Longest Winning Streak	Longest Point Streak	Longest Winless Streak	Longest Losing Streak
2000-01	2 games (five times)	8 games (12/17-1/5)	12 games (3/11-4/4)	4 games (2/21-2/26)
2001-02	3 games (two times)	7 games (two times)	9 games (1/19-2/8)	4 games (1/30-2/8)
2002-03	3 games (six times)	6 games (two times)	5 games (11/25-12/5)	3 games (three times)
2003-04	3 games (four times)	9 games (12/13-12/30)	7 games (two times)	4 games (11/20-11/28)
2005-06	5 games (1/18-1/26)	5 games (1/18-1/26)	4 games (two times)	3 games (four times)
2006-07	9 games (3/8-3/24)	10 games (3/8-3/27)	4 games (11/25-12/2)	3 games (two times)
2007-08	5 games (10/4-10/14)	8 games (10/4-10/21)	5 games (two times)	3 games (two times)
2008-09	4 games (10/11-10/18)	7 games (10/11-10/27)	6 games (12/5-12/17)	5 games (12/5-12/14)
2009-10	5 games (11/27-12/5)	7 games (11/20-12/5)	5 games (10/8-10/17)	5 games (10/8-10/17)
2010-11	4 games (1/2-1/8)	4 games (two times)	8 games (3/10-3/26)	4 games (3/10-3/17)
2011-12	7 games (11/28-12/10)	7 games (11/28-12/10)	8 games (12/13-12/28)	4 games (two times)
2012-13	7 games (3/14-3/27)	7 games (3/14-3/27)	3 games (four times)	3 games (two times)
2013-14	5 games (2/4-3/3)	8 games (11/1-11/17)	6 games (12/19-12/31)	6 games (12/19-12/31)
2014-15	6 games (1/27-3/9)	10 games (1/20-2/14)	6 games (1/3-1/13)	4 games (two times)
2015-16	6 games (3/19-3/29)	9 games (11/28-12/17)	8 games (1/23-2/13)	5 games (two times)
2016-17	12 games (12/4-12/27)	13 games (12/2-12/27)	4 games (3/23-3/28)	5 games (3/12-3/19)
2017-18	5 games (2/19-2/27)	7 games (3/16-3/29/18)	3 games (11/4-11/8)	3 games (11/4-11/8)
2018-19	5 games (two times)	8 games (2/21-3/7/19)	5 games (two times)	3 games (three times)

2019-2020 MINNESOTA WILD TEAM GUIDE imes our state. Our team. Our ice

ALLES OF A STATE OF THE PARTY O



## **ALL-TIME SWEATER NUMBERS**

## **ALL-TIME SWEATER NUMBERS**





## **RETIRED FOR WILD FANS (2000-01)**

Willie Mitchell (2001-06) Erik Reitz (2007-09) Mike Lundin (2011-12) Keith Ballard (2013-15) Anthony Bitetto (2018-19)

Ladislav Benysek (2000-02) Keith Carney (2006-08) Marek Zidlicky (2008-12) Charlie Coyle (2013-19)

Curtis Leschyshyn (2000-01) Brad Brown (2001-04) Shawn Belle (2005-06) Maxim Noreau (2009-10) Clayton Stoner (2010-14) Stu Bickel (2014-15) Mike Reilly (2015-18)

Brad Bombardir (2000-04) Kim Johnsson (2006-10) Greg Zanon (2010-12) Brett Clark (2012-13) Christian Folin (2013-17)

Lubomir Sekeras (2000-01) Travis Roche (2000-01) Mike Matteucci (2001-02) Jean-Guy Trudel (2002-03) Zbynek Michalek (2003-04) Erik Reitz (2006-07) Sean Hill (2007-08) Tomas Mojzis (2008-09) Greg Zanon (2009-10) Marco Scandella (2010-17) Ryan Murphy (2017-19) Ryan Donato (2018-19)

Cliff Ronning (2002-03) Erik Westrum (2005-06) Clayton Stoner (2009-10) Matt Cullen (2010-13: 2017-18) Jonathon Blum (2013-15) Chris Porter (2015-16) Chris Stewart (2016-17) Nico Sturm (2018-19)

Brent Burns (2003-11) Cody McCormick (2013-14)

Hnat Domenichelli (2002-03) Alexandre Daigle (2003-06) Mikko Koivu (2006-19)

Marian Gaborik (2000-09) Devin Setoguchi (2011-13) Jordan Schroeder (2014-17) Chris Stewart (2017-18) Matt Read (2018-19) 11

Kai Nurminen (2000-01) Pascal Dupuis (2000-07) Dominic Moore (2006-07) Chris Simon (2007-08) Owen Nolan (2008-10) John Madden (2010-11) Zach Parise (2012-19)

Matt Johnson (2000-04) Brian Rolston (2005-08) Craig Weller (2008-09) Chuck Kobasew (2009-11) David Jones (2015-16) Eric Staal (2016-19)

## Darby Hendrickson (2000-04)

Martin Havlat (2009-10) Darroll Powe (2012-13) Justin Fontaine (2013-16) Joel Eriksson Ek (2016-19)

15

J.J. Daigneault (2000-01) Andrew Brunette (2001-04: 2008-11) James Sheppard (2007-08) Dany Heatley (2011-14) Matt Hendricks (2018-19) 16

Steve McKenna (2000-01) Roman Simicek (2000-01) Bill Muckalt (2002-03) Steve Kelly (2007-08) Andrew Ebbett (2009-10) Brad Staubitz (2010-12) Jason Zucker (2011-19)

Filip Kuba (2000-06) Wyatt Smith (2006-07) Todd Fedoruk (2007-08) Petr Sykora (2009-10) Casev Wellman (2010-12) Nick Palmieri (2011-12) Torrey Mitchell (2012-14) Teemu Pulkkinen (2016-17) Marcus Foligno (2017-19)

18 Cam Stewart (2000-01)

Richard Park (2001-04) Mattias Weinhandl (2005-06) Adam Hall (2006-07) Colton Gillies (2008-09, 2010-12) Jake Dowell (2012-14) Ryan Carter (2014-16) Cal O'Reilly (2017-18) Jordan Greenway (2017-19)

19

Jeff Nielsen (2000-01) David Cullen (2001-02) Stephane Veilleux (2002-09, 2011-15) Andy Hilbert (2009-10) Patrick O'Sullivan (2010-11) Brett Bulmer (2011-12) Jarret Stoll (2015-16) Martin Hanzal (2016-17) Luke Kunin (2017-19)

Maxim Sushinsky (2000-01) Andrei Zyuzin (2002-06) Antti Miettinen (2008-11) Kurtis Foster (2011-12)

Ryan Suter (2012-19)

Cam Stewart (2000-02) Eric Chouinard (2003-04) Mikko Koivu (2005-06) Mark Parrish (2006-08) Kyle Brodziak (2009-15) Ryan White (2016-17) Eric Fehr (2018-19)

Stacy Roest (2000-02) Cal Clutterbuck (2007-13) Nino Niederreiter (2013-19)

Kevin Fiala (2018-19)

Pavel Patera (2000-01) Jason Marshall (2001-04) Scott Ferguson (2005-06) Jason Morgan (2006-07) Petr Kalus (2009-10) Cody Almond (2009-10) Eric Nystrom (2010-11) Jeff Taffe (2011-12) Sean Bergenheim (2014-15) Gustav Olofsson (2015-18) J.T. Brown (2018-19)

Antti Laaksonen (2000-04) Derek Boogaard (2005-10) Martin Havlat (2010-11) Matt Cooke (2013-15) Matt Dumba (2015-19)

25

Sergei Krivokrasov (2000-02) Rickard Wallin (2002-04) Randy Robitaille (2005-06) Eric Belanger (2007-10) Cam Barker (2010-11) Nick Johnson (2011-12) Jonas Brodin (2012-19)

26

Christian Matte (2000-01) Tony Virta (2001-02) Christoph Brandner (2003-04) Kurtis Foster (2005-09) Jaime Sifers (2009-10) Erik Christensen (2011-12) Matt Moulson (2013-14) Thomas Vanek (2014-16) Daniel Winnik (2017-18) Pontus Aberg (2018-19)

Sean O'Donnell (2000-01) Kyle Wanvig (2002-06) Joel Ward (2006-07) Cody Almond (2010-12) Mike Rupp (2012-14) Brett Sutter (2014-15) Zac Dalpe (2015-17) Kyle Quincey (2017-18)

Mike Matteucci (2000-01) Jeremy Stevenson (2002-03) Jason Weimer (2003-04) Todd White (2005-07) Peter Olvecky (2008-09) Matt Kassian (2010-12) Zenon Konopka (2012-14) Tyson Strachan (2015-16)

Jamie McLennan (2000-01) Josh Harding (2005-09) Jed Ortmever (2010-11) Jon DiSalvatore (2011-12) Jason Pominville (2012-17) Greg Patervn (2018-19)

30

Derek Gustafson (2000-01) Dwavne Roloson (2001-06) Ilva Bryzgalov (2013-14)

David Brumby (2000-01) Zac Bierk (2000-01) Derek Gustafson (2001-03) Dieter Kochan (2002-03) Miroslav Kopriva (2006-07) Wade Dubielewicz (2009-10) Matt Hackett (2011-13)

Brian Bonin (2000-01) Jason Marshall (2001-02) Marc Chouinard (2003-06) Niklas Backstrom (2006-16) Alex Stalock (2016-19)

Scott Pellerin (2000-01) Sergei Zholtok (2001-04) Petteri Nummelin (2006-08) John Curry (2013-15) Jordan Leopold (2014-15)

Jim Dowd (2000-04) Daniel Tiarngvist (2005-06) Aaron Voros (2007-08) Shane Hnidy (2009-10) Maxim Noreau (2010-11) David McIntyre (2011-12)

Manny Fernandez (2000-07)

Anton Khudobin (2009-11) Darcy Kuemper (2012-17)

Sylvain Blouin (2000-02) Alex Henry (2003-06) John Scott (2008-10) Chad Rau (2011-12) Michael Keranen (2015-16) Nick Seeler (2017-19)

37 Wes Walz (2000-08) Josh Harding (2009-15) Kyle Rau (2017-19) 38

Curtis Murphy (2002-03) Pavol Demitra (2006-08) Robbie Earl (2009-11) Steven Kampfer (2011-12)

Ladislav Benvsek (2000-01) Travis Roche (2000-01) Krystofer Kolanos (2008-09) Nate Prosser (2010-19)

40

Chris Armstrong (2000-01) Danny Irmen (2009-10) Devan Dubnyk (2014-19)

Martin Skoula (2005-09) Justin Falk (2009-11) Jed Ortmever (2011-12) Landon Ferraro (2017-18)

42 Andy Sutton (2000-02)

Drew Bagnall (2010-11) Pat Cannone (2016-17)

43

Warren Peters (2010-12) 44 Aaron Gavey (2000-02) Andrei Nazarov (2005-06)

Justin Falk (2011-13, 2014-15) Chris Stewart (2014-15) Tyler Graovac (2015-17) Matt Bartkowski (2018-19) 45

Peter Bartos (2000-01) Cam Barker (2009-10) Carson McMillan (2010-12, 2013-14)

46

Jared Spurgeon (2010-19) 47 Marc-Andre Bergeron (2008-09)

Chay Genoway (2011-12) Johan Larsson (2013) Christoph Bertschy (2015-18) Louie Belpedio (2017-19) 48

Guillaume Latendresse (2009-12)

49

Dan Fritsche (2008-09) Victor Rask (2018-19)

James Sheppard (2008-10)

Tyler Graovac (2014-15) Alex Tuch (2016-17)

Brett Bulmer (2013-14, 2015-16)

Nick Schultz (2001-12) Matt Dumba (2013-15)

56

Erik Reitz (2005-06) Erik Haula (2013-17) 59

Kris Fredheim (2011-12) Zack Mitchell (2016-18)

60 Jose Theodore (2010-11)

Carson Soucy (2017-18)

Charlie Coyle (2012-13) Kurtis Gabriel (2015-17) Tyler Ennis (2017-18)

64 Mikael Granlund (2012-19)

Tyler Cuma (2011-12) 67

Benoit Pouliot (2006-09)

71 Sebastien Bordeleau (2001-02)

Travis Roche (2003-04) 72

Kris Foucault (2011-12) 77 Lubomir Sekeras (2000-03)

Tom Gilbert (2011-13) Brad Hunt (2018-19) **79** 

Jarod Palmer (2011-12)

Marian Gaborik (2000-01) Justin Kloos (2017-18)

Matt Foy (2005-08) Branko Radivojevic (2006-08)

Pierre-Marc Bouchard (2002-13)



## **ALL-TIME ROSTER**

## **ALL-TIME ROSTER**



Aberg, Pontus (2018-19) Almond, Cody (2009-12) Armstrong, Chris (2000-01)

Backstrom, Niklas (2006-16) Bagnall, Drew (2010-11) Ballard, Keith (2013-15) Barker, Cam (2009-11) Bartkowski, Matt (2018-19) Bartos, Peter (2000-01) Belanger, Eric (2007-10) Belle, Shawn (2006-07) Belpedio, Louie (2017-19) Benysek, Ladislav (2000-03) Bergenheim, Sean (2014-15) Bergeron, Marc-Andre (2008-09) Bertschy, Christoph (2015-18) Bickel, Stu (2014-15) Bierk, Zac (2000-01) Bitetto, Anthony (2018-19) Blouin, Sylvain (2000-03) Blum, Jonathon (2013-15) Bombardir, Brad (2000-04) Bonin, Brian (2000-01) Boogaard, Derek (2005-10) Bordeleau, Sebastien (2001-02) Bouchard, Pierre-Marc (2002-13) Brandner, Christoph (2003-04) Brodin, Jonas (2012-19) Brodziak, Kyle (2009-15)

Cannone, Pat (2016-17) Carney, Keith (2006-08) Carter, Ryan (2014-16) Chouinard, Marc (2003-06) Chouinard, Eric (2003-04) Christensen, Erik (2011-12) Clark, Brett (2013) Clutterbuck, Cal (2007-13) Cooke, Matt (2013-15) Covle, Charlie (2012-19) Cullen, David (2001-02) Cullen, Matt (2010-13; 2017-18) Cuma, Tyler (2011-12) Curry, John (2013-15)

Brown, Brad (2001-04)

Bryzgalov, Ilya (2013-14)

Burns, Brent (2003-11)

Brunette, Andrew (2001-04, 2008-11)

Bulmer, Brett (2011-12, 2013-14, 2015-16)

Brown, J.T. (2018-19)

Daigle, Alexandre (2003-06) Daigneault, J.J. (2000-01) Dalpe, Zac (2015-17) Demitra, Pavol (2006-08) DiSalvatore, Jon (2011-12) Domenichelli, Hnat (2001-03) Donato, Ryan (2018-19) Dowd, Jim (2000-04) Dowell, Jake (2012-14) Dubielewicz, Wade (2009-10) Dubnyk, Devan (2014-19) Dumba, Matt (2013-19) Dupuis, Pascal (2000-07) Ε

Earl. Robbie (2009-11) Ebbett, Andrew (2009-10) Ennis, Tyler (2017-18) Eriksson Ek. Joel (2016-19)

Falk, Justin (2009-13, 2014-15) Fedoruk, Todd (2007-08) Fehr, Eric (2018-19) Ferguson, Scott (2005-06) Fernandez, Manny (2000-07) Ferraro, Landon (2017-18) Fiala, Kevin (2018-19) Foligno, Marcus (2017-19) Folin, Christian (2013-17) Fontaine, Justin (2013-16) Foster, Kurtis (2005-09, 2011-12) Foucault, Kris (2011-12) Fov. Matt (2005-08) Fredheim, Kris (2011-12) Fritsche, Dan (2008-09)

Gaborik, Marian (2000-09) Gabriel, Kurtis (2015-17) Gavey, Aaron (2000-02) Genoway, Chay (2011-12) Gilbert, Tom (2011-13) Gillies, Colton (2008-09, 2010-12) Granfund, Mikael (2012-19) Graovac, Tyler (2014-17) Greenway, Jordan (2017-19) Gustafson, Derek (2000-02)

Hall, Adam (2006-07) Hackett, Matt (2011-13) Hanzal, Martin (2016-17) Harding, Josh (2005-15) Haula, Erik (2013-17) Havlat, Martin (2009-11) Heatley, Dany (2011-14) Hendricks, Matt (2018-19) Hendrickson, Darby (2000-04) Henry, Alex (2003-06) Hilbert, Andy (2009-10) Hill. Sean (2007-08) Hnidy, Shane (2009-10) Hunt, Brad (2018-19)

## Irmen, Danny (2009-10)

Johnson, Nick (2011-12) Johnson, Matt (2000-04) Johnsson, Kim (2006-10) Jones, David (2015-16)

Kalus, Petr (2009-10)

Kampfer, Steven (2011-12) Kassian, Matt (2010-12) Kelly, Steve (2007-08) Keranen, Michael (2015-16) Khudobin, Anton (2009-11) Kloos, Justin (2017-18) Kohasew Chuck (2009-11) Kochan, Dieter (2002-03) Koivu, Mikko (2005-19) Kolanos, Krystofer (2008-09) Konopka, Zenon (2012-13) Krivokrasov, Sergei (2000-02) Kuba, Filip (2000-06) Kuemper, Darcy (2012-17) Kunin, Luke (2017-19)

Laaksonen, Antti (2000-04) Larsson, Johan (2013) Latendresse, Guillaume (2009-12) Leopold, Jordan (2014-15) Leschyshyn, Curtis (2000-01) Lundin, Mike (2011-12)

Madden, John (2010-11) Marshall, Jason (2001-04) Matte, Christian (2000-01) Matteucci, Mike (2001-02) McCormick, Cody (2013-14) McKenna, Steve (2000-01) McIntyre, David (2011-12) McLennan, Jamie (2000-01) McMillan, Carson (2010-12, 2013-14) Michalek, Zbvnek (2003-04) Miettinen, Antti (2008-11) Mitchell, Torrey (2012-14) Mitchell Willie (2000-06) Mitchell, Zack (2016-18) Moizis, Tomas (2008-09) Moore, Dominic (2006-08) Morgan, Jason (2006-07) Moulson, Matt (2013-14) Muckalt, Bill (2002-03) Murphy, Curtis (2002-03) Murphy, Ryan (2017-19)

Nazarov, Andrei (2005-06) Niederreiter, Nino (2013-19) Nielsen, Jeff (2000-01) Nolan, Owen (2008-10) Noreau, Maxim (2009-11) Nummelin, Petteri (2006-08) Nurminen, Kai (2000-01) Nystrom, Eric (2010-11)

O'Donnell, Sean (2000-01) Olofsson, Gustav (2015-18) Olvecky, Peter (2008-09) Ortmever, Jed (2010-12) O'Reilly, Cal (2017-18) O'Sullivan, Patrick (2010-11)

Palmer, Jarod (2011-12) Palmieri, Nick (2011-12) Parise, Zach (2012-19) Park, Richard (2001-04) Parrish, Mark (2006-08) Patera, Pavel (2000-01) Pateryn, Greg (2018-19) Peters, Warren (2010-12) Pellerin, Scott (2000-01) Pominville, Jason (2012-17) Porter. Chris (2015-16) Powe, Darroll (2011-13) Pouliot, Benoit (2006-10) Prosser, Nate (2009-19) Pulkkinen, Teemu (2016-17)

Quincey, Kyle (2017-18)

Radivojevic, Branko (2006-08) Rask, Victor (2018-19) Rau. Chad (2011-12) Rau, Kyle (2017-19) Read, Matt (2018-19) Reilly, Mike (2015-18) Reitz, Erik (2005-09) Robitaille, Randy (2005-06) Roche, Travis (2000-04) Roest, Stacy (2000-02) Roloson, Dwayne (2002-06) Rolston, Brian (2005-08) Ronning, Cliff (2002-03) Rupp, Mike (2012-14)

Scandella, Marco (2010-17) Schroeder, Jordan (2014-17) Schultz, Nick (2001-12) Scott, John (2008-10) Seeler, Nick (2017-19) Sekeras, Lubomir (2000-03) Setoguchi, Devin (2011-13) Sheppard, James (2007-10) Sifers, Jaime (2009-10) Simicek, Roman (2000-02) Simon, Chris (2007-08) Skoula, Martin (2005-09) Smith. Nathan (2009-10) Smith, Wyatt (2006-07) Soucy, Carson (2017-18) Spurgeon, Jared (2010-19) Staal, Eric (2016-19) Stalock, Alex (2016-19) Staubitz, Brad (2010-12) Stevenson, Jeremy (2002-04) Stewart, Cam (2000-01) Stewart, Chris (2014-15: 2016-18) Stoll, Jarret (2015-16) Stoner, Clayton (2009-14) Strachan, Tyson (2015-16) Sturm, Nico (2018-19) Suter, Ryan (2012-19) Sutter, Brett (2014-15) Sutton, Andy (2000-02) Sushinsky, Maxim (2000-01) Sykora, Petr (2009-10) Taffe, Jeff (2011-12) Theodore, Jose (2010-11) Tiarnovist, Daniel (2005-06) Trudel, Jean-Guy (2002-03) Tuch. Alex (2016-17)

Vanek, Thomas (2014-16) Veilleux, Stephane (2002-09, 2011-15) Virta, Tony (2001-02) Voros, Aaron (2007-08)

Walz. Wes (2000-08) Wallin, Rickard (2002-04) Wanvig, Kyle (2002-06) Ward, Joel (2006-07) Weinhandl, Mattias (2005-07) Weller, Craig (2008-09) Wellman, Casey (2009-12) Westrum, Erik (2005-06) White, Ryan (2016-17) White, Todd (2005-07) Wiemer, Jason (2003-04) Winnik, Daniel (2017-18)

Zanon, Greg (2009-12) Zholtok, Sergei (2001-04) Zidlickv. Marek (2008-12) Zucker, Jason (2011-19) Zyuzin, Andrei (2002-06)



# **ALL-TIME ROSTER BY COUNTRY**

#### **AUSTRIA (2)**

Brandner, Christoph (2003-04)

Vanek, Thomas (2014-16) **CANADA (133)** Alberta (26): Almond, Cody (2009-12) Belle, Shawn (2006-07) Brodziak, Kyle (2009-15) Christensen, Erik (2011-12) Domenichelli, Hnat (2001-03) Ennis, Tyler (2017-18) Fedoruk, Todd (2007-08) Ferguson, Scott (2005-06) Fontaine, Justin (2013-16) Foucault, Kris (2011-12) Johnson, Nick (2011-12) Kassian, Matt (2010-12) Kolanos, Krys (2008-09) McLennan, Jamie (2000-01) Roche, Travis (2000-04) Roest, Stacy (2000-02) Scott, John (2008-10) Setoguchi, Devin (2011-13) Smith, Nathan (2009-10) Spurgeon, Jared (2010-19) Staubitz, Brad (2010-12) Sutter, Brett (2014-15) Walz, Wes (2000-08) Wanvig, Kyle (2002-06) Weller, Craig (2008-09) British Columbia (19): Bombardir, Brad (2000-04) Bordeleau, Sebastien (2001-02) Bulmer, Brett (2011-12, 2013-14, 2015-16) Ebbett, Andrew (2009-10) Ferraro, Landon (2017-18) Fredheim, Kris (2011-12) Gillies, Colton (2008-12) Hunt, Brad (2018-19) Kelly, Steve (2007-08) Kobasew, Chuck (2009-11) Marshall, Jason (2001-04) Matteucci, Mike (2000-02) Mitchell, Willie (2000-06) Muckalt, Bill (2002-03) Ronning, Cliff (2002-03) Soucy, Carson (2017-18) Stoner, Clayton (2009-14) Voros, Aaron (2007-08)

Wiemer, Jason (2003-04) Zanon, Greg (2009-12) Manitoba (9)

Bagnall, Drew (2010-11) Barker, Cam (2009-11) Falk, Justin (2009-13, 2014-15) Fehr, Eric (2018-19) Genoway, Chay (2011-12) Hnidy, Shane (2009-10)

Leschyshyn, Curtis (2000-01) McMillan, Carson (2010-12, 2013-14) White, Ryan (2016-17) New Brunswick (1):

Pellerin, Scott (2000-01) Newfoundland (2): Brown, Brad (2001-04)

Morgan, Jason (2006-07) Nova Scotia (1): Sheppard, James (2007-10) Ontario (43):

Bierk, Zac (2000-01) Brunette, Andrew (2001-11) Burns, Brent (2003-11) Clutterbuck, Cal (2007-13) Cooke, Matt (2013-15) Cullen, David (2001-02) Cuma. Tyler (2011-12) Dalne, Zac (2015-17) Fernandez, Manny (2000-07) Foster, Kurtis (2005-12) Foy, Matt (2005-08) Gabriel, Kurtis (2015-17) Gavey, Aaron (2000-02)

Graovac, Tyler (2014-17)

Hackett, Matt (2011-13)

Henry, Alex (2003-06)

Johnson, Matt (2000-04) Jones, David (2015-16) Konopka, Zenon (2012-14) Madden, John (2010-11) McCormick, Cody (2013-14) McIntyre, David (2011-12) McKenna, Steve (2000-01) Mitchell, Zack (2016-18) Moore, Dominic (2006-08) Moulson, Matt (2013-14) Murphy, Ryan (2017-19) O'Donnell, Sean (2000-01) O'Reilly, Cal (2017-18) Porter, Chris (2015-16) Pouliot, Benoit (2006-10) Quincey, Kyle (2017-18) Read. Matt (2018-19) Robitaille, Randy (2005-06) Roloson, Dwayne (2001-06) Simon, Chris (2007-08) Staal, Eric (2016-19) Stewart, Cam (2000-01) Stewart, Chris (2014-15; 2016-18) Sutton, Andy (2000-02) Ward, Joel (2006-07) White, Todd (2005-07) Winnik, Daniel (2017-18) Saskatchewan (15): Armstrong, Chris (2000-01) Boogaard, Derek (2005-10) Clark, Brett (2012-13)

Dubielewicz, Wade (2009-10) Dubnyk, Devan (2014-19) Dumba, Matt (2013-19) Harding, Josh (2005-15) Kochan, Dieter (2002-03) Kuemper, Darcy (2012-17) Murphy, Curtis (2002-03) Peters, Warren (2010-12) Powe, Darroll (2011-13) Schultz, Nick (2001-12) Stoll, Jarret (2015-16) Strachan, Tyson (2015-16) Quebec (17): Belanger, Eric (2007-10)

Bergeron, Marc-Andre (2008-09) Blouin, Sylvain (2000-03) Bouchard, Pierre-Marc (2002-13) Chouinard, Marc (2003-06) Daigle, Alexandre (2003-06) Daigneault, J.J. (2000-01) Dupuis, Pascal (2000-07) Latendresse, Guillaume (2009-12) Matte, Christian (2000-01) Mitchell, Torrey (2012-14) Noreau, Maxim (2009-11) Pominville, Jason (2012-17) Scandella, Marco (2010-17) Theodore, Jose (2010-11) Trudel, Jean-Guy (2002-03)

#### Veilleux, Stephane (2002-15) CZECHOSLOVAKIA (18)

Bartos, Peter (2000-01) Benysek, Ladislav (2000-03) Demitra Pavol (2006-08) Gahorik Marian (2000-09) Hanzal Martin (2016-17) Havlat, Martin (2009-11) Kalus, Petr (2009-10) Kuba, Filip (2000-06) Michalek, Zbynek (2003-04) Mojzis, Tomas (2008-09) Olvecky, Peter (2008-09) Patera, Pavel (2000-01) Radivojevic, Branko (2006-08) Sekeras, Lubomir (2000-03) Simicek, Roman (2000-02) Skoula, Martin (2005-09) Zidlicky, Marek (2008-12) Sykora, Petr (2009-10)

FINLAND (11) Backstrom, Niklas (2006-16) Bergenheim, Sean (2014-15) Haula, Erik (2013-17)

Granlund, Mikael (2012-19)

Koivu, Mikko (2005-19) Laaksonen, Antti (2000-04) Miettinen, Antti (2008-11) Nummelin, Petteri (2006-08) Nurminen, Kai (2000-01) Pulkkinen, Teemu (2016-17) Virta, Tony (2001-02)

## **GERMANY (2)**

Heatley, Dany (2011-14) Sturm, Nico (2018-19)

## NORTHERN IRELAND (1)

Nolan, Owen (2008-10)

#### RUSSIA (7)

Bryzgalov, Ilya (2013-14) Khudobin, Anton (2009-11) Krivokrasov, Sergei (2000-02) Nazarov, Andrei (2005-06) Sushinsky, Maxim (2000-01) Zholtok, Sergei (2001-04) Zvuzin, Andrei (2002-06)

## **SOUTH KOREA (1)**

Park, Richard (2001-04)

#### SWEDEN (12)

Aberg, Pontus (2018-19) Brodin, Jonas (2012-19) Eriksson Ek, Joel (2016-19) Folin, Christian (2013-17) Johnsson Kim (2006-10) Keranen, Michael (2015-16) Larsson Johan (2012-13) Olofsson, Gustav (2015-18) Rask, Victor (2018-19) Tjarnqvist, Daniel (2005-06) Wallin, Rickard (2002-04) Weinhandl, Mattias (2005-07)

#### SWITZERLAND (3)

Bertschy, Christoph (2015-18) Fiala, Kevin (2018-19) Niederreiter, Nino (2013-19)

Stevenson, Jeremy (2002-04)

## **UNITED STATES (64)** Blum, Jonathon (2013-15)

California (4):

Wellman, Casey (2009-12) Zucker, Jason (2011-19) Connecticut (1): Sifers, Jaime (2009-10) Georgia (1): Chouinard, Eric (2003-04) Illinois (3): Belpedio, Louie (2017-19) Earl. Robbie (2009-11) Reilly, Mike (2015-18) Maine (1): DiSalvatore, Jon (2011-12) Massachusetts (2): Coyle, Charlie (2012-19) Donato, Ryan (2018-19) Michigan (6): Hall, Adam (2006-07) Hilbert, Andy (2009-10) Kampfer, Steven (2011-12) Pateryn, Greg (2018-19) Reitz, Erik (2005-09) Rolston, Brian (2005-08) Minnesota (27): Ballard, Keith (2013-15) Bickel, Stu (2014-15) Bonin, Brian (2000-01) Brown, J.T. (2018-19) Carter, Ryan (2014-16) Cullen, Matt (2010-13; 2017-18) Curry, John (2013-15) Gilbert, Tom (2011-13) Hendricks, Matt (2018-19) Hendrickson, Darby (2000-04) Hill, Sean (2007-08) Kloos, Justin (2017-18) Leopold, Jordan (2014-15) Lundin, Mike (2011-12) Nielsen, Jeff (2000-01

Palmer, Jarod (2011-12)

Parise, 7ach (2012-19) Parrish, Mark (2006-08) Prosser, Nate (2009-19) Rau, Chad (2011-12) Rau, Kyle (2017-19) Schroeder, Jordan (2014-17) Seeler, Nick (2017-19) Smith, Wyatt (2006-07) Stalock, Alex (2016-19) Taffe, Jeff (2011-12) Westrum, Erik (2005-06) Missouri (1): Kunin, Luke (2017-19) Nebraska (1): Ortmeyer, Jed (2010-12) New Jersey (1): Dowd. Jim (2000-04) New York (7): Bitetto, Anthony (2018-19) Cannone, Pat (2016-17) Foligno, Marcus (2017-19) Greenway, Jordan (2017-19) Nystrom, Eric (2010-11) Palmieri, Nick (2011-12) Tuch, Alex (2016-17) North Carolina (1): O'Sullivan, Patrick (2010-11) North Dakota (1): Irmen, Danny (2009-10) Ohio (2): Fritsche, Dan (2008-09) Rupp, Mike (2012-14) Oregon (1): Gustafson, Derek (2000-02) Pennsylvania (1): Matt Bartkowski (2018-19) Rhode Island (1): Carney, Keith (2006-08) Wisconsin (2): Dowell, Jake (2012-14) Suter, Ryan (2012-19)



# **RECORD BOOK**



TE	AM I
STREAKS	
LONGEST WINNING STREAK, SEASON	
12 - 12/4-12/29/16 At Home:	
8 - (2x), 12/5/06-1/2/07; 11/23-12/29/16	
On Road:	
12 - 2/18-4/9/15 LONGEST POINTS STREAK, SEASON	
13 - (12-0-1) 12/2-12/29/16	
At Home:	
13 - (10-0-3), 12/27/17-2/13/18	
On Road: 14 - (12-0-2) 12/2/16-1/31/17	
LONGEST WINLESS STREAK, SEASON	
12 - (0-9-3) 3/11-4/4/01	
At Home:	
8 - (0-5-3) 2/26-3/28/01 On Road:	
12 - (0-4-8) 12/18/03-1/31/04	
LONGEST LOSING STREAK, SEASON	
8 - 1/23-2/13/16	
At Home: 8 - 1/7-2/13/16	
On Road:	
8 - 10/3-10/26/09	
LONGEST SHUTOUT STREAK, SEASON 184:59 - 10/23-11/1/16	
184:39 - 10/23-11/1/16 At Home:	
157:40 - 3/29-4/7/07	
On Road:	
172:06 - 10/23-11/5/16	
MOST CONSECUTIVE GAMES WITHOUT BEING SHUT OUT 93 - 11/2/05-11/29/06	
At Home:	
72 - 1/12/04-11/29/06 On Road:	
54 - 11/2/05-12/27/06	
LONGEST SCORELESS STREAK, SEASON	
180:07 - 1/28-2/10/02	
At Home: 180:07 - 1/28-2/10/02	
On Road:	
168:48 - 3/3-3/14/01	
POINTS	
MOST POINTS, SEASON	
106 - 2016-17 (49-25-8)	

100 - 2010-17 (49-20-6)
At Home:
63 - 2006-07 (29-6-5)
On Road:
50 - (2x), last, 2016-17 (2
FEWEST POINTS, SEASON
68 - 2000-01 (25-39-18)
68 - 2000-01 (25-39-18)
68 - 2000-01 (25-39-18) At Home: 39 - 2018-19 (16-18-7) On Road:
68 - 2000-01 (25-39-18) <b>At Home:</b> 39 - 2018-19 (16-18-7)

#### WINS

MOST WI	NS, SEASON
49	- 2016-17
At Home:	
29	- 2006-07
On Road:	:
24	- 2014-15

ı	ORDS
r	EWEST WINS, SEASON (Full Seasons Only) 25 - 2000-01
A	t Home:
_	14 - 2x, last, 2001-02 In Road:
u	11 - 2x, last, 2003-04
F	EWEST GAMES TO 10 WINS, SEASON
	12 - 2006-07 (11/2/06)
F	EWEST GAMES TO 20 WINS, SEASON 30 - 2011-12 (12/10/11)
F	EWEST GAMES TO 30 WINS. SEASON
•	45 - 2016-17 (1/21/17)
F	EWEST GAMES TO 40 WINS, SEASON
	60 - 2016-17 (2/27/17)
	LOSSES
Ν	MOST LOSSES, SEASON 39 - 2000-01
A	t Home:
ſ	18 - 2018-19 In Road:
	26 - 2000-01
F	EWEST LOSSES, SEASON (Full Seasons Only)
۸	25 - 2016-17 t Home:
Н	6 - 2017-18
C	In Road:
	13 - 2016-17
R	SHOOTOUTS  MOST SHOOTOUT APPEARANCES. SEASON
IN	20 - 2011-12
A	t Home:
ſ	11 - 2006-07 In Road:
•	11 - 2011-12
١	NOST SHOOTOUT WINS, SEASON
Δ	11 - 2011-12 It Home:
	7 - 2006-07
C	In Road:
١	5 - 2x, last, 2013-14 MOST SHOOTOUT LOSSES, SEASON
	9 - 2011-12
A	t Home:
C	4 - 3x, last, 2013-14 In Road:
	6 - 2011-12
	MARGINS
ď	ARGEST MARGIN OF VICTORY

ь	- 5x, last, 12/11/18 in /-1 win vs. MIL
On Road:	:
7	- 1/15/15 in 7-0 win at BUF
LARGEST	MARGIN OF DEFEAT
7	- 3/20/11 in 8-1 loss vs. MTL
At Home:	
	- 3/20/11 in 8-1 loss vs. MTL
On Road:	
6	- 5x, last, 3/2/18 in 7-1 loss at COL

At Home:

## TFAM RE

At Home:

15 - 2/22/15 (6g-9a) in 3rd of 6-2 win vs. DAL **On Road:** 13 - 12/23/16 (5g-8a) in 2nd of 7-4 win at NYR

	TEAM
GOALS	
*DOES NOT INCLUDE SHOOTOUT GOALS MOST GOALS. SEASON	
263 - 2016-17	
At Home:	
137 - 2016-17 On Road:	
126 - 2016-17	
FEWEST GOALS, SEASON (Full Seasons Only)	
166 - 2011-12	
At Home: 87 - 2000-01	
On Road:	
72 - 2011-12	
MOST GOALS AGAINST, SEASON 239 - 2009-10	
At Home:	
117 - 2018-19	
On Road: 140 - 2017-18	
FEWEST GOALS AGAINST, SEASON (Full Seasons Only)	
178 - 2002-03	
<b>At Home:</b> 77 - 2006-07	
On Road:	
94 - 2003-04	
MOST 20-GOAL SCORERS, SEASON 5 - 2006-07	
MOST GOALS SCORED, GAME	
8 - 3x, last, 2/27/18 in 8-3 win vs. STL	
At Home: 8 - 2x, last, 2/27/18 in 8-3 win vs. STL	
On Road:	
8 - 3/25/04 in 8-2 win at CHI	
MOST GOALS SCORED AGAINST, GAME 8 - 3x, last, 3/20/11 in 8-1 loss vs. MTL	
At Home:	
8 - 3/20/11 in 8-1 loss vs. MTL	
On Road: 8 - 2x, last, 12/26/07 in 8-3 loss at DAL	
MOST GOALS SCORED BY BOTH TEAMS. GAME	
13 - 11/16/06 in 7-6 SO win at NSH	
At Home: 12 - 4/10/09 in 8-4 win vs. NSH	
On Road:	
13 - 11/16/06 in 7-6 SO win at NSH	
MOST GOALS, PERIOD	
6 - 2/22/15 in 3rd of 6-2 win vs. DAL At Home:	
6 - 2/22/15 in 3rd of 6-2 win vs. DAL	
On Road:	
5 - 12/23/16 in 2nd of 7-4 win at NYR MOST GOALS AGAINST, PERIOD	
5 - 5x, last, 1/3/15 in 2nd of 7-1 loss at DAL	
At Home:	
4 - 10x, last, 11/23/18 in 3rd of 4-2 loss vs. WPG On Road:	
5 - 5x, last, 1/3/15 in 2nd of 7-1 loss at DAL	
MOST GOALS BY BOTH TEAMS, PERIOD	
7 - 3x, last, 12/23/16 in 2nd of 7-4 win at NYR <b>At Home:</b>	
7 - 2/22/15 in 3rd of 6-2 win vs. DAL	
On Road:	
7 - 2x, last, 12/23/16 in 2nd of 7-4 win at NYR	

CORDS
ASSISTS
MOST ASSISTS, GAME
16 - 2/27/18 in 8-3 win vs. STL At Home:
16 - 2/27/18 in 8-3 win vs. STL
<b>On Road:</b> 14 - 3/25/04 in 8-2 win at CHI
MOST ASSISTS AGAINST, GAME
15 - 3/20/11 in 8-1 loss vs. MTL At Home:
15 - 3/20/11 in 8-1 loss vs. MTL On Road:
14 - 2x, last, 1/14/19 in 7-4 loss at PHI
MOST ASSISTS BY BOTH TEAMS, GAME 22 - 2x, last, 2/27/18 in 8-3 win vs. STL (MIN-16, STL-6)
At Home:
22 - 2/27/18 in 8-3 win vs. STL (MIN-16, STL-6) On Road:
22 - 11/16/06 in 7-6 SO win at NSH (MIN-11, NSH-11)
MOST ASSISTS, PERIOD 9 - 2/22/15 in 3rd of 6-2 win vs. DAL
At Home:
8 - 8x, last, 3/6/18 in 2nd of 6-2 win vs. CAR <b>On Road:</b>
9 - 2/22/15 in 3rd of 6-2 win vs. DAL
MOST ASSISTS AGAINST, PERIOD 10 - 3x, last, 10/27/14 in 3rd of 5-4 loss at NYR
At Home:
On Road:
10 - 3x, last, 10/27/14 in 3rd of 5-4 loss at NYR
MOST ASSISTS BY BOTH TEAMS, PERIOD 13 - 12/27/13 in 1st of 6-4 loss at WPG (MIN-6, WPG-7)
At Home: 12 - 4/4/17 in 1st of 5-3 win vs. CAR (MIN-6, CAR-6)
On Road:
13 - 12/27/13 in 1st of 6-4 loss at WPG (MIN-6, WPG-7)
POINTS MOST POINTS, GAME
24 - 2/27/18 in 8-3 win vs. STL
At Home: 24 - 2/27/18 in 8-3 win vs. STL
On Road: 22 - 3/25/04 in 8-2 win at CHI
22 - 3/25/04 in 8-2 win at CHI MOST POINTS AGAINST. GAME
23 - 2x, last, 3/20/11 in 8-1 loss vs. MTL
<b>At Home:</b> 23 - 3/20/11 in 8-1 loss vs. MTL
<b>On Road:</b> 22 - 12/26/07 in 8-3 loss at DAL
MOST POINTS BY BOTH TEAMS, GAME
34 - 11/16/06 in 7-6 SO win at NSH (MIN-17, NSH-17) <b>At Home:</b>
33 - 2/27/18 in 8-3 win vs. STL (MIN-24, STL-9)
<b>On Road:</b> 34 - 11/16/06 in 7-6 SO win at NSH (MIN-17, NSH-17)
MOST POINTS, PERIOD
15 - 2/22/15 (6g-9a) in 3rd of 6-2 win vs. DAL At Home:



## **RECORD BOOK**



#### **TEAM RECORDS**

#### MOST POINTS AGAINST, PERIOD 15 - 2x, last, 10/27/14 (5g-10a) in 3rd of 5-4 loss at NYR At Home:

12 - 3/20/11 (4g-8a) in 2nd of 8-1 loss vs. MTL On Road:

15 - 2x, last, 10/27/14 (5g-10a) in 3rd of 5-4 loss at NYR

The state of the s

MOST POINTS BY BOTH TEAMS, PERIOD 20 - 12/27/13 in 1st of 6-4 loss at WPG (MIN-9, WPG-11) At Home:

- 2x, last, 4/4/17 in 1st of 5-3 win vs. CAR (MIN-9, CAR-9) 18 On Road:

20 - 12/27/13 in 1st of 6-4 loss at WPG (MIN-9, WPG-11)

#### **SPECIAL TEAMS**

BEST POWER-PLAY PERCENTAGE, SEASON 21.0 - 2016-17 (47/224) At Home:

27.4 - 2016-17 (31/113)

On Road: 20.5 - 2018-19 (24/117)

LOWEST POWER-PLAY PERCENTAGE. SEASON

9.6 - 2000-01 (36/374)

At Home:

9.6 - 2000-01 (19/198) On Road: 9.7 - 2000-01 (17/176)

BEST PENALTY-KILL PERCENTAGE, SEASON

87.6 - 2008-09 (36/291)

At Home: 87.8 - 2014-15 (15/123)

On Road: 89.1 - 2008-09 (17/156)

LOWEST PENALTY-KILL PERCENTAGE, SEASON

77.9 - 2015-16 (159/204)

At Home: 78.8 - 2013-14 (24/113) On Road:

74.1 - 2015-16 (83/112)

MOST POWER-PLAY GOALS, SEASON

77 - 2005-06 At Home: 49 - 2006-07 On Road:

32 - 2008-09 FEWEST POWER-PLAY GOALS, SEASON (Full Seasons Only)

36 - 2000-01 At Home: 19 - 2000-01 On Road:

MOST POWER-PLAY GOALS AGAINST, SEASON

62 - 2001-02 At Home:

12 - 2014-15

28 - 2005-06 On Road: 35 - 2001-02

FEWEST POWER-PLAY GOALS AGAINST, SEASON (Full Seasons Only)

32 - 2014-15 At Home:

15 - 2x, last, 2016-17 On Road:

17 - 2014-15

MOST POWER-PLAY GOALS, GAME

5 - 3x, last, 11/29/08 in 6-2 win at NSH At Home:

- 2x, last, 2/7/06 in 5-1 win vs. LA On Road:

5 - 11/29/08 in 6-2 win at NSH

#### MOST POWER-PLAY GOALS AGAINST, GAME

4 - 1/30/10 in 5-2 loss at SJ At Home:

3 3x. last. 3/28/17 in 5-4 OT loss vs. WSH On Road:

4 - 1/30/10 in 5-2 loss at SJ MOST POWER-PLAY GOALS, PERIOD

4 - 12/14/07 in 2nd of 5-2 win at ANA

At Home: - 4x, last, 1/4/14 in 2nd of 5-3 win vs. WSH On Road:

4 - 12/14/07 in 2nd of 5-2 win at ANA MOST POWER-PLAY GOALS AGAINST, PERIOD

3 - 2x, last, 4/2/03 in 1st of 3-0 loss at CB.

At Home: 3

- 2/8/02 in 1st of 6-0 loss vs. COL On Road:

3 - 4/2/03 in 1st of 3-0 loss at CBJ MOST POWER-PLAY CHANCES, SEASON

453 - 2005-06 (77 PPGs, 17.0%) At Home: - 2005-06 (46 PPGs, 19.5%) 236 On Road:

- 2005-06 (31 PPGs, 14.3%) 217 FEWEST POWER-PLAY CHANCES, SEASON (Full Seasons Only)

224 - 2016-17 (47 PPGs, 21.0%) At Home:

113 - 2016-17 (31 PPGs, 27.4%) On Road: 108 - 2014-15 (12 PPGs, 11.1%)

MOST POWER-PLAY CHANCES. GAME

11 - 3x, last, 11/29/08 in 6-2 win at NSH At Home:

11 - 12/29/06 in 4-3 OT win vs. CBJ

On Road:

11 - 2x, last, 11/29/08 in 6-2 win at NSH

FEWEST POWER-PLAY CHANCES. GAME

0 - 13x, last, 12/29/18 in 3-1 win at WPG At Home:

0 - 4x. last. 12/18/18 in 4-0 loss vs. SJ On Road:

0 - 9x, last, 12/29/18 in 3-1 win at WPG

MOST CONSECUTIVE GAMES WITH A PP GOAL, SEASON 9 - 10/16-11/1/03

At Home: 10 - 10/25-12/17/05

On Road: 13 - 1/21-3/12/16

MOST CONSECUTIVE GAMES WITH A PP GOAL AGAINST, SEASON

9 - 2/10-2/26/19 At Home:

8 - 1/19-2/24/19 On Road:

8 - 2x, last, 11/14-12/12/10

MOST SHORT-HANDED GOALS, SEASON 13 - 2000-01

At Home: 10 - 2000-01 On Road: 7 - 2001-02

FEWEST SHORT-HANDED GOALS, SEASON (Full Seasons Only)

3 - 2007-08 At Home: 1 - 2x, last, 2016-17

On Road: 1 - 5x. last. 2018-19 **TEAM RECORDS** 

MOST SHORT-HANDED GOALS AGAINST, SEASON

14 - 2000-01 At Home:

7 - 2000-01 On Road: 9 - 2009-10

FEWEST SHORT-HANDED GOALS AGAINST, SEASON (Full Seasons Only)

3 - 2014-15 At Home:

1 - 4x, last, 2016-17

On Road: 0 - 2x, last, 2018-19

MOST SHORT-HANDED GOALS, GAME

2 - 3x. last, 10/26/17 in 6-4 win vs. NYI At Home:

2 - 2x, last, 10/26/17 in 6-4 win vs. NY On Road:

2 - 4/11/09 in 6-3 win at CBJ

MOST SHORT-HANDED GOALS AGAINST, GAME 2 - 2x. last. 2/14/09 in 5-3 loss vs. OTT

At Home: 2 - 2x, last, 2/14/09 in 5-3 loss vs. OTT

On Road: 1 - 63x, last, 3/31/18 in 4-1 loss at DAI

MOST SHORT-HANDED GOALS, PERIOD 2 - 11/26/00 in 2nd of 4-2 win vs. VAN

At Home-2 - 11/26/00 in 2nd of 4-2 win vs. VAN

On Road: 1 - 50x, last, 11/8/18 in 3rd of 3-1 win at LA

MOST SHORT-HANDED GOALS AGAINST, PERIOD 1 - 120, last, 4/2/19 in 2nd of 5-1 win vs. WPG

At Home-1 - 57x, last, 4/2/19 in 2nd of 5-1 win vs. WPG

On Road: 1 - 63x, last, 3/31/18 in 3rd of 4-1 loss at DAL

MOST TIMES SHORT-HANDED. SEASON

436 - 2005-06 (55 PPGA, 87.4%) At Home: 215 - 2005-06 (28 PPGA, 87.0%) On Road:

221 - 2005-06 (27 PPGA, 87.8%)

FEWEST TIMES SHORT-HANDED. SEASON (Full Seasons Only) 204 - 2015-16 (45 PPGA, 77.9%)

At Home: 92 - 2015-16 (16 PPGA, 82.6%) On Road:

111 - 2014-15 (17 PPGA, 84.7%)

MOST SHORT-HANDED SITUATIONS, GAME 10 - 3x. last. 10/21/10 in 4-2 win at EDM

At Home-9 3x, last, 10/13/18 in 5-4 OT loss vs. CAR

On Road: 10 - 3x, last, 10/21/10 in 4-2 win at EDM

MOST CONSECUTIVE GAMES WITH A SHORT-HANDED GOAL, SEASON

2 - 9x. last. 10/25-10/27/18 At Home:

2 - 2x, last, 10/25-10/27/18 On Road:

2 - 2x, last, 4/7-4/9/06 MOST CONSECUTIVE GAMES WITH A SHORT-HANDED GOAL AGAINST, SEASON

- 2x, last, 3/26-4/5/10 3 At Home:

- 10/15-10/20/00 3 On Road: 3 - 3/26-4/5/10

**PENALTY MINUTES** 

MOST PENALTY MINUTES, SEASON

1,209 - 2x, last, 2005-06 At Home: 591 - 2005-06

On Road: 681 - 2001-02

FEWEST PENALTY MINUTES, SEASON (Full Seasons Only) 545 - 2015-16

At Home: 264 - 2015-16 On Road:

281 - 2015-16

MOST PENALTY MINUTES. GAME 57 - (2x), last, 1/3/15 in 7-1 loss at DAL At Home-

54 - 3/28/08 in 4-0 win vs. VAN

On Road:

57 - (2x), last, 1/3/15 in 7-1 loss at DAL

MOST PENALTY MINUTES BY OPPONENT, GAME 69 - 4/8/11 in 3-1 win at EDM

At Home:

63 - 2/2/04 in 4-0 win vs. STL On Road:

69 - 4/8/11 in 3-1 win at EDM MOST PENALTY MINUTES BY BOTH TEAMS, GAME

122 - 4/8/11 in 3-1 win at FDM (MIN-53 FDM-69) At Home-

113 - 3/28/08 in 4-0 win vs. VAN (MIN-64, VAN-49)

On Road: 122 - 4/8/11 in 3-1 win at EDM (MIN-53, EDM-69)

MOST PENALTY MINUTES, PERIOD 51 - 1/3/15 in 2nd of 7-1 loss at DAL

At Home: 48 - 3/28/08 in 3rd of 4-0 win vs. VAN

On Road:

51 - 1/3/15 in 2nd of 7-1 loss at DAL

MOST PENALTY MINUTES BY OPPONENT, PERIOD 53 - 4/8/11 in 1st of 3-1 win at EDM

At Home:

44 2x, last, 2/9/12 in 3rd of 5-2 loss vs. VAN

On Road: 53 - 4/8/11 in 1st of 3-1 win at EDM

MOST PENALTY MINUTES BY BOTH TEAMS, PERIOD 100 - 4/8/11 in 1st of 3-1 win at EDM (MIN-47, EDM-53) At Home-

81 - 3/28/08 in 3rd of 4-0 win vs. VAN (MIN-48, VAN-33) On Road-100

Mary Control of the C

- 4/8/11 in 1st of 3-1 win at EDM (MIN-47, EDM-53) **PENALTIES** 

MOST PENALTIES. GAME 16 - 3/2/02 in 6-3 loss at VAN

At Home: 15 - 2/2/04 in 4-0 win vs. STL On Road.

16 - 3/2/02 in 6-3 loss at VAN

MOST PENALTIES BY OPPONENT, GAME 17 - 11/29/08 in 6-2 win at NSH At Home-

16 - 2x. last. 2/2/04 in 4-0 win vs. STL On Road:

17 - 11/29/08 in 6-2 win at NSH



## **RECORD BOOK**



#### **TEAM RECORDS**

#### MOST PENALTIES BY BOTH TEAMS, GAME

31 - 2/2/04 in 4-0 win vs. STL (MIN-15, STL-16) At Home:

31 - 2/2/04 in 4-0 win vs. STL (MIN-15, STL-16)

On Road: 25 - 2x, last, 11/29/08 in 6-2 win at NSH (MIN-9, NSH-16)

The state of the s

#### **FEWEST PENALTIES, GAME**

0 - 9x, last, 11/6/18 in 4-3 loss at SJ

At Home:

- 5x, last, 2/14/17 in 1-0 loss vs. ANA

On Road:

0 - 4x, last, 11/6/18 in 4-3 loss at SJ

#### FEWEST PENALTIES BY OPPONENT. GAME

7x, last, 11/12/15 in 3-2 OT win at CAR

At Home: U - 3/6/07 in 3-0 loss vs. SJ

On Road:

0 - 6x, last, 11/12/15 in 3-2 OT win at CAR

#### FEWEST PENALTIES BY BOTH TEAMS, GAME

0 - 11/30/13 in 3-2 loss at COL

At Home:

1 - 3/15/14 in 2-1 loss vs. CBJ (MIN-0, CBJ-1) On Road:

- 11/30/13 in 3-2 loss at COL 0

#### SHOTS

#### MOST SHOTS, SEASON

2,567 - 2018-19 At Home:

1,305 - 2014-15

On Road:

1,276 - 2018-19

#### FEWEST SHOTS, SEASON (Full Seasons Only)

1,954 - 2001-02

At Home:

965 - 2001-02

On Road:

981 - 2003-04

#### MOST SHOTS AGAINST, SEASON

2.625 - 2010-11

At Home: 1.244 - 2000-01

On Road:

1,403 - 2010-11

#### FEWEST SHOTS AGAINST, SEASON (Full Seasons Only)

2.265 - 2014-15

At Home: 1,035 - 2014-15

On Road:

1,091 - 2002-03

#### MOST SHOTS, GAME

48 - 3x. last, 12/27/18 in 5-2 loss at CHI At Home:

48 - 10/9/14 in 5-0 win vs. COL

On Road:

48 - 2x. last. 12/27/18 in 5-2 loss at CHI

#### MOST SHOTS AGAINST, GAME

57 - 10/13/18 in 5-4 OT loss vs. CAR

At Home:

57 - 10/13/18 in 5-4 OT loss vs. CAR On Road:

## 56 - 11/8/01 in 5-3 win at BOS

#### MOST SHOTS BY BOTH TEAMS, GAME

90 - 11/16/06 in 7-6 SO win at NSH (MIN-45, NSH-45)

- 11/16/06 in 7-6 SO win at NSH (MIN-45, NSH-45)

At Home: 90

On Road:

## 77 - 2/19/12 in 2-0 win vs. BOS (MIN-29, BOS-48)

#### FEWEST SHOTS, GAME

11 - 5x. last. 1/4/14 in 5-3 win vs. WSH At Home:

On Road:

11 - 2x. last, 1/4/14 in 5-3 win vs. WSH 11 - 3x. last 1/23/04 in 6-2 loss at ANA

#### FEWEST SHOTS AGAINST, GAME

13 - 1/18/03 in 1-0 loss vs. ANA At Home:

13 - 1/18/03 in 1-0 loss vs. ANA On Road:

#### 14 - 3x, last 10/15/13 in 4-1 loss at TOR FEWEST SHOTS BY BOTH TEAMS, GAME

- 2/15/04 in 2-1 loss vs. CGY (MIN-16, CGY-16) 32

At Home:

32 - 2/15/04 in 2-1 loss vs. CGY (MIN-16, CGY-16) On Road:

35 - 10/10/11 in 2-I loss at NYI (MIN-21, STL-14)

#### MOST SHOTS, PERIOD

24 - 2x, last, 2/6/16 in 2nd of 4-1 loss at STL

At Home:

24 - 2/3/15 in 2nd of 3-0 win vs. CHI

On Road:

- 11/22/06 in 2nd of 4-2 loss at MTL 22

#### MOST SHOTS AGAINST, PERIOD

25 - 2x, last, 1/22/11 in 2nd of 4-3 loss at SJ

At Home:

20 2x. last. 11/19/16 in 1st of 3-2 loss vs. COL

On Road:

- 2x, last, 1/22/11 in 2nd of 4-3 loss at SJ 25

#### MOST SHOTS BY BOTH TEAMS, PERIOD

- 11/19/16 in 1st of 3-2 loss vs COL (MIN-21, COL-20) 41 At Home:

41 - 11/19/16 in 1st of 3-2 loss vs COL (MIN-21, COL-20) On Road:

36

- 2x, last, 2/27/03 in 2nd of 6-3 win at MTL (MIN-21, MTL-15)

#### FEWEST SHOTS. PERIOD

0 - 2x, last, 1/10/19 in 3rd of 3-2 loss vs. WPG

At Home: 0 - 1/10/19 in 3rd of 3-2 loss vs. WPG

On Road:

0 - 11/08/01 in 3rd of 5-3 win at BOS

#### FEWEST SHOTS AGAINST. PERIOD

0 - 3x, last, 3/3/13 in 2nd of 4-2 win at EDM At Home:

0 - 2x. last. 3/31/09 in 3rd of 2-1 OT loss vs. VAN On Road: 0 - 3/3/13 in 2nd of 4-2 win at EDM

## FEWEST SHOTS BY BOTH TEAMS, PERIOD

4 - 10/18/05 in 3rd of 2-1 loss at ARI (MIN 2, ARI 2) At Home-

6 - 3/14/01 in 3rd of 1-0 loss vs. STL (MIN-5, STL-1) On Road:

- 10/18/05 in 3rd of 2-1 loss at ARI (MIN 2, ARI 2) 4

### **FASTEST GOALS**

### FASTEST GOAL FROM START OF GAME

0:10 2x. last. Jason Zucker. 4/6/17 in 4-3 win at COL At Home:

0:12 - 2x, last, Nino Niederreiter, 11/14/17 in 3-0 win vs. PHI On Road:

0:24

0:10 - 2x, last, Jason Zucker, 4/6/17 in 4-3 win at COL

- Todd Bertuzzi, 1/12/19 in 5-2 loss vs. DET

### FASTEST GOAL AGAINST FROM START OF GAME

0:07 - Mitchell Marner, 1/3/19 in 4-3 win at TOR At Home:

On Road: 0:07 - Mitchell Marner, 1/3/19 in 4-3 win at TOR

## **TEAM RECORDS**

#### FASTEST GOAL FROM START OF 2ND PERIOD:

0:09 - Brian Rolston, 11/30/07 in 3-2 OT win vs. STL At Home-

0:09 - Brian Rolston, 11/30/07 in 3-2 OT win vs. STL On Road-

0:12 - 2x, last, Andrew Brunette, 4/5/10 in 4-1 loss at EDM

FASTEST GOAL AGAINST FROM START OF 2ND PERIOD 0:11 - Brad Richards, 10/25/03 in 3-2 loss at TB

At Home-0.15- Alex Pietrangelo, 2/27/18 in 8-3 win vs. STL

On Road: 0:11 - Brad Richards, 10/25/03 in 3-2 loss at TB

### FASTEST GOAL FROM START OF 3RD PERIOD

0:08 Jason Zucker, 1/16/14 in 4-1 win vs. EDM At Home:

0:08

- Jason Zucker, 1/16/14 in 4-1 win vs. EDM On Road:

#### 0:21 - Ryan Suter, 3/20/14 in 4-3 OT loss at NJ FASTEST GOAL AGAINST FROM START OF 3RD PERIOD 0:07 - Trent Klatt, 11/26/00 in 4-2 win vs. VAN

At Home: 0:07 - Trent Klatt, 11/26/00 in 4-2 win vs. VAN

On Road: 0:09 - Patrick Marleau, 10/10/09 in 4-2 loss at SJ

#### FASTEST GOAL FROM START OF OVERTIME

0:12 - Mikael Granlund, 2/27/17 in 5-4 0T win vs. LA At Home:

- Mikael Granlund, 2/27/17 in 5-4 OT win vs. LA 0:12 On Road:

0:22 - Matt Dumba, 3/17/15 in 3-2 OT win at NSH

#### FASTEST GOAL AGAINST FROM START OF OVERTIME

0:21 - Oleg Tverdovsky, 12/8/00 in 1-0 OT loss vs. ANA

At Home: 0:21 - Oleg Tverdovsky, 12/8/00 in 1-0 OT loss vs. ANA

On Road:

0.23 - Dustin Brown, 4/5/18 in 5-4 OT loss at LA

## LATEST OVERTIME GOAL

4:55 - Marian Gaborik, 2/17/08 in 5-4 OT win vs. NSH At Home:

4:55 - Marian Gaborik, 2/17/08 in 5-4 OT win vs. NSH

On Road.

#### 4:46 - Mikko Koivu, 3/5/09 in 4-3 OT win at SJ

LATEST OVERTIME GOAL AGAINST 4:55 - Mathieu Perreault, 10/5/13 in 4-3 OT loss vs. ANA

At Home: 4:55

 Mathieu Perreault, 10/5/13 in 4-3 OT loss vs. ANA On Road:

#### 4:39 - Sami Salo, 10/22/11 in 3-2 OT loss at VAN

FASTEST TWO GOALS, INDIVIDUAL - Pierre-Marc Bouchard, 2/10/06, @18:51 & 19:07 in 1st of 0:16 6-3 win at EDM

At Home:

0:40 - Charlie Coyle, 1/11/14, @ 14:19 & 14:59 in 2nd of 4-2 loss vs. CÓL

On Road:

0:16 - Pierre-Marc Bouchard, 2/10/06, @18:51 & 19:07 in 1st of 6-3 win at EDM

#### FASTEST TWO GOALS AGAINST, INDIVIDUAL

- Stu Barnes, 10/19/03, @ 8:16 & 8:36 in 2nd of 3-1 loss 0:20 at DAL

At Home:

On Road:

0:20

0:42 - Brock Nelson, 12/29/17, @ 0:55 & 1:37 in 3rd of 6-4 win vs. NYI

- Stu Barnes, 10/19/03, @ 8:16 & 8:36 in 2nd of 3-1 loss

at DAI

#### FASTEST TWO GOALS, TEAM

0:03 - Jim Dowd & Richard Park, 1/21/04, @ 19:44 & 19:47 in 3rd of 4-2 win vs. CHI

#### At Home:

0:03 - Jim Dowd & Richard Park, 1/21/04, @ 19:44 & 19:47 in 3rd of 4-2 win vs. CHI

#### On Road:

- Mattias Weinhandl & Wes Walz. 4/15/06. @ 7:37 & 7:48 in 3rd of 4-3 OT loss at DAL

#### FASTEST TWO GOALS AGAINST, TEAM

- 2x, last, Filip Forsberg & Kevin Fiala, 4/1/17 @ 17:21 & 17:31 in 2nd of 3-0 loss at NSH

#### At Home:

0:10 Scott Mellanby & Sergei Varlamov, 12/02/01 @ 6:42 & 6:52 in 2nd of 4-4 OT tie vs. STL

#### On Road:

0:10 - Filip Forsberg & Kevin Fiala, 4/1/17 @ 17:21 & 17:31 in 2nd of 3-0 loss at NSH

#### FASTEST TWO GOALS, BOTH TEAMS

- Nick Foligno (CBJ) & Mikael Granlund (MIN), 1/5/16. @ 19:44 & 19:46 in 3rd of 4-2 win at CBJ

#### At Home: - Matt Dumba (MIN) & Vernon Fiddler (DAL), 11/1/14, 0:08

@ 13:14 &13:22 in 2nd of 4-1 win vs. DAL On Road: Nick Foligno (CBJ) & Mikael Granlund (MIN), 1/5/16,

#### @ 19:44 & 19:46 in 3rd of 4-2 win at CBJ FASTEST THREE GOALS, INDIVIDUAL

11:12 - Parise, 3/24/16 @ 5:21, 6:07 & 16:33 in 1st of 6-2 win vs. CGY

#### At Home: 11:12 - Parise, 3/24/16 @ 5:21, 6:07 & 16:33 in 1st of 6-2 win

vs. CGY On Road:

- Latendresse, 1/16/10 @ 17:35 of 2nd, 10:36 & 14:43 in

- Alex Ovechkin (WSH), 2/11/16, @ 2:14, 5:21 & 14:55 of

#### 3rd of 6-4 loss @ ARI FASTEST THREE GOALS AGAINST, INDIVIDUAL

10:39 Max Pacioretty (MTL), 11/19/13, @ 2:57, 10:06 & 13:36 of 2nd of 6-2 loss at MTL At Home:

#### 12:41

17:08

2nd in 4-3 loss vs. WSH On Road: 10:39 Max Pacioretty (MTL), 11/19/13, @ 2:57, 10:06 & 13:36 of

#### 2nd of 6-2 loss at MTL

**FASTEST THREE GOALS. TEAM** - Cal Clutterbuck, Chad Rau and Kyle Brodziak, 1/21/12, @ 13:37, 13:51 & 14:36 of 2nd of 5-2 win vs. DAL

#### At Home: 0:59

@ 13:37, 13:51 & 14:36 of 2nd of 5-2 win vs. DAL On Road: 1:41 - Andrei Zyuzin, Wes Walz and Matt Johnson, 3/25/04,

- Cal Clutterbuck, Chad Rau and Kyle Brodziak, 1/21/12,

## @ 7:27, 7:47 & 9:08 of 1st of 8-2 win at CHI

FASTEST THREE GOALS AGAINST, TEAM - Todd Bertuzzi, Trevor Letowski & Ed Jovanovski, 11/02/02 @ 9:24, 9:51 & 10:32 of 1st of 4-2 loss vs. VAN

Todd Bertuzzi, Trevor Letowski & Ed Jovanovski, 11/02/02

#### At Home: 1:08

@ 9:24, 9:51 & 10:32 of 1st of 4-2 loss vs. VAN On Road: 1:31 - Trevor Daley, Tom Wandell & Mike Ribiero. 3/11/11 @15:52, 17:05 & 17:23 of 2nd of 4-0 loss at DAL

Service of the second service 


## **TEAM RECORDS**

#### FASTEST THREE GOALS, BOTH TEAMS

0:17 - Ryan Carter and Nino Niederreiter (MIN), Zemgus Girgensons (BUF), 11/13/14, @ 6:07, 6:14, & 6:24 of 1st of 6-3 win vs. BUF

#### At Home:

0:17 - Rvan Carter and Nino Niederreiter (MIN), Zemgus Girgensons (BUF), 11/13/14, @ 6:07, 6:14, & 6:24 of 1st of 6-3 win vs. BUF

#### On Road:

0:35 Ales Kotalik and Stu Barnes (BUF), Antti Laaksonen (MIN), 12/28/02. @ 18:29. 18:46. & 19:04 of 3rd of 4-3 win at

#### FASTEST FOUR GOALS, TEAM

5:07 - Zach Parise, Nino Niederreiter, Thomas Vanek and Zach Parise, 10/8/15, @ 5:07, 7:05, 9:18 & 10:14 of 3rd of 5-4 win at COL

#### At Home:

5:20 - Andrew Brunette, Alexandre Daigle, Filip Kuba and Antti Laaksonen, 1/16/04, @ 8:33, 12:00, 12:30 & 13:53 of 3rd of 4-2 win vs. PIT

## On Road:

5:07 - Zach Parise, Nino Niederreiter, Thomas Vanek and Zach Parise, 10/8/15, @ 5:07, 7:05, 9:18 & 10:14 of 3rd of 5-4 win at COL

#### FASTEST FOUR GOALS AGAINST, TEAM

- Ladislav Nagy, Landon Wilson, Denis Pederson and Daymond Langkow, 4/12/02 @ 11:23, 11:42, 13:16 & 13:59 of 2nd of 7-1 loss at ARI

#### At Home:

10:17 - Brandon Yip, Patric Hornqvist and Mike Fisher (2), 1/31/12 @ 9:22, 16:39, 17:00 & 19:39 of 3rd in 5-4 loss

#### On Road:

2:36 - Ladislav Nagy, Landon Wilson, Denis Pederson & Daymond Langkow, 4/12/02 @ 11:23, 11:42, 13:16 & 13:59 of 2nd of 7-1 loss at ARI

#### FASTEST FOUR GOALS, BOTH TEAMS

1:03 - Patrick Marleau, 2x (SJ) & Martin Hanzal, Charlie Coyle (MIN), 3/21/17 @ 17:57, 18:30, 18:45 & 19:00 in 2nd of 3-2 win vs. SJ

#### At Home:

- Patrick Marleau, 2x (SJ) & Martin Hanzal, Charlie Coyle (MIN), 3/21/17 @ 17:57, 18:30, 18:45 & 19:00 in 2nd of 3-2 win vs. SJ

#### On Road:

2:47 - Cliff Ronning, Marian Gaborik, Antti Laaksonen (MIN) & Jaroslav Modry (LA), 11/04/02 @ 17:07, 18:21, 18:51 & 19:54 of 3rd of 5-2 win at LA

## INDIVIDUAL RECORDS

#### **GAMES PLAYED**

#### MOST GAMES PLAYED, CAREER

973 - Mikko Koivu, 2005-19

#### By Left Wing

489 - Andrew Brunette, 2001-04, 2008-11

## By Center

973 - Mikko Koivu 2005-19

#### By Right Wing

565 - Pierre-Marc Bouchard, 2002-13 By Defenseman

## 743 - Nick Schultz, 2001-12 MOST CONSECUTIVE GAMES PLAYED

## 316 - Charlie Coyle, 2013-18

MOST GAMES PLAYED, SEASON

- 82 Marcus Foligno, 2018-19
  - Mikko Koivu, 2017-18; 2015-16; 2006-07 - Eric Staal, 2017-18; 2016-17

  - Jason Zucker, 2017-18
  - Charlie Coyle, 2016-17; 2015-16; 2014-15
  - Nino Niederreiter, 2016-17; 2015-16
  - Mikael Granlund, 2015-16
- Jason Pominville 2014-15, 2013-14
- Kyle Brodziak, 2013-14; 2011-12; 2009-10
- Matt Cooke, 2013-14
- Dany Heatley, 2011-12
- Darroll Powe, 2011-12
- Eric Nystrom, 2010-11
- Greg Zanon, 2010-11
- Andrew Brunette, 2010-11: 2009-10: 2003-04: 2002-03
- Antti Miettinen, 2008-09
- James Sheppard, 2008-09
- Brent Burns, 2007-08
- Pierre-Marc Bouchard, 2006-07 - Branko Radivojevic, 2006-07
- Nick Schultz, 2006-07
- Wes Walz. 2005-06: 2000-01
- Brian Rolston, 2005-06
- Antti Laaksonen, 2002-03: 2001-02: 2000-01
- Jim Dowd, 2001-02

#### By Defenseman

- 82 Jonas Brodin, 2018-19
  - Jared Spurgeon, 2018-19
- Ryan Suter, 2018-19; 2016-17; 2015-16; 2013-14
- Matt Dumba, 2017-18
- Greg Zanon, 2010-11
- Brent Burns, 2007-08
- Nick Schultz, 2006-07

#### **By Rookie**

81 - Jordan Greenway, 2018-19

#### GOALS

OUR STATE. OUR TEAM. OUR ICE. imes 2019-2020 Minnesota wild team guide

### MOST GOALS, CAREER

219 - Marian Gaborik, 2000-09 By Left Wing

167 - Zach Parise, 2012-19 **Bv Center** 

201 - Mikko Koivu, 2005-19

By Right Wing 219 - Marian Gaborik, 2000-09

By Defenseman

#### 70 - Jared Spurgeon, 2010-19 MOST GOALS, SEASON

- Eric Staal, 2017-18 Marian Gaborik, 2007-08

#### By Left Wing

34 - Brian Rolston, 2005-06

#### By Center

42 - Eric Staal, 2017-18

#### By Right Wing

- Marian Gaborik, 2007-08

## INDIVIDUAL RECORDS

#### By Defenseman

17 - Brent Burns, 2010-11

#### By Rookie

18 - Marian Gaborik, 2000-01

#### MOST GOALS, GAME

5 - Marian Gaborik, 12/20/07 vs. NYR

### By Defenseman

3 - Ryan Suter, 1/4/14 vs. WSH

### By Rookie

3 - Justin Fontaine, 1/9/14 at ARI

#### By Rookie in his NHL debut

1 - 7x, last, Joel Eriksson Ek, 10/22/16 at NJ

#### MOST GOALS AGAINST, GAME

4 - Dustin Brown, 4/5/18 at LA

#### MOST GOALS, PERIOD

3 - 2x, last, Jason Zucker, 11/9/17 at MTL (3rd)

#### MOST GOALS AGAINST, PERIOD

3 - 3x, last, Alex Ovechkin, 2/11/16 vs. WSH (2nd)

#### MOST GOALS AT HOME, SEASON

28 - Marian Gaborik, 2007-08 By Defenseman

10 - Brent Burns, 2007-08

#### By Rookie

9 - 3x, last, Cal Clutterbuck, 2008-09

#### MOST GOALS ON ROAD, SEASON

22 - Marian Gaborik, 2002-03 By Defenseman

11 - Brent Burns, 2010-11 By Rookie

#### 11 - Marian Gaborik, 2000-01

MOST POWER-PLAY GOALS, CAREER 59 - Mikko Koivu, 2005-19; Marian Gaborik, 2000-09

#### By Defenseman 26 - Jared Spurgeon, 2010-19; Brent Burns, 2003-11

MOST POWER-PLAY GOALS, SEASON 15 - Brian Rolston, 2005-06

#### By Defenseman

10 - Marek Zidlickv. 2008-09

#### By Rookie

6 - 2x, last, Kurtis Foster, 2005-06

#### MOST POWER-PLAY GOALS, GAME

2 - 36x, last, Matt Dumba, 12/11/18 vs. MTL

#### MOST POWER-PLAY GOALS AGAINST, GAME

3 - Alex Ovechkin, 3/28/17 vs. WSH

#### MOST POWER-PLAY GOALS, PERIOD

2 - 12x, last, Ryan Suter, 1/4/14 vs. WSH (2nd)

#### MOST POWER-PLAY GOALS AGAINST, PERIOD

2 - 5x, last, Alex Ovechkin, 3/28/17 vs. WSH (2nd)

#### MOST SHORT-HANDED GOALS, CAREER 14 - Wes Walz, 2000-07

#### MOST SHORT-HANDED GOALS, SEASON 7 - Wes Walz. 2000-01

MOST SHORT-HANDED GOALS, GAME

#### Several times, last, Charlie Coyle, 12/11/18 vs. MTI MOST SHORT-HANDED GOALS AGAINST, GAME

Several times, last, Jacob Trouba, 4/2/19 vs. WPG

#### MOST SHORT-HANDED GOALS, PERIOD

1 - Several times, last, Charlie Coyle, 12/11/18 vs. MTL (2nd)

#### MOST SHORT-HANDED GOALS AGAINST, PERIOD

1 - Several times, last, Jacob Trouba, 4/2/19 vs. WPG (2nd)

#### MOST GAME-WINNING GOALS, CAREER 43 - Marian Gaborik, 2000-09 By Defenseman

13 - Jared Spurgeon, 2010-19

- Brent Burns, 2003-11

#### MOST GAME-WINNING GOALS, SEASON

#### 8 - 4x. last. Eric Staal, 2016-17 By Defenseman

4 - 3x, last, Matt Dumba, 2017-18

#### MOST OVERTIME GOALS, CAREER

5 - 2x, Brent Burns, 2003-11; Mikko Koivu, 2005-19

#### By Defenseman

5 - Brent Burns, 2003-11

#### MOST OVERTIME GOALS, SEASON

3 - Marian Gaborik, 2007-08

## By Defenseman

2 - 3x, last, Matt Dumba, 2017-18

#### FEWEST GAMES TO 20 GOALS

33 - Marian Gaborik, 2002-03

#### LONGEST GOAL-SCORING STREAK

6 - Nino Niederreiter (7g), 11/14-11/24/17

#### - Brian Rolston (6g), 1/21-2/5/08

## ASSISTS

#### MOST ASSISTS, CAREER 487 - Mikko Koivu, 2005-19

By Left Wing 202 - Andrew Brunette, 2001-04; 2008-11

## By Center

487 - Mikko Koivu, 2005-19

#### By Right Wing 241 - Pierre-Marc Bouchard, 2002-13

By Defenseman

#### 258 - Ryan Suter, 2012-19 By Goaltender

7 - Devan Dubnyk, 2014-19

## MOST ASSISTS, SEASON

50 - Pierre-Marc Bouchard, 2007-08

#### By Left Wing 48 - Andrew Brunette, 2001-02

**Bv Center** 

#### 49 - Mikko Koivu, 2009-10 By Right Wing

50 - Pierre-Marc Bouchard, 2007-08

#### By Defenseman 45 - Ryan Suter, 2017-18

By Goaltender 3 - Devan Dubnyk, 2017-18

## - Manny Fernandez, 2005-06

21 - Filip Kuba, 2000-01

#### MOST ASSISTS, GAME 4 - 7x. last. Jason Zucker, 2/27/18 vs. STL

By Defenseman

#### 3 - 14x, last, Ryan Suter, 12/13/18 vs. FLA By Rookie

**Bv** Rookie

3 - 4x, last, Joel Eriksson Ek, 10/25/16 at BOS

#### By Rookie in NHL debut 2 - Louie Belpedio, 4/7/18 at SJ

By Goaltender 1 - 24x, last, Devan Dubnyk, 3/22/19 at WSH

#### MOST ASSISTS BY OPPONENT, GAME 5 - Aleksander Barkov, 3/8/19 at FLA

MOST ASSISTS, PERIOD 3 - 4x, last, Charlie Coyle, 12/23/16 at NYR (2nd)

#### MOST ASSISTS BY OPPONENT, PERIOD

3 - 10x, last, Evgenii Dadonov, 3/8/19 at FLA (1st) MOST ASSISTS AT HOME, SEASON

#### 34 - Mikko Koivu, 2009-10

By Defenseman 28 - Ryan Suter, 2018-19

#### By Rookie 13 - Marian Gaborik, 2000-01

## **RECORD BOOK**



## INDIVIDUAL RECORDS

MOST ASSISTS ON ROAD, SEASON

28 - Pierre-Marc Bouchard, 2007-08 By Defenseman

24 - Ryan Suter, 2015-16

By Rookie

11 - Nick Johnson, 2011-12

MOST POWER-PLAY ASSISTS, CAREER

185 - Mikko Koivu, 2005-19

By Defenseman

96 - Ryan Suter, 2012-19

MOST POWER-PLAY ASSISTS, SEASON

24 - Pierre-Marc Bouchard, 2005-06

By Defenseman

22 - Ryan Suter, 2017-18

By Rookie

12 - Kurtis Foster, 2005-06

LONGEST ASSIST STREAK

8 - Jim Dowd (9a), 2/27-3/17/02

#### **POINTS**

This state of the state of the

MOST POINTS, CAREER

688 - Mikko Koivu (201g-487a), 2005-19

336 - Zach Parise (167g-169a), 2012-19

688 - Mikko Koivu (201g-487a), 2005-19 By Right Wing

437 - Marian Gaborik (219g-218a), 2000-09

By Defenseman

302 - Ryan Suter (44g-258a), 2012-19

By Goaltender

7 - Devan Dubnyk, (7a), 2014-19

MOST POINTS, SEASON

83 - Marian Gaborik (42g-41a), 2007-08

79 - Brian Rolston (34g-45a), 2005-06 By Center

76 - Eric Staal (42g-34a), 2017-18

By Right Wing

83 - Marian Gaborik (42g-41a), 2007-08

By Defenseman

51 - Rvan Suter (8g-43a), 2015-16; (6g-45a), 2017-18

By Goaltender

3 - Devan Dubnyk (3a), 2017-18

- Manny Fernandez (3a), 2005-06

By Rookie

36 - Marian Gaborik (18g-18a), 2000-01

MOST POINTS, GAME

6 - Marian Gaborik (2g-4a), 10/26/02 at ARI

- Marian Gaborik (5g-1a), 12/20/07 vs. NYR

By Defenseman

4 - Matt Dumba (1g-3a), 3/29/18 vs. DAL

By Rookie

3 - 8x, last, Nick Seeler (1g-2a), 11/3/18 at STL

By Rookie in his NHL debut 2 - Louie Belpedio (2a), 4/7/18 at SJ

By Goaltender 1 - 24x, last, Devan Dubnyk (1a), 3/22/19 at WSH

MOST POINTS BY OPPONENT, GAME

5 - 5x, last, Aleksander Barkov (5a), 3/8/19 at FLA MOST POINTS, PERIOD

3 - 31x, last, Matt Dumba (1g-2a), 3/29/18 vs. DAL (2nd)

MOST POINTS AGAINST, PERIOD

4 - Vaclav Prospal (3g-1a) 1/23/04 at ANA (3rd)

MOST POINTS AT HOME, SEASON

51 - Marian Gaborik (28g-23a), 2007-08

By Defenseman

- Ryan Suter (1g-28a), 2018-19; Ryan Suter (3g-26a), 29

**Bv** Rookie

20 - Marian Gaborik (7g-13a), 2000-01

MOST POINTS ON ROAD, SEASON

36 - 2x, last, Mikko Koivu (10g-26a), 2010-11

By Defenseman

25 - Ryan Suter (1g-24a), 2015-16

By Rookie

16 - Marian Gaborik (11g-5a), 2000-01

MOST POWER-PLAY POINTS, CAREER

244 - Mikko Koivu (59g-185a), 2005-19

By Defenseman

114 - Ryan Suter (18g-96a), 2012-19

MOST POWER-PLAY POINTS, SEASON

34 - Brian Rolston (13g-21a), 2006-07

By Defenseman

25 - Marek Zidlicky (10g-15a), 2008-09

By Rookie

18 - Kurtis Foster (6g-12a), 2005-06

MOST SHORT-HANDED POINTS, CAREER

24 - Mikko Koivu (10g-14a), 2005-19

MOST SHORT-HANDED POINTS, SEASON

9 - Wes Walz (7g-2a), 2000-01

LONGEST POINT STREAK

12 - Mikael Granlund (5g-12a), 1/12-2/4/17

7 - Matt Dumba (5g-5a), 11/13-11/27/18; Ryan Suter (1g-

8a), 2/26-3/10/13 MOST POINTS IN TWO CONSECUTIVE GAMES

7 - 4x, last, Jason Zucker (1g-6a), 2/25-2/27/18

MOST POINTS IN THREE CONSECUTIVE GAMES

10 - Eric Staal (6g-4a), 2/23-2/27/18

MOST POINTS IN FOUR CONSECUTIVE GAMES

11 - Eric Staal (7g-4a), 2/22-2/27/18

MOST MULTI-POINT GAMES, CAREER

150 - Mikko Koivu, 2005-19

By Left Wing

68 - Andrew Brunette, 2001-04, 2008-11

By Center

150 Mikko Koivu, 2005-19

By Right Wing

114 - Marian Gaborik, 2000-09

By Defenseman

58 - Ryan Suter, 2012-19

MOST MULTI-POINT GAMES, SEASON

22 - Marian Gaborik, 2005-06 By Left Wing

20 - Brian Rolston, 2005-06

By Center

20 - Mikko Koivu, 2009-10

By Right Wing 22 - Marian Gaborik, 2005-06

By Defenseman

12 - Rvan Suter, 2018-19

By Rookie

- Kurtis Foster, 2005-06

OUR STATE. OUR TEAM. OUR ICE. imes 2019-2020 Minnesota wild team guide

## INDIVIDUAL RECORDS

#### SHOTS

MOST SHOTS, CAREER

2,196 - Mikko Koivu, 2005-19

By Defenseman

1,028 - Ryan Suter, 2012-19

MOST SHOTS, SEASON

305 - Brian Rolston, 2006-07 By Defenseman

188 - Ryan Suter, 2015-16 By Rookie

179 - Marian Gaborik, 2000-01

MOST SHOTS, GAME

11 - Zach Parise, 1/171/9 vs. ANA; Brian Rolston, 10/27/06 vs. ANA

By Defenseman

9 - Matt Dumba, 1/2/16 at TB

By Rookie

8 - Cal Clutterbuck, 4/7/09 vs. DAL

MOST SHOTS BY OPPONENT, GAME

12 - 3x, last, Patrick Kane, 1/15/17 at CHI

## **PENALTY MINUTES**

MOST PENALTY MINUTES. CAREER

698 - Matt Johnson, 2000-04

By Defenseman By Goaltender

333 - Willie Mitchell, 2001-06

36 - Manny Fernandez, 2000-07

MOST PENALTY MINUTES, SEASON 201 - Matt Johnson, 2002-03

By Defenseman

148 - Jason Marshall. 2001-02 **Bv Goaltender** 

12 - Devan Dubnyk, 2017-18

- Manny Fernandez, 2006-07 By Rookie

158 - Derek Boogaard, 2005-06

MOST PENALTY MINUTES, GAME

39 - Stu Bickel, 1/3/15 at DAL

By Defenseman 39 - Stu Bickel, 1/3/15 at DAL

By Rookie

20 - Matt Kassian, 1/22/06 at CHI

By Goaltender

4 - 5x, last, Devan Dubnyk, 1/6/18 at COL MOST PENALTY MINUTES BY OPPONENT, GAME

27 - Jody Shelley, 3/24/04 at Columbus

MOST PENALTY MINUTES, PERIOD 39 - Stu Bickel, 1/3/15 at DAL (2nd)

MOST PENALTY MINUTES, BY OPPONENT, PERIOD

27 - Jody Shelley, 3/24/04 at Columbus (2nd)

HIGHEST PLUS/MINUS. CAREER

+68 - Mikko Koivu, 2005-19 By Defenseman

+59 - Ryan Suter, 2012-19

HIGHEST PLUS/MINUS. SEASON

+34 - Ryan Suter & Jason Zucker, 2016-17 By Forward

+34 - Jason Zucker, 2016-17 By Rookie

+14 - Erik Haula, 2013-14 HIGHEST PLUS/MINUS, GAME

+5 - 4x, last, Greg Pateryn, 11/3/18 in 5-1 win at STL

+5 - 3x, Greg Pateryn, 11/3/18 in 5-1 win at STL

#### TIME ON ICE

MOST TIME ON ICE. CAREER

18,861 - Mikko Koivu, 2005-19 By Forward

18.861 - Mikko Koivu. 2005-19

MOST TIME ON ICE, SEASON

2,411 - Ryan Suter, 2013-14

By Forward

1,717 - Dany Heatley, 2011-12

MOST TIME ON ICE, GAME 36:51 - Rvan Suter, 11/7/13 vs. WSH

By Forward 28:07 - Brian Rolston, 12/7/06 vs. CGY

HIGHEST TIME ON ICE AVERAGE, CAREER (min. 50 games)

27:51 - Ryan Suter, 2012-19

By Forward 20:33 - Brian Rolston, 2005-08

HIGHEST TIME ON ICE AVERAGE, SEASON (min. 50 games)

29:25 - Ryan Suter, 2013-14

By Forward

21:29 - Mikko Koivu. 2008-09 **REAL-TIME STATS** 

MOST HITS, SEASON 356 - Cal Clutterbuck, 2008-09

MOST HITS, GAME 12 - Cal Clutterbuck, 11/24/10 in 6-1 loss vs. PHI

MOST BLOCKED SHOTS, SEASON 212 - Greg Zanon, 2010-11

MOST BLOCKED SHOTS, GAME

#### 9 - Jared Spurgeon, 10/11/14 in 3-0 win at COL GOALTENDING

MOST GAMES PLAYED, CAREER

409 - Niklas Backstrom, 2006-16

MOST GAMES PLAYED, SEASON

71 - Niklas Backstrom, 2008-09

By Rookie

41 - Niklas Backstrom, 2006-07 MOST CONSECUTIVE GAMES PLAYED

38 - Devan Dubnyk, 1/15-4/7/15

MOST GAMES STARTED, CAREER

391 - Niklas Backstrom, 2006-16

MOST CONSECUTIVE STARTS

38 - Devan Dubnyk, 1/15-4/7/15 MOST MINUTES PLAYED, CAREER

23.248 - Niklas Backstrom, 2006-16

MOST MINUTES PLAYED, SEASON

4,088 - Niklas Backstrom 2008-09 By Rookie 2,227 - Niklas Backstrom, 2006-07

MOST WINS, CAREER

194 - Niklas Backstrom, 2006-16 MOST WINS, SEASON

40 - Devan Dubnyk, 2016-17 By Rookie

23 - Niklas Backstrom, 2006-07 LONGEST WINNING STREAK

10 - Devan Dubnyk, 12/4-12/29/16

LONGEST POINT STREAK, CAREER 18 - Niklas Backstrom (13-0-5), 3/7/08-10/27/08

LONGEST POINT STREAK, SEASON 14 - Devan Dubnyk (12-0-2), 11/23-12/29/16

The state of the s

MOST LOSSES. CAREER

142 - Niklas Backstrom, 2006-16



## RECORD BOOK & ATTENDANCE

## YEAR-BY-YEAR RESULTS



M. Johnson, 177

D. Boogaard, 158

D. Boogaard, 120

A. Voros, 142

D. Boogaard, 87

D. Boogaard, 105

B. Staubitz, 173

C. Clutterbuck, 103

Z. Konopka, 117

#### INDIVIDUAL RECORDS

#### MOST LOSSES, SEASON

28 - Devan Dubnyk, 2018-19

#### LONGEST LOSING STREAK

9 - Devan Dubnyk, 1/12-2/11/16

MOST TIES/OVERTIME LOSSES, CAREER

50 - Niklas Backstrom, 2006-16

MOST TIES/OVERTIME LOSSES, SEASON

11 - Dwayne Roloson, 2003-04

MOST GOALS ALLOWED, CAREER

962 - Niklas Backstrom, 2006-16

MOST GOALS ALLOWED, SEASON

163 - Devan Dubnyk, 2018-19 MOST GOALS ALLOWED. GAME

8 - Josh Harding, 12/26/07 at DAL

MOST GOALS ALLOWED, PERIOD

5 - 4x, last, Darcy Kuemper, 10/27/14 at NYR (3rd)

LOWEST GOALS-AGAINST AVERAGE, CAREER (min. 75 games)

2.28 - Dwayne Roloson, 2001-06

LOWEST GOALS-AGAINST AVERAGE, SEASON (min. 25 games)

1.66 - Josh Harding, 2013-14

1.16 - Josh Harding, 2006-07 (7 games)

HIGHEST SAVE PERCENTAGE, CAREER (min. 75 games)

.920 - Devan Dubnyk, 2014-19

HIGHEST SAVE PERCENTAGE, SEASON (min. 25 games)

.936 - Devan Dubnyk, 2014-15

.960 - Josh Harding, 2006-07 (7 games)

HIGHEST WINNING PERCENTAGE, CAREER (min. 25 games)

.616 - Devan Dubnyk, 2014-19

MOST SHUTOUTS, CAREER

28 - Niklas Backstrom 2006-16

MOST SHUTOUTS, SEASON

8 - Niklas Backstrom, 2008-09

**Bv** Rookie

2 - Darcy Kuemper, 2013-14

#### LONGEST SHUTOUT STREAK

195:54 - Devan Dubnyk, 11/8-11/16/17 (5 games)

LONGEST HOME SHUTOUT STREAK

142:47 - Niklas Backstrom, 4/3-4/7/07 (3 games)

LONGEST ROAD SHUTOUT STREAK

170:23 - Devan Dubnyk, 10/25-11/5/16 (3 games)

MOST SHOTS FACED, CAREER

11,283 - Niklas Backstrom, 2006-16

MOST SHOTS FACED, SEASON

2,059 - Niklas Backstrom, 2008-09

MOST SHOTS FACED, GAME

57 - Devan Dubnyk, 10/13/18 vs. CAR

MOST SAVES. CAREER

10,321 - Niklas Backstrom, 2006-16

MOST SAVES, SEASON

1,900 - Niklas Backstrom, 2008-09

MOST SAVES, GAME

53 - Dwayne Roloson, 11/8/01 at BOS

MOST SAVES AGAINST, GAME 46 - Collin Delia, 12/27/18 at CHI

MOST SAVES. PERIOD

24 - Devan Dubnyk, 10/19/18 at DAL (2nd)

#### MOST SAVES AGAINST, PERIOD

- Brian Elliot, 2/6/16 at STL (2nd)

- Corey Crawford, 2/3/15 vs. CHI (2nd)

## ALL-TIME ATTENDANCE

## ALL-TIME REGULAR SEASON ATTENDANCE

SEASON	GAMES	ATT	AVG	SELLOUTS
2000-01	41	751,472	18,239	41
2001-02	41	756,596	18,453	41
2002-03	41	758,536	18,501	41
2003-04	41	759,776	18,531	41
2005-06	41	761,614	18,575	41
2006-07	41	760,280	18,543	41
2007-08	41	761,288	18,568	41
2008-09	41	761,288	18,568	41
2009-10	41	755,055	18,416	41
2010-11	40	720,508	18,013	25
2011-12	41	728,683	17,772	16
2012-13	24	451,075	18,795	22
2013-14	41	758,729	18,506	34
2014-15	41	779,974	19,023	41
2015-16	40	762,481	19,062	40
2016-17	41	781,879	19,070	41
2017-18	41	780,501	19,037	41
2018-19	41	775,216	18,907	41
TOTALS	719	13,364,951	18,588	670

Minnesota sold out every regular season game played at Xcel Energy Center in 2018-19, including 18 home games with over 19,000 fans. The Wild begins the 2019-20 season on a 229-game regular season sellout streak, dating back to Dec. 5, 2013 and has sold out all 34 playoff games in franchise history. Regular-season attendance has topped 750,000 in 15 of the team's 18 seasons. Minnesota sold out its 600th game in franchise history (including preseason and playoffs) on April 9, 2016. The Wild sold out the first 409 games in team history, including 369 regular season games, 27 preseason contests and 13 playoff games. The club's sellout streak of 409 games was the third-longest recorded sellout streak in NHL history behind Colorado (487) and Detroit (452). The official capacity of Xcel Energy Center for Minnesota Wild games is 17,954. The largest crowd ever to see a Wild game at Xcel Energy Center is 19,416 on May 16, 2014, in Game Three of the Western Conference Semifinal Series against the Chicago Blackhawks. During the 2000-01 campaign, Minnesota set an NHL expansion team attendance record when it drew 751,472 fans in 41 regular season home dates.

		100			VACOU STATE	Carlo de Maria de Maria
				YEAR-BY-YEAR RE	SULTS	
SEASON	RECORD	PTS	DIV/CONF RANK	HEAD COACH	ATTENDANCE	NOTES
2000-01	25-39-18	68	5th/14th	Jacques Lemaire	751,472	Inaugural season
2001-02	26-35-21	73	5th/12th	Jacques Lemaire	756,596	
2002-03	42-29-11	95	3rd/6th	Jacques Lemaire	758,536	Western Conference Finals
2003-04	30-29-23	83	5th/10th	Jacques Lemaire	759,776	
2004-05			_	NHL SEASON CANCELLED DI	JE TO WORK STOPPAGE —	
2005-06	38-36-8	84	5th/11th	Jacques Lemaire	761,614	
2006-07	48-26-8	104	2nd/7th	Jacques Lemaire	760,280	Western Conference Quarterfinals
2007-08	44-28-10	98	1st/3rd	Jacques Lemaire	761,288	First-Ever Division Championship
2008-09	40-33-9	89	3rd/9th	Jacques Lemaire	761,288	
2009-10	38-36-8	84	4th/13th	Todd Richards	755,055	400th consecutive sellout (3/7/10)
2010-11	39-35-8	86	3rd/12th	Todd Richards	720,508	
2011-12	35-36-11	81	4rd/12th	Mike Yeo	728,683	
2012-13	26-19-3	55	2nd/8th	Mike Yeo	451,075	Western Conference Quarterfinals
2013-14	43-27-12	98	4th/7th	Mike Yeo	758,729	Western Conference Semifinals
2014-15	46-28-8	100	4th/6th	Mike Yeo	779,974	Western Conference Semifinals
2015-16	38-33-11	87	5th/8th	Mike Yeo/John Torchetti	762,481	Western Conference Quarterfinals
2016-17	49-25-8	106	2nd/2nd	Bruce Boudreau	781,879	Western Conference Quarterfinals
2017-18	45-26-11	101	3rd/4th	Bruce Boudreau	780,501	Western Conference Quarterfinals
2018-19	37-36-9	83	7th/11th	Bruce Boudreau	775,216	
	YEAR-BY-YEAR OFFENSIVE LEADERS					
SEASON	6	GOALS		ASSISTS	POINTS	PIM
2000-01	M. Gaborik W.	, D. Hend Walz, 18	rickson	L. Sekeras, 23	M. Gaborik, 36	M. Johnson, 137
2001-02	M. G	aborik, 3	0	A. Brunette, 48	A. Brunette, 69	M. Johnson, 183
2002-03	M. G	aborik, 3	0	M. Gaborik, 35	M. Gaborik, 65	M. Johnson, 201

NHL SEASON CANCELLED DUE TO WORK STOPPAGE

A. Daigle, 31

B. Rolston, 45

P. Demitra, 39

P. Bouchard, 50

M. Koivu, 47

M. Koivu, 49

M. Koivu, 45

M. Koivu, 32

R. Suter, 28

A. Daigle, 51

B. Rolston, 79

P. Demitra, B. Rolston, 64

M. Gaborik, 83

M. Koivu, 67

M. Koivu, 71

M. Havlat, M. Koivu, 62

D. Heatley, 53

Z. Parise, 38

J. Pominville, 30	M. Koivu, 43	J. Pominville, 60	C. Stoner, 84
Z. Parise, 33	J. Pominville, R. Suter, 36	Z. Parise, 62	M. Scandella, 56
Z. Parise, 25	R. Suter, 43	M. Koivu, 56	R. Carter, 48
E. Staal, 28	M. Granlund, 43	M. Granlund, 69	C. Stewart, 94
E. Staal, 42	M. Granlund, 46	E. Staal, 76	M. Foligno, 72
Z. Parise, 28	R. Suter, 40	Z. Parise, 61	N. Seeler, 64
	YEAR-BY-YEAR GOALTEN	IDING LEADERS	
WINS	GOALS AGAINST AVG.	SAVE PERCENTAGE	SHUTOUTS
M. Fernandez, 19	M. Fernandez, 2.24	M. Fernandez, .920	M. Fernandez, 4
D. Roloson, 14	D. Roloson, 2.68	D. Roloson, .901	D. Roloson, 5
D. Roloson, 23	D. Roloson, 2.00	D. Roloson, .927	D. Roloson, 4
D. Roloson, 19	D. Roloson, 1.88	D. Roloson, .933	D. Roloson, 5
	- NHL SEASON CANCELLED	DUE TO WORK STOPPAGE —	
M. Fernandez, 30	M. Fernandez, 2.29	M. Fernandez, .919	M. Fernandez, J. Harding, D. Roloson, 1
N. Backstrom, 23	N. Backstrom, 1.97*	N. Backstrom, .929*	N. Backstrom, 5
N. Backstrom, 33	N. Backstrom, 2.31	N. Backstrom, .920	N. Backstrom, 4
N. Backstrom, 37	N. Backstrom, 2.33	N. Backstrom, .923	N. Backstrom, 8
N. Backstrom, 26	N. Backstrom, 2.72	N. Backstrom, .903	N. Backstrom, 2
N. Backstrom, 22	N. Backstrom, 2.66	N. Backstrom, J. Theodore, .916	N. Backstrom, 3
N. Backstrom, 19	N. Backstrom, 2.43	N. Backstrom, .919	N. Backstrom, 4
N. Backstrom, 26	N. Backstrom, 2.48	N. Backstrom, .909	N. Backstrom, 2
J. Harding, 18	J. Harding, 1.65*	J. Harding, .933*	J.Harding/I. Bryzgalov, 3
D. Dubnyk, 27	D. Dubnyk, 1.78	D. Dubnyk, .936	D. Dubnyk, 5
D. Dubnyk, 32	D. Dubnyk, 2.33	D. Dubnyk, .918	D. Dubnyk, 5
D. Dubnyk, 40	D. Dubnyk, 2.25	D. Dubnyk, .923	D. Dubnyk, 5
D. Dubnyk, 35	D. Dubnyk, 2.52	D. Dubnyk, .918	D. Dubnyk, 5
D. Dubnyk, 31	D. Dubnyk, 2.54	D. Dubnyk, .913	D. Dubnyk, 2
	Z. Parise, 33 Z. Parise, 25 E. Staal, 28 E. Staal, 42 Z. Parise, 28 WINS M. Fernandez, 19 D. Roloson, 14 D. Roloson, 19 M. Fernandez, 30 N. Backstrom, 23 N. Backstrom, 33 N. Backstrom, 37 N. Backstrom, 26 N. Backstrom, 26 N. Backstrom, 19 N. Backstrom, 19 N. Backstrom, 19 D. Dubnyk, 27 D. Dubnyk, 32 D. Dubnyk, 35 D. Dubnyk, 35	Z. Parise, 33   J. Pominville, R. Suter, 36	Z. Parise, 33   J. Pominville, R. Suter, 36   Z. Parise, 62   Z. Parise, 25   R. Suter, 43   M. Koivu, 56   E. Staal, 28   M. Granlund, 43   M. Granlund, 69   E. Staal, 42   M. Granlund, 46   E. Staal, 76   Z. Parise, 28   R. Suter, 40   Z. Parise, 61

2003-04

2004-05

2005-06

2006-07

2007-08

2008-09

2009-10

2010-11

2011-12

2012-13

A. Daigle, 20

M. Gaborik, 38

B. Rolston, 31

M. Gaborik, 42

0. Nolan, 25

A. Brunette, G. Latendresse, 25

M. Havlat, 22

D. Heatley, 24

Z. Parise, 18



# **TEAM RECORDS**

# TEAM RECORDS



	TOP OVER	ALL RECORDS	
WINS		POINTS	
49	2016-17	106	2016-17
48	2006-07	104	2006-07
46	2014-15	101	2017-18
45	2017-18	100	2014-15
44	2007-08	98	Two Times
	TOP HOM	E RECORDS	
WINS		POINTS	
29	2006-07	63	2006-07
27	2017-18	62	2017-18
27	2016-17	57	2013-14
26	2013-14	56	2016-17
25	Three Times	55	2007-08
	TOP AWA	Y RECORDS	
WINS		POINTS	
24	2014-15	50	2016-17
22	2016-17	50	2014-15
21	2018-19	44	2018-19
	2010-11	40	2010-11

19	Two Times	43	2007-08	
	TOP OVERTIME/S	HOOTOUT REC	ORDS	
	2006-07			
13	2011-12	37	2011-12	
11	2013-14	34	2013-14	
10	2009-10	28	2009-10	
9	2007-08	28	2007-08	
TOP MONTHLY RECORDS				

TUP MUNITLY NEGUNDO				
WINS	POINTS			
12 December 2016	25December 2016			
11 March 2015	23February 2015			
11 February 2015	22March 2015			
11 March 2013	22March 2013			
11 November 2011	22November 2011			
TOP OCTORER RECORDS				

TOP OCTOBEN NECONDA			
WINS		POINTS	
		18	2006
8	2002	18	2002
7	2018	16	2018
7	2015	16	2015
7	2007	16	2007
	TOP NOVEM	BER RECORDS	
WINS		POINTS	

22....

.....Two Times

J	2013	۷۰	ZU13
8	2017	17	2017
8	2008	16	2008
7	Five Times	16	2001
	TOP DECEM	BER RECORDS	
12	2016	25	2016
10	2009	20	2015
9	2015	20	2009

. Three Times

TOP JANUARY RECORDS				
WINS		POINTS		
10	2017	21	2017	
9	2014	19	2014	
8	2019	16	Four Times	
8	2011			
7	Six Times			

TOP FEBRUARY RECORDS				
WINS				
11	2015	23	2015	
9	2018	20	2018	
8	2017	18	2007	
8	2011	17	2017	
8	2007	17	2011	
	TOD MADE	PU DECODING		

TOP MARCH RECORDS				
WINS		POINTS		
11	2015	22	2015	
11	2013	22	2013	
10	2016	22	2007	
10	2007	21	2016	
9	2003	20	2003	
	TOD ADDII	DECODING		

TOP APRIL RECORDS				
WINS		POINTS		
5	2013	11	2013	
4	2017	9	2014	
4	2014	9	2006	
4	2009	8	2017	
4	2006	8	2009	

	<u>TOP RECORDS VS. W</u>	<u>/estern con</u>	<u>iference</u>
WINS		POINTS	
42	2006-07	92	2006-07
40	2007-08	88	2007-08
34	2005-06	75	2005-06
33	2010-11	72	2010-11
31	2016-17	67	Two Times

TUP KEGUKUS VS. EASTEKN GUNFEKENGE				
WINS		POINTS		
	2017-18	44	2017-18	
18	2016-17	39	2016-17	
17	2014-15	38	2013-14	
17	2013-14	37	2014-15	
14	Two Times	32	2018-19	

TUP KEGURUS VS. PACIFIC DIVISION			
WINS		POINTS	
14	2016-17	30	
12	2017-18	30	2016-17
12	2014-15	29	2013-14
12	2013-14	25	Four Times
12	2002-03		

T	<u>'OP RECORDS VS</u>	<u>. Central div</u>	/ISION
WINS		POINTS	
17	2016-17	38	2014-15
17	2014-15	37	2016-17
14	2015-16	33	2015-16
14	2013-14	31	2013-14
13	Two Times	28	2018-19

	TOP RECORDS VS. METROPOLITAN DIVISION			
WINS	S	POINTS		
10	2017-18	23	2017-18	
8	2013-14	19	2013-14	
7	2014-15	14	2014-15	
5	Three Times	13	2018-19	
		*	2016-17	

TOP RECORDS VS. ATLANTIC DIVISION			
13	2016-17	27	2016-17
10	2017-18	23	2014-15
10	2014-15	21	2017-18
9	2018-19	19	2018-19
9	2013-14	19	2013-14
T	OD DECODDO DDE AL	OTAD/OLVMDIC	DDCAV

TOP RECORDS PRE-ALL-STAR/OLYMPIC BREAK				
WINS		POINTS		
32	2016-17	69	2016-17	
31	2013-14	69	2013-14	
30	2009-10	64	2009-10	
29	2005-06	63	2005-06	
28	2007-08	59	Two Times	
TOD DEPODDE DOCT_ALL_CTAD/OLVMDLP DDEAV				

TOP RECORDS POST-ALL-STAR/OLYMPIC BREAK				
		POINTS		
			2014-15	
23	2006-07	50	2006-07	
19	2017-18	44	2017-18	
17	2016-17	40	2008-09	
17	2008-09	39	2007-08	
-	TOD DECORDE IN	ONE COAL C	AMEC	

TUP KEGUKUS IN UNE-GUAL GAMES			
WINS		PCT.	
25	2006-07	.667 (24-12)	2009-10
24	2013-14	.619 (13-5-3)	2012-13
24	2009-10	.568 (25-19)	2006-07
23	2011-12	.568 (21-16)	2002-03
23	2007-08	.561 (23-18)	2007-08.
		THE COST CAME	

	I OP KEGUKUS IN	I WU-GUAL GAN	IE9
WINS		PCT.	
14	2001-02	.619 (13-8)	2017-18
13	2017-18	.600 (12-8)	2016-17
12	2016-17	.600 (12-8)	2016-17
12	2010-11	.600 (9-6)	2013-14
12	2005-06	.579 (11-8)	Two Times

TOP RECORDS IN THREE-GOAL GAMES			
WINS	PCT.		
20	2017-18	.818 (18-4)	2016-17
18	2016-17	.773 (17-5)	2006-07
17	2006-07	.750 (12-4)	2005-06
14	2015-16	.688 (11-5)	2003-04
14	2014-15	.643 (9-5)	2007-08

	TOP RECORDS WHEN SCORING FIRST			
WINS		PCT.	_	
	2007-08	.875 (31-4-1)	2002-03	
35	2016-17	.855 (36-4-5)	2007-08	
35	2014-15	.846 (31-4-4)	2010-11	
33	2015-16	.800 (30-6-4)	2017-18	
31	Three Times	.783 (18-4-1)	2012-13	

J1	111166 1111163	./03 (10-4-1)	
TOP	RECORDS WHEN O	IPPONENT SCORES F	IRST
WINS		PCT.	
20	2011-12	.488 (18-19-4)	2006-0
18	2006-07	.440 (15-20-7)	2017-1
17	2018-19	.412 (14-17-3)	2016-1
15	2017-18	.385 (20-26-6)	2011-1
14	2016-17	.384 (13-23-7)	2008-0



# **ALL-TIME LEADERS**

# ALL-TIME LEADERS



AMPHILL THE PROPERTY OF THE PARTY.	Controller in controller	La Charles Manners and American	TO THE PERSON NAMED IN COLUMN		A delivered by the second		
GAMES	PENALTY MINUTES	SHORT-HANDED ASSISTS	EVEN-STRENGTH POINTS	MULTI-GOAL GAMES	FACEOFF WIN % (MIN. 1,000)	LOSSES	SHUTOUTS
973 Mikko Koivu	698 Matt Johnson	14 Mikko Koivu	420 Mikko Koivu	41 Marian Gaborik	56.2 Stacy Roest	142 Niklas Backstrom	28 Niklas Backstrom
743 Nick Schultz	564 Mikko Koivu	8 Nick Schultz	284 Marian Gaborik	23 Zach Parise	53.7 Mikko Koivu	102 Manny Fernandez	22 Devan Dubnyk
591 Jared Spurgeon	544 Derek Boogaard	7 Wes Walz	235 Zach Parise	17 Mikko Koivu	53.6 Matt Cullen	98 Devan Dubnyk	15 Dwayne Roloson
565 Pierre-Marc Bouchard	337 Cal Clutterbuck	6 Ryan Suter	217 Mikael Granlund	16 Eric Staal	53.1 Marc Chouinard	71 Dwayne Roloson	12 Manny Fernandez
531 Ryan Suter	333 Willie Mitchell	5 Jared Spurgeon	214 Pierre-Marc Bouchard	15 Jason Zucker	52.2 Eric Belanger	59 Josh Harding	10 Josh Harding
502 Marian Gaborik	325 Brent Burns	Antti Laaksonen	211 Charlie Coyle	14 Nino Niederreiter	50.6 Erik Haula	34 Darcy Kuemper	7 Darcy Kuemper
489 Andrew Brunette	322 Nick Schultz	4 Brent Burns	185 Andrew Brunette	9 Pierre-Marc Bouchard	50.5 Eric Staal	23 Jamie McLennan	3 Ilya Bryzgalov
486 Jonas Brodin	301 Marian Gaborik	Pascal Dupuis	179 Ryan Suter	Kyle Brodziak	50.3 Jim Dowd	19 Alex Stalock	2 Jamie McLennan
479 Charlie Coyle	300 Stephane Veilleux	3 Nine Players Tied	178 Nino Niederreiter	Mikael Granlund	49.4 Mikael Granlund	11 Jose Theodore	z samo mozoman
461 Mikael Granlund	296 Clayton Stoner	o milo i layoro noa	173 Jason Zucker	Brian Rolston	49.1 Todd White	7 Matt Hackett	
	· ·	CHORT HANDED DOINTS					COALC ALLOWED
GOALS 219 Marian Gaborik	POWER-PLAY GOALS 59 Mikko Koivu	SHORT-HANDED POINTS 24 Mikko Koivu	OVERTIME GOALS 5 Mikko Koivu	MULTI-POINT GAMES  150 Mikko Koivu	GAMES (GOALTENDER) 409 Niklas Backstrom	TIES/OT LOSSES 50 Niklas Backstrom	GOALS ALLOWED  962 Niklas Backstrom
201 Mikko Koivu	Marian Gaborik	21 Wes Walz	Brent Burns	114 Marian Gaborik	298 Devan Dubnyk	28 Manny Fernandez	667 Devan Dubnyk
167 Zach Parise	57 Zach Parise	10 Mikael Granlund	4 Matt Dumba	69 Pierre-Marc Bouchard	260 Manny Fernandez	•	•
			Marian Gaborik	68 Andrew Brunette	•	•	614 Manny Fernandez 367 Dwayne Roloson
119 Andrew Brunette		Antti Laaksonen			•	•	
118 Jason Zucker	39 Brian Rolston	9 Ryan Suter	2 10 Players Tied	67 Zach Parise	151 Josh Harding	14 Darcy Kuemper	327 Josh Harding
110 Nino Niederreiter	29 Pierre-Marc Bouchard	8 Cal Clutterbuck		Mikael Granlund	102 Darcy Kuemper	11 Josh Harding	236 Darcy Kuemper
106 Pierre-Marc Bouchard	28 Nino Niederreiter	Pascal Dupuis		58 Ryan Suter	51 Alex Stalock	9 Jamie McLennan	127 Alex Stalock
96 Brian Rolston	26 Jared Spurgeon	Marian Gaborik		47 Brian Rolston	38 Jamie McLennan	7 Alex Stalock	98 Jamie McLennan
93 Mikael Granlund	Brent Burns	Brian Rolston		42 Jason Pominville	32 Jose Theodore	3 Ilya Bryzgalov	81 Jose Theodore
92 Eric Staal	23 Matt Dumba	Nick Schultz		41 Jared Spurgeon	13 Matt Hackett	Jose Theodore	27 Matt Hackett
ASSISTS	POWER-PLAY ASSISTS	GAME-WINNING GOALS	SHOOTOUT GOALS				
487 Mikko Koivu	185 Mikko Koivu	43 Marian Gaborik	41 Mikko Koivu	TOI/GAME (MIN. 200 GAMES)	GAMES STARTED (GOALTENDER)	WIN % (MIN. 25 GAMES)	SHOTS AGAINST
258 Ryan Suter	104 Pierre-Marc Bouchard	33 Mikko Koivu	14 Zach Parise	27:51 Ryan Suter	391 Niklas Backstrom	0.616 Devan Dubnyk	11,283 Niklas Backstrom
241 Pierre-Marc Bouchard	96 Ryan Suter	32 Zach Parise	11 Matt Cullen	23:55 Filip Kuba	293 Devan Dubnyk	0.569 Jose Theodore	8,381 Devan Dubnyk
224 Mikael Granlund	86 Marian Gaborik	21 Brian Rolston	10 Jason Pominville	23:50 Kim Johnsson	250 Manny Fernandez	0.567 Niklas Backstrom	7,102 Manny Fernandez
218 Marian Gaborik	81 Andrew Brunette	20 Jason Zucker	9 Brian Rolston	22:28 Marek Zidlicky	156 Dwayne Roloson	0.539 Darcy Kuemper	4,548 Dwayne Roloson
202 Andrew Brunette	70 Mikael Granlund	Charlie Coyle	8 Petteri Nummelin	22:21 Jared Spurgeon	124 Josh Harding	0.523 Manny Fernandez	3,984 Josh Harding
178 Jared Spurgeon	55 Brian Rolston	19 Pierre-Marc Bouchard	7 Pierre-Marc Bouchard	21:52 Jonas Brodin	89 Darcy Kuemper	0.504 Josh Harding	2,608 Darcy Kuemper
169 Zach Parise	54 Jared Spurgeon	18 Eric Staal	Pavol Demitra	21:34 Willie Mitchell	41 Alex Stalock	0.477 Alex Stalock	1,366 Alex Stalock
151 Charlie Coyle	45 Brent Burns	Mikael Granlund	6 Charlie Coyle	21:19 Greg Zanon	37 Jamie McLennan	0.472 Dwayne Roloson	1,032 Jamie McLennan
130 Jason Pominville	44 Marek Zidlicky	16 Andrew Brunette		21:00 Lubomir Sekeras	29 Jose Theodore	0.257 Jamie McLennan	963 Jose Theodore
		Nino Niederreiter		20:58 Brad Bombardir	11 Ilya Bryzgalov		
POINTS	POWER-PLAY POINTS	EVEN-STRENGTH GOALS	SHOTS ON GOAL	MINOR PENALTIES	MINUTES PLAYED	GAA (MIN. 25 GAMES)	SAVES
688 Mikko Koivu	244 Mikko Koivu	154 Marian Gaborik	2,196 Mikko Koivu	277 Mikko Koivu	23,248 Niklas Backstrom	2.28 Dwayne Roloson	10,321 Niklas Backstrom
437 Marian Gaborik	145 Marian Gaborik	132 Mikko Koivu	1,694 Marian Gaborik	146 Nick Schultz	17,217 Devan Dubnyk	2.32 Devan Dubnyk	7,714 Devan Dubnyk
347 Pierre-Marc Bouchard	136 Andrew Brunette	109 Zach Parise	1,462 Zach Parise	144 Matt Johnson	14,902 Manny Fernandez	2.45 Josh Harding	6,488 Manny Fernandez
336 Zach Parise	133 Pierre-Marc Bouchard	98 Jason Zucker	1,028 Ryan Suter	143 Marian Gaborik	9,659 Dwayne Roloson	2.47 Manny Fernandez	4,181 Dwayne Roloson
321 Andrew Brunette	114 Ryan Suter	81 Nino Niederreiter	974 Jason Zucker	135 Brent Burns	7,995 Josh Harding	2.48 Niklas Backstrom	3,657 Josh Harding
317 Mikael Granlund	98 Zach Parise	78 Charlie Coyle	944 Jared Spurgeon	124 Willie Mitchell	5,453 Darcy Kuemper	2.60 Darcy Kuemper	2,372 Darcy Kuemper
302 Ryan Suter	94 Brian Rolston	77 Pierre-Marc Bouchard	929 Mikael Granlund	121 Ryan Suter	2,679 Alex Stalock	2.64 Jamie McLennan	1,239 Alex Stalock
248 Jared Spurgeon	90 Mikael Granlund	67 Eric Staal	928 Pierre-Marc Bouchard	Wes Walz	2,230 Jamie McLennan	2.71 Jose Theodore	934 Jamie McLennan
242 Charlie Coyle	80 Jared Spurgeon	Wes Walz	887 Brian Rolston	106 Cal Clutterbuck	1,793 Jose Theodore	2.84 Alex Stalock	882 Jose Theodore
228 Nino Niederreiter	71 Brent Burns	66 Mikael Granlund	865 Jason Pominville	102 Derek Boogaard	679 Ilya Bryzgalov		
PLUS/MINUS	SHORT-HANDED GOALS	EVEN-STRENGTH ASSISTS	SHOOTING % (MIN. 200 SOG)	MAJOR PENALTIES	WINS	SAVE % (MIN. 25 GAMES)	SHOOTOUT SAVE %
68 Mikko Koivu	14 Wes Walz	288 Mikko Koivu	18.1 Andrew Brunette	64 Matt Johnson	194 Niklas Backstrom	0.920 Devan Dubnyk	1.000 Wade Dubielewicz
59 Ryan Suter	10 Mikko Koivu	156 Ryan Suter	14.8 Mark Parrish	54 Derek Boogaard	165 Devan Dubnyk	0.919 Dwayne Roloson	0.765 Alex Stalock
54 Marian Gaborik	7 Mikael Granlund	151 Mikael Granlund	13.8 Eric Staal	26 Clayton Stoner	113 Manny Fernandez	0.918 Josh Harding	0.750 Dwayne Roloson
51 Jared Spurgeon	Brian Rolston	137 Pierre-Marc Bouchard	13.7 Owen Nolan	24 Brad Staubitz	62 Dwayne Roloson	0.916 Jose Theodore	0.745 Manny Fernandez
43 Nino Niederreiter	6 Cal Clutterbuck	133 Charlie Coyle	13.3 Pavol Demitra	23 Brad Brown	60 Josh Harding	0.915 Niklas Backstrom	0.712 Josh Harding
34 Matt Dumba	Marian Gaborik	130 Marian Gaborik	12.9 Marian Gaborik	21 Sylvan Blouin	41 Darcy Kuemper	0.914 Manny Fernandez	0.688 Devan Dubnyk
33 Erik Haula	5 Antti Laaksonen	126 Zach Parise	Nino Niederreiter	16 Zenon Konopka	17 Alex Stalock	0.910 Darcy Kuemper	0.625 Darcy Kuemper
32 Jonas Brodin	4 Five Players Tied	121 Andrew Brunette	12.7 Wes Walz	Chris Stewart	15 Jose Theodore	0.907 Alex Stalock	Ilya Bryzgalov
Charlie Coyle		119 Jared Spurgeon	12.5 Antti Laaksonen	Stephane Veilleux	7 Ilya Bryzgalov	0.905 Jamie McLennan	0.600 Matt Hackett
Mikael Granlund		97 Nino Niederreiter	12.3 Thomas Vanek	otophano romoux	5 Jamie McLennan	2.500 James Hotolinan	0.564 Niklas Backstrom



# SINGLE-SEASON LEADERS

# SINGLE-SEASON LEADERS



GOALS			PENAL	TY MINUTES		SHORT	T-HANDED ASSISTS	
42	Eric Staal	2017-18	201	Matt Johnson	2002-03	3	Jared Spurgeon	2015-16
	Marian Gaborik	2007-08	183	Matt Johnson	2001-02		Mikko Koivu	2011-12
38	Marian Gaborik	2005-06	177	Matt Johnson	2003-04		Kyle Brodziak	2010-11
34	Brian Rolston	2005-06	173	Brad Staubitz	2010-11		Wes Walz	2005-06
33	Jason Zucker	2017-18	158	Derek Boogaard	2005-06		Andrei Zyuzin	2002-03
	Zach Parise	2014-15	148	Jason Marshall	2001-02	2	Several Players Tied	
31	Brian Rolston	2007-08	141	Aaron Voros	2007-08	SHUB	T-HANDED POINTS	
	Brian Rolston	2006-07	137	Matt Johnson	2000-01	9	Wes Walz	2000-01
30	Jason Pominville	2013-14	131	Andy Sutton	2000-01	6	Mikko Koivu	2008-09
	Marian Gaborik	2006-07	130	Sylvain Blouin	2001-02	5	Brian Rolston	2005-06
	Marian Gaborik	2002-03	DUME	R-PLAY GOALS		4	Nine Players Tied	2003-00
	Marian Gaborik	2001-02	15	Brian Rolston	2005-06		-	
ASSIS	TS		14	Zach Parise	2013-14		-WINNING GOALS	2012.17
50	Pierre-Marc Bouchard	2007-08	13	Brian Rolston	2006-07	8	Eric Staal	2016-17
49	Mikko Koivu	2009-10	12	Andrew Brunette	2009-10		Marian Gaborik	2007-08
48	Andrew Brunette	2001-02		Owen Nolan	2008-09		Marian Gaborik	2002-03
47	Mikko Koivu	2008-09		Marian Gaborik	2006-07	_	Brian Rolston	2007-08
46	Mikael Granlund	2017-18	11		2017-18	7		2017-18
45	Ryan Suter	2017-18		Zach Parise	2014-15		Zach Parise	2015-16
	Mikko Koivu	2010-11		Brian Rolston	2007-08		Marian Gaborik	2007-08
	Brian Rolston	2005-06		Marian Gaborik	2007-08		Marian Gaborik	2005-06
43	Ryan Suter	2015-16	DOWE		2007 00		Brian Rolston	2005-06
	Mikko Koivu	2013-14	_	R-PLAY ASSISTS	0005.00	6	Eric Staal	2018-19
	Mikael Granlund	2016-17	24	Pierre-Marc Bouchard	2005-06		Brian Rolston	2006-07
POINT			22	Ryan Suter	2017-18	OVERT	TIME GOALS	
83	Marian Gaborik	2007-08	21	Andrew Brunette	2001-02	3	Marian Gaborik	2007-08
79	Brian Rolston	2007-06	21	Mikko Koivu	2008-09	2	Matt Dumba	2017-18
76 76	Eric Staal	2005-06 2017-18	20	Brian Rolston	2006-07		Marco Scandella	2014-15
71	Mikko Koivu		20	Mikko Koivu	2009-10		Brent Burns	2006-07
69	Mikael Granlund	<b>2009-10</b> 2016-17	19	Marek Zidlicky	2009-10		Richard Park	2002-03
09	Andrew Brunette		19	Pierre-Marc Bouchard Pierre-Marc Bouchard	2007-08	1	Several Players Tied	
67	Mikko Koivu	2001-02 <b>2008-09</b>	18	Mikko Koivu	2006-07	<b>EVEN</b> 9	STRENGTH GOALS	
07	Mikael Granlund	2017-18	10		2016-17	30	Marian Gaborik	2007-08
	Marian Gaborik	2017-18		Ryan Suter	2015-16	29	Eric Staal	2017-18
66	Marian Gaborik	2001-02	POWE	R-PLAY POINTS		26	Marian Gaborik	2005-06
		2000 00	34	Brian Rolston	2006-07	25	Jason Zucker	2017-18
	MINUS		32	Brian Rolston	2005-06	24	Marian Gaborik	2002-03
34	Ryan Suter	2016-17		Andrew Brunette	2001-02	23	Eric Staal	2016-17
	Jason Zucker	2016-17	31	Pierre-Marc Bouchard	2005-06		Jason Pominville	2013-14
33	Jared Spurgeon	2016-17	28	Mikko Koivu	2009-10	22	Zach Parise	2014-15
27	Mikko Koivu	2016-17		Brian Rolston	2007-08	21	Jason Zucker	2016-17
23	Jonas Brodin	2017-18	26	Mikko Koivu	2008-09	20	Marian Gaborik	2001-02
	Mikael Granlund	2016-17		Pavol Demitra	2006-07	SHOTS	ON GOAL	
22	Keith Carney	2006-07		Marian Gaborik	2001-02	305	Brian Rolston	2006-07
21	Jonas Brodin	2014-15	25	Three Players Tied		293	Brian Rolston	2005-06
	Zach Parise	2014-15	SHORT	T-HANDED GOALS		289	Brian Rolston	2007-08
	Erik Haula	2015-16	7	Wes Walz	2000-01	280	Marian Gaborik	2002-03
			5	Brian Rolston	2005-06	278	Marian Gaborik	2007-08
			4	Mikko Koivu	2008-09	259	Zach Parise	2014-15
				Cal Clutterbuck	2011-12	252	Jason Pominville	2014-15
				Matt Cullen	2010-11	202	Marian Gaborik	2005-06
				Stacy Roest	2001-02	246	Mikko Koivu	2009-10
			3	Mikael Granlund	2016-17	245	Zach Parise	2013-14
				Wes Walz	2003-04			20.0 11
			2	Several Players Tied				

-	-	The state of the s	CHANGE OF THE PARTY OF	VIII. 1		-	White Parket and	- Contract of the Contract of
MUITI-	-POINT GAMES		WINS			SHUTO	IITS	
22	Marian Gaborik	2005-06	40	Devan Dubnyk	2016-17	8	Niklas Backstrom	2008-09
20	Mikko Koivu	2009-10	37	Niklas Backstrom	2008-09	5	Devan Dubnyk	2017-18
	Marian Gaborik	2007-08	35	Devan Dubnyk	2017-18		Devan Dubnyk	2016-17
	Pavol Demitra	2006-07	33	Niklas Backstrom	2007-08		Devan Dubnyk	2015-16
	Brian Rolston	2005-06	32	Devan Dubnyk	2015-16		Devan Dubnyk	2014-15
19	Marian Gaborik	2001-02	31	Devan Dubnyk	2018-19		Niklas Backstrom	2006-07
18	Andrew Brunette	2001-02	30	Manny Fernandez	2005-06		Dwayne Roloson	2003-04
17	Eric Staal	2017-18	27	Devan Dubnyk	2014-15		Dwayne Roloson	2001-02
	Jason Zucker	2017-18	26	Niklas Backstrom	2009-10	GUVIG	ALLOWED	
	Marian Gaborik	2006-07	24	Niklas Bakstrom	2012-13	163	Devan Dubnyk	2018-19
FACEN	FF WIN % (MIN. 2	50 FACENEES)	LOSSE	g.		159	Niklas Backstrom	2008-09
60.7	Zenon Konopka	2012-13	28	Devan Dubnyk	2018-19	158	Niklas Backstrom	2009-10
57.8	Martin Hanzal	2016-17	26	Devan Dubnyk	2015-16	150	Devan Dubnyk	2015-16
57.6	Eric Belanger	2009-10	24	Niklas Backstrom	2008-09	145	Devan Dubnyk	2017-18
57.0	Stacy Roest	2000-01		Manny Fernandez	2001-02	141	Devan Dubnyk	2016-17
56.9	Mikko Koivu	2009-10	23	Niklas Backstrom	2010-11	132	Niklas Backstrom	2010-11
56.7	Jarret Stoll	2015-16	20	Niklas Backstrom	2009-10	131	Niklas Backstrom	2007-08
56.1	Mikko Koivu	2015-16		Jamie McLennan	2000-01	130	Manny Fernandez	2005-06
	Matt Cullen	2010-11	20	Dwayne Roloson	2001-02	125	Manny Fernandez	2001-02
55.2	Mikko Koivu	2016-17	19	Devan Dubnyk	2016-17		,	
	Mikko Koivu	2014-15	18	Three Players Tied			AGAINST	2000 00
CVME	B <b>Played in</b> (Goa	ITENNEDI		SES/TIES		2,059	Niklas Backstrom	2008-09
	Niklas Backstrom	2008-09			2002.04	1,877	Devan Dubnyk	2018-19
71 <b>67</b>	Devan Dubnyk	2018-19	11 9	Dwayne Roloson	2003-04	1,842	Devan Dubnyk	2016-17
07			9	Manny Fernandez Jamie McLennan	2003-04	1,829	Devan Dubnyk	2015-16
CE	Devan Dubnyk	2015-16 2016-17	8		2000-01	1,769	Devan Dubnyk	2017-18
65 60	Devan Dubnyk Devan Dubnyk		0	Niklas Backstrom Niklas Backstrom	2009-10	1,632	Niklas Backstrom	2009-10
00	-	2017-18		Niklas Backstrom	2008-09	1,629	Niklas Backstrom	2007-08
58	Niklas Backstrom Niklas Backstrom	2009-10		Dwayne Roloson	2007-08 2002-03	1,612	Manny Fernandez	2005-06
36	Manny Fernandez	2007-08	7	Devan Dubnyk	2017-18	1,566	Niklas Backstrom	2010-11
51	Niklas Backstrom	2005-06	,	Niklas Backstrom		1,334	Dwayne Roloson	2002-03
50	Dwayne Roloson	2010-11 2002-03		Manny Fernandez	2011-12 2006-07	1,323	Dwayne Roloson	2003-04
30	Dwayne Roloson	2002-03		Dwayne Roloson	2001-02	SAVES		
				-		1,900	Niklas Backstrom	2008-09
	S STARTED (GOAL)			AGAINST AVG. (N		1,714	Devan Dubnyk	2018-19
71	Niklas Backstrom	2008-09	1.66	Josh Harding	2013-14	1,701	Devan Dubnyk	2016-17
66	Devan Dubnyk	2018-19	1.78	Devan Dubnyk	2014-15	1,679	Devan Dubnyk	2015-16
	Devan Dubnyk	2015-16	1.88	Dwayne Roloson	2003-04	1,624	Devan Dubnyk	2017-18
63	Devan Dubnyk	2016-17	1.97	Niklas Backstrom	2006-07	1,498	Niklas Backstrom	2007-08
59	Devan Dubnyk	2017-18	2.00	Dwayne Roloson	2002-03	1,482	Manny Fernandez	2005-06
58	Niklas Backstrom	2009-10	2.24	Manny Fernandez	2002-03	1,474	Niklas Backstrom	2009-10
57	Niklas Backstrom	2007-08		Manny Fernandez	2000-01	1,434	Niklas Backstrom	2010-11
56	Manny Fernandez	2005-06	2.25	Devan Dubnyk	2016-17	1,236	Dwayne Roloson	2002-03
50	Niklas Backstrom	2010-11	2.29	Manny Fernandez	2005-06	1,234	Dwayne Roloson	2003-04
47	Dwayne Roloson	2002-03	2.31	Niklas Backstrom	2007-08	GOAL S	SUPPORT (MIN. 25	GP)
MINUT	<b>ES PLAYED</b> (GOAL	TENDER)	SAVE F	PERCENTAGE (MIN		3.27	Devan Dubnyk	2017-18
4,088	Niklas Backstrom	2008-09	.936	Devan Dubnyk	2014-15	3.10	Devan Dubnyk	2016-17
3,861	Devan Dubnyk	2015-16	.933	Josh Harding	2013-14	2.87	Darcy Kuemper	2014-15
3,855	Devan Dubnyk	2018-19		Dwayne Roloson	2003-04	2.83	Devan Dubnyk	2014-15
3,758	Devan Dubnyk	2016-17	.929	Niklas Backstrom	2006-07	2.74	Manny Fernandez	2005-06
3,489	Niklas Backstrom	2009-10	.927	Dwayne Roloson	2002-03	2.69	Niklas Backstrom	2007-08
3,450	Devan Dubnyk	2017-18	.924	Manny Fernandez	2002-03	2.68	Devan Dubnyk	2018-19
3,411	Manny Fernandez	2005-06	.923	Devan Dubnyk	2016-17	2.67	Niklas Backstrom	2008-09
3,409	Niklas Backstrom	2007-08		Niklas Backstrom	2008-09		Niklas Backstrom	2006-07
2,978	Niklas Backstrom	2010-11	.920	Niklas Backstrom	2007-08	2.65	Manny Fernandez	2006-07
2,945	Dwayne Roloson	2002-03		Manny Fernandez	2000-01	2.63	Niklas Backstrom	2009-10



# ALL-TIME OVERTIME RESULTS

# **ALL-TIME OVERTIME RESULTS**



		REGULAR SEASON		
SEASON	OT Games	HOME (W-L-T)	ROAD (W-L-T)	TOTAL (W-L-T)
2000-01	22	2-4-10	2-1-3	4-5-13
2001-02	21	0-5-8	0-4-4	0-9-12
2002-03	19	5-0-3	3-1-7	8-1-10
2003-04	24	1-2-7	0-1-13	1-3-20
2005-06	14	3-2	3-6	6-8
2006-07	25	12-5	5-3	17-8
2007-08	19	6-5	3-5	9-10
2008-09	17	4-7	4-2	8-9
2009-10	18	6-4	4-4	10-8
2010-11	16	3-5	5-3	8-8
2011-12	24	7-4	6-7	13-11
2012-13	10	5-2	2-1	7-3
2013-14	23	5-5	6-7	11-12
2014-15	16	3-6	5-2	8-8
2015-16	15	1-4	3-7	4-11
2016-17	15	3-2	4-6	7-8
2017-18	18	4-8	3-3	7-11
2018-19	13	4-7	0-2	4-9
TOTALS	329	74-77-28	58-65-27	132-142-55

ıt)
T)

-8		3-3 7-11
-7		0-2 4-9
.8	58	-65-27 132-142-55
DATE	RESULT	GW/GT GOAL (TIME OF GOAL)
12/29/03	2-2 Tie	Richard Park (2:45 of 3rd)
12/7/06	3-2 Win	Mikko Koivu (Shootout)
1/26/07	2-1 Win	Pavol Demitra (Shootout)
2/28/07	2-1 Loss	Jarome Iginla (Shootout)
3/27/07	1-0 Loss	Alex Tanguay (Shootout)
1/16/08	3-2 Loss	Kristian Huselius (Shootout)
12/17/08	3-2 Loss	Todd Bertuzzi (3:48 of OT)
2/19/09	3-2 Loss	Adrian Aucoin (3:50 of OT)
12/11/09	2-1 Win	Martin Havlat (3:15 of OT)
12/3/10	3-2 Loss	Rene Bourque (Shootout)
4/8/10	2-1 Win	Brent Burns (Shootout)
3/22/12	3-2 Win	Devin Setoguchi (Shootout)
2/11/13	2-1 Win	Mikko Koivu (Shootout)
2/26/13	2-1 Win	Zach Parise (0:27 of OT)
2/1/14	4-3 Loss	Mikael Backlund (2:25 of OT)
2/18/15	3-2 Win	Mikko Koivu (1:50 of OT)
12/2/16	3-2 Loss	Sean Monahan (Shootout)
12/12/17	2-1 Win	Mikael Granlund (Shootout)
1/9/18	3-2 Loss	Dougie Hamilton (2:39 of OT)
		Carolina (4-4-2)
12/13/00	1-1 Tie	Jeff O'Neill (9:13 of 2nd)
2/27/04	3-3 Tie	Ron Francis (15:45 of 3rd)
10/24/09	3-2 Win	Cal Clutterbuck (1:55 of OT)
11/15/09	5-4 Loss	Jussi Jokinen (Shootout)
10/8/10	2-1 Loss	Jeff Skinner (Shootout)
11/9/13	3-2 Win	Mikko Koivu (Shootout)
11/12/15	3-2 Win	Jason Zucker (3:50 of OT)
3/19/16	3-2 WIn	Zach Parise (Shootout)
10/7/17	5-4 Loss	Jaccob Slavin (Shootout)
10/13/18	5-4 Loss	Sebastian Aho (2:57 of OT)
		Chicago (10-4-1)
12/26/02	2-2 Tie	Theoren Fleury (3:06 of 3rd)
3/28/03	4-3 Win	Richard Park (1:14 of OT)
12/05/06	3-2 Win	Pierre-Marc Bouchard (Shootout)
12/09/06	5-4 Win	Mark Parrish (3:18 of OT)
1/14/07	4-3 Win	Pavol Demitra (Shootout)
1/9/10	6-5 Win	Owen Nolan (Shootout)
12/14/11	4-3 Loss	Jonathan Toews (Shootout)
4/1/12	5-4 Win	Devin Setoguchi (Shootout)
4/5/12	2-1 Win	Devin Setoguchi (Shootout)
1/30/13	3-2 Win	Matt Cullen (Shootout)
4/3/14	3-2 Loss	Marian Hossa (Shootout)
3/20/16	3-2 Win	Charlie Coyle (Shootout)
2/8/17	4-3 Loss	Jonathan Toews (3:09 of OT)
10/11/18	4-3 Win	Jason Zucker (3:25 of OT)
1-1		

	RESULT	GW/GT GOAL (TIME OF GOAL)
2/2/19	4-3 Loss	Erik Gustafsson (1:19 of OT)
2/2/13	4-0 L033	Colorado (10-8-3)
12/16/01	3-2 Loss	Joe Sakic (4:09 of OT)
10/27/02	3-3 Tie	Antti Laaksonen (14:50 of 3rd)
10/29/02	3-2 Win	Lubomir Sekeras (3:43 of OT)
11/29/02	2-2 Tie	Antti Laaksonen (4:25 of 3rd)
11/04/03	4-4 Tie	Steve Konowalchuk (11:55 of 3rd)
3/31/04	5-4 Win	Marc Chouinard (0:53 of OT)
10/5/06	3-4 Win	Todd White (1:03 of OT)
11/18/06	2-1 Loss	Joe Sakic (Shootout)
1/6/07	2-1 Loss 2-1 Loss	Milan Hejduk (Shootout)
3/11/07	3-2 Win	Brent Burns (4:41 of OT)
3/30/08	3-2 Win	Marian Gaborik (3:10 of OT)
4/6/08	4-3 Loss	Woitek Wolski (Shootout)
3/12/09	2-1 Loss	
		Wojtek Wolski (Shootout)
3/17/09 10/21/09	3-2 Win 3-2 Win	Marek Zidlicky (Shootout)
		Mikko Koivu (Shootout)
11/28/09	3-2 Win	Mikko Koivu (Shootout)
2/14/13	4-3 Loss	Milan Hejduk (Shootout)
11/30/14	3-2 Loss	Ryan O'Reilly (Shootout)
12/14/13	2-1 Win	Mikko Koivu (Shootout)
12/7/15	2-1 Loss	John Mitchell (3:35 of OT)
11/24/17	3-2 Win	Charlie Coyle (Shootout)
1/17/01	2 2 14/:	Columbus (4-8-1)
1/17/01	3-2 Win	Sean O'Donnell (3:53 of OT)
2/12/02	3-3 Tie	Sergei Zholtok (17:28 of 3rd)
1/31/04	2-1 Loss	Anders Eriksson (2:59 of OT)
10/28/05	2-1 Loss	Trevor Letowski (Shootout)
11/30/05	3-2 Loss	Jaroslav Balastik (Shootout)
12/29/06	4-3 Win	Wes Walz (1:29 of OT)
11/15/08	3-2 Win	Marek Zidlicky (Shootout)
12/27/10	4-3 Loss	Kyle Wilson (Shootout)
3/19/11	5-4 Loss	Antoine Vermette (4:26 of OT)
4/13/13	3-2 Loss	Mark Letestu (Shootout)
3/15/14	2-1 Loss	Ryan Johansen (Shootout)
10/14/17	5-4 Loss	Alexander Wennberg (0:47 of OT)
1/30/18	3-2 Win	Zach Parise (Shootout)
		Dallas (5-12-1)
4/10/02	4-4 Tie	Andrew Brunette (8:41 of 3rd)
3/21/03	3-2 Win	Wes Walz (1:30 of OT)
12/2/06	4-3 Loss	Jussi Jokinen (Shootout)
4/15/06	4-3 Loss	Trevor Daley (4:26 of OT)
1/20/07	2-1 Loss	Stu Barnes (Shootout)
2/20/07	2-1 Win	Mikko Koivu (Shootout)
2/1///00	3-2 Loss	Nicklas Grossman (2:23 of OT)
	4 0 1	I: - D (Chtt)
4/10/10	4-3 Loss	Jamie Benn (Shootout)
4/10/10 12/4/10	4-3 Loss	Stephane Robidas (3:37 of OT)
4/10/10 12/4/10 2/4/12	4-3 Loss 2-1 Loss	Stephane Robidas (3:37 of OT) Jamie Benn (Shootout)
4/10/10 12/4/10 2/4/12	4-3 Loss	Stephane Robidas (3:37 of OT)
4/10/10 12/4/10 2/4/12 1/18/14 11/28/14	4-3 Loss 2-1 Loss	Stephane Robidas (3:37 of OT) Jamie Benn (Shootout)
4/10/10 12/4/10 2/4/12 1/18/14 11/28/14 11/14/15	4-3 Loss 2-1 Loss 3-2 Win	Stephane Robidas (3:37 of OT) Jamie Benn (Shootout) Nate Prosser (2:42 of OT)
4/10/10 12/4/10 2/4/12 1/18/14 11/28/14 11/14/15 11/28/15	4-3 Loss 2-1 Loss 3-2 Win 5-4 Win 3-2 Loss 4-3 Loss	Stephane Robidas (3:37 of OT) Jamie Benn (Shootout) Nate Prosser (2:42 of OT) Marco Scandella (2:04 of OT) John Klingberg (3:18 of OT) Tyler Seguin (3:57 of OT)
4/10/10 12/4/10 2/4/12 1/18/14 11/28/14 11/14/15 11/28/15 2/9/16	4-3 Loss 2-1 Loss 3-2 Win 5-4 Win 3-2 Loss	Stephane Robidas (3:37 of OT) Jamie Benn (Shootout) Nate Prosser (2:42 of OT) Marco Scandella (2:04 of OT) John Klingberg (3:18 of OT)
4/10/10 12/4/10 2/4/12 1/18/14 11/28/14 11/14/15 11/28/15 2/9/16 11/21/16	4-3 Loss 2-1 Loss 3-2 Win 5-4 Win 3-2 Loss 4-3 Loss 4-3 Loss 3-2 Loss	Stephane Robidas (3:37 of OT) Jamie Benn (Shootout) Nate Prosser (2:42 of OT) Marco Scandella (2:04 of OT) John Klingberg (3:18 of OT) Tyler Seguin (3:57 of OT)
4/10/10 12/4/10 2/4/12 1/18/14 11/28/14 11/14/15 11/28/15 2/9/16 11/21/16	4-3 Loss 2-1 Loss 3-2 Win 5-4 Win 3-2 Loss 4-3 Loss 4-3 Loss	Stephane Robidas (3:37 of OT) Jamie Benn (Shootout) Nate Prosser (2:42 of OT) Marco Scandella (2:04 of OT) John Klingberg (3:18 of OT) Tyler Seguin (3:57 of OT) John Klingberg (2:39 of OT) Jamie Benn (1:23 of OT) Chris Stewart (Shootout)
4/10/10 12/4/10 2/4/12 1/18/14 11/28/14 11/14/15 11/28/15 2/9/16 11/21/16	4-3 Loss 2-1 Loss 3-2 Win 5-4 Win 3-2 Loss 4-3 Loss 4-3 Loss 3-2 Loss	Stephane Robidas (3:37 of OT) Jamie Benn (Shootout) Nate Prosser (2:42 of OT) Marco Scandella (2:04 of OT) John Klingberg (3:18 of OT) Tyler Seguin (3:57 of OT) John Klingberg (2:39 of OT) Jamie Benn (1:23 of OT) Chris Stewart (Shootout) Alexander Radulov (4:50 of OT)
4/10/10 12/4/10 2/4/12 1/18/14 11/28/14 11/14/15 11/28/15 2/9/16 11/21/16	4-3 Loss 2-1 Loss 3-2 Win 5-4 Win 3-2 Loss 4-3 Loss 4-3 Loss 3-2 Loss 3-2 Loss 3-2 Loss	Stephane Robidas (3:37 of OT) Jamie Benn (Shootout) Nate Prosser (2:42 of OT) Marco Scandella (2:04 of OT) John Klingberg (3:18 of OT) Tyler Seguin (3:57 of OT) John Klingberg (2:39 of OT) Jamie Benn (1:23 of OT) Chris Stewart (Shootout) Alexander Radulov (4:50 of OT) Detroit (6-9-3)
4/10/10 12/4/10 2/4/12 1/18/14 11/28/14 11/14/15 11/28/15 2/9/16 11/21/16 1/24/17 12/22/18	4-3 Loss 2-1 Loss 3-2 Win 5-4 Win 3-2 Loss 4-3 Loss 4-3 Loss 3-2 Loss 3-2 Win	Stephane Robidas (3:37 of OT) Jamie Benn (Shootout) Nate Prosser (2:42 of OT) Marco Scandella (2:04 of OT) John Klingberg (3:18 of OT) Tyler Seguin (3:57 of OT) John Klingberg (2:39 of OT) Jamie Benn (1:23 of OT) Chris Stewart (Shootout) Alexander Radulov (4:50 of OT)
4/10/10 12/4/10 2/4/12 1/18/14 11/28/14 11/14/15 11/28/15 2/9/16 11/21/16 1/24/17 12/22/18	4-3 Loss 2-1 Loss 3-2 Win 5-4 Win 3-2 Loss 4-3 Loss 4-3 Loss 3-2 Loss 3-2 Win 2-1 Loss 3-2 Win 3-2 Loss	Stephane Robidas (3:37 of OT) Jamie Benn (Shootout) Nate Prosser (2:42 of OT) Marco Scandella (2:04 of OT) John Klingberg (3:18 of OT) Tyler Seguin (3:57 of OT) John Klingberg (2:39 of OT) Jamie Benn (1:23 of OT) Chris Stewart (Shootout) Alexander Radulov (4:50 of OT) Detroit (6-9-3)
4/10/10 12/4/10 2/4/12 1/18/14 11/28/14 11/14/15 11/12/8/15 11/21/16 11/21/16 11/22/17 12/22/18 1/5/01 3/11/01 12/26/01	4-3 Loss 2-1 Loss 3-2 Win 5-4 Win 3-2 Loss 4-3 Loss 4-3 Loss 3-2 Loss 3-2 Win 2-1 Loss 3-2 Win 3-2 Loss 3-3 Tie	Stephane Robidas (3:37 of OT) Jamie Benn (Shootout) Nate Prosser (2:42 of OT) Marco Scandella (2:04 of OT) John Klingberg (3:18 of OT) Tyler Seguin (3:57 of OT) John Klingberg (2:39 of OT) Jamie Benn (1:23 of OT) Chris Stewart (Shootout) Alexander Radulov (4:50 of OT) Detroit (6:9-3) Filip Kuba (2:58 of OT) Brendan Shanahan (0:37 of OT) Luc Robitaille (13:34 of 3rd)
4/10/10 12/4/10 2/4/12 2/4/12 1/18/14 11/28/14 11/14/15 11/28/15 11/21/16 11/21/16 11/22/17 12/22/18 1/5/01 3/11/01 12/26/01	4-3 Loss 2-1 Loss 3-2 Win 5-4 Win 3-2 Loss 4-3 Loss 4-3 Loss 3-2 Loss 3-2 Win 2-1 Loss 3-2 Win 3-2 Loss	Stephane Robidas (3:37 of OT) Jamie Benn (Shootout) Nate Prosser (2:42 of OT) Marco Scandella (2:04 of OT) John Klingberg (3:18 of OT) Tyler Seguin (3:57 of OT) John Klingberg (2:39 of OT) Jamie Benn (1:23 of OT) Chris Stewart (Shootout) Alexander Radulov (4:50 of OT) Detroit (6-9-3) Filip Kuba (2:58 of OT) Brendan Shanahan (0:37 of OT)
4/10/10 12/4/10 2/4/12 2/4/12 1/18/14 11/12/14 11/12/16 11/22/16 11/21/16 1/24/17 12/22/18 1/5/01 13/11/01 12/26/01 11/15/03	4-3 Loss 2-1 Loss 3-2 Win 5-4 Win 3-2 Loss 4-3 Loss 4-3 Loss 3-2 Loss 3-2 Win 2-1 Loss 3-2 Win 3-2 Loss 3-3 Tie	Stephane Robidas (3:37 of OT) Jamie Benn (Shootout) Nate Prosser (2:42 of OT) Marco Scandella (2:04 of OT) John Klingberg (3:18 of OT) Tyler Seguin (3:57 of OT) John Klingberg (2:39 of OT) Jamie Benn (1:23 of OT) Chris Stewart (Shootout) Alexander Radulov (4:50 of OT) Detroit (6:9-3) Filip Kuba (2:58 of OT) Brendan Shanahan (0:37 of OT) Luc Robitaille (13:34 of 3rd) Steve Yzerman (12:18 of 3rd)
4/10/10 12/4/10 12/4/10 2/4/12 2/4/12 1/18/14 11/28/14 11/14/15 11/28/15 11/28/15 11/21/16 11/24/17 12/22/18 1/5/01 3/11/01 12/26/03	4-3 Loss 2-1 Loss 3-2 Win 5-4 Win 3-2 Loss 4-3 Loss 3-2 Loss 3-2 Loss 3-2 Win 2-1 Loss 3-2 Win 3-2 Loss 3-3 Tie 1-1 Tie 2-2 Tie	Stephane Robidas (3:37 of OT) Jamie Benn (Shootout) Nate Prosser (2:42 of OT) Marco Scandella (2:04 of OT) John Klingberg (3:18 of OT) Tyler Seguin (3:57 of OT) John Klingberg (2:39 of OT) Jamie Benn (1:23 of OT) Chris Stewart (Shootout) Alexander Radulov (4:50 of OT) Detroit (6-9-3) Filip Kuba (2:58 of OT) Brendan Shanahan (0:37 of OT) Luc Robitaille (13:34 of 3rd) Steve Yzerman (12:18 of 3rd) Kris Draper (7:23 of 3rd)
4/10/10 12/4/10 12/4/10 12/4/10 12/4/10 1/18/14 11/28/14 11/18/14 11/14/15 11/28/15 11/28/15 11/21/16 11/21/16 11/22/18 11/5/01 3/11/01 12/26/01 11/15/03 12/26/03 12/23/06	4-3 Loss 2-1 Loss 3-2 Win 5-4 Win 3-2 Loss 4-3 Loss 3-2 Loss 3-2 Win 2-1 Loss 3-2 Win 3-2 Loss 3-3 Tie 1-1 Tie 2-2 Tie 3-2 Win	Stephane Robidas (3:37 of OT) Jamie Benn (Shootout) Nate Prosser (2:42 of OT) Marco Scandella (2:04 of OT) John Klingberg (3:18 of OT) Tyler Seguin (3:57 of OT) John Klingberg (2:39 of OT) Jamie Benn (1:23 of OT) Chris Stewart (Shootout) Alexander Radulov (4:50 of OT) Detroit (6-9-3) Filip Kuba (2:58 of OT) Brendan Shanahan (0:37 of OT) Luc Robitaille (13:34 of 3rd) Steve Yzerman (12:18 of 3rd) Kris Draper (7:23 of 3rd) Pierre-Marc Bouchard (0:45 of OT)
4/10/10 12/4/10 12/4/10 12/4/10 12/4/10 11/18/14 11/128/14 11/128/15 2/9/16 11/21/16 11/21/16 11/21/16 11/21/16 11/21/16 11/20/18 11/5/01 12/22/18 11/5/01 11/15/03 12/26/03 12/23/06 17/10/08	4-3 Loss 2-1 Loss 3-2 Win 5-4 Win 3-2 Loss 4-3 Loss 3-2 Loss 3-2 Loss 3-2 Win 2-1 Loss 3-2 Win 3-2 Loss 3-2 Tie 1-1 Tie 2-2 Tie 3-2 Win 6-5 Win	Stephane Robidas (3:37 of OT) Jamie Benn (Shootout) Nate Prosser (2:42 of OT) Marco Scandella (2:04 of OT) John Klingberg (3:18 of OT) Tyler Seguin (3:57 of OT) John Klingberg (2:39 of OT) Jamie Benn (1:23 of OT) Chris Stewart (Shootout) Alexander Radulov (4:50 of OT) Detroit (6-9-3) Filip Kuba (2:58 of OT) Brendan Shanahan (0:37 of OT) Luc Robitaille (13:34 of 3rd) Steve Yzerman (12:18 of 3rd) Kris Draper (7:23 of 3rd) Pierre-Marc Bouchard (0:45 of OT) Marian Gaborik (Shootout)
3/14/09 4/10/10 12/4/10 12/4/10 2/4/12 1/18/14 11/28/14 11/28/15 11/28/15 11/28/16 11/24/17 11/21/16 11/24/17 11/22/18 11/5/01 13/11/01 11/15/03 112/26/01 11/15/03 112/26/08 11/3/09	4-3 Loss 2-1 Loss 3-2 Win 3-2 Loss 4-3 Loss 4-3 Loss 3-2 Loss 3-2 Win 3-2 Loss 3-3 Tie 1-1 Tie 2-2 Tie 3-2 Win 6-5 Win 3-2 Loss	Stephane Robidas (3:37 of OT) Jamie Benn (Shootout) Nate Prosser (2:42 of OT) Marco Scandella (2:04 of OT) John Klingberg (3:18 of OT) Tyler Seguin (3:57 of OT) John Klingberg (2:39 of OT) Jamie Benn (1:23 of OT) Chris Stewart (Shootout) Alexander Radulov (4:50 of OT) Brendan Shanahan (0:37 of OT) Luc Robitaille (13:34 of 3rd) Steve Yzerman (12:18 of 3rd) Kris Draper (7:23 of 3rd) Pierre-Marc Bouchard (0:45 of OT) Marian Gaborik (Shootout) Brett Lebda (1:37 of OT)
4/10/10 12/4/10 12/4/10 12/4/10 12/4/10 11/18/14 11/128/14 11/128/15 2/9/16 11/21/16 11/21/16 11/21/16 11/21/16 11/21/16 11/20/18 11/5/01 12/22/18 11/5/01 11/15/03 12/26/03 12/23/06 17/10/08	4-3 Loss 2-1 Loss 3-2 Win 5-4 Win 3-2 Loss 4-3 Loss 3-2 Loss 3-2 Loss 3-2 Win 2-1 Loss 3-2 Win 3-2 Loss 3-2 Tie 1-1 Tie 2-2 Tie 3-2 Win 6-5 Win	Stephane Robidas (3:37 of OT) Jamie Benn (Shootout) Nate Prosser (2:42 of OT) Marco Scandella (2:04 of OT) John Klingberg (3:18 of OT) Tyler Seguin (3:57 of OT) John Klingberg (2:39 of OT) Jamie Benn (1:23 of OT) Chris Stewart (Shootout) Alexander Radulov (4:50 of OT) Detroit (6-9-3) Filip Kuba (2:58 of OT) Brendan Shanahan (0:37 of OT) Luc Robitaille (13:34 of 3rd) Steve Yzerman (12:18 of 3rd) Kris Draper (7:23 of 3rd) Pierre-Marc Bouchard (0:45 of OT) Marian Gaborik (Shootout)

DATE	RESULT	GW/GT GOAL (TIME OF GOAL)
2/20/11	2-1 Loss	Pavel Datsyuk (Shootout)
10/15/11	3-2 Loss	Johan Franzen (4:11 of OT)
11/1/11	2-1 Win	Devin Setoguchi (1:33 of OT)
3/23/14	4-3 Win	Matt Moulson (2:15 of OT)
1/20/15	5-4 Loss	Pavel Datsyuk (Shootout)
4/4/15 3/26/17	3-2 Loss 3-2 Loss	Darren Helm (Shootout) Andreas Athanasiou (1:52 of OT)
3/20/17		Edmonton (10-6-4)
11/12/00	5-4 Loss	Doug Weight (1:24 of OT)
4/4/01	2-2 Tie	Doug Weight (19:12 of 3rd)
10/14/01	3-3 Tie	Rem Murray (3:26 of 3rd)
4/2/02	2-1 Loss	Mike Grier (2:15 of OT)
12/3/02	2-1 Loss	Mike York (1:29 of OT)
12/17/02	4-3 Win 2-1 Win	Richard Park (4:43 of OT) Jim Dowd (4:16 of OT)
1/2/03 12/18/03	1-1 Tie	Brad Isbister (19:59 of 3rd)
12/30/03	2-2 Tie	Mike York (17:43 of 3rd)
4/6/06	2-1 Win	Brian Rolston (Shootout)
10/25/07	5-4 Loss	Ales Hemsky (Shootout)
12/29/07	5-4 Win	Petteri Nummelin (1:50 of OT)
2/8/09	3-2 Win	Mikko Koivu (Shootout)
3/5/10	2-1 Loss	Mike Comrie (Shootout)
10/13/11 10/20/11	2-1 Win 2-1 Win	Devin Setoguchi (Shootout)
11/30/11	3-2 Win	Matt Cullen (Shootout)  Kyle Brodziak (Shootout)
3/11/14	4-3 Loss	Taylor Hall (Shootout)
12/4/16	2-1 Win	Mikko Koivu (3:11 of OT)
12/9/16	3-2 Win	Eric Staal (Shootout)
		Florida (2-2-1)
10/22/00	0-0 Tie	Scoreless Tie
3/9/10	3-2 Loss	Cory Stillman (Shootout)
2/23/12	3-2 Win	Erik Christensen (Shootout)
3/29/12 10/19/13	3-2 Win 2-1 Loss	Mikko Koivu (0:15 of OT)  Jonathan Huberdeau (Shootout)
10/13/13		is Angeles (10-10-5)
11/18/01	2-2 Tie	Steve Heinze (7:29 of 3rd)
11/19/02	2-2 Tie	Sergei Zholtok (5:48 of 3rd)
1/14/04	2-2 Tie	Nick Schultz (8:06 of 2nd)
1/26/04	2-2 Tie	Luc Robitaille (17:56 of 3rd)
03/04/04	1-1 Tie	Jason Wiemer (17:43 of 3rd)
10/09/05	2-1 Loss	Pavol Demitra (3:31 of OT)
3/07/06 10/18/06	3-2 Loss 2-1 Win	Lubomir Visnovsky (1:21 of OT)  Marian Gaborik (0:25 of OT)
11/11/06	3-2 Win	Todd White (Shootout)
10/16/07	4-3 Loss	Mike Cammalleri (Shootout)
3/2/08	2-1 Win	Martin Skoula (3:45 of OT)
2/24/09	2-1 Loss	Drew Doughty (Shootout)
10/25/10	3-2 Loss	Michal Handzus (Shootout)
12/11/10	3-2 Win	Brent Burns (2:50 of OT)
2/1/11	1-0 Win	Pierre-Marc Bouchard (Shootout)
3/31/12	4-3 Win 4-3 Win	Erik Christensen (Shootout) Mikko Koivu (Shootout)
3/30/13 10/3/13	3-2 Loss	Anze Kopitar (Shootout)
1/7/14	2-1 Win	Nino Niederreiter (Shootout)
10/16/15	2-1 Loss	Anze Kopitar (2:19 of OT)
1/7/17	4-3 Loss	Tanner Pearson (3:32 of OT)
2/27/17	5-4 Win	Mikael Granlund (0:12 of OT)
3/19/18	4-3 Loss	Jeff Carter (4:26 of OT)
4/5/18	5-4 Loss	Dustin Brown (0:23 of OT)
1/15/19	3-2 Win	Jason Zucker (Shootout)
10/24/00	2 2 Tin	Montreal (1-2-1) Eric Weinrich (13:22 of 3rd)
1/29/04	2-2 Tie 3-2 Loss	Richard Zednik (4:32 of OT)
12/17/05	4-3 Win	Kurtis Foster (3:13 of OT)
3/1/12	5-4 Loss	David Desharnais (Shootout)
		Nashville (8-6-5)
3/21/01	0-0 Tie	Scoreless Tie
1/10/02	2-2 Tie	Greg Johnson (16:46 of 2nd)



# ALL-TIME OVERTIME RESULTS

# ALL-TIME SHOOTOUT RESULTS



DATE	RESULT	GW/GT GOAL (TIME OF GOAL)
3/6/03	2-2 Tie	Pascal Dupuis (8:28 of 2nd)
12/23/03	3-3 Tie	Jason Wiemer (16:55 of 2nd)
1/12/04	3-3 Tie	Sergei Zholtok (19:46 of 3rd)
11/16/06	7-6 Win	Brian Rolston (Shootout)
2/17/08	5-4 Win	Marian Gaborik (4:55 of OT)
12/2/09	5-4 Win	Andrew Ebbett (1:26 of OT)
12/28/11	2-1 Loss	Colin Wilson (Shootout)
4/3/12 2/9/13	2-1 Loss 2-1 Win	Alexander Radulov (Shootout)  Devin Setoguchi (4:21 of OT)
3/9/13	2-1 Win	Matt Cullen (Shootout)
2/6/14	3-2 Win	Nino Niederreiter (2:16 of OT)
12/20/14	6-5 Loss	Mattias Ekholm (1:45 of OT)
3/17/15	3-2 Win	Matt Dumba (0:22 of OT)
12/27/16	3-2 Win	Jared Spurgeon (2:46 of OT)
3/27/18	2-1 Loss	Kyle Turris (Shootout)
3/3/19	3-2 Loss	Ryan Johansen (Shootout)
3/5/19	5-4 Loss	Ryan Johansen (Shootout)
1.00.00		Jersey (0-6-2)
1/26/02	2-2 Tie	Stacy Roest (13:07 of 2nd)
2/17/04	4-4 Tie	Brian Gionta (13:33 of 3rd)
12/3/05 3/13/08	3-2 Loss 4-3 Loss	Victor Kozlov (Shootout)  Jamie Langenbrunner (Shootout)
3/20/14	4-3 LOSS 4-3 LOSS	Andy Greene (2:00 of OT)
10/22/16	2-1 Loss	Taylor Hall (0:29 of OT)
11/20/17	4-3 Loss	John Moore (0:52 of OT)
2/15/19	5-4 Loss	Nico Hischler (3:19 of OT)
		slanders (2-2-0)
2/9/08	4-3 Win	Brent Burns (2:34 of OT)
12/17/11	2-1 Loss	Frans Nielsen (Shootout)
3/24/15	2-1 Win	Zach Parise (Shootout)
3/17/19	3-2 Loss	Brock Nelson (1:04 of OT)
2/5/02		Rangers (0-1-0)
3/5/02	3-2 Loss	Brian Leetch (3:44 of OT) tawa (2-3-1)
12/20/00	2-2 Tie	Darby Hendrickson (5:37 of 3rd)
3/12/02	4-3 Loss	Magnus Arvedson (1:41 of OT)
10/11/11	4-3 Loss	Jason Spezza (Shootout)
3/3/15	3-2 Win	Charlie Coyle (Shootout)
3/15/16	3-2 Loss	Erik Karlsson (4:29 of OT)
11/13/16	2-1 Win	Matt Dumba (3:57 of OT)
		delphia (1-1-1)
10/11/00	3-3 Tie	Eric Desjardins (10:37 of 3rd)
3/25/10	4-3 Win 4-3 Loss	Kyle Brodziak (2:33 of OT)
1/7/16		Michael Del Zotto (4:23 of OT) sburgh (1-0-1)
11/14/02	1-1 Tie	Richard Park (8:10 of 2nd)
11/18/08	2-1 Win	Marek Zidlicky (Shootout)
11/10/00		n Jose (8-5-2)
10/6/01	0-0 Tie	Scoreless Tie
10/16/01	3-3 Tie	Mike Ricci (17:28 of 3rd)
10/31/02	2-1 Win	Sergei Zholtok (4:50 of 3rd)
2/3/06	3-2 Win	Brian Rolston (Shootout)
3/9/08	3-2 Loss	Patrick Marleau (Shootout)
3/19/08	4-3 Loss	Jeremy Roenick (Shootout)
12/31/08	3-2 Win	Brent Burns (1:38 of OT) Mikko Koivu (4:46 of OT)
3/5/09 3/10/09	4-3 Win 5-4 Loss	Christian Ehrhoff (3:34 of OT)
1/10/12	5-4 Win	Matt Cullen (Shootout)
1/25/14	3-2 Loss	Joe Thornton (3:30 of OT)
10/30/14	4-3 Win	Jason Pominville (Shootout)
1/6/15	4-3 Loss	Marc-Edouard Vlasic (3:09 of OT)
12/10/17	4-3 Win	Nino Niederreiter (3:26 of OT)
2/25/18	3-2 Win	Jared Spurgeon (4:48 of OT)
0.10.10.1		Louis (8-9-5)
3/6/01	3-3 Tie	Cam Stewart (17:59 of 3rd)
3/14/01	1-0 Loss	Scott Young (3:09 of OT)
10/19/01 12/2/01	3-2 Loss 4-4 Tie	Keith Tkachuk (0:46 of OT) Al Macinnis (17:59 of 3rd)
14/4/01	T T 110	m macmins (17.55 th stu)

0/12/02         2-2 Tie         Andrew Brunette (           7/5/04         1-1 Tie         Andrei Zyuzin (13:           1/17/04         2-2 Tie         Doug Weight (18:           1/17/04         2-1 Loss         Lee Stempniak (0:           7/04/06         2-1 Loss         Lee Stempniak (0:           1/13/07         3-2 Win         Marian Gaborik (2:           1/10/08         2-1 Win         Brent Burns (Shoo           7/11/11         3-2 Win         Mikko Koivu (Shoo'           1/19/11         3-2 Win         Matt Cullen (Shoo'           1/19/11         3-2 Win         Matt Cullen (Shoo'           1/19/11         3-2 Loss         Kevin Shattenkirk           1/27/13         4-5 Loss         Vladimir Sobotka (           1/29/14         3-2 Loss         J. J. Oshie (Shootou           1/29/14         3-2 Loss         David Backes (4:2           1/26/16         4-3 Loss         David Perron (Shootou           2/2/17         2-1 Win         Matt Dumba (0:39)           2/24/19         2-1 Win         Ryan Donato (2:29)           3-3 Tie         Andrew Brunette (	25 of 2nd) 33 of 3rd) 25 of OT) softout) :21 of OT) tout) tout) tout) tout) tout) tout) (Shootout) (2:16 of OT) tt) of OT) of OT) of OT)
1-1 Tie	25 of 2nd) 33 of 3rd) 25 of OT) softout) :21 of OT) tout) tout) tout) tout) tout) tout) (Shootout) (2:16 of OT) tt) of OT) of OT) of OT)
\( 1/17/04 \) 2-2 Tie \) Doug Weight (18.2) \\ \( 1/10/06 \) 2-1 Loss \) Lee Stempniak (0: \) \\ \( 1/10/06 \) 2-1 Loss \) Lee Stempniak (0: \) \\ \( 1/10/06 \) 5-4 Win \) Brian Rolston (Shr \) \\ \( 1/10/08 \) 2-1 Win \) Marian Gaborik (2: \) \\ \( 1/10/08 \) 2-1 Win \) Marian Gaborik (2: \) \\ \( 1/10/08 \) 2-1 Win \) Mikko Koivu (Shoo \) \\ \( 1/11/11 \) 3-2 Win \) Mikko Koivu (Shoo \) \\ \( 1/19/11 \) 3-2 Win \) Matt Cullen (Shoo \) \\ \( 1/19/11 \) 3-2 Loss \) Kevin Shattenkirk \\ \( 1/14/12 \) 3-2 Loss \) Vladimir Shootka \\ \( 1/29/14 \) 3-2 Loss \) Vladimir Shootka \\ \( 1/29/14 \) 3-2 Loss \) David Backes (4:2 \) \\ \( 1/26/16 \) 4-3 Loss \) David Backes (4:2 \) \\ \( 1/26/16 \) 4-3 Loss \) David Backes (4:2 \) \\ \( 1/26/16 \) 4-3 Loss \) David Backes (4:2 \) \\ \( 1/26/16 \) 4-3 Loss \) David Backes (4:2 \) \\ \( 1/22/17 \) 2-1 Win \) Matt Dumba (0:39 \) \\ \( 1/24/19 \) 2-1 Win \) Matt Dumba (0:39 \) \\ \( 1/17/03 \) 3-3 Tie \) Andrew Brunette (	3 of 3 rd) 25 of OT) 25 of OT) 22 of OT) 22 of OT) 22 of OT) 23 of OT) 24 of OT) 25 of OT) 26 of OT) 26 of OT) 27 of OT) 28 of OT) 29 of OT) 29 of OT) 20 of OT) 20 of OT) 21 of OT) 21 of OT) 22 of OT) 23 of OT) 24 of OT) 25 of OT) 26 of OT) 26 of OT) 27 of OT) 28 of OT) 29 of OT) 20 of OT) 20 of OT) 20 of OT) 20 of OT) 21 of OT) 22 of OT) 23 of OT) 25 of OT) 26 of OT) 26 of OT) 27 of OT) 28 of OT) 29 of OT) 29 of OT)
	25 of 0T) cotout) :21 of 0T) tout) tout) tout) tout) tout) tout) (Shootout) (2:16 of 0T) it) o (Shootout) 6 of 0T) ofout) of 0T)
1/04/06   5-4 Win   Brian Rolston (Shc   1/30/07   3-2 Win   Marian Gaborik (2   1/10/08   2-1 Win   Brent Burns (Shoo   1/11/11   5-4 Win   John Madden (Sho   1/19/11   3-2 Win   Mikko Koivu (Shoo   1/19/11   3-2 Win   Matt Cullen (Sho   1/19/11   3-2 Win   Matt Cullen (Sho   1/19/11   3-2 Loss   Kevin Shattenkirk   1/27/13   4-5 Loss   Vladimir Sobotka (9/14   3-2 Loss   Vladimir Sobotka (9/14   3-2 Loss   Vladimir Tarasenk   1/29/14   3-2 Loss   David Backes (4:2   1/26/16   4-3 Loss   David Backes (4:2   1/26/16   4-3 Loss   David Perron (Shoo   1/29/17   2-1 Win   Matt Dumba (0:39   1/24/19   2-1 Win   Matt Dumba (0:39   1/24/19   3-3 Tie   Andrew Brunette (1/27/10/3   3-3 Tie   Andrew Brunette (1/27/10/3   1/	:21 of OT) tout) tout) tout) tout) tout) (Shootout) (2:16 of OT) it) o (Shootout) 6 of OT) otout)
	tout) otout) tout) tout) tout) (Shootout) (2:16 of OT) ut) o (Shootout) 6 of OT) otout)
1/11/11   5-4 Win   John Madden (Sho   1/29/11   3-2 Win   Mikko Koivu (Shoo'   1/19/11   3-2 Win   Matt Cullen (Shoot   1/14/12   3-2 Loss   Kevin Shattenkirk   1/27/13   4-5 Loss   Vladimir Sobotka (9/9/14   3-2 Loss   T.J. Oshie (Shootou   1/29/14   3-2 Loss   Vladimir Tarasenk   0/31/15   3-2 Loss   David Backes (4:2   1/26/16   4-3 Loss   David Perron (Shootou   1/29/17   2-1 Win   Matt Dumba (0:39   1/24/19   2-1 Win   Matt Dumba (0:39   Tampa Bay (3-2-1)   1/17/03   3-3 Tie   Andrew Brunette (	otout) tout) tout) (Shootout) (2:16 of OT) ut) o (Shootout) 6 of OT) otout)
	tout) tout) (Shootout) (2:16 of OT) it) o (Shootout) 6 of OT) otout) of OT)
1/19/11   3-2 Win   Matt Cullen (Shoot   1/14/12   3-2 Loss   Kevin Shattenkirk   1/14/12   3-2 Loss   Kevin Shattenkirk   1/14/12   3-2 Loss   Vladimir Shootka   1/29/14   3-2 Loss   Vladimir Tarasenk   1/29/14   3-2 Loss   David Backes (4:2   1/26/16   4-3 Loss   David Backes (4:2   1/26/16   4-3 Loss   David Perron (Shootka   1/24/19   2-1 Win   Matt Dumba (0:39   Ryan Donato (2:29   Tampa Bay (3-2-1)   1/17/03   3-3 Tie   Andrew Brunette (	tout) (Shootout) (2:16 of OT) it) o (Shootout) 6 of OT) otout) of OT)
/14/12         3-2 Loss         Kevin Shattenkirk           /27/13         4-5 Loss         Vladimir Sobotka (bootou           /9/14         3-2 Loss         T.J. Oshie (Shootou           /1/29/14         3-2 Loss         Vladimir Tarasenk           /0/31/15         3-2 Loss         David Backes (4:2           1/26/16         4-3 Loss         David Perron (Shootou           2/2/17         2-1 Win         Matt Dumba (0:39           /24/19         2-1 Win         Ryan Donato (2:29           Tampa Bay (3-2-1)         Andrew Brunette (	(Shootout) (2:16 of OT) ut) o (Shootout) 6 of OT) otout) o f OT)
	(2:16 of OT) ut) o (Shootout) 6 of OT) otout) o f OT)
	o (Shootout) 6 of OT) otout)
1/29/14     3-2 Loss     Vladimir Tarasenk       0/31/15     3-2 Loss     David Backes (4:2       1/26/16     4-3 Loss     David Perron (Sho       2/2/17     2-1 Win     Matt Dumba (0:39       7/24/19     2-1 Win     Ryan Donato (2:29       Tampa Bay (3-2-1)     Andrew Brunette (	6 of OT) otout) I of OT)
0/31/15 3-2 Loss David Backes (4:2 1/26/16 4-3 Loss David Perron (Sho 2/2/17 2-1 Win Matt Dumba (0:39 1/24/19 2-1 Win Ryan Donato (2:29 Tampa Bay (3-2-1) 1/17/03 3-3 Tie Andrew Brunette (	6 of OT) otout) I of OT)
1/26/16   4-3 Loss   David Perron (Sho  2/2/17   2-1 Win   Matt Dumba (0:39  /24/19   2-1 Win   Ryan Donato (2:29   Tampa Bay (3-2-1)  /17/03   3-3 Tie   Andrew Brunette (	otout) of OT)
2/2/17     2-1 Win     Matt Dumba (0:39 representation)       /24/19     2-1 Win     Ryan Donato (2:29 representation)       Tampa Bay (3-2-1)     Tampa Bay (3-2-1)       /17/03     3-3 Tie     Andrew Brunette (	of OT)
/24/19         2-1 Win         Ryan Donato (2:29           Tampa Bay (3-2-1)           /17/03         3-3 Tie         Andrew Brunette (	
Tampa Bay (3-2-1) /17/03 3-3 Tie Andrew Brunette (	( OT)
/17/03 3-3 Tie Andrew Brunette (	OT UI)
0/18/08 1-0 Win Antti Miettinen (Sh	
1/12/09 4-3 Loss Vincent Lecavalier	(Shootout)
/2/16 3-2 Loss Ryan Callahan (Sh	
/10/17 2-1 Win Mikko Koivu (Shoot	
0/20/18 5-4 Win Mikael Granlund (3	3:43 of OT)
Toronto (1-0-0)	
1/13/13 2-1 Win Zach Parise (Shoot	tout)
Vancouver (8-10-5)	40 (OT)
/30/01 3-2 Loss Mattias Ohlund (1	
/4/01 4-3 Win Aaron Gavey (2:26	OT UI)
/25/01 2-2 Tie Filip Kuba (4:23 of /5/02 5-4 Loss Brendan Morrison	1 3rd)
/5/02 5-4 Loss Brendan Morrison	(2:23 of 01)
/28/03 2-2 Tie Sergei Zholtok (9:3	38 of 3rd)
0/18/03 2-2 Tie Henrik Sedin (18:2	(D1 C TO OT 3rd)
2/06/03 1-1 Tie Trevor Linden (17:	
/10/04 1-1 Tie Geoff Sanderson (	
/12/06 3-2 Loss Daniel Sedin (1:26	) U( U1)
/31/06 2-1 Win Mikko Koivu (Shoot	(Chastaut)
0/10/06 2-1 Win Petteri Nummelin	
/14/07 3-2 Loss Sami Salo (4:20 of	
/4/07 4-3 Loss Daniel Sedin (Shoo	
/11/07 3-2 Win Brent Burns (4:24	
/14/08 5-4 Win Mikko Koivu (Shoo	
/20/08 3-2 Loss Daniel Sedin (3:18	of UI)
/31/09 4-3 Win Marc-Andre Bergel	1011 (1:52 0T UI)
/31/09 2-1 Loss Henrik Sedin (4:00	
/4/10 4-3 Loss Sami Salo (2:15 of	
0/22/11 3-2 Loss Sami Salo (4:39 of	
2/17/13 3-2 Win Jason Pominville (1/28/14 2.1 Win Justin Fentains (5)	OU0010011)
/28/14 2-1 Win Justin Fontaine (SI	nootout)
/14/18 3-2 Loss Brandon Sutter (2:	(10 10 00:
Vegas (0-1-0)	4\
0/6/18 2-1 Loss Erik Haula (Shooto	JUL)
Washington (1-2-0)	tout\
0/12/06 3-2 Win Mikko Koivu (Shoot	(Chootaut)
1/7/13 3-2 Loss Nicklas Backstrom	(JU0JOONS)
/28/17 5-4 Loss T.J. Oshie (1:52 of	UI)
Winnipeg (2-4-1)	2C of 1-1\
/3/01 1-1 Tie Donald Audette (4:	
/7/08	Snootout)
/16/12 4-3 Loss Evander Kane (Sho	ootout)
1/23/13 3-2 Win Charlie Coyle (Sho	
1/16/14 4-3 Win Marco Scandella (	
2/27/14	

SEASON	OUHS	TOUTS		HOME	ROAD	TOTAL
2005-06		8		2-1	3-2	5-3
006-07		17		7-4	3-3	10-7
007-08		11		0-3	3-5	3-8
008-09		8		3-2 2-1		5-3
009-10		12		3-4 2-3		5-7
010-11		8		1-3	2-2	3-5
011-12	2	20		6-3	5-6	11-9
012-13		6		2-2	2-0	4-2
013-14	1	16		3-4	5-4	8-8
014-15		7		2-2	2-1	4-3
015-16		5		1-1	2-1	3-2
016-17		5		2-0	1-2	3-2
017-18		6		2-1	1-2	3-3
018-19		5		1-2	0-2	1-4
DTALS		34		35-32	33-34	68-66
PPONENT	DATE	WILD	OPP	GOALTEN		DECIDING GOA
naheim (3-1)	11/06/05	2-3	1-3	Fernandez/0		Randy Robitail
	10/27/06	1-2	0-3	Fernandez/0		Mikko Koiv
	12/4/09	2-4	1-4	Backstrom		Guillaume Latendres
	2/17/18	2-11	3-11	Dubnyk/G		Nick Ritch
rizona (2-1)	3/8/12	3-5	2-5	Hackett/Laf		Dany Heatl
izona (z. 1)	12/13/14	2-2	1-3	Backstrom/		Mikko Koiv
	1/25/16	0-3	1-2	Dubnyk/Doi		Anthony Ducla
oston (1-1)	11/25/09	1-4	2-4	Backstrom		David Krej
	4/8/14	1-3	0-3	Bryzgalov		Mikko Koiy
uffalo (1-1)	3/5/16	2-4	1-4	Dubnyk/Lehner		Jason Pominvil
	2/5/19	0-3	1-3	Dubnyk/Ullmark		Sam Reinha
algary (6-5)	12/07/06	2-2	1-3	Fernandez/Kiprusoff		Mikko Koiy
	01/26/07	2-2	0-2	Backstrom/k	•	Pavol Demit
	02/28/07	0-3	1-3	Harding/Ki		Jarome Igin
	03/27/07	0-2	2-2	Backstrom/k	•	Alex Tangu
	01/16/08	0-2	2-3	Backstrom/k	·	Kristian Huselii
	12/3/10	1-3	2-3	Backstrom/k		Rene Bourgi
	4/8/10	2-3	0-2	Dubielewicz/l		Brent Buri
	3/22/12	1-4	0-4	Harding/Ki	·	Devin Setoguc
	2/11/13	2-2	1-3	Backstrom		Mikko Koiv
	12/2/16	1-3	2-2	Dubnyk/Jo		Sean Monaha
	12/12/17	2-5	1-5	Stalock/S		Mikael Granlur
arolina (2-3)	11/15/09	0-3	1-3	Backstrom/L		Jussi Jokine
(= 0,	10/8/10	0-3	1-3	Backstrom		Jeff Skinn
	11/9/13	3-3	1-2	Harding/F	Peters	Mikko Koiv
	3/19/16	2-3	1-3	Dubnyk/\		Zach Paris
	10/7/17	0-3	1-3	Stalock/D		Jaccob Slav
hicago (7-2)	12/05/06	3-6	2-6	Fernandez/Kh		Pierre-Marc Boucha
<u> </u>	1/14/07	1-2	0-3	Fernandez/Kh		Pavol Demit
	1/9/10	2-8	1-8	Harding/		Owen Nota
	12/14/11	0-2	2-2	Backstrom.		Jonathan Toev
	4/1/12	2-3	1-3	Harding/E		Devin Setoguc
	4/5/12	1-3	0-3	Harding/Cr		Devin Setoguc
	2/4/12	1-3	2-2	Backstrom/L		Jamie Ber
	1/30/13	2-3	1-3	Backstrom/0		Matt Culle
	4/3/14	0-3	1-3	Bryzgalov/C		Marian Hoss



# ALL-TIME SHOOTOUT RESULTS

# ALL-TIME SHOOTOUT RESULTS



OPPONENT	DATE	WILD	OPP	GOALTENDERS	DECIDING GOAL
	3/20/16	1-2	0-3	Dubnyk/Darling	Charlie Coyle
Colorado (5-6)	11/18/06	1-3	2-3	Backstrom/Budaj	Joe Sakic
	1/6/07	1-4	2-4	Fernandez/Budaj	Milan Hejduk
	4/6/08	0-2	2-2	Harding/Theodore	Wojtek Wolski
	3/12/09	2-2	0-2	Backstrom/Budaj	Wojtek Wolski
	3/17/09	2-3	1-3	Backstrom/Budaj	Marek Zidlicky
	10/21/09	1-3	0-3	Backstrom/Anderson	Mikko Koivu
	11/28/09	2-2	0-2	Harding/Anderson	Mikko Koivu
	2/14/13	0-2	2-2	Backstrom/Giguere	Milan Hejduk
	11/30/13	0-3	1-3	Harding/Varlmov	Ryan O'Reilly
	12/14/13	2-2	1-3	Harding/Varlmov	Mikko Koivu
	11/24/17	2-3	0-2	Stalock/Bernier	Charlie Coyle
Columbus (2-5)	10/28/05	1-8	2-8	Roloson/Prusek	Trevor Letowski
	11/30/05	0-3	1-3	Fernandez/Leclaire	Jaroslav Balastik
	11/15/08	2-3	0-2	Backstrom/Mason	Marek Zidlicky
-	12/27/10	1-2	3-3	Theodore/Mason	Kyle Wilson
	4/13/13	0-2	2-2	Backstrom/Bobrovsky	Mark Letestu
	3/15/14	2-4	3-4	Kuemper/Bobrovsky	Ryan Johansen
	1/30/18	2-4	1-4	Dubnyk/Bobrovsky	Zach Parise
Dallas (2-4)	12/02/06	1-3	3-3	Backstrom/Turco	Jussi Jokinen
	1/20/07	2-9	3-9	Backstrom/Turco	Stu Barnes
-	2/20/07	1-3	0-3	Backstrom/Turco	Mikko Koivu
	4/10/10	0-4	1-4	Backstrom/Lehtonen	Jamie Benn
	2/4/12	1-3	2-2	Backstrom/Lehtonen	Jamie Benn
-	1/24/17	3-5	2-5	Dubnyk/ Lehtonen	Chris Stewart
Detroit (1-5)	1/10/08	2-3	1-3	Harding/Osgood	Marian Gaborik
	1/03/08	0-3	1-2	Harding/Osgood	Pavel Datsyuk
-	1/21/10	2-8	3-8	Backstrom/Howard	Drew Miller
	2/20/11	0-2	2-3	Backstrom/Howard	Pavel Datsyuk
	1/20/15	0-2	2-2	Kuemper/Mrazek	Pavel Datsyuk
-	1/20/15	2-8	3-8	Dubnyk/Howard	Darren Helm
Edmonton (6-3)	4/06/06	2-3	1-3	Fernandez/Roloson	Brian Rolston
	10/25/07	1-3	2-3	Harding/Roloson	Ales Hemsky
-	2/8/09	1-4	0-4	Backstrom/Roloson	Mikko Koivu
	3/5/10	2-6	3-6	Backstrom/Deslauriers	Mike Comrie
	10/13/11	2-4	1-4	Backstrom/Khabibulin	Devin Setoguchi
	10/20/11	1-2	0-3	Backstrom/Khabibulin	Matt Cullen
	11/30/11	4-6	3-6	Backstrom/Khabibulin	Kyle Brodziak
	3/11/14	2-4	3-4	Kuemper/Fasth	Taylor Hall
	12/9/16	3-6	2-6	Dubnyk/Talbot	Eric Staal
Florida (1-2)	3/9/10	0-4	1-4	Backstrom/Vokoun	Cory Stillman
	2/23/12	2-2	0-2	Backstrom/Theodore	Erik Christensen
-	10/19/13	0-2	2-2	Harding/Thomas	Jonathan Huberdeau
Los Angeles (6-4)	11/11/06	3-6	2-6	Fernandez/Garon	Todd White
Edd Milligolds (6-1)	10/16/07	1-2	3-3	Backstrom/Aubin	Mike Cammalleri
-	2/24/09	1-4	2-4	Backstrom/Quick	Drew Doughty
-	10/25/10	2-5	3-5	Backstrom/Quick	Michal Handzus
	2/1/11	1-2	0-3	Backstrom/Bernier	Pierre-Marc Bouchard
-	3/31/12	2-2	0-2	Backstrom/Bernier	Erik Christensen
	3/30/13	3-3	1-2	Backstrom/Quick	Mikko Koivu
	10/3/13	0-2	2-2	Backstrom/Quick	Anze Kopitar
	1/7/14	1-4	0-4	Kuemper/Quick	Nino Niederreiter
	1/1/14	1-4	0-4	•	Jason Zucker
	1/13/19	1-3	U-3	Stalock/Quick	Jason Zucker

OPPONENT	DATE	WILD	OPP	GOALTENDERS	DECIDING GOAL
Montreal (0-1)	3/1/12	0-3	1-3	Harding/Price	David Desharnais
Nashville (2-5)	11/16/06	3-4	2-4	Backstrom/Mason	Brian Rolston
	12/28/11	1-3	0-3	Harding/Rinne	Colin Wilson
	4/3/12	0-3	1-2	Backstrom/Lindback	Alexander Radulov
	3/9/13	2-3	1-3	Backstrom/Rinne	Matt Cullen
	3/27/18	0-3	1-2	Dubnyk/Rinne	Kyle Turris
	3/3/19	1-4	2-4	Stalock/Saros	Ryan Johansen
	3/5/19	0-4	1-4	Dubnyk/Rinne	Ryan Johansen
New Jersey (0-2)	12/03/05	0-3	1-3	Fernandez/Brodeur	Victor Kozlov
	03/13/08	0-3	1-3	Backstrom/Brodeur	Jamie Langenbrunner
N. Y. Islanders (1-1)	12/17/11	0-3	1-2	Backstrom/Montoya	Frans Nielsen
	3/24/15	1-2	0-3	Dubnyk/Halak	Zach Parise
Ottawa (1-1)	10/11/11	1-2	3-3	Backstrom/Anderson	Jason Spezza
	3/3/15	3-5	2-5	Dubnyk/Hammond	Charlie Coyle
Pittsburgh (1-0)	11/18/08	1-2	0-3	Backstrom/Sabourin	Marek Zidlicky
San Jose (3-2)	02/02/06	1-5	0-5	Fernandez/Toskala	Brian Rolston
	03/09/08	1-3	2-3	Backstrom/Nabokov	Patrick Marleau
	03/19/08	1-3	2-3	Backstrom/Nabokov	Jeremy Roenick
	1/10/12	2-2	0-2	Harding/Niemi	Matt Cullen
	10/30/14	2-3	1-3	Kuemper/Niemi	Jason Pominville
St. Louis (5-4)	04/04/06	2-3	1-3	Harding/Divis	Brian Rolston
	02/10/08	2-6	1-6	Harding/Legace	Brent Burns
	2/11/11	4-9	3-9	Theodore/Halak	John Madden
	3/29/11	2-3	1-3	Theodore/Halak	Mikko Koivu
	11/19/11	2-3	1-3	Harding/Halak	Matt Cullen
	1/14/12	0-3	1-3	Harding/Halak	Kevin Shattenkirk
	3/9/14	0-2	2-2	Brygalov/Elliott	T.J. Oshie
	11/29/14	0-3	1-3	Backstrom/Allen	Vladimir Tarasenko
	11/26/16	0-4	1-4	Dubnyk/Allen	David Perron
Tampa Bay (2-2)	10/18/08	1-2	0-3	Backstrom/Smith	Antti Miettinen
	11/12/09	0-2	2-2	Backstrom/Niittymaki	Vincent Lecavalier
	1/2/16	0-3	1-2	Dubnyk/Vasilevskiy	Ryan Callahan
	2/10/17	1-3	0-3	Dubnyk/Vasilevskiy	Mikko Koivu
Toronto (1-0)	11/13/13	2-3	0-2	Harding/Bernier	Zach Parise
Vancouver (5-1)	03/31/06	1-3	0-3	Fernandez/Auld	Mikko Koivu
	10/10/06	3-4	2-4	Fernandez/Luongo	Petteri Nummelin
	03/04/07	2-6	3-6	Backstrom/Luongo	Daniel Sedin
	02/14/08	2-3	1-3	Backstrom/Luongo	Mikko Koivu
	12/17/13	1-3	0-3	Harding/Luongo	Jason Pominville
	2/28/14	1-7	0-7	Kuemper/Lack	Justin Fontaine
Vegas (0-1)	10/6/18	0-3	1-3	Dubnyk/Fleury	Erik Haula
Washington (1-1)	10/12/06	1-2	0-3	Fernandez/Johnson	Mikko Koivu
	11/7/13	0-3	1-3	Harding/Holtby	Nicklas Backstrom
Winnipeg (1-2)	03/07/08	0-3	1-3	Backstrom/Hedberg	Erik Christensen
	2/16/12	1-4	2-4	Backstrom/Mason	Evander Kane
	11/23/13	2-4	1-4	Backstrom/Pavelec	Charlie Coyle



# **ALL-TIME SHUTOUTS**

# **ALL-TIME SHUTOUTS**



	BY THE
2018-19 (2)	
<b>2018-19 (2)</b> 1/7/19 at MTL (1-0)	(Dubnvk-32 s
3/7/19 at TB (3-0)	
<b>!017-18 (6)</b> .1/9/17 at MTL (3-0)	(Dubnyk-41 s
1/11/17 at PHI (1-0)	
1/14/17 vs. PHI (3-0)	(Dubnyk-30 s
2/14/17 vs. TOR (2-0)	
/10/18 vs. CHI (3-0)	
/2/18 vs. EDM (3-0)	
<b>016-17 (5)</b> 0/25/16 at BOS (5-0)	
0/25/16 at BOS (5-0)	(Dubnyk-27 s
0/27/16 at BUF (4-0)	
0/29/16 vs. DAL (4-0)	
1/17/16 vs. BOS (1-0)	
2/20/16 vs. COL (2-0)	
<b>015-16 (8)</b> 0/24/15 vs. ANA (3-0)	(D. I. I. 15
1/7/15 vs. TB (1-0)	
1/21/15 vs. NSH (4-0)	
2/3/15 vs. TOR (1-0)	
.2/12/15 at SJ (2-0)/21/16 at LA (3-0)	
3/26/16 at COL (4-0)	
<b>2014-15 (8)</b> 0/9/14 vs. COL (5-0)	(Kuampar_16 o
0/11/14 at COL (3-0)	(Kuemper-10 3
0/23/14 vs. ARI (2-0)	
/15/15 at BUF (7-0)	
/29/15 at CGY (1-0)	
/3/15 vs. CHI (3-0)	
/7/15 vs. COL (1-0)	
/20/15 at EDM (4-0)	
<b>013-14 (8)</b> 0/22/13 vs. NSH (2-0)	(Harding-16 s
1/3/13 vs. NJ (4-0)	
2/2/13 vs. PHI (2-0)	(Harding-21 s
/12/14 at NSH (4-0)	(Kuemper-23 s
//27/14 at EDM (3-0)	(Kuemper-21 s
/18/14 at NYI (6-0)	(Bryzgalov-36 s
/5/14 vs. PIT (4-0)	(Bryzgalov-20 s
/7/14 at WPG (1-0)	(Bryzgalov-24 s
<b>!012-13 (3)</b> /20/13 vs. DAL (1-0)	
/20/13 vs. DAL (1-0)	(Harding-24 s
3/23/13 vs. SJS (2-0)	
/7/13 at CBJ (3-0)	(Backstrom-24 s
<b>011-12 (6)</b> 0/29/11 vs. DET (1-0)	
0/29/11 vs. DEI (1-0)	(Harding-36 s
1/8/11 at CGY (3-0)	
2/2/12 at COL (1-0)	
2/2/12 at COL (1-0) 2/9/12 vs. BOS (2-0)	(Backstrom-48 s
2/2/12 at COL (1-0) 2/9/12 vs. BOS (2-0) 3/19/12 vs. VAN (2-0)	(Backstrom-48 s
/2/12 at COL (1-0)/9/12 vs. BOS (2-0)/19/12 vs. VAN (2-0)	(Backstrom-48 s (Harding-33 s
//2/12 at COL (1-0)//9/12 vs. BOS (2-0)//19/12 vs. VAN (2-0)//19/12 vs. VAN (2-0)//19/11 (5) 1/2/10 vs. SJ (1-0)//19/11 vs. SJ (1-0)/	(Backstrom-48 s (Harding-33 s (Backstrom-36 s
1/17/11 vs. COL (1-0)	(Backstrom-48 s (Harding-33 s (Backstrom-36 s (Theodore-26 s
2/2/12 at COL (1-0) 2/9/12 vs. BOS (2-0) 1/19/12 vs. VAN (2-0) 1/2/10 vs. SJ (1-0) 1/2/10 vs. SJ (1-0) 1/8/11 at PIT (4-0)	(Backstrom-48 s (Harding-33 s (Backstrom-36 s (Theodore-26 s (Khudobin-32 s
2/2/12 at COL (1-0) 2/9/12 vs. 80S (2-0) 2/19/12 vs. VAN (2-0) 2/10-11 (5) 1/2/10 vs. SJ (1-0) /8/11 at PIT (4-0)	(Backstrom-48 s (Harding-33 s (Backstrom-36 s (Theodore-26 s (Khudobin-32 s (Backstrom-37 s

ILD (103)	
2009-10 (3)	
12/9/09 at COL (1-0)	
1/28/10 at COL (1-0)	
3/3/10 at CGY (4-0)	
<b>2008-09 (8)</b> 10/18/08 at TB (1-0, S0)	(Dealest 20 )
11/13/08 vs. ARI (4-0)	
1/4/09 at COL (2-0)	
1/6/09 at BOS (1-0)	
2/4/09 vs. ANA (3-0)	
3/22/09 vs. EDM (3-0)	
4/3/09 vs. CGY (4-0)	
<b>2007-08 (5)</b> 10/4/07 vs. CHI (1-0)	(Backstrom-27 sv)
10/10/07 vs. EDM (2-0)	(Backstorm-21 sv)
10/14/07 at ANA (2-0)	
3/15/08 vs. LA (2-0)	
3/28/08 vs. VAN (4-0)	(Backstrom-28 sv)
<b>2006-07 (8)</b> 10/14/06 vs. CBJ (5-0)	
11/24/06 vs. ARI (4-0)	
01/19/07 at CHI (3-0)	
02/3/07 at ARI (1-0)	
03/1/07 at EDM (5-0)	
03/2//07 vs. CGY (0-1)	
04/5/07 vs. EDM (3-0)	
2005-06 [3] 10/12/05 vs. VAN (6-0)	(Roloson-33 sv)
12/8/05 at PIT (5-0)	
04/11/06 vs. CHI (2-0)	
	=
2003-04 [7] 11/7/03 at CGY (3-0)	(Roloson-34 sv)
11/11/03 vs. VAN (1-0)	
12/3/03 vs. EDM (1-0)	
2/2/04 vs. STL (4-0)	
2/13/04 vs. EDM (3-0)	
3/18/04 at BOS (2-0)	
4/4/04 vs. STL (3-0)	
<b>2002-03 (6)</b> 11/16/02 vs. WSH (1-0)	(Dolesen 17 1
2/10/03 at PHI (1-0) 2/12/03 vs. PHI (2-0)	
2/12/03 vs. PHI (2-0)	
3/23/03 vs. DET (4-0)	
3/31/03 vs. CGY (3-0)	
<b>2001-02 (6)</b> 10/6/01 at SJ (0-0)	(Roloson-36 sv)
11/21/01 at SJ (2-0)	
11/29/01 vs. FLA (6-0)	
1/2/02 vs. TB (2-0)	
3/7/02 at STL (3-0)	
3/10/02 vs. CBJ (5-0)	(Roloson-14 sv)
2000-01 (6)	
10/22/00 vs. FLA (0-0)	
11/24/00 vs. CHI (2-0)	
12/17/00 vs. DAL (6-0)	
1/10/01 vs. WSH (3-0)	
1/24/01 at ANA (5-0)	
3/21/01 vs. NSH (0-0)	(wcLennan-2/ sv)

2018-19 (11) 12/6/18 at CGY (0-2) 12/18/18 vs. SJ (0-4) 1/8/19 at BOS (0-4) 1/17/19 vs. ANA (0-3) 2/17/19 vs. STL (0-4) 2/19/19 vs. ANA (0-4) 3/11/19 vs. SJ (0-3) 3/25/19 vs. NSH (0-1) 3/31/19 at ARI (0-4) 4/4/19 vs. BOS (0-3) 4/6/19 at DAL (0-3) 2017-18 (4) 10/24/17 vs. VAN (0-1) 11/4/17 vs. CHI (0-2) 12/23/17 at TB (0-3) 2016-17 (5)		sv) sv) sv) sv) sv) sv) sv) sv) sv)	2008-09 (6) 10/18/08 at TB (0 11/8/08 at VAN (0 12/6/08 at NSH (0 17/7/09 vs. ANA (1 2/6/09 vs. NSH (0 3/20/09 at NJ (0-2 2007-08 (4) 11/23/07 vs. CBJ 12/7/07 at DET (0 2/7/08 vs. DAL (0-2 2/20/08 at CHI (0
12/18/18 vs. SJ (0-4) 1/8/19 at BOS (0-4) 1/17/19 vs. ANA (0-3) 2/17/19 vs. STL (0-4) 2/19/19 vs. ANA (0-4) 3/11/19 vs. SJ (0-3) 3/31/19 vs. NSH (0-1) 3/31/19 at ARI (0-4). 4/4/19 vs. BOS (0-3) 4/6/19 at DAL (0-3) 2017-18 [4] 10/24/17 vs. VAN (0-1) 11/4/17 vs. CHI (0-2) 12/23/17 at TIS (0-3). 2016-17 [5]		sv) sv) sv) sv) sv) sv) sv) sv) sv)	11/8/08 at VAN (0 12/6/08 at NSH (0 1/17/09 vs. ANA (0 2/6/09 vs. NSH (0 3/20/09 at NJ (0-4 2007-08 (4) 11/23/07 vs. CBJ 12/7/07 at DET (0 2/7/08 vs. DAL (0- 2/20/08 at CHI (0
1/8/19 at BOS (0-4) 1/17/19 vs. ANA (0-3) 2/17/19 vs. STL (0-4) 2/19/19 vs. STL (0-4) 3/11/19 vs. SJ (0-3) 3/25/19 vs. NSH (0-1) 3/31/19 at ARI (0-4) 4/4/19 vs. BOS (0-3) 4/4/19 vs. BOS (0-3) 2017-18 (4) 10/24/17 vs. VAN (0-1) 11/4/17 vs. CHI (0-2) 12/23/17 at NSH (0-3) 2016-17 (5)		sv) sv) sv) sv) sv) sv) sv)	12/6/08 at NSH (C 1/17/09 vs. ANA ( 2/6/09 vs. NSH (0 3/20/09 at NJ (0-4 <b>2007-DB (4)</b> 11/23/07 vs. CBJ 12/7/07 at DET (0 2/7/08 vs. DAL (0- 2/20/08 at CHI (0
1/17/19 vs. ANA (0-3) 2/17/19 vs. STL (0-4) 2/17/19 vs. STL (0-4) 3/11/19 vs. SJ (0-3) 3/25/19 vs. NSH (0-1) 3/31/19 at ARI (0-4) 4/4/19 vs. BOS (0-3) 4/6/19 at DAL (0-3) 2017-18 (4) 10/224/17 vs. VAN (0-1) 11/4/17 vs. CHI (0-2) 12/23/17 at TB (0-3) 2016-17 (5)	(Gibson-37(Binnington-31(Miller-31(Jones-24(Saros-29(Kuemper-39(Halak-26(Bishop-24(Nilsson-29	sv) sv) sv) sv) sv) sv)	1/17/09 vs. ANA (0 2/6/09 vs. NSH (0 3/20/09 at NJ (0-4 2007-08 (4) 11/23/07 vs. CBJ 12/7/07 at DET (0 2/7/08 vs. DAL (0- 2/20/08 at CHI (0
2/17/19 vs. STL (0-4)	(Binnington-31 (Miller-31 (Jones-24 (Saros-29 (Kuemper-39 (Halak-26 (Bishop-24 (Nilsson-29	sv) sv) sv) sv) sv)	2/6/09 vs. NSH (0 3/20/09 at NJ (0-4 2007-08 (4) 11/23/07 vs. CBJ 12/7/07 at DET (0 2/7/08 vs. DAL (0- 2/20/08 at CHI (0-
2/19/19 vs. ANA (0-4) 3/11/19 vs. SJ (0-3) 3/25/19 vs. NSH (0-1) 3/31/19 at ARI (0-4) 4/4/19 vs. BOS (0-3) 4/6/19 at DAL (0-3) 2017-18 [4] 10/24/17 vs. VAN (0-1) 11/4/17 vs. CHI (0-2) 12/23/17 at TIB (0-3) 2016-17 [5]	(Miller-31 (Jones-24 (Saros-29 (Kuemper-39 (Halak-26 (Bishop-24 (Nilsson-29 (Crawford-24	sv) sv) sv) sv) sv)	3/20/09 at NJ (0-4 <b>2007-08 (4)</b> 11/23/07 vs. CBJ 12/7/07 at DET (0 2/7/08 vs. DAL (0-2/20/08 at CHI (0-4/20/08 at C
3/11/19 vs. SJ (0-3)	(Jones-24 (Saros-29 (Kuemper-39 (Halak-26 (Bishop-24 (Nilsson-29 (Crawford-24	sv) sv) sv) sv)	2007-08 (4) 11/23/07 vs. CBJ 12/7/07 at DET (0 2/7/08 vs. DAL (0- 2/20/08 at CHI (0-
/25/19 vs. NSH (0-1)	(Saros-29 (Kuemper-39 (Halak-26 (Bishop-24 (Nilsson-29 (Crawford-24	sv) sv) sv) sv)	11/23/07 vs. CBJ 12/7/07 at DET (0 2/7/08 vs. DAL (0 2/20/08 at CHI (0
//31/19 at ARI (0-4)	(Kuemper-39 (Halak-26 (Bishop-24 (Nilsson-29 (Crawford-24	sv) sv) sv)	12/7/07 at DET (0 2/7/08 vs. DAL (0- 2/20/08 at CHI (0-
//4/19 vs. BOS (0-3)	(Halak-26 (Bishop-24 (Nilsson-29 (Crawford-24	sv) sv)	2/7/08 vs. DAL (0 2/20/08 at CHI (0
//6/19 at DAL (0-3)	(Bishop-24 (Nilsson-29 (Crawford-24	sv)	2/20/08 at CHI (0
2017-18 (4) 10/24/17 vs. VAN (0-1) 11/4/17 vs. CHI (0-2) 12/23/17 at TB (0-3) 12/30/17 at NSH (0-3)	(Nilsson-29 (Crawford-24		
11/4/17 vs. CHI (0-2)	(Crawford-24		2006-07 (4)
12/23/17 at TB (0-3)		SV)	12/1/06 vs. DET (
.2/30/17 at NSH (0-3)			01/9/07 at CGY (0
2016-17 (5)			03/6/07 vs. SJ (0-
	. (Juuse Saros-29	sv)	03/27/07 vs. CGY
		_	2005-06 (1)
1/5/16 at COL (0-1)			11/1/05 at CGY (0
1/5/16 vs. CGY (0-1)			2003-04 (9)
/14/17 vs. ANA (0-1)/2/17 at COL (0-1)			10/8/03 at CHI (0
/2/17 at COL (0-1)			11/13/03 vs. EDM
l/1/17 at NSH (0-3)			12/11/03 vs. TOR 1/9/04 vs. ARI (0-
2 <b>015-16 (3)</b> I/15/16 vs. WPG (0-1)	(Hallahuvek_2/I	cv)	1/19/04 at NSH (0
1/16/16 at NSH (0-3)			1/24/04 at SJ (0-4
/5/16 vs. SJ (0-3)			2/26/04 at NSH (0
			3/4/04 at ANA (0-
2 <b>014-15 (3)</b> .1/6/14 at OTT (0-3)	(Anderson-35	sv)	3/24/04 at CBJ (0
1/26/14 vs. LA (0-4)			2002-03 (10)
/6/15 vs. WPG (0-2)	(Pavelec-32	sv)	11/10/02 at ANA
·013-14 (4)			11/27/03 at DAL (
1/25/13 at STL (0-3)			1/14/03 vs. BUF (
2/6/13 at CBJ (0-4)			1/18/03 vs. ANA (
/14/14 vs. OTT (0-3)			3/1/03 at STL (0-2
/21/14 at DAL (0-4)	(Lehtonen-18	sv)	3/7/03 at CAR (0-
<b>?012-13 (3)</b> I/4/13 at LA (0-3)	/D: 02		3/15/03 at CBJ (0
1/4/13 at LA (0-3)	(Bernier-23	SV)	3/25/03 at DET (0 3/26/03 vs. STL (0
l/11/13 vs. STL (0-1)			4/2/03 at CBJ (0-3
			<b>2001-02 (9)</b>
2 <b>011-12 [8]</b> 12/19/11 at VAN (0-4)	(Luongo-33	(vz	10/6/01 at SJ (0-0
/4/12 at VAN (0-3)			11/4/01 vs. DET (
/18/12 at STL (0-4)			11/11/01 vs. VAN
2/28/12 vs. LA (0-4)			11/14/01 vs. COL
3/2/12 at DET (0-6)	(Howard-19	sv)	12/10/01 at MTL
3/4/12 vs. COL (0-2)	(Varlamov-30	sv)	1/15/02 at CAR (0
3/13/12 vs. DAL (0-1)	(Lehtonen-25	sv)	1/30/02 vs. LA (0-
3/25/12 at WSH (0-3)	(Holtby-28	sv)	2/8/02 vs. COL (0
2010-11 (8)			2/13/02 vs. DET (
1/29/10 at CGY (0-3)	(Kiprusoff-32	sv)	2000-01 (14)
/9/11 vs. DAL (0-4)			10/13/00 at STL (
2/1/11 vs. LA (0-1)			10/22/00 vs. FLA
2/5/11 at ARI (0-1)			11/3/00 at EDM (
3/10/11 at NSH (0-4)			11/7/00 at COL (0
3/11/11 at DAL (0-4)	(Lell(Onen-14	(SV)	11/8/00 vs. CGY (
3/22/11 vs. TOR (0-3)			11/30/00 at ARI ( 12/8/00 vs. ANA (
0000 10 (4)	(Luviig0-25	5V)	12/10/00 vs. ANA (
2009-10 (4) 12/7/09 at ARI (0-2)	(Bryzgalov-28	(v2	1/12/01 vs. COL (
1/14/10 at STL (0-1)			1/15/01 at CBJ (0
8/18/10 at NSH (0-5)			2/16/01 vs. LA (0-
3/31/10 vs. CHI (0-4)			3/14/01 vs. STL (0
			3/21/01 vs. NSH (
			3/28/01 vs. ARI (0

'U	INENI (IIU)		
	2008-09 (6)		
	10/18/08 at TB (0-1)	(Smith-	-21 sv
	11/8/08 at VAN (0-2)		
	12/6/08 at NSH (0-1)		
	1/17/09 vs. ANA (0-3)	(Hiller-	-30 sv
	2/6/09 vs. NSH (0-2)	(Dan Ellis-	-22 sv
	3/20/09 at NJ (0-4)	(Brodeur-	-35 sv
	2007-08 (4)		
	<b>2007-08 (4)</b> 11/23/07 vs. CBJ (0-4)	(Leclaire-	-32 sv
	12/7/07 at DET (0-5)		
	2/7/08 vs. DAL (0-1)		
	2/20/08 at CHI (0-3)	.(Khabibulin-	-38 sv
	2006-07 (4)		
	<b>2006-07 (4)</b> 12/1/06 vs. DET (0-3)	(Hasek-	-20 sv
	01/9/07 at CGY (0-3)	(Kiprusoff-	-26 sv
	03/6/07 vs. SJ (0-3)	(Nabokov-	-26 sv
	03/27/07 vs. CGY (0-1)	(Kiprusoff-	-38 sv
	2005-06 (1)		
	<b>2005-06 (1)</b> 11/1/05 at CGY (0-3)	(Kiprusoff-	-23 sv
	2003-04 (9)		
	2003-04 [9] 10/8/03 at CHI (0-1)		
	11/13/03 vs. EDM (0-2)		
	12/11/03 vs. TOR (0-1)	(Belfour-	-28 sv
	1/9/04 vs. ARI (0-2)	(Boucher-	-21 sv
	1/19/04 at NSH (0-2)	(Vokoun-	-26 sv
	1/24/04 at SJ (0-4)		
	2/26/04 at NSH (0-4)		
	3/4/04 at ANA (0-2)	(Giguere-	-28 sv
	3/24/04 at CBJ (0-2)	(Denis-	-20 sv
	2002-03 (10)		
	11/10/02 at ANA (0-1)	(Giguere-	-26 sv
	11/27/03 at DAL (0-5)		
	1/14/03 vs. BUF (0-1)		
	1/18/03 vs. ANA (0-1)		
	3/1/03 at STL (0-2)		
	3/7/03 at CAR (0-1)		
	3/15/03 at CBJ (0-5)		
	3/25/03 at DET (0-4)		
	3/26/03 vs. STL (0-1)	(Osgood-	-31 sv
	4/2/03 at CBJ (0-3)	(Denis-	-27 sv
	2001-02 (9)		
	<b>2001-02 (9)</b> 10/6/01 at SJ (0-0)	(Nabokov-	-19 sv
	11/4/01 vs. DET (0-2)	(Hasek-	-21 sv
	11/11/01 vs. VAN (0-5)	(Cloutier-	-18 sv
	11/14/01 vs. COL (0-1)		
	12/10/01 at MTL (0-4)	(Theodore-	-24 sv
	1/15/02 at CAR (0-2)	(Irbe-	-22 sv
	1/30/02 vs. LA (0-2)		
	2/8/02 vs. COL (0-6)	(Aebischer-	-24 sv
	2/13/02 vs. DET (0-2)	(Hasek-	-21 sv
	2000-01 [14] 10/13/00 at STL (0-2)	(Johnson-	-16 sv
	10/22/00 vs. FLA (0-0)	(Luongo-	-20 sv
	11/3/00 at EDM (0-3)	(Salo-	-20 sv
	11/7/00 at COL (0-2)		
	11/8/00 vs. CGY (0-1)		
	11/30/00 at ARI (0-2)		
	12/8/00 vs. ANA (0-1)		
	12/10/00 at MTL (0-4)	(Theodore-	-24 sv
	1/12/01 vs. COL (0-5)	(Rnv-	-21 sv
	1/15/01 at CBJ (0-3)	(Tugnutt-	-31 sv
	2/16/01 vs. LA (0-4)		
	3/14/01 vs. STL (0-1)	(Johnson-	-21 sv
	3/21/01 vs. NSH (0-0)	(Dunham-	-23 sv
	3/28/01 vs. ARI (0-2)	(Rurke-	-29 sv
	AND THE PARTY OF T		



## INDIVIDUAL MILESTONES

## **ALL-TIME HAT TRICKS & PENALTY SHOTS**



#### FIVE GOALS IN A GAME (1)

12/20/07 vs. NYR Marian Gahorik

	THREE	GOALS	IN A	GAME	(26)
--	-------	-------	------	------	------

THREE GUALS IN A GAM	E (26)
Antti Laaksonen	11/26/00 vs. VAN
Marian Gaborik	11/13/01 vs. ATL
Marian Gaborik	3/10/02 vs. CBJ
Marian Gaborik	11/4/02 at LA
Marian Gaborik	11/23/02 vs. NSH
Marian Gaborik	12/7/02 at VAN
Marian Gaborik	2/17/04 at NJ
Marian Gaborik	3/16/04 vs. OTT
Marc Chouinard	10/5/05 vs. CGY
Brian Rolston	11/5/05 at SJ
Marian Gaborik	4/9/06 at COL
Mark Parrish	12/9/06 vs. CHI
Chuck Kobasew	11/27/09 vs. COL
Guillaume Latendresse	1/16/10 at ARI
Ryan Suter	1/4/14 vs. WSH
Justin Fontaine	1/9/14 at ARI
Nino Niederreiter	11/13/14 vs. BUF
Zach Parise	10/8/15 at COL
Zach Parise	1/5/16 at CBJ
Zach Parise	3/24/16 vs. CGY
Mikael Granlund	2/4/17 at VAN
Jason Zucker	11/9/17 at MTL
Mikael Granlund	12/29/17 vs. NSH
Nino Niederreiter	1/4/18 vs. BUF
Eric Staal	2/27/18 vs. STL
Jason Zucker	3/7/19 at TB

### FOUR ASSISTS IN A GAME (7)

Marian Gaborik	10/26/02 at ARI
Andrew Brunette	3/10/02 vs. CBJ
Pascal Dupuis	3/25/04 at CHI
Eric Belanger	11/15/07 at EDM
Mikko Koivu	10/16/08 at FLA
Mikko Koivu	1/2/11 vs. ARI
Jason Zucker	2/27/18 vs. STL

#### SIX POINTS IN A GAME (2)

Marian Gaborik (2g-4a) 10/26/02 at ARI Marian Gaborik (5g-1a) 12/20/07 vs. NYR

#### FIVE POINTS IN A GAME (4)

Marian Gaborik (3g-2a)	3/16/04 vs. OTT
Mikko Koivu (1g-4a)	10/16/08 at FLA
Eric Staal (3g-2a=5)	2/27/18 vs. STL
Jason Zucker (1g-4a=5)	2/27/18 vs. STL

#### FOUR BOINTO IN A GAME (OC)

FUUR PUINTS IN A GAME	[30]
Scott Pellerin (1g-3a)	10/18/00 vs. TE
Antti Laaksonen (3g-1a)	11/26/00 vs. VAN
Andrew Brunette (2g-2a)	11/8/01 at BOS
Marian Gaborik (3g-1a)	3/10/02 vs. CB.
Andrew Brunette (0g-4a)	3/10/02 vs. CB.
Marian Gaborik (1g-3a)	1/16/03 vs. VAN
Pascal Dupuis (0g-4a)	3/25/04 at CH
Brian Rolston (2g-2a)	12/17/05 vs. MTI
Wes Walz (2g-2a)	2/4/06 at AR
Pierre-Marc Bouchard (2g-2a)	2/10/06 at EDN
Brian Rolston (2g-2a)	3/12/06 vs. EDN
Pierre-Marc Bouchard (1g-3a)	3/12/06 vs. EDN
Marian Gaborik (3g-1a)	4/9/06 at COI
Pierre-Marc Bouchard (2g-2a)	1/2/07 vs. ATI
Eric Belanger (Og-4a)	11/15/07 at EDN
Pierre-Marc Bouchard (2g-2a)	1/21/08 at VAN
Marian Gaborik (2g-2a)	3/25/09 at NY
Guillaume Latendresse (1g-3a)	1/11/10 vs. PI

Mikko Koivu (Og-4a)	1/2/11 vs. ARI
Zach Parise (2g-2a)	1/30/14 at COL
Mikko Koivu (1g-3a)	12/15/15 vs. VAN
Thomas Vanek (1g-3a)	12/15/15 vs. VAN
Zach Parise (3g-1a)	3/24/16 vs. CGY
Charlie Coyle (1g-3a)	12/23/16 at NYR
Mikael Granlund (3g-1a)	2/4/17 at VAN
Jason Pominville (2g-2a)	2/7/17 at WPG
Mikael Granlund (2g-2a=4)	2/23/18 at NYR
Eric Staal (2g-2a=4)	2/23/18 at NYR
Mikael Granlund (2g-2a=4)	2/27/18 vs. STL
Matt Dumba (1g-3a=4)	3/29/18 vs. DAL
40 0041 0540010 (0)	

Matt Dumba (1g-3a=4)	3/29/18 VS. DAL
40-GOAL SEASONS (2)	
Marian Gaborik (42)	2007-08
Eric Staal (42)	2017-18
30-GOAL SEASONS (10)	
Marian Gaborik (38)	2005-06
Brian Rolston (34)	2005-06

Marian Gaborik (38)	2005-0
Brian Rolston (34)	2005-0
Zach Parise (33)	2014-1
Jason Zucker (33)	2017-1
Brian Rolston (31)	2006-0
Marian Gaborik (30)	2001-0
Marian Gaborik (30)	2002-0
Marian Gaborik (30)	2006-0
Brian Rolston (30)	2007-0
Jason Pominville (30)	2013-1

Jason Pominville (30)	2013-14
20-GOAL SEASONS (31)	
Zach Parise (29)	2013-14
Eric Staal (28)	2016-17
Zach Parise (28)	2018-19
Mikael Granlund (26)	2016-17
Pavol Demitra (25)	2006-07
Owen Nolan (25)	2008-09
Andrew Brunette (25)	2009-10
Guillaume Latendresse (25)	2009-10
Zach Parise (25)	2015-16
Nino Niederreiter (25)	2016-17
Dany Heatley (24)	2011-12
Nino Niederreiter (24)	2014-15

Nino Niederreiter (24)	2014-15
Andrew Brunette (22)	2008-09
Mikko Koivu (22)	2009-10
Martin Havlat (22)	2010-11
Kyle Brodziak (22)	2011-12
Jason Zucker (22)	2016-17
Eric Staal (22)	2018-19
Andrew Brunette (21)	2001-02
Thomas Vanek (21)	2014-15
Jason Zucker (21)	2014-15
Charlie Coyle (21)	2015-16
Mikael Granlund (21)	2017-18
Jason Zucker (21)	2018-19
Pascal Dupuis (20)	2002-03
Alexandre Daigle (20)	2003-04
Pierre-Marc Bouchard (20)	2006-07
Mikko Koivu (20)	2006-07

50-ASSIST SEASONS (1)	
Pierre-Marc Bouchard (50)	2007-08
4N-ASSIST SEASONS (15)	

2008-09

2009-10

2015-16

Mikko Koivu (20)

Antti Miettinen (20)

Nino Niederreiter (20)

Pierre-Marc Bouchard (50)	2007-08
40-ASSIST SEASONS (15)	
Mikko Koivu (49)	2009-10
Andrew Brunette (48)	2001-02
Mikko Koivu (47)	2008-09

Mikael Granlund (46)	2017-18
Brian Rolston (45)	2005-06
Mikko Koivu (45)	2010-11
Ryan Suter (45)	2017-18
Mikko Koivu (43)	2013-14
Ryan Suter (43)	2015-16
Mikael Granlund (43)	2016-17
Pierre-Marc Bouchard (42)	2005-06
Marian Gaborik (41)	2007-08
Martin Havlat (40)	2010-11
Mikko Koivu (40)	2016-17
Ryan Suter (40)	2018-19

#### 80-POINT SEASONS (1) Marian Gaborik (83)

70-POINT SEASONS (3)	
Brian Rolston (79)	2005-06
Eric Staal (76)	2017-18
Mikko Koivu (71)	2009-10
60-POINT SEASONS (18)	

2007-08

OU I DINI DEMODINO (IU)	
Andrew Brunette (69)	2001-02
Mikael Granlund (69)	2016-17
Marian Gaborik (67)	2001-02
Mikael Granlund (67)	2017-18
Mikko Koivu (67)	2008-09
Marian Gaborik (66)	2005-06
Marian Gaborik (65)	2002-03
Eric Staal (65)	2016-17
Pavol Demitra (64)	2006-07

I avoi Dellillia (04)	2000-07
Brian Rolston (64)	2006-07
Jason Zucker (64)	2017-18
Pierre-Marc Bouchard (63)	2007-08
Martin Havlat (62)	2010-11
Mikko Koivu (62)	2010-11
Zach Parise (62)	2014-15
Andrew Brunette (61)	2009-10
Zach Parise (61)	2018-19
Jason Pominville (60)	2013-14

## 45+SAVES IN A GAME (10)

11/8/01 at BOS
10/28/05 at CBJ
10/13/18 vs. CAR
2/19/12 vs. BOS
12/22/07 vs. DET
3/7/11 vs. SJ
1/14/12 at STL
12/27/07 at ARI
11/4/08 at SJ
2/25/11 at ANA

## Devan Dubnyk (40)

•	
30-WIN SEASONS (6)	
Niklas Backstrom (37)	2008-09
Devan Dubnyk (35)	2017-18
Niklas Backstrom (33)	2007-08
Devan Dubnyk (32)	2015-16
Devan Dubnyk (31)	2018-19
Manny Fernandez (30)	2005-06

2016-17

#### HAT TRICKS FOR (27)

Antti Laaksonen vs. VAN 11/26/00 (F. Potvin), 3-1=4 pts. Marian Gaborik vs. ATL 11/13/01 (D. Rhodes), 3-0=3 pts. Marian Gaborik vs. CBJ 3/10/02 (R. Tugnutt), 3-1=4 pts. Marian Gaborik at LA 11/4/02 (J. Storr), 3-0=3 pts. Marian Gaborik vs. NSH 11/23/02 (M. Dunham) 3-0=3 pts. Marian Gaborik at VAN 12/7/02 (D. Cloutier) 3-0=3 pts. Marian Gaborik at NJ 2/17/04 (M. Brodeur) 3-0=3 pts. Marian Gaborik vs. OTT 3/16/04 (P. Lalime) 3-2=5 pts. Marc Chouinard vs. CGY 10/5/05 (M. Kiprusoff) 3-0=3 pts. Brian Rolston at SJ 11/5/05 (N. Schaefer), 3-0=3 pts. Marian Gaborik at COL 4/09/06 (P. Budai/J. Theodore), 3-1=4 pts. Mark Parrish vs. CHI 12/9/06 (B. Boucher). 3-0=3 pts. Marian Gaborik vs. NYR 12/20/07 (H. Lundqvist), 5-1=6 pts. Chuck Kobasew vs. COL 11/27/09 (C. Anderson), 3-0=3 pts. Guillaume Latendresse at ARI 1/16/10 (I. Bryzgalov), 3-0=3 pts. Rvan Suter vs. WSH 1/4/14 (B. Holtby), 3-0=3 pts. Justin Fontaine at ARI 1/9/14 (M. Smith), 3-0=3 pts. Nino Niederreiter vs. BUF 11/13/14 (J. Enroth), 3-0=3 pts. Zach Parise at COL 10/8/15 (S. Varlamov), 3-0=3 pts Zach Parise at CBJ 1/5/16 (A. Forsberg), 3-0=3 pts. Zach Parise vs. CGY 3/24/16 (N. Backstrom), 3-1=4 pts. Mikael Granlund at VAN 2/4/17 (R. Miller), 3-1=4 pts Jason Zucker at MTL 11/9/17 (C. Lindgren), 3-0=3 pts. Mikael Granlund vs. NSH 12/29/17 (P. Rinne), 3-0=3 pts. Nino Niederreiter vs. BUF 1/4/18 (R. Lehner), 3-0=3 pts. Eric Staal vs. STL 2/27/18 (C. Hutton/J.Allen, 3-2=5 pts. Jason Zucker at TB 3/7/19 (A. Vasilveskiy), 3-0=3 pts.

#### HAT TRICKS AGAINST (23)

Radim Vrbata vs. COL 2/8/02 (Fernandez/Roloson) 3-0=3 pts. Vaclay Prospal at ANA 1/23/04 (Roloson) 3-1=4 pts. Jason Blake at NYI 3/19/04 (Roloson) 3-0=3 pts. Jarome Iginla vs. CGY 3/29/07 (Backstrom/Harding) 3-0=3 pts. Markus Naslund vs. VAN 11/21/07 (Harding) 3-0=3 pts. Henrik Zetterberg vs. DET 12/7/07 (Harding) 3-0=3 pts. Jarome Iginla at CGY 3/22/08 (Harding) 3-0=3 pts. Nikita Filatov at CBJ 1/10/09 (Harding) 3-0=3 pts. Jamie Langenbrunner vs. NJ 1/2/10 (Backstrom) 3-0=3 pts. Jarome Iginla vs. CGY 3/7/10 (Backstrom) 3-1=4 pts. Corey Perry at ANA 12/12/10 (Backstrom) 3-2=5 pts. P.K. Subban vs. MTL 3/20/11 (Theodore/Backstrom) 3-1=4 pts. Ryan Kesler at VAN 4/7/11 (Backstrom) 3-0=3 pts. Max Pacioretty at MTL 11/19/13 (Harding), 3-0=3 pts. T.J. Oshie at STL 3/27/14 (Kuemper), 3-0=3 pts. Loui Eriksson at BOS 11/19/15 (Dubnyk), 3-0=3 pts. Alex Ovechkin vs. WSH 2/11/16 (Dubnyk), 3-0=3 pts. Jonathan Toews vs. CHI 2/21/17 (Dubnyk), 3-2=5 pts. Alex Ovechkin vs. WSH 3/28/17 (Dubnyk), 3-1=4 pts. Dustin Brown at LA 4/5/18 (Stalock), 4-0=4 pts. Patrick Kane at CHI 12/27/18 (Dubnyk/Stalock), 3-0=3 pts. Tyler Bertuzzi vs. DET 1/12/19 (Dubnyk), 3-0=3 pts. James van Riemsdyk at PHI 1/14/19 (Dubnyk/Stalock), 3-0=3 pts.

#### PENALTY SHOTS FOR (17-FOR-36)

Scott Pellerin vs. Joaquin Gage; no goal, 10/15/00 vs. EDM Maxim Sushinsky vs. Felix Potvin: no goal, 11/26/00 vs. VAN Antti Laaksonen vs. Patrick Lalime; no goal, 12/20/00 vs. OTT Sebastien Bordeleau vs. Felix Potvin: goal, 10/7/01 at LA Stacy Roest vs. Dan Cloutier: goal, 3/2/02 at VAN Antti Laaksonen vs. Brent Johnson; goal, 3/26/02 at STL Marian Gaborik vs. Jocelyn Thibault: no goal, 2/5/03 vs. CHI Antti Laaksonen vs. Johan Hedberg: no goal, 10/18/03 vs. VAN Marian Gaborik vs. Sebastien Caron; goal, 11/19/03 at PIT Richard Park vs. Miikka Kiprusoff: goal, 12/29/03 at CAL Wes Walz vs. Reinhard Divis: goal, 2/2/04 vs. STL Antti Laaksonen vs. Dan Cloutier; goal, 2/19/04 vs. VAN Marian Gaborik vs. Reinhard Divis: no goal, 4/4/04 vs. STL Alexandre Daigle vs. Curtis Joseph: no goal, 10/8/05 at ARI Pierre-Marc Bouchard vs. Dan Cloutier; goal, 10/12/05 vs. VAN Brian Rolston vs. Miikka Kiprusoff: no goal, 12/29/05 at CGY Marian Gaborik vs. Vesa Toskala: goal, 2/2/06 at SJ Todd White vs. Dan Cloutier; no goal, 10/25/06 vs. LA Brian Rolston vs. Roberto Luongo, goal, 11/2/06 vs. VAN Brian Rolston vs. Ray Emery: goal, 11/20/06 at OTT Pierre-Marc Bouchard vs. Tomas Vokoun: goal, 2/17/07 at NSH Marian Gaborik vs. Rvan Miller: no goal, 3/9/07 at BUF James Sheppard vs. Evgeni Nabokov: no goal, 4/2/10 vs. SJ Mikko Koivu vs. Alex Auld; goal, 3/20/11 vs. MTL Matt Cullen vs. Curtis McElhinnev: goal, 12/31/11 vs. ARI Devin Setoguchi vs. Semyon Varlamov; goal, 3/6/12 at COL Devin Setoguchi vs. Jonathan Bernier; no goal, 3/31/12 vs. LA Pierre-Marc Bouchard vs. Steve Mason, no goal, 1/29/13 vs. CBJ Charlie Coyle vs. Jimmy Howard; goal, 3/22/14 vs. DET Nino Niederreiter vs. Antti Raanta; goal, 12/16/14 at CHI Jason Zucker vs. Corev Crawford: no goal, 1/11/15 at CHI Zach Parise vs. Sergei Bobrovsky: no goal, 1/19/15 vs. CBJ Jason Zucker vs. Pekka Rinne; no goal, 12/19/15 at NSH Eric Staal vs. Semvon Varlamov: no goal, 12/20/16 vs. COL Mikael Granlund vs. Connor Hellebuvck: no goal, 2/7/17 at WPG Mikael Granlund vs. Tuukka Rask; no goal, 11/6/17 at BOS

#### PENALTY SHOTS AGAINST (12-FOR-20 STOPPED)

Petr Sykora vs. Manny Fernandez; no goal, 1/21/01 vs. NJ Ziggy Palffy vs. Manny Fernandez: no goal, 10/7/01 at LA Brad Isbister vs. Dwayne Roloson; no goal, 2/10/02 vs. NYI Pavel Datsyuk vs. Dwayne Roloson; no goal, 11/15/03 vs. DET Ladislav Nagy vs. Dwayne Roloson; goal, 10/8/05 at ARI Niklas Sundstrom vs. Dwayne Roloson; no goal, 12/17/05 vs. MTL Paul Kariya vs. Niklas Backstrom: no goal, 11/16/06 at NSH John Pohl vs. Manny Fernandez: goal, 12/26/06 at TOR Tomas Plihal vs. Niklas Backstrom: goal, 3/9/08 vs. SJ Corey Perry vs. Niklas Backstrom: goal, 12/12/10 at ANA Taylor Hall vs. Niklas Backstrom: no goal, 12/22/11 at EDM Patrik Berglund vs. Josh Harding, no goal, 2/18/12 at STL Andrew Desigardins vs. Niklas Backstrom; no goal, 3/23/13 vs. SJ Eric Nystrom vs. Josh Harding; goal, 10/8/13 at NSH Olli Maata vs. Niklas Backstrom; goal, 12/9/13 at PIT Jordie Benn vs. Darcy Kuemper; goal, 1/21/14 at DAL Keith Yandle vs. Devan Dubnyk: no goal, 12/17/15 vs. NYR Chandler Stephenson vs. Alex Stalock; no goal, 11/18/17 at WSH Brendan Perlini vs. Alex Stalock; no goal, 2/2/19 vs. CHI Logan Couture vs. Devan Dubnyk: goal, 3/11/19 vs. SJ

Toleran or belle and the state of the state



# ALL-TIME LEADERS vs. WILD

	CAREER VS. WILD		<b>SEASON V</b>
GAMES		GAMES	
86	Henrik Sedin	8	Several Players
84	Jarome Iginla		
82	Daniel Sedin		
69	Shawn Horcoff		
68	Milan Hejduk		
GOALS		<u>Goals</u>	D 1/ 1
39	Jarome Iginla	— 7	Ryan Kesler
26	Ryan Kesler	6	Jarome Iginla
24	Patrick Marleau		Jarome Iginla Jarome Iginla
22	Milan Hejduk		Jaronne iginia Joe Sakic
	Daniel Sedin	ASSIST	
assist	S		
57	Henrik Sedin	— 9 8	Henrik Sedin Henrik Sedin
44	Daniel Sedin	7	Drew Doughty
33	Jarome Iginla	/	Markus Naslur
31	Jonathan Toews		Daniel Sedin
30	Alex Tanguay		Doug Weight
POINTS		- POINTS	
72	Jarome Iginla	11	
70	Henrik Sedin	10	Jarome Iginla Joe Sakic
66	Daniel Sedin	10	Daniel Sedin
50	Milan Hejduk		Doug Weight
47	Jonathan Toews	9	Seven Players
PLUS/N		— PLUS/N	
21	Dan Hamhuis	11	Robyn Regehr
	Robyn Regehr	9	Dustin Byfuglie
18	Nicklas Lidstrom	8	Harold Druken
17	Daymond Langkow	0	J.P. Dumont
16	Nick Spaling		John-Michael L
	TY MINUTES		Brett Pesce
105	Cody McLeod	PFNΔIT	Y MINUTES
104	Jody Shelley	54	Alex Burrows
102	Alexandre Burrows	39	Robyn Regehr
100	Darcy Hordichuk	37	Theo Peckham
85	David Backes	07	Jody Shelley
	I-PLAY GOALS	36	Darcy Hordichu
13	Milan Hejduk	POWER	-PLAY GOALS
12	Jarome Iginla	3	Jarome Iginla
9	Patrick Marleau	· ·	Evgeni Malkin
7	Ryan Kesler		Markus Naslur
	Five Players Tied		Alex Ovechkin
	WINNING GOALS	_	James van Rie
10	Jarome Iginla		Scott Walker
7	Joe Sakic		Steve Yzerman
6	Loui Eriksson	GAME-	WINNING GOA
5	Nathan MacKinnon	4	Joe Sakic
ըլլըոτ	Ryan Smyth	2	Several Players
	-HANDED GOALS	_	-HANDED GOA
3	Marian Hossa Rvan Kesler	2	Jarret Stoll
	nyan nesiei	1	

	The state of the s	
	entra a constant	
	SEASON VS.	WIID
GAMES	OLADON VO.	WILD
NAMES 8	Several Players Tied	
0	ocverar rayors nea	
GOALS 7	Ryan Kesler	2010-11
6	Jarome Iginla	2010-11
0	Jarome Iginia	2005-06
	Jarome Iginia	2007-08
	Joe Sakic	2000-01
ASSIST		2000 01
9	Henrik Sedin	2007-08
8	Henrik Sedin	2008-09
7	Drew Doughty	2017-18
	Markus Naslund	2001-02
	Daniel Sedin	2011-12
	Doug Weight	2000-01
POINTS		
11	Jarome Iginla	2007-08
10	Joe Sakic	2000-01
	Daniel Sedin	2011-12
	Doug Weight	2000-01
9	Seven Players Tied	
PLUS/N		0000 07
11 9	Robyn Regehr	2006-07
8	Dustin Byfuglien Harold Druken	2015-16 2000-01
0	J.P. Dumont	2006-07
	John-Michael Liles	2003-04
	Brett Pesce	2018-19
PENAIT	Y MINUTES	2010 10
54	Alex Burrows	2007-08
39	Robyn Regehr	2002-03
37	Theo Peckham	2010-11
	Jody Shelley	2003-04
36	Darcy Hordichuk	2009-10
	-PLAY GOALS	
3	Jarome Iginla	2001-02
	Evgeni Malkin	2017-18
	Markus Naslund	2007-08
	Alex Ovechkin	2016-17
	James van Riemsdy	KZU18-19

161	ง		
9	Henrik Sedin	2007-08	
8	Henrik Sedin	2008-09	
7	Drew Doughty	2017-18	
	Markus Naslund	2001-02	F
	Daniel Sedin	2011-12	-
	Doug Weight	2000-01	
NTS			
11	Jarome Iginla	2007-08	
10	Joe Sakic	2000-01	
	Daniel Sedin	2011-12	
	Doug Weight	2000-01	
9	Seven Players Tied		
IS/N	IINUS		
11	Robyn Regehr	2006-07	
9	Dustin Byfuglien	2015-16	E
8	Harold Druken	2000-01	
	J.P. Dumont	2006-07	
	John-Michael Liles	2003-04	
	Brett Pesce	2018-19	
IALT	Y MINUTES		F
54	Alex Burrows	2007-08	-
39	Robyn Regehr	2002-03	5
37	Theo Peckham	2010-11	-
	Jody Shelley	2003-04	5
36	Darcy Hordichuk	2009-10	-
VER	-PLAY GOALS		
3	Jarome Iginla	2001-02	
	Evgeni Malkin	2017-18	
	Markus Naslund	2007-08	
	Alex Ovechkin	2016-17	T
	James van Riemsdyk	(2018-19	-
	Scott Walker	2000-01	
	Steve Yzerman	2001-02	
۱E-۱	WINNING GOALS		
4	Joe Sakic	2000-01	
2	Several Players Tied		
DRT-	HANDED GOALS		
2	Jarret Stoll	2007-08	
1	Several Players Tied		
LTE	<b>NDING CARE</b>	ER VS. WIL	D
IS			5
29	Miikka Kiprusoff		-
10	Dokko Dinno		

GOALS		
4	Dustin Brown	4/5/18
3	22 Players Tied	
ASSIST 5	Aleksander Barkov	3/8/19
5 4	Mike Green	
4	Niclas Havelid	10/5/17 1/23/04
	Marcus Johansson	3/28/17
	Ed Jovanovski	1/16/10
	Doug Weight	11/12/00
POINTS		11/12/00
5	Aleksander Barkov	3/8/19
0	Nathan MacKinnon	
	Corev Perry	12/12/10
	Jonathan Toews	2/21/17
	Doug Weight	11/12/00
PLUS/N	0 0	
5	Aleksander Barkov	3/8/19
-	Christian Ehrhoff	10/22/10
	Jonathan Huberdeau	13/8/19
	Nathan MacKinnon	3/2/18
	Richard Panik	2/21/17
	Brett Pesce	3/23/19
	Jeff Petry	4/26/13
	Nick Schmaltz	2/21/17
	Kimmo Timonen	10/31/01
	Jonathan Toews	2/21/17
	Y MINUTES	
27	Jody Shelley	3/24/04
25	Theo Peckham	4/8/11
24	Robyn Regehr	3/31/03
	Jeremy Stevenson	3/21/01
	-PLAY GOALS	
3	Alex Ovechkin	3/28/17
	-HANDED GOALS	
1	Several players tied	
	ON GOAL	
12	Bill Guerin	11/8/01
	Patrick Kane	1/15/17
	Richard Zednik	12/10/01
11	Derian Hatcher	11/27/02
TIL 4 E O	Craig Smith	12/29/17
TIME O		0 /0 /1 5
35:12		3/3/15
34:00	Scott Niedermayer Brian Pothier	12/31/06
33:58		10/12/06
33:45	Jay Bouwmeester Toby Enstrom	12/3/10 3/7/08
33:39		

GOALT	ENDING CAREER V	S. WILD		
WINS		SHUTO	UTS	
29	Miikka Kiprusoff	5	Roberto Luongo	
18	Pekka Rinne	4	Miikka Kiprusoff	
17	Roberto Luongo		Pekka Rinne	
16	Evgeni Nabokov	3	Nine Players Tied	
15	Two Goalies Tied			



GAMES

Todd Marchant 2 11 Players Tied

50 Miikka Kiprusoff 42 Roberto Luongo 35 Pekka Rinne

29 Jean-Sebastien Giguere



# **2018 PLAYOFF RESULTS**



#	POS			TOI/G	G	A	PTS	+/-	PIM	PPG	SHG	GWG	SOG	SH%
9	С	Mikko Koivu	5	18:09	0	4	4	-2	2	0	0	0	13	0.0
64	RW	Mikael Granlund	5	18:24	1	2	3	-1	0	1	0	0	6	16.7
11	LW	Zach Parise	3	16:55	3	0	3	0	2	2	0	0	5	60.0
25	D	Jonas Brodin	5	24:42	0	2	2	-3	2	0	0	0	9	0.0
7	С	Matt Cullen	5	11:18	1	1	2	-3	2	0	0	0	4	25.0
24	D	Matt Dumba	5	26:58	1	1	2	-4	4	0	0	1	10	10.0
18	LW	Jordan Greenway	5	14:12	1	1	2	2	0	0	0	0	3	33.3
36	D	Nick Seeler	5	17:23	0	2	2	1	7	0	0	0	5	0.0
12	С	Eric Staal	5	18:24	1	1	2	-3	2	0	0	0	14	7.1
14	С	Joel Eriksson Ek	5	12:46	0	1	1	0	0	0	0	0	10	0.0
17	LW	Marcus Foligno	5	10:43	1	0	1	-2	16	0	0	0	4	25.0
39	D	Nate Prosser	5	14:00	0	1	1	-1	14	0	0	0	2	0.0
46	D	Jared Spurgeon	5	21:48	0	1	1	-4	0	0	0	0	3	0.0
26	LW	Daniel Winnik	5	13:30	0	1	1	0	5	0	0	0	6	0.0
3	С	Charlie Coyle	5	14:06	0	0	0	-3	2	0	0	0	10	0.0
63	LW	Tyler Ennis	1	7:14	0	0	0	-1	0	0	0	0	1	0.0
6	D	Ryan Murphy	1	16:37	0	0	0	0	0	0	0	0	2	0.0
22	RW	Nino Niederreiter	5	15:58	0	0	0	-4	0	0	0	0	9	0.0
37	С	Kyle Rau	1	10:05	0	0	0	-1	0	0	0	0	0	0.0
60	D	Carson Soucy	4	13:33	0	0	0	-3	0	0	0	0	2	0.0
16	LW	Jason Zucker	5	16:26	0	0	0	-4	0	0	0	0	8	0.0
#	GOALT	TENDER	GP	GS	W	L	SA	SV	SV%	GA	GA	A SO	MIN	PIM
40	Devar	Dubnyk	5	5	1	4	152	138	0.908	14	3.3	9 0	248	0
32	Alex S	talock	1	0	0	0	16	15	0.938	1	1.2	5 0	48	0



	2018 WESTERN CONFERENCE QUARTERFINAL #4 MINNESOTA WILD vs. #2 WINNIPEG JETS																	
								#4	MIN	INE	SOTA	WILD vs.	#2 WII	INIPEG	JETS			
	Wild loses series, 4-1 (Wild 1-1 at Xcel Energy Center, 0-3 at Winnipeg)																	
	Scoring By Period Shots By Period Power Penalties/ Game-Winning Goalie																	
DATE	OPP.	1	2	3	OT	F	1	2	3	OT	T	Plays	Minute	s Goa	ıl	(Saves-Shots)	Attn.	
G1	MIN	0	0	2	_	2	4	12	4	_	20	0-1	2-4			Dubnyk (37-40)		
4/11	WPG	0	1	2	_	3	13	8	19	-	40	1-2	1-2	Moi	row (1)	Hellebuyck (18-20)	*15,321	
G2	MIN	0	0	1	_	1	9	5	3	-	17	1-4	9-40			Dubnyk (40-44)		
4/13	WPG	0	1	3	_	4	13	14	17	-	44	0-2	10-42	Sta	stny (1)	Hellebuyck (16-17)	*15,321	
G3	WPG	1	1	0	-	2	7	12	12	-	31	1-5	3-6		HELLEBUYCK	(16-22); Mason (7-7)		
4/15	MIN	2	4	0	_	6	13	9	7	-	29	2-3	5-10	Dur	nba (1)	Dubnyk (29-31)	*19,175	
G4	WPG	1	0	1	_	2	7	12	9	-	28	0-1	2-4	Sch	eifele (1)	Hellebuyck (30-30)		
4/17	MIN	0	0	0	_	0	11	10	9	-	30	0-2	1-2			Dubnyk (26-27)	*19,277	
G5	MIN	0	0	0	_	0	9	10	11	-	30	0-3	2-4		DUBNYK (	6-10); Stalock (15-16)		
4/20	WPG	4	0	1	_	5	13	7	6	_	26	1-2	3-6	Tro	ıba (1)	Hellebuyck (30-30)	*15,321	
	Scoring By Period Shots By Period										od	Power Pla	ıys	Penalties	/	Goa	altenders	
TOTAL	TOTALS 1 2 3 OT F 1 2 3 OT T									OT	T	(Percenta	(Percentage) Minutes			es (Record, Saves-Shots)		
	WPG	6	3	7	-	16	53	53	63	-	169	3-13 (23.1	,	19-60	,	(4-1,110-119); Mason (	. , .	
	MIN	2	4	3	_	9	46	46	34	_	126	3-13 (23.1	1)	19-60	Dubnyk (1-4	, 138-152); Stalock (0-	0, 15-16)	

#### **SERIES NOTES**

The Wild extended its franchise record streak by advancing to the Stanley Cup Playoffs for the sixth consecutive season as Minnesota and Winnipeg met for the first time in the postseason. Minnesota was one of three NHL teams to make the playoffs in each of the last six seasons, joining Anaheim and Pittsburgh (2013-18). The Wild took a 2-1 lead early in the third period of Game 1 on goals from Matt Cullen and Zach Parise, but the Jets responded with third period goals from Patrik Laine and Joe Morrow to claim a 3-2 win. Winnipeg scored the first four goals in Game 2 to claim a 4-1 win. Parise scored for Minnesota in the third period and the teams combined for 76 PIM in the third period. Six different players scored for the Wild in Game 3 to lead the team to a 6-2 win at Xcel Energy Center. Blake Wheeler opened the scoring before Minnesota responded with three straight goals. Parise scored a goal for the third consecutive game, but suffered a fractured sternum in Game 3 and missed the remainder of the series. Mark Scheifele scored both goals in the Jets 2-0 victory in Game 4, tallying a PPG with 28 seconds remaining in the first period and an empty-net tally with 12 seconds remaining in the contest. The Jets scored four times in the first period of Game 5 and earned a 5-0 series-clinching win. Winnipeg outshot Minnesota, 169-126, in the series and both teams went 3-for-13 on the power play. Mikko Koivu led the Wild in scoring with four assists. Parise (3-0=0) and Mikael Granlund (1-2=3) recorded three points each. Devan Dubnyk stopped 138-of-152 shots faced for a 3.39 GAA and a .908 SV%. Scheifele (4-1=5) and Dustin Byfuglien (0-5=5) led the Jets in scoring with five points each. Laine (2-2=4), Paul Stastny (1-3=4) and Wheeler (1-3=4) added four points each. Connor Hellebuyck stopped 110-of-119 shots faced for a 1.94 GAA, a .924 SV% and two shutouts in the series.





## **2017 PLAYOFF RESULTS**



#	POS	PLAYER	GP	TOI/G	G	A	PTS	+/-	PIM	PPG	SHG	GWG	SOG	SH%
_11	LW	Zach Parise	5	19:27	2	1	3	-4	8	1	0	0	19	10.5
20	D	Ryan Suter	5	29:06	1	2	3	-3	10	1	0	0	15	6.7
3	С	Charlie Coyle	5	17:11	2	0	2	-1	2	0	0	1	14	14.3
64	С	Mikael Granlund	5	20:32	0	2	2	0	2	0	0	0	10	0.0
9	С	Mikko Koivu	5	20:09	1	1	2	-1	0	1	0	0	6	16.7
25	D	Jonas Brodin	5	19:00	0	1	1	-3	0	0	0	0	5	0.0
19	С	Martin Hanzal	5	18:44	1	0	1	-2	0	0	0	0	10	10.0
56	С	Erik Haula	4	15:24	0	1	1	-2	0	0	0	0	9	0.0
22	RW	Nino Niederreiter	5	15:58	0	1	1	-2	2	0	0	0	7	0.0
29	RW	Jason Pominville	5	14:05	0	1	1	1	0	0	0	0	11	0.0
39	D	Nate Prosser	3	9:47	0	1	1	0	2	0	0	0	4	0.0
46	D	Jared Spurgeon	5	25:20	0	1	1	-1	0	0	0	0	13	0.0
12	С	Eric Staal	5	18:54	0	1	1	-1	0	0	0	0	12	0.0
16	LW	Jason Zucker	5	17:15	1	0	1	-1	2	0	0	0	20	5.0
24	D	Matt Dumba	5	23:53	0	0	0	-1	2	0	0	0	7	0.0
14	С	Joel Eriksson Ek	3	7:34	0	0	0	0	0	0	0	0	5	0.0
5	D	Christian Folin	2	11:23	0	0	0	-2	2	0	0	0	1	0.0
6	D	Marco Scandella	5	22:55	0	0	0	-1	2	0	0	0	10	0.0
7	RW	Chris Stewart	5	7:50	0	0	0	0	0	0	0	0	2	0.0
21	RW	Ryan White	3	7:04	0	0	0	0	4	0	0	0	2	0.0
#	GOALT	ENDER	GP	GS	W	L	SA	SV	SV%	GA	GA	A SO	MIN	PIM
40	Devan	Dubnyk	5	5	1	4	133	123	0.925	10	1.8	6 1	322	0



												WILD vs. :				
				V	Vild	lose								enter, 1-1 at St. L	ouis)	
	Scoring By Period Shots By Period Power Penalties/ Game-Winning Goalie															
DATE	OPP.	1	2	3	OT	F	1	2	3	OT	T	Plays	Minutes	Goal	(Saves-Shots)	Attn.
G1	STL	0	1	0	1	2	9	6	6	5	26	0-4	3-6	Edmundson (1)	Allen (51-52)	
4/12	MIN	0	0	1	0	1	10	16	18	8	52	0-3	4-8		Dubnyk (24-26)	*19,168
G2	STL	0	1	1	_	2	5	11	6	-	22	0-2	4-8	Schwartz (1)	Allen (23-24)	
4/14	MIN	0	1	0	-	1	9	8	7	-	24	1-3	3-6		Dubnyk (20-22)	*19,404
G3	MIN	0	1	0	-	1	9	13	19	-	41	0-4	4-8		Dubnyk (28-30)	
4/16	STL	1	1	1	-	3	15	8	8	-	31	1-3	5-10	Schwartz (2)	Allen (40-41)	*19,334
G4	MIN	1	1	0	-	2	11	10	7	-	28	0-2	3-6	Coyle (1)	Dubnyk (28-28)	
4/19	STL	0	0	0	-	0	4	12	12	-	28	0-2	3-6		Allen (26-28)	*19,791
G5	STL	2	0	1	1	4	12	7	5	3	27	0-4	7-14	Paajarvi (1)	Allen (34-37)	
4/22	MIN	1	0	2	0	3	9	13	13	2	37	2-6	5-10		Dubnyk (23-27)	*19,228

2017 WESTERN CONFERENCE QUARTERFINAL

Scoring By Period Shots By Period Power Plays Penalties/ Goaltenders 1 2 3 OT F 1 2 3 OT T (Percentage) Minutes (Record, Saves-Shots) STL 3 3 3 2 11 45 44 37 8 134 1-15 (6.7) 22-44 Allen (4-1, 174-182) MIN 2 3 3 0 8 48 60 64 10 182 3-18 (16.7) 19-38 Dubnyk (1-4, 123-133)

The Wild advanced to the Stanley Cup Playoffs for the fifth consecutive year. Minnesota and St. Louis met for the second time in the Stanley Cup Playoffs. The Wild defeated St. Louis in six games in the first round of the 2015 Stanley Cup Playoffs. The Wild began a series at Xcel Energy Center for the third time in franchise history, the first since the 2008 Western Conference Quarterfinal. Minnesota registered 52 shots on goal in Game 1 – the most shots on goal during any game in team history, regular-season or playoffs – but Joel Edmundson scored 17:48 into overtime to lift the Blues to a 2-1 OT victory in Saint Paul. Jaden Schwartz scored with 2:27 left in regulation to lead the Blues to a 2-1 victory in Game 2. The series shifted to St. Louis in Game 3, where Alexander Steen secured the 3-1 win with an empty-net goal for the Blues. Devan Dubnyk posted a 28-save shutout as the Wild claimed a 2-0 Game 4 victory. The series ended after Magnus Paajarvi scored 9:42 into overtime to lift the Blues to a 4-3 overtime win in Game 5 at Xcel Energy Center. The Wild outshot the Blues in the series, 182-134. Minnesota killed 14-of-15 power-play opportunities in the series, while scoring three goals on 18 power-play chances. Jake Allen allowed eight goals in five games, recording a 1.47 GAA and .956 SV%, while Devan Dubnyk registered a 1.86 GAA and a .925 SV%. Jaden Schwartz led the series with five points (2-3=5), while Alexander Steen posted four points (2-2=4). Zach Parise (2-1=3) and Ryan Suter (1-2=3) led the Wild in scoring, while Parise and Charlie Coyle led the team with two goals each.





## **2016 PLAYOFF RESULTS**




Dubnyk (19-24) \*19,310

Lehtonen (3-1, 92-101); Niemi (1-1, 47-54)

(Record, Saves-Shots)

Dubnyk (2-4, 143-163)

#	POS	PLAYER	GP	TOI/G	G	Α	PTS	+/-	PIM	PPG	SHG	GWG	SOG	SH%
29	RW	Jason Pominville	6	15:56	4	3	7	0	6	0	0	0	16	25.0
22	RW	Nino Niederreiter	6	15:26	1	5	6	1	4	0	0	0	19	5.3
9	С	Mikko Koivu	6	21:29	3	2	5	0	2	1	0	2	14	21.4
46	D	Jared Spurgeon	6	26:00	2	3	5	1	4	2	0	0	10	20.0
56	С	Erik Haula	5	18:15	1	3	4	0	2	0	0	0	11	9.1
25	D	Jonas Brodin	6	20:36	1	2	3	3	0	0	0	0	1	100.0
64	С	Mikael Granlund	6	22:22	1	2	3	-2	0	0	0	0	22	4.5
20	D	Ryan Suter	6	29:17	0	3	3	3	4	0	0	0	10	0.0
3	С	Charlie Coyle	6	18:50	1	1	2	-4	6	0	0	0	13	7.7
24	D	Matt Dumba	6	14:31	0	2	2	-2	6	0	0	0	5	0.0
16	LW	Jason Zucker	6	13:56	0	2	2	-4	2	0	0	0	3	0.0
12	RW	David Jones	6	12:54	0	1	1	0	0	0	0	0	3	0.0
_ 7	LW	Chris Porter	6	10:14	1	0	1	0	0	0	0	0	4	25.0
39	D	Nate Prosser	6	11:54	0	1	1	-6	0	0	0	0	2	0.0
6	D	Marco Scandella	6	19:34	1	0	1	-7	4	1	0	0	12	8.3
10	С	Jordan Schroeder	2	11:33	1	0	1	-1	0	0	0	0	2	50.0
18	LW	Ryan Carter	2	10:04	0	0	0	-1	10	0	0	0	1	0.0
27	С	Zac Dalpe	3	8:09	0	0	0	-1	0	0	0	0	0	0.0
14	RW	Justin Fontaine	4	13:21	0	0	0	-1	0	0	0	0	4	0.0
63	RW	Kurtis Gabriel	4	5:25	0	0	0	0	0	0	0	0	2	0.0
19	С	Jarret Stoll	4	9:07	0	0	0	-1	4	0	0	0	2	0.0
#	GOALT	ENDER	GP	GS	W	L	SA	SV	SV%	GA	GA	A SO	MIN	PIM
40	Devan	Dubnyk	6	6	2	4	163	143	0.877	20	3.34	4 0	359	0



								_ис					#1 DALLA			
					Wild	i Inc	:PC (	-					. #1 DALLA: el Energy l		allaci	
	Wild loses series, 4-2 (Wild 1-2 at Xcel Energy Center, 1-2 at Dallas) Scoring By Period Shots By Period Power Penalties/ Game-Winning Goalie															
DATE	OPP.	1	2	ั 3	OT	F	1	2	3	OT	T	Plays	Minutes	Goal	(Saves-Shots)	Attn.
G1	MIN	0	0	0	_	0	2	11	9	_	22	0-2	6-12		Dubnyk (28-31)	
4/14	DAL	0	2	2	_	4	14	8	10	_	32	1-6	2-4	Faksa (1)	Lehtonen (22-22)	*18,532
G2	MIN	0	0	1	_	1	7	11	8	_	26	1-5	6-20		Dubnyk (26-28)	
4/16	DAL	0	1	1	_	2	14	10	4	_	28	0-5	5-10	Ja. Benn (1)	Lehtonen (25-26)	*18,988
G3	DAL	2	0	1	_	3	6	4	7	-	17	0-2	3-6		Lehtonen (20-24)	
4/18	MIN	1	2	2	-	5	10	8	7	-	25	1-2	3-6	Koivu (1)	Dubnyk (14-17)	*19,038
G4	DAL	0	3	0	-	3	10	10	2	-	22	2-2	4-10	Spezza (1)	Niemi (28-30)	
4/20	MIN	0	2	0	-	2	9	7	14	-	30	0-3	3-6		Dubnyk (19-22)	*19,080
G5	MIN	2	0	2	1	5	7	10	5	2	24	0-0	3-6	Koivu (2)	Dubnyk (37-41)	
4/22	DAL	1	0	3	0	4	12	11	15	3	41	0-2	1-2		Niemi (19-24)	*18,889
G6	DAL	3	1	1	_	5	13	5	6	-	24	1-2	4-8	Goligoski (1)	Lehtonen (25-29)	

Power Plays

(Percentage)

Penalties/

Minutes

19-40

23-54

Shots By Period

1 2 3 OT F 1 2 3 OT T

DAL 6 7 8 0 21 69 48 44 3 164 4-19 21.1)

MIN 3 4 9 1 17 41 54 59 2 156 4-16 (25.0)

2016 WESTERN CONFERENCE OUARTERFINAL

TOTALS

Minnesota faced the Dallas Stars for the first time in the Stanley Cup Playoffs. The meeting marked the fourth straight postseason Minnesota played the Central Division champion in the opening round. After posting a shutout win in Game 1 and extending its series lead to 2-0 after the first pair of games in Dallas, the Stars scored twice in the first 4:10 of Game 3 in Saint Paul before Minnesota earned a comeback victory, Dallas claimed a Game 4 win in Minnesota before Mikko Koivu scored an overtime goal to help Minnesota to a Game 5 victory in Dallas. The Stars opened Game 6 with four goals before Minnesota scored four times in the third period, but Alex Goligoski's marker served as the series-winner in Saint Paul. Jason Pominville led Minnesota in points and tied for the series lead in goals (4-3=7), including a three-point performance (2-1=3) in the Game 3 victory. Nino Niederreiter led the Wild in assists and ranked second on the club with six points (1-5=6) - all tallied in a four-game streak to end the series. Devan Dubnyk set the Wild franchise record for all-time playoff games and starts with his 12th contest in Game 2 before stopping a career-high 37 shots on a career-high 41 shots faced in Game 5 - becoming Minnesota's franchise record holder for most career playoff wins with his sixth victory. Jamie Benn led the series in points and assists (4-6=10) and tied for most goals alongside his teammate Jason Spezza, who ranked second in the series with nine points (4-5=9). Kari Lehtonen led Dallas with a 3-1 record in four games played, including the series-clinching Game 6 victory, while Antti Niemi posted a 1-1 record after starting Games 4 and 5.





# **2015 PLAYOFF RESULTS**



#	POS	PLAYER	GP	TOI/G	G	Α	PTS	+/-	PIM	PPG	SHG	GWG	SOG	SH%
11	LW	Zach Parise	10	18:53	4	6	10	0	4	1	1	0	20	20.0
64	С	Mikael Granlund	10	17:50	2	4	6	2	0	0	0	1	18	11.1
29	RW	Jason Pominville	10	17:29	3	3	6	-1	0	2	0	1	33	9.1
22	RW	Nino Niederreiter	10	15:06	4	1	5	-2	10	0	0	1	19	21.1
55	D	Matt Dumba	10	16:05	2	2	4	-1	2	2	0	0	15	13.3
9	С	Mikko Koivu	10	18:13	1	3	4	-4	2	1	0	0	14	7.1
46	D	Jared Spurgeon	10	21:20	1	3	4	0	4	1	0	0	11	9.1
26	LW	Thomas Vanek	10	14:12	0	4	4	-7	2	0	0	0	19	0.0
6	D	Marco Scandella	10	20:44	2	1	3	4	0	0	0	0	17	11.8
20	D	Ryan Suter	10	26:59	0	3	3	-8	0	0	0	0	13	0.0
16	LW	Jason Zucker	10	14:11	2	1	3	-1	2	0	0	0	21	9.5
24	LW	Matt Cooke	7	11:08	0	2	2	1	4	0	0	0	8	0.0
3	С	Charlie Coyle	10	14:22	1	1	2	-3	0	0	0	0	14	7.1
14	RW	Justin Fontaine	6	10:45	1	1	2	0	2	0	0	1	4	25.0
44	RW	Chris Stewart	8	15:59	0	2	2	-3	2	0	0	0	9	0.0
56	LW	Erik Haula	2	10:59	1	0	1	1	0	0	0	0	4	25.0
23	LW	Sean Bergenheim	3	10:09	0	0	0	-2	0	0	0	0	1	0.0
25	D	Jonas Brodin	10	21:53	0	0	0	-2	0	0	0	0	3	0.0
21	С	Kyle Brodziak	10	12:30	0	0	0	-3	2	0	0	0	12	0.0
18	С	Ryan Carter	1	6:18	0	0	0	0	0	0	0	0	0	0.0
33	D	Jordan Leopold	9	12:00	0	0	0	-3	0	0	0	0	7	0.0
39	D	Nate Prosser	1	4:02	0	0	0	-1	2	0	0	0	0	0.0
10	С	Jordan Schroeder	3	11:14	0	0	0	0	0	0	0	0	5	0.0
#	GOALT	ENDER	GP	GS	W	L	SA	SV	SV%	GA	GAA	SO.	MIN	PIM
40	Devan	Dubnyk	10	10	4	6	260	236	0.908	24	2.53	1	570	0
35	Darcy	Kuemper	1	0	0	0	9	9	1.000	0	0	0	23	0



# 2015 WESTERN CONFERENCE QUARTERFINAL #6 MINNESOTA WILD vs. #2 ST. LOUIS BLUES Wild wins series, 4-2 (Wild 2-1 at Xcel Energy Center, 2-1 at St. Louis)

	Scoring By Perio				od	S	hots	By I	Perio	d	Power	Penalti	ies/ Gar	ne-Winning	Goalie		
DATE	OPP.	1	2	3	OT	F	1	2	3	OT	T	Plays	Minute	s Goa	ıl	(Saves-Shots)	Attn.
G1	MIN	1	1	2	_	4	7	14	8	_	29	2-4	2-4	Gra	nlund (1)	Dubnyk (19-21)	
4/16	STL	0	0	2	_	2	7	4	10	_	21	0-2	5-18			Allen (25-27)	*19,671
G2	MIN	0	0	1	_	1	7	10	8	-	25	0-1	3-6			Dubnyk (23-26)	
4/18	STL	2	0	2	_	4	9	10	8	-	27	1-3	1-2	Tara	asenko(1)	Allen (24-25)	*19,243
G3	STL	0	0	0	_	0	4	6	7	-	17	0-0	4-16			Allen (21-23)	
4/20	MIN	0	2	1	_	3	9	11	4	-	24	0-3	0-0	Pon	ninville (1)	Dubnyk (17-17)	*19,165
G4	STL	3	3	0	-	6	10	8	8	-	26	0-2	1-2	Tara	asenko (2)	Allen (17-18)	
4/22	MIN	0	1	0	_	1	4	6	8	-	18	1-1	2-4		DUBNYK (11	-17); Kuemper (9-9)	*19,390
G5	MIN	1	2	1	-	4	3	13	3	-	19	1-2	3-6	Nie	derreiter (1)	Dubnyk (36-37)	
4/24	STL	1	0	0	_	1	12	6	19	-	37	1-2	3-6			Allen (15-19)	*19,653
G6	STL	0	1	0	_	1	4	15	12	-	31	0-2	2-4		ALLEN	(11-13); Elliott (6-7)	
4/26	MIN	1	1	2	_	4	10	7	4	-	21	0-1	3-6	Fon	taine (1)	Dubnyk (30-31)	*19,318
		Sc	orin	g By	Peri	od	S	hots	By I	Perio	d	Power Pla	ays I	Penalties	/	Goa	altenders
TOTALS	S	1	2	3	OT	F	1	2	3	OT	T	(Percenta	age) l	Minutes		(Record, Sav	es-Shots)
	STL	6	4	4	_	14	46	49	64	_	159	2-11 (18.2	2)	•		-4, 113-125); Elliott (	(0-0, 6-7)
	MIN	3	7	7	-	17	40	61	35	-	136	4-12 (33.3	3)	13-26	Dubnyk (4-2,	136-196); Kuemper (	(0-0, 9-9)

#### SERIES NOTES

For the first time in franchise history, Minnesota clinched a playoff series with a home-ice victory, defeating the St. Louis Blues in Game 6 of the first-round series at Xcel Energy Center. The win also marked the first time Minnesota won a playoff series in fewer than seven games, with its three previous series-clinching victories coming on the road in a Game 7. Zach Parise led the Wild with seven points (3-4=7) in the series, while his linemates Jason Pominville (2-3=5) and Mikael Granlund (1-4=5) ranked T-2nd with five points each. Nino Niederreiter scored three goals in the series to tie Parise for the team lead and ranked fourth on the Wild with four points during the series. Niederreiter scored the winner in Game 5 to become the Wild's all-time leader in playoff GWG (3). In his first NHL postseason, Devan Dubnyk recorded a 2.32 GAA and .913 SV% while going 4-2 in the series, including a 17-save shutout in Game 3. Over the six-game series, the Wild posted a 33.3 percent success rating on the power play (4-of-12) and added one shorthanded goal (Parise). St. Louis defenseman Kevin Shattenkirk led the series with eight points (0-8=8), while Vladimir Tarasenko totaled seven points (6-1=7), including a Game 2 hat trick. Jake Allen went 2-4 for the Blues, posting a 2.20 GAA and a 9.904 SV%. The Wild led the Blues in both hits (149 to 134) and blocked shots (102 to 79) in the series.

## 2015 WESTERN CONFERENCE SEMIFINAL #6 MINNESOTA WILD vs. #4 CHICAGO BLACKHAWKS Wild loses series, 4-0 (Wild 0-2 at Xcel Energy Center, 0-2 at Chicago)

	Scoring By Period Shots By Period Power Penalties/ Game-Winning Goalie															
		Sc	oring	g By	Peri	od	S	hots	Ву	Perio	d	Power	Penaltie	s/ Game-Winning	Goalie	•
DATE	OPP.	1	2	3	OT	F	1	2	3	OT	T	Plays	Minutes	Goal	(Saves-Shots)	Attn.
G1	MIN	0	3	0	_	3	13	12	8	_	33	1-3	1-2		Dubnyk (31-35)	
5/1	CHI	3	1	0	_	4	8	12	15	_	35	0-1	3-6	Teravainen (1)	Crawford (30-33)	*21,851
G2	MIN	0	0	1	_	1	6	10	15	_	31	1-2	2-4		Dubnyk (27-30)	
5/3	CHI	0	2	2	_	4	9	12	10	_	31	0-2	2-4	Kane (1)	Crawford (30-31)	*21,934
G3	CHI	1	0	0	_	1	9	9	4	_	22	1-1	3-6		Crawford (30-30)	
5/5	MIN	0	0	0	_	0	8	12	10	_	30	0-3	1-2	Kane (2)	Dubnyk (21-22)	*19,349
G4	CHI	1	1	2	_	4	8	10	7	-	25	1-2	3-6		Crawford (34-37)	
5/7	MIN	0	1	2	_	3	8	18	11	_	37	1-3	2-4	Hossa (1)	Dubnyk (21-24)	*19,163
		Sc	oring	g By	Peri	od	S	hots	Ву	Perio	d	Power Pla	ys Pe	enalties/	Goa	altenders
TOTALS	TOTALS 1 2 3 OT F 1 2 3 OT					T	(Percenta	ge) Mi	nutes	(Record, Save	es-Shots)					
	CHI	5	4	4	_	13	34	43	36	_	113	2-6 (33.3)	11	22	Crawford (4-0,	124-131)
	MIN	0	4	3	_	7	35	52	44	_	131	3-11 (27.3	) 6-	12	Dubnyk (0-4,	100-111)

#### **SERIES NOTES**

For the first time in team history, Minnesota advanced to the second round of the Stanley Cup Playoffs in back-to-back seasons. The Blackhawks earned a series sweep en route to the 2015 Stanley Cup Championship. With three points (1-2=3) in the series, Zach Parise became the Wild's all-time playoff points leader, totaling 25 points (9-16=25) in 33 playoff games with Minnesota. Defenseman Matt Dumba, playing in his first NHL postseason, tied Parise as the Wild's leaders in points during the series (1-2=3). Devan Dubnyk posted a 2.82 GAA and .901 SV% in the series. Patrick Kane led the series in both goals and points (5-1=6), while Patrick Sharp ranked second on the Blackhawks with four points (1-3=4). Corey Crawford went 4-0 in net, posting a 1.75 GAA and a .947 SV% during the series, including a 30-save shutout in Game 3. Minnesota outhit Chicago, 122-90, while each team registered 54 blocked shots in the series.



# **2014 PLAYOFF RESULTS**



#	POS	PLAYER	GP	TOI/G	G	A	PTS	+/-	PIM	PPG	SHG	GWG	SOG	SH%
11	LW	Zach Parise	13	20:28	4	10	14	-3	6	2	0	1	49	8.2
29	RW	Jason Pominville	13	18:15	2	7	9	-3	0	0	0	0	32	6.3
64	С	Mikael Granlund	13	18:01	4	3	7	3	2	0	0	1	35	11.4
56	С	Erik Haula	13	14:12	4	3	7	2	0	0	0	1	29	13.8
3	С	Charlie Coyle	13	17:50	3	4	7	-2	6	1	0	1	23	13.0
20	D	Ryan Suter	13	29:13	1	6	7	-5	4	1	0	0	29	3.4
9	С	Mikko Koivu	13	20:31	1	6	7	-4	10	0	0	0	30	3.3
46	D	Jared Spurgeon	13	24:03	3	3	6	0	2	1	0	0	22	13.6
22	RW	Nino Niederreiter	13	14:39	3	3	6	0	8	0	0	2	22	13.6
21	С	Kyle Brodziak	12	13:15	3	3	6	-2	2	0	0	0	15	20.0
15	LW	Dany Heatley	11	11:32	1	5	6	6	4	0	0	0	9	11.1
6	D	Marco Scandella	13	21:28	2	1	3	4	0	0	1	0	20	10.0
4	D	Clayton Stoner	13	12:16	1	2	3	2	26	0	0	0	13	7.7
26	LW	Matt Moulson	10	14:59	1	2	3	0	4	0	0	0	21	4.8
24	LW	Matt Cooke	6	15:59	0	3	3	1	8	0	0	0	4	0.0
14	RW	Justin Fontaine	9	11:06	1	1	2	0	2	0	0	0	13	7.7
25	D	Jonas Brodin	13	23:37	0	2	2	3	12	0	0	0	11	0.0
8	С	Cody McCormick	13	8:16	1	0	1	1	14	0	0	0	6	16.7
39	D	Nate Prosser	10	12:31	0	0	0	2	12	0	0	0	7	0.0
2	D	Keith Ballard	3	10:44	0	0	0	-2	0	0	0	0	2	0.0
19	LW	Stephane Veilleux	4	7:17	0	0	0	1	4	0	0	0	4	0.0
#	GOALT	TENDER	GP	GS	W	L	SA	SV	SV%	GA	GA	A SO	MIN	PIM
37	Darcy	Kuemper	6	5	3	1	127	116	0.913	11	2.03	3 1	325	0
30	Ilya B	ryzgalov	9	8	3	6	182	161	0.885	21	2.63	3 1	479	0



								LUI	7 W	LUI	LIIIN	UUMI LIIL	MOF ÁRMILI	LIII IIVAL	
							#7	M۱۸	INE	SOTA	4 WIL	D vs. #2 (	COLORADO	AVALANCHE	
				V	Vild	win	s se	ries	, 4-	3 (V	Vild 3	-O at Xce	l Energy Ce	enter, 1-3 at Colo	orado)
		Sc	orin	g By	Peri	od	S	hots	Byl	Perio	d	Power	Penalties/	Game-Winning	Goali
ATE	OPP.	1	2	3	OT	F	1	2	3	OT	T	Plays	Minutes	Goal	(Saves-Shots
1	MIN	1	3	0	0	4	7	12	11	3	33	1-2	5-12		Bryzgalov (26-31
/17	COL	1	1	2	1	5	8	6	14	3	31	0-4	5-10	Stastny (1)	Varlamov (29-33
^	BAINI	1	^	- 1		_	1.0	_	10		0.0	0.0	4 10	DDV/TO N C	

2014 WESTERN CONFERENCE DUARTEREINAL

DATE	OPP.	1	່າ	ັ 3໌	OT	F	1	2	ิจ์	OT	т	Plays	Minut	es Goa	ı	(Saves-Shots)	Attn.
G1	MIN	1	3	0	01	Δ.	7	12	11	3	33	1-2	5-12	os uva	•	Bryzgalov (26-31)	Attii.
4/17	COL	1	1	2	1	5	8	6	14	3	31	0-4	5-10	Stac	tny (1)	Varlamov (29-33)	*18,074
		1	1		1		_	_		J				Stas	,		10,074
G2	MIN	1	U	1	_	2	10	9	13	_	32	0-3	4-16		BRYZGALO	/ (11-14); Kuemper (14-14)	
4/19	COL	1	2	1	-	4	11	9	9	_	29	1-3	4-16	Land	deskog(1)	Varlamov (30-32)	*18,402
G3	COL	0	0	0	0	0	8	7	5	2	22	0-4	7-14			Varlamov (45-46)	
4/21	MIN	0	0	0	1	1	22	9	13	2	46	0-3	8-16	Gran	nlund (1)	Kuemper (22-22)	*19,221
G4	COL	0	1	0	_	1	3	4	5	-	12	0-4	4-8			Varlamov (30-32)	
4/24	MIN	1	1	0	_	2	14	11	7	_	32	1-4	4-8	Coyl	e (1)	Kuemper (11-12)	*19,396
G5	MIN	0	1	2	0	3	11	9	10	2	32	0-3	4-8			Kuemper (31-35)	
4/26	COL	0	2	1	1	4	8	12	12	3	35	0-3	4-8	Mac	Kinnon (1)	Varlamov (29-32)	*18,418
G6	COL	1	1	0	_	2	6	14	3	_	23	1-4	8-32			Varlamov (18-21)	
4/28	MIN	2	0	3	_	5	9	6	8	_	23	1-3	9-34	Pari	se (1)	Kuemper (21-23)	*19,314
G7	MIN	1	1	2	1	5	12	8	10	5	35	0-3	3-6	Nied	erreiter (1) Kuem	per (17-21); BRYZGALOV (1-1)	
4/30	COL	2	0	2	0	4	9	5	7	1	22	1-3	3-6			Varlamov (30-35)	*18,511
		Sc	orin	g By	Peri	od	S	hots	By I	Perio	d	Power Pla	ays	Penalties/		Goa	altenders
TOTAL	S	1	2	3	OT	F	1	2	3	OT	T	(Percenta	age)	Minutes		(Record, Save	es-Shots)
	COL	5	7	6	2	20	53	57	55	9	174	3-25 (12.0	0)	35-94		Varlamov (3-4,	211-231)
	MIN	6	6	8	2	22	85	64	72	12	233	3-21 (14.	3)	37-92	Bryzgalov (1-2	38-46); Kuemper (3-1,	116-127)

#### SERIES NOTES

With a 5-4 overtime victory in Game 7, the Wild became the first team in NHL history to record four score-tying goals in a Game 7 (Elias Sports Bureau). Nino Niederreiter scored two goals, including the winner 5:02 into overtime, and added an assist in Game 7 — the fourth-youngest player to ever net a total three points in a Game 7. Zach Parise led the Wild with 10 points (3-7=10) against the Avalanche, a career high for points in a series. He set a playoff career high and a Wild playoff single-game record with four points (2-2-4) in Game 6. Parise also set a franchise record for fastest goal to start a playoff game, scoring 49 seconds into Game 6 and tallied the game winner. Before being held pointless in Game 7, he had a career-best six-game playoff point straeb. Darc In in five starts posting a 2.03 GAM and a .913 SV%. Ilya Brygalov went 1-2 in two starts with a 3.72 GAA and a 4.25 GAA. Brygalov earned the Game 7 win by stopping the only shot he faced (in overtime) in relief of Kuemper, who left the game with 8.13 left in regulation. Kuemper stopped all 22 shots in Game 3 to become the first Wild goale to record a playoff shutout. Mikael Granlund earned his first career playoff point by scoring the overtime winner in Game 3, becoming only the fifth NHL player in the last 75 years to score his first career playoff gaal in a 1–0 overtime game. Nathan MacKinnon (2-8=10) and Paul Staty (5-5=10) led the Avalanche in scoring with 10 points each. Semyon Varlamov posted a 2.78 GAA and 6 a 9.13 SV% in seven starts. The Wild outshot the Avalanche 233-174 and outhit Colorado 194-188 in the series.

### 2014 WESTERN CONFERENCE SEMIFINAL #7 MINNESOTA WILD vs. #5 CHICAGO BLACKHAWKS Wild Inses series 4-2 (Wild 2-1 at Yoel Energy Center 0-3 at Chica

				V	viiu .	INSC	ום פנ	1116	o, 4	ב נו	wiiu	2-1 at veel	ciiciyy	, neiirei, n.a ar n	ıncayu	
		Sc	oring	g By	Peri	od	S	hots	Ву	Perio	d	Power	Penaltie	es/ Game-Winning	Goalie	
DATE	OPP.	1	2	3	OT	F	1	2	3	OT	T	Plays	Minutes	Goal	(Saves-Shots)	Attn.
G1	MIN	0	0	2	_	2	8	17	7	_	32	0-3	3-8		Bryzgalov (17-21)	
5/2	CHI	1	1	3	_	5	13	3	6	-	22	2-4	3-6	Kane (2)	Crawford (30-32)	*22,116
G2	MIN	0	0	1	_	1	2	13	4	-	19	0-1	2-4		Bryzgalov (18-21)	
5/4	CHI	1	1	2	_	4	7	8	7	-	22	0-2	1-2	Saad (1)	Crawford (18-19)	*22,018
G3	CHI	0	0	0	_	0	7	8	4	_	19	0-2	4-8		Crawford (14-17)	
5/6	MIN	0	0	4	_	4	5	5	8	-	18	1-4	2-4	Haula (1)	Bryzgalov (19-19)	*19,416
G4	CHI	1	1	0	-	2	4	9	7	-	20	0-2	5-10		Crawford (27-31)	
5/9	MIN	1	2	1	_	4	7	18	6	-	31	1-5	2-4	Niederreiter (2)	Bryzgalov (18-20)	*19,405
G5	MIN	1	0	0	-	1	8	6	14	-	28	0-1	2-4		Bryzgalov (26-28)	
5/11	CHI	0	1	1	_	2	6	15	7	-	28	1-2	1-2	Toews (4)	Crawford (27-28)	*22,016
G6	CHI	1	0	0	1	2	8	8	6	5	27	0-1	3-6	Kane (3)	Crawford (34-35)	
5/13	MIN	0	1	0	0	1	9	14	7	5	35	0-3	1-2		Bryzgalov (25-27)	*19,396
		Sc	oring	g By	Peri	od	S	hots	Ву	Perio	d	Power Play	ys P	enalties/	Goa	altenders
TOTALS	S	1	2	3	OT	F	1	2	3	OT	T	(Percentag	ge) N	linutes	(Record, Sav	es-Shots)
	CHI	4	4	6	1	15	45	51	37	5	138	3-13 (23.1)	) 1	7-34	Crawford (4-2,	150-162)
	MIN	2	3	8	0	13	39	73	46	5	163	2-17 (11.8)	) 1	2-26	Bryzgalov (2-4,	123-136)

#### SERIES NOTES

Minnesota advanced to the second round of the Stanley Cup Playoffs for the first time since 2003, but for the second straight year the team's season ended with a loss to the Blackhawks in the playoffs when Patrick Kane scored at 9:42 of overtime in Game 6. The loss was the first at home during the 2014 playoffs for the Wild. Erik Haula led Minnesota with three goals and five points against Chicago. Mikael Granlund registered two goals for the Wild. Ilya Bryzgalov posted a 2.13 GAA, a. 904 SV% and one shutout in six starts. Marian Hossa led the Blackhawks in scoring with six points (1-8-9). Bryan Bickell recorded a team-best four goals and ranked second in scoring with six points (4-2-6). Corey Crawford registered a 1.97 GAA and a. 926 GAA and a. 926 SV% in six starts. Minnesota set a franchise record with 48 Blix Came 5 at Chicago and outhit the Blackhawks 18-105 in the series.



# **2013 PLAYOFF RESULTS**



Crawford (4-1, 132-139)

18-44 Harding (1-4, 123-135); Kuemper (0-0, 29-33)

			400											
#	POS	PLAYER	GP	TOI/G	G	A	PTS	+/-	PIM	PPG	SHG	GWG	SOG	SH%
7	С	Matt Cullen	5	19:07	0	3	3	1	2	0	0	0	8	0.0
16	LW	Jason Zucker	5	13:29	1	1	2	1	0	0	0	1	11	9.1
22	RW	Cal Clutterbuck	5	15:51	1	1	2	0	4	0	0	0	11	9.1
96	RW	Pierre-Marc Bouchard	5	14:36	1	1	2	2	0	0	0	0	10	10
6	D	Marco Scandella	5	18:01	1	1	2	-1	0	0	0	0	6	16.7
21	С	Kyle Brodziak	5	20:40	0	2	2	0	4	0	0	0	9	0.0
63	С	Charlie Coyle	5	18:09	0	2	2	-4	2	0	0	0	11	0.0
17	С	Torrey Mitchell	5	11:24	1	0	1	-4	0	0	0	0	8	12.5
10	RW	Devin Setoguchi	5	16:04	1	0	1	-2	0	0	0	0	12	8.3
11	LW	Zach Parise	5	21:23	1	0	1	-7	2	0	0	0	17	5.9
4	D	Clayton Stoner	1	8:18	0	1	1	1	0	0	0	0	0	0.0
9	С	Mikko Koivu	5	20:30	0	0	0	-6	8	0	0	0	11	0.0
29	RW	Jason Pominville	2	13:32	0	0	0	-1	0	0	0	0	4	0.0
19	LW	Stephane Veilleux	2	7:31	0	0	0	0	0	0	0	0	1	0.0
25	D	Jonas Brodin	5	26:23	0	0	0	-3	0	0	0	0	3	0.0
28	С	Zenon Konopka	2	9:52	0	0	0	-2	0	0	0	0	2	0.0
77	D	Tom Gilbert	5	16:16	0	0	0	-2	2	0	0	0	0	0.0
44	D	Justin Falk	4	11:33	0	0	0	-3	2	0	0	0	0	0.0
20	D	Ryan Suter	5	31:37	0	0	0	-5	4	0	0	0	5	0.0
27	С	Mike Rupp	4	6:38	0	0	0	-3	12	0	0	0	2	0.0
46	D	Jared Spurgeon	5	21:15	0	0	0	-3	2	0	0	0	8	0.0
#	GOALT	ENDER	GP	GS	W	L	SA	SV	SV%	GA	GA	A SO	MIN	PIM
37	Josh F	larding	5	5	1	4	135	123	0.911	12	2.9	4 0	245	0
35	Darcy	Kuemper	2	0	0	0	33	29	0.879	4	3.2	9 0	73	0



## 2013 WESTERN CONFERENCE QUARTERFINAL #8 MINNESOTA WILD vs. #1 CHICAGO BLACKHAWKS Wild loses series 4-1 (Wild 1-1 at Xcel Energy Center, 0-3 at Chicago)

	Scoring By Perio					od	S	hots	By	Perio	od	Power	Penal	ties/	Game-Winning	Goalie	
DATE	OPP.	1	2	3	OT	F	1	2	3	OT	T	Plays	Minut	es	Goal	(Saves-Shots)	Attn.
G1	MIN	1	0	0	0	1	6	7	7	7	27	0-4	3-6			Harding (35-37)	
4/30	CHI	0	1	0	1	2	6	10	12	9	37	1-3	4-8		Bickell	Crawford (26-27)	*21,428
G2	MIN	0	1	1	_	2	7	15	6	-	28	0-2	5-10			Harding (43-47)	
5/3	CHI	1	1	3	_	5	17	14	17	-	48	0-4	3-6		Sharp	Crawford (26-28)	*22,012
G3	CHI	1	0	1	0	2	9	8	8	2	27	0-2	4-8			Crawford (34-37)	
5/5	MIN	1	0	1	1	3	15	14	7	1	37	0-3	3-6		Zucker (1)	Harding (25-27)	*19,238
G4	CHI	1	1	1	_	3	6	11	7	-	24	0-2	6-12		Sharp	Crawford (25-25)	
5/7	MIN	0	0	0	_	0	7	6	12	-	25	0-6	2-4		HARDING (5-	6); Kuemper (16-18)	*19,378
G5	MIN	0	1	0	-	1	10	8	4	-	22	0-2	5-18		HARDING (15-1	8); Kuemper (13-15)	
5/9	CHI	1	3	1	_	5	10	13	10	-	33	1-2	3-6		Sharp	Crawford (21-22)	*21,597
		Sc	orin	g By	Peri	od	S	hots	Ву	Perio	od	Power Pl	ays	Penalties	5/	Goa	altenders
TOTAL	S	1	2	3	OT	F	1	2	3	OT	T	(Percenta	age)	Minutes		(Record, Sav	es-Shots)

#### **SERIES NOTES**

The Wild fell to Chicago in five games in the Western Conference Quarterfinal series. It was the fourth all-time postseason appearance for Minnesota. Matt Cullen led the Wild in points (0-3=3), while seven different Wild players scored one goal. After Niklas Backstrom was hurt in warm-ups of Game 1, Josh Harding started all five games. Patrick Sharp had three GWG in the series for Chicago. Jason Zucker became the first Wild rookie to record an overtime goal in the playoffs, scoring in Game 3 at Xcel Energy Center. Chicago went on to win the Stanley Cup.

CHI 4 6 6 1 17 48 56 54 11 169 2-13 (15.4) MIN 2 2 2 1 7 45 50 36 8 139 0-17 (0.0)





# **2008 PLAYOFF RESULTS**



#	POS	PLAYER	GP	TOI/G	G	A	PTS	+/-	PIM	PPG	SHG	GWG	SOG	SH%
12	LW	Brian Rolston	6	22:26	2	4	6	4	8	0	1	0	31	6.5
9	С	Mikko Koivu	6	21:56	4	1	5	0	4	0	1	0	20	20.0
96	RW	Pierre-Marc Bouchard	6	17:46	2	2	4	1	2	1	0	1	18	11.1
38	RW	Pavol Demitra	6	21:08	1	2	3	0	2	1	0	0	15	6.7
17	LW	Todd Fedoruk	6	13:37	1	1	2	-2	16	1	0	0	5	20.0
3	D	Keith Carney	6	15:12	1	1	2	2	0	0	0	1	2	50.0
8	D	Brent Burns	6	27:34	0	2	2	0	6	0	0	0	17	0.0
34	LW	Aaron Voros	5	10:39	1	0	1	-1	16	0	0	0	10	10.0
5	D	Kim Johnsson	6	28:08	0	1	1	-1	18	0	0	0	12	0.0
15	С	James Sheppard	6	10:36	0	1	1	-1	4	0	0	0	4	0.0
10	RW	Marian Gaborik	6	21:51	0	1	1	-3	4	0	0	0	25	0.0
33	D	Petteri Nummelin	4	16:16	0	1	1	-1	0	0	0	0	10	0.0
19	LW	Stephane Veilleux	6	15:42	0	0	0	-2	27	0	0	0	13	0.0
24	LW	Derek Boogaard	6	4:48	0	0	0	-1	24	0	0	0	0	0.0
41	D	Martin Skoula	6	26:40	0	0	0	-1	0	0	0	0	3	0.0
25	С	Eric Belanger	6	18:34	0	0	0	-1	4	0	0	0	9	0.0
6	D	Sean Hill	5	10:53	0	0	0	-2	4	0	0	0	1	0.0
92	RW	Branko Radivojevic	2	14:35	0	0	0	0	0	0	0	0	2	0.0
11	LW	Chris Simon	2	6:54	0	0	0	-1	0	0	0	0	0	0.0
2	D	Erik Reitz	2	6:17	0	0	0	-1	0	0	0	0	0	0.0
55	D	Nick Schultz	1	16:11	0	0	0	0	0	0	0	0	0	0.0
21	RW	Mark Parrish	1	5:04	0	0	0	0	0	0	0	0	1	0.0
67	LW	Benoit Pouliot	1	10:16	0	0	0	1	0	0	0	0	2	0.0
83	RW	Matt Foy	1	6:49	0	0	0	0	0	0	0	0	0	0.0
#	GOALT	TENDER	GP	GS	W	L	SA	SV	SV%	GA	GAA	a so	MIN	PIM
32	Niklas	Backstrom	6	6	2	4	170	153	.900	17	2.83	3 0	361	0
29	Josh H	larding	1	0	0	0	11	11	1.00	0	0.00	0	20	0



2008 WESTERN CONFERENCE QUARTERFINAL
#3 MINNESOTA WILD vs. #6 COLORADO AVALANCHE
Wild loses series 4-2 (Wild 1-2 at Xcel Energy Center, 1-2 at Colorado)

		Scoring By Period		od	S	hots	Ву	Perio	d	Power	Penal	ties/	Game-Winning	Goalie			
DATE	OPP.	1	2	3	OT	F	1	2	3	OT	T	Plays	Minut	es	Goal	(Saves-Shots)	Attn.
G1	COL	0	2	0	1	3	2	5	12	3	22	1-1	6-12		Sakic	Theodore (28-30)	
4/9	MIN	0	0	2	0	2	11	9	8	2	30	1-5	2-4			Backstrom (19-22)	*19,352
G2	COL	1	0	1	0	2	8	8	10	0	26	1-4	4-8			Theodore (28-31)	
4/11	MIN	0	0	2	1	3	7	7	16	1	31	1-3	5-10		Carney (1)	Backstrom (24-26)	*19,360
G3	MIN	0	0	2	1	3	9	14	4	12	39	0-4	7-14		Bouchard (1)	Backstrom (44-46)	
4/14	COL	1	0	1	0	2	12	17	10	7	46	0-6	5-10			Theodore (36-39)	*18,007
G4	MIN	0	0	1	-	1	7	7	11	-	25	0-5	25-10	)1	BACKSTRO	M (24-29); Harding (11-11)	
4/15	COL	3	2	0	_	5	18	11	11	_	40	2-13	12-43	}	Wolski	Theodore (24-25)	*18,007
G5	COL	1	0	2	-	3	6	8	3	-	17	2-3	3-6		Stastny	Theodore (38-40)	
4/17	MIN	1	0	1	_	2	17	15	8	_	40	1-3	3-6			Backstrom (14-17)	*19,364
G6	MIN	0	1	0	_	1	11	15	9	_	35	0-1	3-6			Backstrom (28-30)	
4/19	COL	1	1	0	_	2	11	8	11	_	30	0-3	1-2		Smyth	Theodore (34-35)	*18,007
		Sc	orin	g By	Peri	od	S	hots	Ву	Perio	d	Power Pla	ays	Penaltie:	s/	Goa	altenders
TOTAL	S	1	2	3	OT	F	1	2	3	OT	T	(Percenta	age)	Minutes		(Record, Sav	es-Shots)
	COL	7	5	4	1	17	57	57	57	10	181	6-30 (20.0	0)	31-81		Theodore (4-2,	188-200)
	MIN	1	1	8	2	12	62	67	56	15	200	3-21 (14.3	3)	45-141	Backstrom (2-4	, 153-170); Harding (0	-0, 11-11)

#### SERIES NOTES

The Wild fell in six games to the Colorado Avalanche in the Western Conference Quarterfinal series. It was the third all-time postseason appearance for Minnesota. Brian Rolston led the team in points (2-4=6) and assists. Mikko Koivu led the team in goals with four and tied a franchise record by scoring in four consecutive games to start the series (4/9-4/15). Niklas Backstrom started all six games for the Wild and went 2-4 with a 2.82 GAA and a .900 SV%. For Colorado, Jose Theodore stopped 188-of-200 shots faced (.940 SV%), a franchise record for saves by an opposing goaltender in a series besting Patrick Roy's mark in 2003 of 161 saves. Joe Sakic led the Avalanche with six points (2-4=6) against the Wild. Andrew Brunette's three goals led Colorado and Sakic and Peter Forsberg both notched four assists to lead the Avs. The first three games of the series went to overtime, continuing a streak from 2003 that saw the final two games of Western Conference Quarterfinal between these two teams go to overtime. All five games had 3-2 final scores. The Wild set playoff franchise records with 101 PIM, 25 penalties taken and 13 short-handed opportunities in a 5-1 loss in Game 4 at the Pepsi Center. The Wild lost Game 5 despite setting a franchise record for shots in a period with 17 in the first stanza and totaling 40 shots overall (which tied a franchise record). In Game 6, Aaron Voros tallied his first career playoff goal to tie the score in the second period but the Avs won 2-1 to take the series.





# **2007 PLAYOFF RESULTS**



#	POS	PLAYER	GP	TOI/G		G	A	PTS	+/-	PIM	PPG	SHG	GWG	SOG	SH%
10	RW	Marian Gaborik	5	19:31		3	1	4	3	8	1	1	1	18	16.7
38	С	Pavol Demitra	5	19:47		1	3	4	-1	0	0	0	0	9	11.1
96	RW	Pierre-Marc Bouchard	5	14:48		1	1	2	-3	0	0	0	0	2	50.0
12	С	Brian Rolston	5	20:25		1	1	2	-2	4	0	0	0	23	4.3
33	D	Petteri Nummelin	3	19:59		1	1	2	1	0	1	0	0	5	20.0
26	D	Kurtis Foster	3	18:38		0	2	2	0	0	0	0	0	5	0.0
21	RW	Mark Parrish	5	15:46		1	0	1	2	0	0	0	0	13	7.7
9	С	Mikko Koivu	5	17:43		1	0	1	-1	4	0	0	0	8	12.5
55	D	Nick Schultz	5	18:05		0	1	1	-3	0	0	0	0	4	0.0
37	С	Wes Walz	5	11:50		0	1	1	1	4	0	0	0	9	0.0
8	D	Brent Burns	5	18:59		0	1	1	1	14	0	0	0	12	0.0
24	LW	Derek Boogaard	5	5:59		0	1	1	0	20	0	0	0	1	0.0
41	D	Martin Skoula	5	19:02		0	0	0	2	4	0	0	0	5	0.0
19	LW	Stephane Veilleux	5	12:39		0	0	0	0	4	0	0	0	6	0.0
3	D	Keith Carney	5	13:57		0	0	0	1	4	0	0	0	1	0.0
92	LW	Branko Radivojevic	5	14:14		0	0	0	-1	2	0	0	0	9	0.0
28	С	Todd White	4	14:18		0	0	0	-1	0	0	0	0	6	0.0
17	С	Wyatt Smith	4	11:01		0	0	0	0	0	0	0	0	2	0.0
5	D	Kim Johnsson	4	23:06		0	0	0	-1	2	0	0	0	4	0.0
18	RW	Adam Hall	3	10:06		0	0	0	0	7	0	0	0	2	0.0
#	GOALT	ENDER	GP	GS	W	L	SA	SV	SV?	6 GA	GA	A SO	) A	MIN	PIM
32	Niklas	Backstrom	5	5	1	4	145	134	.92	4 11	2.22	2 (	) 1	296:39	2



												WII D					
								#/	MIN	NES	UIA	WILD vs. i	72 ANI	AHEIM L	IUGKS		
				V	Vild	lose	S SE	ries	s, 4·	-1 (V	Vild 1	l-1 at Xcel	Energ	y Cente	r, 0-3 at Anah	eim)	
		Scoring By Period				Shots By Period				d	Power	Penalties/		Game-Winning	Goalie		
DATE	OPP.	1	2	3	OT	F	1	2	3	OT	T	Plays	Minut	tes	Goal	(Saves-Shots)	Attn.
G1	MIN	0	1	0	_	1	11	8	6	_	25	0-4	4-8			Backstrom (32-34)	
4/11	ANA	0	1	1	_	2	13	9	12	_	34	0-3	5-10		Penner	Bryzgalov (24-25)	*17,180
G2	MIN	0	1	1	_	2	9	10	13	_	32	0-6	9-29			Backstrom (22-25)	
4/13	ANA	1	2	0	_	3	11	8	6	_	25	2-4	11-33	3	Getzlaf	Bryzgalov (30-32)	*17,324
G3	ANA	1	0	1	_	2	7	6	6	_	19	1-4	7-14		R. Niedermayer	Bryzgalov (19-20)	
4/15	MIN	0	0	1	_	1	6	8	6	_	20	1-5	6-12			Backstrom (17-19)	*19,224
G4	ANA	0	1	0	_	1	9	11	9	-	29	1-4	9-48		BRYZGALOV	(32-36); Giguere (4-4)	
4/17	MIN	0	1	3	_	4	14	11	15	_	40	1-7	4-14		Gaborik (1)	Backstrom (28-29)	*19,174
G5	MIN	0	1	0	_	1	6	11	10	_	27	0-5	5-10			Backstrom (35-38)	
4/19	ANA	1	1	2	_	4	11	22	6	_	39	1-4	6-12		Getzlaf	Giguere (26-27)	*17,318
		Scoring By Period				Shots By Period				d	Power Pla	Power Plays		/ Goalt		altenders	
TOTALS		1	2	3	OT	F	1	2	3	OT	T	(Percenta	age)	Minutes		(Record, Save	es-Shots)
	ANA		5	4	_	12	51	56	39	_	146	5-19 (26.	3)	38-117	Bryzgalov (3-1	, 105-113); Giguere (1	-0, 30-31)
	MIN	0	4	5	_	9	46	48	50	_	144	2-27 (7.4)	)	28-73		Backstrom (1-4,	134-145)

2007 WESTERN CONFERENCE OUARTERFINA

#### SERIES NOTES

The Wild fell in five games to the Anaheim Ducks in the Western Conference Quarterfinal series. It was the second all-time postseason appearance for Minnesota. Wild goaltender Niklas Backstrom went 1-4 in his first Stanley Cup Playoffs, posting a 2.22 GAA and a .924 SV%. Marian Gaborik and Pavol Demitra each paced the Wild with four points apiece. Gaborik also led the Wild with three postseason goals, while Demitra was the team-leader with three playoff assists. Ilya Brygalov went 3-1 in the first four games of the series, stopping 105 of the 113 shots he faced (.929). J.S. Giguere went 1-0 and stopped 30 of the 31 shots he faced in two appearances. The Ducks won the first three games of the series, extending their postseason winning streak against the Wild to seven games before Minnesota claimed a 4-1 win in Game 4. The Wild victory improved Minnesota's record in playoff elimination games to 7-1. The Wild's season ended with a loss in Game 5 at Anaheim. Gaborik scored a short-handed goal in the first to knot the game at one before Anaheim scored three unanswered goals, including an empty-netter, to give them a 4-1 victory in the game and the series.





### 2003 PLAYOFF STATISTICS

### **2003 PLAYOFF RESULTS**



#	POS	PLAYER	GP	TOI/G	G	A	PTS	+/-	PIM	PPG	SHG	GWG	SOG	SH%
10	RW	Marian Gaborik	18	18:09	9	8	17	2	6	4	0	0	52	17.3
37	С	Wes Walz	18	17:19	7	6	13	5	14	0	2	2	29	24.1
15	LW	Andrew Brunette	18	15:01	7	6	13	-3	4	4	0	1	33	21.2
33	RW	Sergei Zholtok	18	15:39	2	11	13	-7	0	1	0	0	34	5.9
7	С	Cliff Ronning	17	16:35	2	7	9	-3	4	1	0	0	37	5.4
11	LW	Pascal Dupuis	16	16:53	4	4	8	0	8	2	0	1	36	11.1
17	D	Filip Kuba	18	26:39	3	5	8	-8	24	3	0	0	21	14.3
18	RW	Richard Park	18	17:00	3	3	6	-2	4	0	0	1	26	11.5
14	С	Darby Hendrickson	17	16:57	2	3	5	1	4	0	0	1	22	9.1
28	LW	Jeremy Stevenson	14	12:24	0	5	5	0	12	0	0	0	17	0.0
24	LW	Antti Laaksonen	16	16:34	1	3	4	-3	4	0	0	0	25	4.0
2	D	Willie Mitchell	18	24:46	1	3	4	5	14	0	0	0	18	5.6
23	RW	Jason Marshall	15	10:50	1	1	2	-1	16	0	0	1	12	8.3
77	D	Lubomir Sekeras	15	16:53	1	1	2	-2	6	1	0	1	13	7.7
34	С	Jim Dowd	15	12:58	0	2	2	-1	0	0	0	0	24	0.0
96	С	Pierre-Marc Bouchard	5	13:15	0	1	1	-1	2	0	0	0	8	0.0
20	D	Andrei Zyuzin	18	23:05	0	1	1	-3	14	0	0	0	30	0.0
55	D	Nick Schultz	18	19:37	0	1	1	5	10	0	0	0	5	0.0
5	D	Brad Bombardir	4	14:52	0	0	0	-1	0	0	0	0	1	0.0
16	RW	Bill Muckalt	5	11:17	0	0	0	-3	0	0	0	0	4	0.0
_4	D	Brad Brown	11	8:16	0	0	0	-1	16	0	0	0	0	0.0
_12	LW	Matt Johnson	12	6:36	0	0	0	0	25	0	0	0	2	0.0
#	GOALT	TENDER	GP	W L	SA	G G	A	GAA	SV	SV%	SO	A I	PIM	MIN
_35	Mann	y Fernandez	9	3 4	253	1	.8	1.96	235	.929	0	0	0	552
_30	Dwayı	ne Roloson	11	5 6	257	2	.5	2.59	232	.903	0	0	4	579



#### 2003 WESTERN CONFERENCE QUARTERFINAL #6 MINNESOTA WILD vs. #3 COLORADO AVALANCHE Wild wins series. 4-3 (Wild 1-2 at Xcel Energy Center. 3-1 at Colorado)

														•			
		Scoring By Period		od	S	hots	By I	Perio	od	Power	Penal	ties/	Game-Winning	g Goalie			
DATE	OPP.	1	2	3	OT	F	1	2	3	OT	T	Plays	Minut	es	Goal	(Saves-Shots)	Attn.
G1	MIN	0	3	1	_	4	3	14	10	-	27	2-3	3/6		Walz (1)	Roloson (39-41)	
4/10	COL	0	1	1	_	2	18	14	9	-	41	0-3	3/6			Roy (23-27)	*18,007
G2	MIN	1	0	1	_	2	4	12	10	-	26	1-5	9/18			Roloson (25-28)	
4/12	COL	2	0	1	_	3	13	10	5	-	28	1-6	7/14		Willsie	Roy (24-26)	*18,007
G3	COL	1	1	1	_	3	8	5	5	-	18	1-4	8/16		Tanguay	Roy (18-18)	
4/14	MIN	0	0	0	_	0	7	8	3	-	18	0-6	6/12			Roloson (15-18)	*19,354
G4	COL	2	0	1	_	3	7	6	8	-	21	1-3	3/6		Sakic	Roy (24-25)	
4/16	MIN	0	0	1	_	1	10	5	10	-	25	1-3	3/6		ROLOSON	(2-4); Fernandez (16-17)	*19,350
G5	MIN	1	2	0	_	3	7	14	7	-	28	1-6	6/12		Dupuis (1)	Fernandez (26-28)	
4/19	COL	0	0	2	_	2	8	5	15	-	28	0-6	6/12			Roy (25-28)	*18,007
G6	COL	0	0	2	0	2	9	4	11	0	24	0-1	2/4			Roy (20-23)	
4/21	MIN	0	0	2	1	3	7	8	4	4	23	0-2	1/2		Park (1)	Fernandez (22-24)	*19,350
G7	MIN	0	1	1	1	3	8	6	14	2	30	2-4	4/8		Brunette (1)	Fernandez (43-45)	
4/22	COL	0	1	1	0	2	12	17	10	6	45	1-3	5/10			Roy (27-30)	*18,007
		Sc	orin	g By	Peri	od	S	hots	By I	Perio	od	Power Pla	Power Plays Penal		s/	Goa	altenders
TOTALS	S	1	2	3	OT	F	1	2	3	OT	T	(Percenta	ige)	Minutes		(Record, Sav	es-Shots)
	COL	5	3	9	0	17	75	61	63	6	205	4-27		34-68		Roy (3-4,	161-177)
	MIN	2	6	6	2	16	46	67	58	6	177	7-29		32-64	Roloson (1-3, 81-91); Fernandez (3-0, 107-		

#### SERIES NOTES

The Minnesota Wild, in its first-ever playoff series, made NHL history. The club became only the eighth team in NHL history to win the first playoff series it competed in. Minnesota also became only the eighth NHL team to come back from a 3-1 deficit and win Games 5 and 7 on the road. Andrew Brunette scored the series-clinching goal, beating Patrick Roy, at 3:25 of overtime in Game 7 at Pepsi Center. Manny Fernandez started and won the final three games of the series. Overall, the netminder was 3-0 and stopped 107-of-114 shots faced in four games played. Brunette (3-3=6), Marian Gaborik (4-2=6) and Sergei Zholtok (0-6=6) finished tied for the team lead in scoring with six points in seven games versus Colorado. The Wild earned a victory in the franchise's first-ever playoff game with a 4-2 win over Colorado in Game 1 at Pepsi Center. Filip Kuba scored the club's first playoff goal and Dwayne Roloson earned the first playoff win in net. The Avalanche rebounded to win the following three games, including two in Saint Paul, and took a commanding 3-1 series advantage. In the first playoff game at Xcel Energy Center, Minnesota fell to Colorado, 3-0. Roy posted his NHL playoff-record 23rd shutout in the win. Facing elimination on the road in Game 5, the Wild raced to a 3-0 second period lead and forced Game 6 back in Minnesota with a 3-2 victory. The Wild earned its first home playoff win and first overtime playoff victory, 3-2, in Game 6 at Xcel Energy Center. Richard Park scored the game-winning goal at 4:22 of the extra session. The tally was his second of the game, marking the franchise's first-ever two-goal playoff game and set the stage for Minnesota's historic Game 7 victory.

## 2003 WESTERN CONFERENCE SEMIFINAL #6 MINNESOTA WILD vs. #4 VANCOUVER CANUCKS Wild wins series 4-3 (Wild 1-2 at Xcel Energy Center 3-1 at Vancouver)

	wild will bolloo, 1 o (wild 1 E at Abol Ellorgy bolloo), 0 1 at validoavol)																
		Sc	oring	g By	Peri	od	S	Shots	By	Perio	od	Power	Pena	lties/	Game-Winning	Goalie	
DATE	OPP.	1	2	3	OT	F	1	2	3	OT	T	Plays	Minut	tes	Goal	(Saves-Shots)	Attn.
G1	MIN	1	0	2	0	3	5	5	10	1	21	1-2	5-10			Fernandez (35-39)	
4/25	VAN	0	1	2	1	4	7	16	12	4	39	1-4	3-6		Klatt	Cloutier (18-21)	*18,514
G2	MIN	0	1	2	-	3	8	7	3	-	18	0-3	9-42		Walz (2)	Roloson (29-31)	
4/27	VAN	0	1	1	-	2	8	11	12	-	31	0-3	8-32			Cloutier (15-18)	*18,514
G3	VAN	1	2	0	-	3	3	7	3	-	13	3-6	9-21		D. Sedin	Cloutier (16-18)	
4/29	MIN	1	1	0	-	2	5	8	5	-	18	2-7	8-19			Roloson (15-18)	*19,394
G4	VAN	0	0	2	1	3	11	6	9	4	30	1-6	5-10		Sopel	Cloutier (25-27)	
5/2	MIN	1	0	1	0	2	9	8	6	4	27	0-4	7-14			Fernandez (27-30)	*19,386
G5	MIN	1	5	1	-	7	9	12	5	-	26	1-5	6-12		Marshall (1)	Roloson (25-27)	
5/5	VAN	1	1	0	-	2	9	6	12	-	27	0-3	8-16		CLOUTI	ER (15-21); Auld (4-5)	*18,514
G6	VAN	0	0	1	-	1	12	7	12	-	31	1-4	8-16			Cloutier (18-23)	
5/7	MIN	0	2	3	-	5	4	12	7	-	23	3-5	7-14		Sekeras (1)	Roloson (30-31)	*19,350
G7	MIN	0	1	3	-	4	6	4	6	-	16	1-2	0-0		Hendrickson (1)	Roloson (24-26)	
5/8	VAN	0	2	0	-	2	12	7	7	-	26	0-0	2-4			Cloutier (12-16)	*18,514
	Scoring By Period Shots By Period Power PI				ays	Penaltie	s/	Goa	altenders								
TOTALS	3	1	2	3	OT	F	1	2	3	OT	T	(Percenta	age)	Minutes	(Record, Saves-Shots)		
	VAN	2	7	6	2	17	62	60	67	8	197	6-26 (23.1	l)	43-105	Cloutier (3-4, 119-144); Auld (0-0, 4-5		
	MIN	4	10	12	0	26	46	56	42	5	149	49 8-28 (28.6) 42-111 Fernandez (0-2, 62-69); Roloson (4-1,			123-130)		

The state of the s



### 2003 PLAYOFF RESULTS

### PLAYOFF RECORD BOOK



#### **SERIES NOTES**

For the second straight series, the Minnesota Wild overcame a 3-games-to-1 deficit, this time defeating the Vancouver Canucks in a Western Conference Semifinal series, 4-3. The Wild became the first team in NHL history to come back from a 3-1 deficit twice in the same postseason and also became only the second club ever to win two Game 7's on the road in the same playoff year. The win also raised the team's record to 6-0 in its first six "elimination games." Minnesota outscored the Canucks 16-5 over the final three games of the series. Marian Gaborik led all scorers with five goals and 11 points (5-6=11) in seven games. Wes Walz tied for the team lead in goals with five and finished the seven-game series with nine points (5-4=9). Dwayne Roloson won Games 5, 6 and 7 and finished the series with a 4-1 record and only seven goals allowed in 130 shots faced. Minnesota battled back from a 2-0 second period hole to earn a 4-2 win over Vancouver in Game 7 at GM Place. Darby Hendrickson scored the game-winning goal with just under six minutes to play as the Wild earned its first-ever trip to the Western Conference Final. The two teams split the first two games of the series at GM Place with the Canucks winning Game 1, 4-3 in overtime, and the Wild capturing Game 2, 3-2. Vancouver seized control of the series with two road wins at Xcel Energy Center, including a 3-2 overtime victory in Game 4. Minnesota staved off elimination thanks to five second-period goals and a 7-2 road win in Game 5. The Wild scored five more goals in a 5-1 Game 6 victory at Xcel Energy Center. Gaborik posted his third consecutive multi-point game (0-2=2) and Andrew Brunette scored a pair of goals to set up another historic Game 7 showdown.

#### 2003 WESTERN CONFERENCE FINAL #6 MINNESOTA WILD vs. #7 MIGHTY DUCKS OF ANAHEIM Wild loses series, 4-0 (Wild 0-2 at Xcel Energy Center, 0-2 at Anaheim

									, -					,,	.,		
		Sc	orin	g By	By Period Shots By Period				Power	Pena	lties/	Game-Winning Goalie					
DATE	OPP.	1	2	3	OT	F	1	2	3	OT	T	Plays	Minut	tes	Goal	(Saves-Shots)	Attn.
G1	ANA	0	0	0	1	1	6	7	4	8/1	26	0-1	5/10		Sykora	Giguere (39-39)	
5/10	MIN	0	0	0	0	0	8	11	10	7/3	39	0-5	1/2			Fernandez (25-26)	*19,350
G2	ANA	0	1	1	_	2	7	10	5	-	22	0-3	3/6		Sauer Giguere (24-24)		
5/12	MIN	0	0	0	_	0	9	6	9	-	24	0-3	3/6			Roloson (20-22)	*19,344
G3	MIN	0	0	0	_	0	16	7	12	-	35	0-4	5/10		ROLOSON (13-	16); Fernandez (15-16)	
5/14	ANA	1	3	0	_	4	11	12	9	-	32	0-4	5/10		Rucchin	Giguere (35-35)	*17,174)
G4	MIN	1	0	0		1	8	10	7	-	25	1-4	5/10			Fernandez (26-28)	
5/16	ANA	1	1	0	_	2	9	13	6	-	28	2-3	6/12		0ates	Giguere (24-25)	*17,174
		Sc	orin	g By	Peri	od	S	hots	Ву	Perio	d	Power Pl	ays	Penalties	:/	Goa	altenders
TOTAL	S	1	2	3	OT	F	1	2	3	OT	T	(Percent	age)	Minutes		(Record, Sav	es-Shots)
	ANA	2	5	1	1	9	33	42	24	8/1	108	2-11 (18.	2)	19-38	Giguere (4-0, 122-12		
	MIN	1	0	0	0	1	39	34	38	7/3	123	1-16 (6.3)	6.3) 14-28 Fernandez (0-2, 66-70); Roloson (0-2, 33			-2, 33-38)	
OFFIC	ONOT																

#### SERIES NOTES

The Wild fell in four games to the Mighty Ducks of Anaheim during the club's first-ever appearance in the Western Conference Final, Ducks goaltender J.S. Giguere posted a 4-0 mark in the series, turned aside 122-of-123 shots faced and recorded a 212.43 shutout streak, Minnesota's season came to an end with a 2-1 defeat in Game 4 at Arrowhead Pond of Anaheim, Andrew Brunette netted the Wild's lone goal of the series and staked the team to a 1-0 advantage in its seventh "elimination game" of the post season. The Ducks answered with a pair of goals from Adam Oates to clinch the Western Conference crown. The Wild lost its home-ice advantage in the series when it dropped Game 1 at Xcel Energy Center, 1-0, in double overtime. The game marked the franchise's first-ever, double-overtime Stanley Cup Playoff game, Minnesota was shutout in back-to-back games for the first time in its playoff history when it dropped Game 2 to Anaheim, 2-0, in Saint Paul, Both Mighty, Ducks goals were shorthanded and Giguere ran his playoff scoreless streak to 148:06 with the win. The Wild fell behind 3-0 in the series when it lost Game 3 in Anaheim, 4-0

AII.	TIME	DI AVNEE	<b>NVFRTIME</b>	DECILITE
AII-	- 1 1 1 1 1 1 2 1	'I AVIIFF	HVERHINE	Kraill la

ALL-IIME PLAYOFF UVERTIME RESULIS										
		Game/		Goal		Series				
Date	Opponent	Series	Score	Scorer	Time/OT	Winner				
4/21/03	vs. Colorado	6/Con. Qrt	3-2	Richard Park	4:22/0T	Minnesota (4-3)				
4/22/03	@ Colorado	7/Con. Qrt	3-2	Andrew Brunette	3:25/0T	Minnesota (4-3)				
4/25/03	@ Vancouver	1/Con. Semi	3-4	Trent Klatt	3:42/0T	Minnesota (4-3)				
5/02/03	vs. Vancouver	4/Con. Semi	2-3	Brent Sopel	15:52/0T	Minnesota (4-3)				
5/10/03	vs. Anaheim	1/Con. Final	0-1	Petr Sykora	8:06/20T	Anaheim (4-0)				
4/09/08	vs. Colorado	1/Con. Qrt	2-3	Joe Sakic	11:11/0T	Colorado (4-2)				
4/11/08	vs. Colorado	2/Con. Qrt	3-2	Keith Carney	1:14/0T	Colorado (4-2)				
4/14/08	@ Colorado	3/Con. Qrt	3-2	Pierre-Marc Bouchard	11:58/0T	Colorado (4-2)				
4/30/13	@ Chicago	1/Con. Qrt	1-2	Bryan Bickell	16:35/0T	Chicago (4-1)				
5/5/13	vs. Chicago	3/Con. Qrt	3-2	Jason Zucker	2:15/0T	Chicago (4-1)				
4/17/14	@ Colorado	1/Con. Qrt.	4-5	Paul Stastny	7:27/0T	Minnesota (4-3)				
4/21/14	vs. Colorado	3/Con. Qrt.	1-0	Mikael Granlund	5:08/0T	Minnesota (4-3)				
4/26/14	@ Colorado	5/Con. Qrt.	3-4	Nathan MacKinnon	3:27/0T	Minnesota (4-3)				
4/30/14	@Colorado	7/Con. Qrt.	5-4	Nino Niederreiter	5:02/0T	Minnesota (4-3)				
5/13/14	vs. Chicago	6/Con. Semi	1-2	Patrick Kane	9:42/0T	Chicago (4-2)				
4/22/16	@ Dallas	5/Con. Qrt.	5-4	Mikko Koivu	4:55/0T	Dallas (4-2)				
4/12/17	vs. St. Louis	1/Con. Qrt.	1-2	Joel Edmundson	17:48/0T	St. Louis (4-1)				
4/22/17	vs. St. Louis	5/Con. Qrt.	3-4	Magnus Paajarvi	9:42/0T	St. Louis (4-1)				

PLAYOFF OT RECORD: 8-10 · PLAYOFF OT HOME RECORD: 4-6 · PLAYOFF OT ROAD RECORD: 4-4

### TEAM RECORDS

VOEE HIGTORY	OVERTIME WINS. SE
VOFF HISTORY	UVERTIME WINS, SE

**CONFERENCE FINAL APPEARANCES** 

PLA

1 - 2003

**CONFERENCE SEMIFINAL APPEARANCES** 

3 - 2003, 2014, 2015

PLAYOFF APPEARANCES 9 - 2003, 2007, 2008, 2013, 2014, 2015, 2016, 2017, 2018

GAMES PLAYED, TOTAL: 73

**GAMES WON, TOTAL: 26** 

**GAMES LOST. TOTAL: 47** 

#### **GAMES**

GAMES PLAYED, SEASON

18 - 2003 At Home:

8 - 2003

On Road:

- 2003 10

MOST GAMES PLAYED, SERIES

7 - 3x, last, 2014 Conference Quarterfinal vs. COL

FEWEST GAMES PLAYED, SERIES

4 - 2x, last, 2015, Conference Semifinal vs. CHI

#### WINS

WINS, SEASON

8 - 2003 At Home:

- 2014 5

On Road: 6 - 2003

MOST WINS, SERIES

4 - 4x, last, 2015, Conference Quarterfinal vs. STL

**FEWEST WINS. SERIES** 

0 - 2x, last, 2015, Conference Semifinal vs. CHI

#### LOSSES

LOSSES, SEASON

10 - 2003 At Home:

2003

On Road:

6 - 2014

MOST LOSSES, SERIES

4 - 9x. last. 2018. Conference Quarterfinal vs. WPG

FEWEST LOSSES, SERIES

2 - 2015, Conference Quarterfinal vs. STL

#### OVERTIME

**OVERTIME GAMES, TOTAL: 18** OVERTIME WINS, TOTAL: 8

**OVERTIME LOSSES. TOTAL: 10** 

OVERTIME GAMES, SEASON

5 - 2x, last, 2014 At Home:

3 - 2003

On Road:

3

- 2014

**OVERTIME GAMES. SERIES** 

4 - 2014, Conference Quarterfinal vs. COL

At Home:

2 - 2x. last. 2017. Conference Quarterfinal vs. STL

On Road:

- 2014. Conference Quarterfinal vs. COL

EASON

2 - 3x, last, 2014 At Home:

- 3x. last 2013 2 On Road:

1 - 4x. last. 2016 OVERTIME WINS SERIES

2 - 3x, last, 2014, Conference Quarterfinal vs. COL

At Home:

- 4x, last, 2014, Conference Quarterfinal vs. COL

On Road:

1 - 4x, last, 2016, Conference Quarterfinal vs. DAL

OVERTIME LOSSES, SEASON

3 - 2x, last, 2014

At Home:

2 - 2x. last. 2017

On Road: 2 - 2014

OVERTIME LOSSES, SERIES

2 - 3x, last, 2017, Conference Quarterfinal vs. STL

At Home-

2 - 2017, Conference Quarterfinal vs. STL

On Road:

- 2014. Conference Quarterfinal vs. COL

LONGEST OVERTIME GAME

28:06 - 5/10/03, 1-0 (OT) loss vs. ANA (CF-Game 1)

At Home:

28:06 - 5/10/03, 1-0 (OT) loss vs. ANA (CF-Game 1)

16:35 - 4/30/13, 2-1 (OT) loss at CHI (CQ-Game 1)

SHORTEST OVERTIME GAME

1:14 - 4/11/08, 3-2 (OT) win vs. COL (CQ-Game 2)

At Home: 1:14 - 4/11/08, 3-2 (OT) win vs. COL (CQ-Game 2)

On Road:

3:25 - 4/22/03, 3-2 (OT) win at COL (CQ-Game 7)

#### MARGINS

LARGEST MARGIN OF VICTORY, GAME

5 - 5/5/03 in 7-2 win at VAN (CS-Game 5)

At Home:

3x, last, 4/15/18 in 6-2 win vs. WPG (CQ-Game 3)

On Road:

5 - 5/5/03 in 7-2 win at VAN (CS-Game 5)

LARGEST MARGIN OF DEFEAT, GAME

5 - 2x, last, 4/20/18 in 5-0 loss at WPG (CQ-Game 5)

- 4/22/15 in 6-1 loss vs. STI. (CO-Game 4) On Road:

5 - 4/20/18 in 5-0 loss at WPG (CQ-Game 5)

#### STREAKS

The state of the s

LONGEST WINNING STREAK 3 - 2x. last. 5/5-5/8/03

At Home.

5 - 4/21-5/9/14

On Road:

3 - 2x, last, 5/5-5/8/03 LONGEST LOSING STREAK

4 - 2x, last, 5/1-5/7/15

At Home:

3 - 4/12-4/22/17

3 - 4x. last. 5/2-5/11/14



### PLAYOFF RECORD BOOK



#### **TEAM RECORDS**

LONGEST SHUTOUT STREAK 98:33 - 4/21-4/24/14 At Home: - 4/21-4/24/14 98.33 On Road: 56:12 - 4/12-4/19/03 LONGEST SCORFLESS STREAK 215:26 - 5/8-5/16/03 At Home:

GOALS

- 5/7-5/12/03 On Road: 112:42 - 4/14-4/16/16

MOST GOALS, SEASON 43 - 2003 At Home: 17 - 2014 On Road: 30 - 2003

157-29

MOST GOALS AGAINST, SEASON

43 - 2003 At Home: 18 - 2003 On Road: 28 - 2014

MOST GOALS, SERIES 26 - 2003, Conference Semifinal vs. VAN (7G) At Home:

11 - 2016 Conference Quarterfinal vs. DAL (6G) On Road:

17 - 2003. Conference Semifinal vs. VAN (7G) MOST GOALS. 4-GAME SERIES:

7 - 2015. Conference Semifinal vs. CHI At Home

- 2015. Conference Semifinal vs. CHI On Road:

4 - 2015. Conference Semifinal vs. CHI

MOST GOALS, 5-GAME SERIES: - 2x, last, 2018, Conference Quarterfinal vs. WPG

At Home: 6 - 2018, Conference Quarterfinal vs. WPG On Road:

4 - 2x, last, 2013 Conference Quarterfinal vs. CHI MOST GOALS, 6-GAME SERIES:

17 - 2x, last, 2016, Conference Quarterfinal vs. DAL

11 - 2016 Conference Quarterfinal vs. DAI On Road:

9 - 2015, Conference Quarterfinal vs. STL

MOST GOALS, 7-GAME SERIES 26 - 2003. Conference Semifinal vs. VAN At Home:

- 2003. Conference Semifinal vs. VAN On Road

17 - 2003, Conference Semifinal vs. VAN FEWEST GOALS, SERIES

1 - 2003, Conference Final vs. ANA (4G) At Home-- 2003, Conference Final vs. ANA (4G)

On Road: - 2003, Conference Final vs. ANA (4G)

**FEWEST GOALS. 4-GAME SERIES** 1 - 2003. Conference Final vs. ANA

At Home 2003, Conference Final vs. ANA On Road:

1 - 2003. Conference Final vs. ANA

FEWEST GOALS. 5-GAME SERIES:

7 - 2013. Conference Quarterfinal vs. CHI At Home: 2013. Conference Quarterfinal vs. CHI

On Road-3 - 2x, last, 2018, Conference Quarterfinal vs. WPG

FEWEST GOALS. 6-GAME SERIES: 12 - 2008. Conference Quarterfinal vs. COL At Home: - 2008, Conference Quarterfinal vs. COL

On Road: 4 - 2014, Conference Semifinal vs. CHI

FEWEST GOALS. 7-GAME SERIES 16 - 2003, Conference Quarterfinal vs. COL

At Home: - 2003. Conference Quarterfinal vs. COL On Road:

12 - 2003, Conference Quarterfinal vs. COL

MOST GOALS AGAINST, SERIES 21 - 2016. Conference Quarterfinal vs. DAL (6G) At Home:

11 - 2016, Conference Quarterfinal vs. DAL (6G) On Road

17 2014. Conference Quarterfinal vs. COL (7G)

MOST GOALS AGAINST, 4-GAME SERIES 13 - 2015, Conference Semifinal vs. CHI

At Home: - 2015, Conference Semifinal vs. CHI 5 On Road: 8 - 2015, Conference Semifinal vs. CHI

MOST GOALS AGAINST, 5-GAME SERIES 17 - 2013, Conference Quarterfinal vs. CHI

At Home: 8 - 2017, Conference Quarterfinal vs. STL On Road:

12 - 2x, last, 2018, Conference Quarterfinal vs. WPG

MOST GOALS AGAINST, 6-GAME SERIES 21 - 2016, Conference Quarterfinal vs. DAL At Home:

11 - 2016. Conference Quarterfinal vs. DAL On Road

11 - 2014. Conference Semifinal vs. CHI MOST GOALS AGAINST, 7-GAME SERIES

20 - 2014, Conference Quarterfinal vs. COL At Home: - 2003. Conference Quarterfinal vs. COL 8

On Road: 17 - 2014, Conference Quarterfinal vs. COL

FEWEST GOALS AGAINST. SERIES

9 - 2003, Conference Final vs. ANA (4G) At Home:

3 - 2x. last. 2014. Conference Quarterfinal vs. COL (7G) On Road:

3 - 2017, Conference Quarterfinal vs. STL (5G)

FEWEST GOALS AGAINST, 4-GAME SERIES 9 - 2003, Conference Final vs. ANA

At Home: 3 - 2003, Conference Final vs. ANA On Road:

 6 - 2003, Conference Final vs. ANA FEWEST GOALS AGAINST, 5-GAME SERIES

11 - 2017. Conference Quarterfinal vs. STL At Home:

3

- 2007, Conference Quarterfinal vs. ANA On Road: 3 - 2017, Conference Quarterfinal vs. STL

TEAM RECORDS

FEWEST GOALS COMBINED, 7-GAME SERIES FEWEST GOALS AGAINST. 6-GAME SERIES 14 - 2015. Conference Quarterfinal vs. STL

At Home: 2014. Conference Semifinal vs. CHI

On Road: - 2015, Conference Quarterfinal vs. STL

FEWEST GOALS AGAINST. 7-GAME SERIES 17 - 2x. last. 2003. Conference Semifinal vs. VAN

At Home: 3 - 2014. Conference Quarterfinal vs. COL

On Road: 9 - 2003, Conference Quarterfinal vs. Colorado

MOST GOALS COMBINED, SERIES 43 - 2003, Conference Semifinal (MIN-26, VAN-17)

At Home: 22 - 2016, Conference Quarterfinal (MIN-11, DAL-11) On Road:

31 - 2014, Conference Quarterfinal (MIN-14, COL-17)

MOST GOALS COMBINED, 4-GAME SERIES 20 - 2015, Conference Semifinal (MIN-7, CHI-13)

At Home: - 2015, Conference Semifinal (MIN-3, CHI-5) 8

On Road: - 2015. Conference Semifinal (MIN-4. CHI-8) 12

MOST GOALS COMBINED, 5-GAME SERIES - 2018, Conference Quarterfinal (MIN-9, WPG-16) 25

At Home: 13 - 2017, Conference Quarterfinal (MIN-5, STL-8) On Road:

16 - 2013, Conference Quarterfinal (MIN-4, CHI-12)

MOST GOALS COMBINED, 6-GAME SERIES

38 - 2016, Conference Quarterfinal (MIN-17, DAL-21) At Home:

22 - 2016, Conference Quarterfinal (MIN-11, DAL-11) On Road:

16 - 2x, last, 2016, Conference Quarterfinal (MIN-6, DAL-10) MOST GOALS COMBINED. 7-GAME SERIES

43 - 2003, Conference Semifinal (MIN-26, VAN-17) At Home:

16 2003. Conference Semifinal (MIN-9, VAN-7) On Road-

31 - 2014. Conference Quarterfinal (MIN-14, COL-17) FEWEST GOALS COMBINED. SERIES

10 - 2003, Conference Final (MIN-1, ANA-9) At Home:

- 2003. Conference Final (MIN-0. ANA-3) 3 On Road:

6 - 2017, Conference Quarterfinal (MIN-3, STL-3)

FEWEST GOALS COMBINED. 4-GAME SERIES 10 - 2003, Conference Final (MIN-1, ANA-9)

At Home: 3 - 2003. Conference Final (MIN-0, ANA-3)

On Road: - 2003, Conference Final (MIN-1, ANA-6)

FEWEST GOALS COMBINED. 5-GAME SERIES

19 - 2017, Conference Quarterfinal (MIN-8, STL-11) At Home:

8 - 2x, last, 2013, Conference Quarterfinal (MIN-3, CHI-5) On Road:

6 - 2017, Conference Quarterfinal (MIN-3, STL-3)

FEWEST GOALS COMBINED, 6-GAME SERIES 28 - 2014. Conference Semifinal (MIN-13, CHI-15) At Home:

13 - 2008, Conference Semifinal (MIN-9, CHI-4) On Road:

- 2008, Conference Semifinal (MIN-4, CHI-11) 15

33 - 2003. Conference Quarterfinal (MIN-16, COL-17)

At Home: - 2014. Conference Quarterfinal (MIN-8, COL-3) 11 On Road:

21 - 2003, Conference Quarterfinal (MIN-12, COL-9)

MOST GOALS, GAME 7 - 5/05/03 in 7-2 win at VAN (CS-Game 5)

At Home: 3x. last. 4/18/16 in 5-3 win vs. DAL (CQ-Game 3) On Road:

7 - 5/05/03 in 7-2 win at VAN (CS-Game 5)

FEWEST GOALS, GAME

0 - 9x, last, 4/20/18 in 5-0 loss at WPG (CQ-Game 5)

 6x, last, 4/17/18 in 2-0 loss vs. WPG (CQ-Game 4) On Road:

3x. last, 4/20/18 in 5-0 loss at WPG (CQ-Game 5)

MOST GOALS AGAINST, GAME

6 - 2x. last. 4/15/18 in 6-2 win vs. WPG (CQ-Game 3) At Home:

6 - 2x, last, 4/15/18 in 6-2 win vs. WPG (CQ-Game 3) On Road:

5 - 4x. last. 5/2/14 in 5-2 loss at CHI (CS-Game 1)

FEWEST GOALS AGAINST, GAME

 4x, last, 4/19/17 in 2-0 win at STL (CQ-Game 4) At Home:

3x, last, 4/20/15 in 3-0 win vs. STL (CQ-Game 3)

0 - 4/19/17 in 2-0 win at STL (CQ-Game 4)

MOST GOALS COMBINED, GAME

9 - 5x, last, 4/24/16 in 5-4 loss vs. DAL (CQ-Game 6) At Home:

- 4/24/16 in 5-4 loss vs. DAL (CQ-Game 6)

On Road: 9 - 4x, last, 4/24/16 in 5-4 loss vs. DAL (CQ-Game 6)

FEWEST GOALS COMBINED, GAME

1 - 3x, last, 5/5/15 in 1-0 loss vs. CHI (CS-Game 3) At Home:

1 - 3x, last, 5/5/15 in 1-0 loss vs. CHI (CS-Game 3) On Road:

2 - 4/19/17 in 2-0 win at STL (CQ-Game 4) MOST GOALS, PERIOD

5 - 5/05/03 in 2nd of 7-2 win at VAN (CS-Game 5) At Home:

4 - 3x, last, 4/15/18 in 2nd of 6-2 win vs, WPG (CQ-Game 3) On Road:

5 - 5/05/03 in 2nd of 7-2 win at VAN (CS-Game 5)

MOST GOALS AGAINST, PERIOD

4 - 4/20/18 in 1st of 5-0 loss at WPG (CQ-Game 5) At Home: 3 - 4x, last, 4/24/16 in 3rd of 5-4 loss vs. DAL (CQ-Game 6)

On Road:

4 - 4/20/18 in 1st of 5-0 loss at WPG (CQ-Game 5)

MOST GOALS COMBINED, PERIOD - 5/05/03 in 2nd of 7-2 win at VAN (CS-Game 5)

(MIN-5, VAN-1)

5 - 3x, last, 4/15/18 in 2nd of 6-2 win vs. WPG (CQ-Game 3) (MIN-4, WPG-1) On Road:

- 5/5/03 in 2nd of 7-2 win at VAN (CS-Game 5) (MIN-5, VAN-1)

Mary Control of the C



### PLAYOFF RECORD BOOK



#### **TEAM RECORDS**

#### POWER PLAY MOST POWER-PLAY GOALS, SEASON 16 - 2003 At Home: 6 - 2003 On Road: 10 - 2003 MOST POWER-PLAY GOALS AGAINST, SEASON 12 - 2003 At Home: - 2003 On Road: 5 - 2x, last, 2014 MOST POWER-PLAY GOALS, SERIES 8 - 2003, Conference Semifinal vs. VAN - 2003, Conference Semifinal vs. VAN On Road: 6 - 2003. Conference Quarterfinal vs. COI MOST POWER-PLAY GOALS AGAINST, SERIES 6 - 2x, last, 2008, Conference Quarterfinal vs. COL At Home: - 2003. Conference Semifinal vs. VAN On Road: 3 - 2007. Conference Quarterfinal vs. ANA MOST POWER-PLAY GOALS, GAME 3 - 5/7/03 in 5-1 win vs. VAN (CS-Game 6) At Home: 3 - 5/7/03 in 5-1 win vs. VAN (CS-Game 6) On Road: - 3x, last, 4/16/15 in 4-2 win at STL (CQ-Game 1) MOST POWER-PLAY GOALS AGAINST, GAME 3 - 4/29/03 in 3-2 loss vs. VAN (CS-Game 3)

3 - 4/29/03 in 3-2 loss vs. VAN (CS-Game 3)

On Road: 2 - 4x, last, 5/2/14 in 5-2 loss at CHI (CS-Game 1)

#### MOST POWER-PLAY GOALS, PERIOD

2 - 4x. last, 4/15/18 in 1st of 6-2 win vs. WPG (CQ-Game 3) At Home:

- 3x, last, 4/15/18 in 1st of 6-2 win vs. WPG (CQ-Game 3) On Road:

#### 2 - 4/10/03 in 2nd of 4-2 win at COL (CQ-Game 1) MOST POWER-PLAY GOALS AGAINST, PERIOD

2 - 3x, last, 4/20/16 in 2nd of 3-2 loss vs. DAL (CQ-Game 4) At Home:

- 2x, last, 4/20/16 in 2nd of 3-2 loss vs. DAL (CQ-Game 4) On Road:

### 2 - 4/18/08 in 2nd of 5-1 loss at COL (CQ-Game 4)

MOST POWER-PLAY CHANCES, GAME 7 - 2x, last, 4/17/07 in 4-1 win vs. ANA (CQ-Game 4) At Home:

 2x, last, 4/17/07 in 4-1 win vs. ANA (CQ-Game 4) On Road:

6 - 2x, last, 4/13/07 in 3-2 loss at ANA (CQ-Game 2)

#### SHORT-HANDED GOALS

#### MOST SHORT-HANDED GOALS, SEASON 2 - 2x, last, 2008

At Home: - 2015

On Road: 2 - 2x, last, 2008

#### MOST SHORT-HANDED GOALS AGAINST, SEASON

3 - 2x, last, 2015 At Home: 2 - 2003

On Road: 2 - 2015

#### MOST SHORT-HANDED GOALS, SERIES

2 - 2008. Conference Quarterfinal vs. COL At Home:

2015. Conference Quarterfinal vs. STL On Road-

2 - 2008, Conference Quarterfinal vs. COL

MOST SHORT-HANDED GOALS AGAINST, SERIES 2 - 3x, last, 2015, Conference Semifinal vs. CHI

At Home:

 2003. Conference Final vs. ANA On Road:

- 6x, last, 2015, Conference Semifinal vs. CHI

MOST SHORT-HANDED GOALS, GAME

1 - 7x, last, 4/26/15 in 4-1 win vs. STL (CQ-Game 6)

At Home: - 4/26/15 in 4-1 win vs. STL (CO-Game 6)

On Road:

1 - 6x, last 4/19/14 in 4-2 loss at COL (CQ-Game 2)

MOST SHORT-HANDED GOALS AGAINST, GAME

2 - 5/12/03 in 2-0 loss vs. ANA (CF-Game 2) At Home:

- 5/12/03 in 2-0 loss vs. ANA (CF-Game 2) On Road:

- 7x. last. 5/3/15 in 4-1 loss at CHI (CS-Game 2)

#### MOST SHORT-HANDED GOALS, PERIOD

 8x, last, 4/26/15 in 1st of 4-1 win vs. STL (CQ-Game 6) At Home:

- 4/26/15 in 1st of 4-1 win vs. STL (CQ-Game 6) On Road:

1 - 6x, last, 4/19/14 in 3rd of 4-2 loss at COL (CQ-Game 2)

#### MOST SHORT-HANDED GOALS AGAINST, PERIOD

1 - 10x, last, 5/7/15 in 3rd of 4-3 loss vs. CHI (CS-Game 4) At Home:

1 - 4x, last, 5/7/15 in 3rd of 4-3 loss vs. CHI (CS-Game 4) On Road:

1 - 6x. last. 5/3/15 in 2nd of 4-1 loss at CHI (CS-Game 2)

#### MOST SHORT-HANDED SITUATIONS, GAME

13 - 4/15/08 in 5-1 loss at COL (CQ-Game 4) At Home:

- 2x, last, 5/2/03 in 3-2 (OT) loss vs. VAN (CS-Game 4) On Road

- 4/15/08 in 5-1 loss at COL (CQ-Game 4) 13

#### **PENALTY MINUTES**

#### MOST PENALTY MINUTES, SEASON 193 - 2003

At Home:

75 - 2003

On Road: 121 - 2008

#### MOST PENALTY MINUTES. SERIES

141 - 2008. Conference Quarterfinal vs. COL At Home:

- 2003. Conference Semifinal vs. VAN 47 On Road

121 - 2008, Conference Quarterfinal vs. COL

#### MOST PENALTY MINUTES AGAINST, SERIES

123 2007. Conference Quarterfinal vs. ANA At Home:

- 2007, Conference Quarterfinal vs. ANA 68 On Road: 58 - 2003, Conference Semifinal vs. VAN

#### MOST PENALTY MINUTES, GAME

101 - 4/15/08 in 5-1 loss at COL (CQ-Game 4) At Home

34 - 4/28/14 in 5-2 win vs. COL (CQ-Game 6) On Road:

4/15/08 in 5-1 loss at COL (CQ-Game 4)

#### TEAM RECORDS

#### MOST PENALTY MINUTES AGAINST, GAME 2 - 5/8/03 in 4-2 win (CS-Game 7); (MIN-0, VAN-2)

54 - 4/17/07 in 4-1 win vs. ANA (CQ-Game 4) At Home-

- 4/17/07 in 4-1 win vs. ANA (CQ-Game 4) 54 On Road-

43 - 4/15/08 in 5-1 loss at COL (CQ-Game 4)

MOST PENALTY MINUTES COMBINED, GAME

144 - 4/15/08 in 5-1 loss at COL (CQ-Game 4) (MIN-101, COL-43)

At Home:

74 - 4/17/07 in 4-1 win (CQ-Game 4) (MIN-20, ANA-54)

On Road:

144 - 4/15/08 in 5-1 loss at COL (CQ-Game 4) (MIN-101, COL-43)

#### MOST PENALTY MINUTES, PERIOD

69 - 4/15/08 in 3rd of 5-1 loss at COL (CQ-Game 4)

At Home: 22 - 4/28/14 in 3rd of 5-2 win vs. COL (CQ-Game 6) On Road:

69 - 4/15/08 in 3rd of 5-1 loss at COL (CQ-Game 4)

#### MOST PENALTY MINUTES AGAINST, PERIOD

48 - 4/17/07 in 3rd of 4-1 win vs. ANA (CQ-Game 4) At Home:

48 - 4/17/07 in 3rd of 4-1 win vs. ANA (CQ-Game 4)

On Road: 38 - 4/13/18 in 3rd of 4-1 loss at WPG (CQ-Game 2)

#### MOST PENALTY MINUTES, COMBINED, PERIOD

- 4/15/08 in 3rd of 5-1 loss at COL (CQ-Game 4) (MIN-69, COL-33)

62 - 4/17/07 in 3rd of 4-1 win vs. ANA (CQ-Game 4) (MIN-14, ANA-48)

On Road:

102 - 4/15/08 in 3rd of 5-1 loss at COL (CQ-Game 4) (MIN-69, COL-33)

#### **PENALTIES**

#### MOST PENALTIES, GAME

25 - 4/15/08 in 5-1 loss at COL (CQ-Game 4)

At Home: 9

 4/28/14 in 5-2 win vs. COL (CQ-Game 6) On Road:

25 - 4/15/08 in 5-1 loss at COL (CQ-Game 4)

#### MOST PENALTIES AGAINST, GAME

12 - 2x, last, 4/15/08 in 5-1 loss at COL (CQ-Game 4) At Home:

12 - 4/17/07 in 4-1 win vs. ANA (CQ-Game 4) On Road:

12 - 4/15/08 in 5-1 loss at COL (CQ-Game 4)

#### MOST PENALTIES COMBINED, GAME

37 - 4/15/08 in 5-1 loss at COL (CQ-Game 4) (MIN-25, COL-12)

19 - 4/17/07 in 4-1 win (CQ-Game 4): (MIN-7, ANA-12) On Road: - 4/15/08 in 5-1 loss at COL (CQ-Game 4)

37 (MIN-25, COL-12)

0 - 2x, last, 4/20/15 in 3-0 win vs. STL (CQ-Game 3) At Home:

0 - 4/20/15 in 3-0 win vs. STL (CQ-Game 3) On Road:

#### 0 - 5/8/03 in 4-2 win at VAN (CS-Game 7) FEWEST PENALTIES AGAINST, GAME

- 6x, last, 4/11/18 in 3-2 loss at WPG (CQ-Game 1) At Home:

- 4/22/15 in 6-1 loss vs. STL (CQ-Game 4) On Road:

- 5x, last, 4/11/18 in 3-2 loss at WPG (CQ-Game 1)

### FEWEST PENALTIES COMBINED. GAME

At Home: - 3x, last, 4/17/18 in 2-0 loss (CQ-Game 4) (MIN-1, WPG-2)

On Road: 2 - 5/8/03 in 4-2 win (CS-Game 7); (MIN-0, VAN-2)

#### MOST PENALTIES, PERIOD:

13 - 4/15/08 in 3rd of 5-1 loss at COL (CQ-Game 4)

 2x. last. 4/21/14 in 1st of 1-0 win vs. COL (CQ-Game 3) On Road:

13 - 4/15/08 in 3rd of 5-1 loss at COL (CQ-Game 4)

#### MOST PENALTIES AGAINST, PERIOD

9 - 4/17/07 in 3rd of 4-1 win vs. ANA (CQ-Game 4)

#### - 4/17/07 in 3rd of 4-1 win vs. ANA (CQ-Game 4) On Road:

8 - 4/13/18 in 3rd of 4-1 loss at WPG (CQ-Game 2)

#### MOST PENALTIES COMBINED, PERIOD

20 - 4/15/08 in 3rd of 5-1 loss at COL (CQ-Game 4) (MIN-13, COL-7)

13 - 4/17/07 in 3rd of 4-1 win vs. ANA (CQ-Game 4) (MIN-4, ANA-9)

#### On Road:

20 - 4/15/08 in 3rd of 5-1 loss at COL (CQ-Game 4) (MIN-13, COL-7)

#### SHOTS ON GOAL

#### MOST SHOTS, GAME

52 - 4/12/17 in 2-1 loss vs. STL (CQ-Game 1)

At Home: 52

- 4/12/17 in 2-1 loss vs. STL (CQ-Game 1)

#### On Road: 41 - 4/16/17 in 3-1 loss at STL (CQ-Game 3)

MOST SHOTS AGAINST, GAME 48 - 5/3/13 in 5-2 loss at CHI (CQ-Game 2)

#### At Home:

31 - 2x, last, 4/26/15 in 4-1 win vs, STL (CQ-Game 6)

#### On Road:

48 - 5/3/13 in 5-2 loss at CHI (CQ-Game 2)

#### MOST SHOTS COMBINED, GAME

- 4/14/08 in 3-2 (OT) win (CQ-Game 3) (MIN-39, COL-46)

#### At Home:

78 - 4/12/17 in 2-1 loss (CQ-Game 1) (MIN-52, STL-26)

#### On Road:

85 - 4/14/08 in 3-2 (OT) win (CQ-Game 3) (MIN-39, COL-46)

#### FEWEST SHOTS, GAME

16 - 5/8/03 in 4-2 win at VAN (CS-Game 7) At Home-

18 - 4x, last, 4/22/15 vs, STL (CQ-Game 4) On Road:

#### 16 - 5/8/03 in 4-2 win at VAN (CS-Game 7) FEWEST SHOTS AGAINST, GAME

12 - 4/24/14 in 2-1 win vs. COL (CQ-Game 4) At Home:

#### - 4/24/14 in 2-1 win vs. COL (CQ-Game 4)

21 - 4/16/15 in 4-2 win at STL (CQ-Game 1)

#### FEWEST SHOTS COMBINED, GAME

31 - 4/29/03 in 3-2 loss (CS-Game 3); (MIN-18, VAN-13) At Home:

31 - 4/29/03 in 3-2 loss (CS-Game 3); (MIN-18, VAN-13) On Road:

41 - 5/4/14 in 4-1 loss (CS-Game 2); (MIN-22, CHI-19)



### PLAYOFF RECORD BOOK



#### **TEAM RECORDS**

#### MOST SHOTS, PERIOD

22 - 4/21/14 in 1st of 1-0 (OT) win vs. COL (CQ-Game 3) At Home:

- 4/21/14 in 1st of 1-0 (OT) win vs. COL (CQ-Game 3) 22

#### On Road:

19 - 4/16/17 in 3rd of 3-1 loss at STL (CQ-Game 3)

#### MOST SHOTS AGAINST, PERIOD

22 - 4/19/07 in 3rd of 4-1 loss at ANA (CQ-Game 5) 15 - 4/26/15 in 2nd of 4-1 win vs. STL (CQ-Game 6)

On Road: 22 - 4/19/07 in 3rd of 4-1 loss at ANA (CQ-Game 5)

#### MOST SHOTS COMBINED, PERIOD

- 4/19/07 in 2nd of 4-1 loss at ANA (CQ-Game 5) (MIN-11, ANA-22)

#### At Home:

- 4/19/07 in 2nd of 4-1 loss at ANA (CQ-Game 5) 33 (MIN-11, ANA-22)

### On Road:

- 5/3/13 in 2nd of 5-2 loss at CHI (CQ-Game 2) (MIN-15-CHI-14)

#### FEWEST SHOTS, PERIOD

2 - 4/14/16 in 1st of 4-0 loss at DAL (CQ-Game 1)

#### At Home:

3 - 4/14/03 in 3rd of 3-0 loss vs. COL (CQ-Game 3) On Road:

2 - 4/14/16 in 1st of 4-0 loss at DAL (CQ-Game 1)

#### FEWEST SHOTS AGAINST. PERIOD

2 - 3x, last, 4/20/16 in 3rd of 3-2 loss vs. DAL (CQ-Game 4)

#### At Home:

- 2x, last, 4/20/16 in 3rd of 3-2 loss vs. DAL (CQ-Game 4) On Road:

#### 2 - 5/4/14 in 1st of 4-1 loss at CHI (CS-Game 2)

#### FEWEST SHOTS COMBINED, PERIOD

- 3x, last, 4/29/03 in 3rd of 3-2 loss (CS-Game 3) (MIN-5, VAN-3)

#### At Home:

- 3x, last, 4/29/03 in 3rd of 3-2 loss (CS-Game 3) (MIN-5, VAN-3)

#### On Road:

- 5/4/14 in 1st of 4-1 loss at CHI (CS-Game 2) (MIN-7, CHI-2)

#### MOST SHOTS, OVERTIME

12 - 4/14/08, 3-2 (OT) win at COL (CQ-Game 3)

#### 10 - 5/10/03, 1-0 (20T) loss vs. ANA (CF-Game 1) On Road

12 - 4/14/08, 3-2 (OT) win at COL (CQ-Game 3)

#### SHUTOUTS

#### MOST SHUTOUTS, SEASON

2 - 2014

#### MOST SHUTOUTS AGAINST, SEASON 4 - 2003

At Home:

- 2003

On Road:

1 - 5x, last, 2018 Conference Quarterfinal vs. WPG

#### MOST SHUTOUTS, SERIES

1 - 3x, last, 2017, Conference Quarterfinal vs. STI

#### MOST SHUTOUTS AGAINST, SERIES

3 - 2003, Conference Final vs. ANA

#### At Home:

2003, Conference Final vs. ANA

#### On Road:

1 - 3x, last, 2018 Conference Quarterfinal vs. WPG

#### **FASTEST GOALS**

#### FASTEST GOAL TO START GAME

0:49 - Zach Parise (PPG), 4/28/14 vs. COL (CQ-Game 6)

#### At Home:

0:49 - Zach Parise (PPG), 4/28/14 vs. COL (CQ-Game 6)

#### On Road:

2:47 - Jason Zucker, 4/16/15 at STL (CQ-Game 1)

#### FASTEST GOAL TO START GAME, OPPONENT

0:26 - Patrick Sharp, 4/18/16 vs. DAL (CQ-Game 3)

#### At Home:

- Patrick Sharp, 4/18/16 vs. DAL (CQ-Game 3) 0:26 On Road: - Jacob Trouba, 4/20/18 at WPG (CQ-Game 5)

#### FASTEST TWO GOALS, TEAM

- Jared Spurgeon & Mikael Granlund, 4/24/16 @ 3:48 & 0:16 4:04 in 3rd of 5-4 loss vs. DAL (CQ-Game 6)

#### At Home:

0:31

0:16 - Jared Spurgeon & Mikael Granlund, 4/24/16 @ 3:48 & 4:04 in 3rd of 5-4 loss vs. DAL (CQ-Game 6)

#### On Road:

0:25 - Marian Gaborik & Wes Walz, 4/10/03 @ 9:28 & 9:53 in 2nd of 4-2 win at COL (CQ-Game 1)

#### FASTEST TWO GOALS AGAINST, TEAM

- Jason Spezza & Alex Goligoski, 4/22/16 @ 8:28 & 8:56 in 3rd of 5-4 (OT) win at DAL (CQ-Game 5)

#### At Home:

1:03 - Vladimir Tarasenko & Patrik Berglund, 4/22/15 @ 15:47 & 16:50 in 2nd of 6-1 loss vs. STL (CQ-Game 4)

#### On Road:

- Jason Spezza & Alex Goligoski, 4/22/16 @ 8:28 & 8:56 in 0:28 3rd of 5-4 (OT) win at DAL (CQ-Game 5)

#### **FASTEST THREE GOALS, TEAM**

- Darby Hendrickson, Antti Laaksonen & Andrew Brunette. 3:40 5/07/03 @ 6:57, 9:25 & 10:37 in 3rd of 5-1 win vs. VAN (CS-Game 6)

#### At Home:

- Darby Hendrickson, Antti Laaksonen & Andrew Brunette, 5/07/03 @ 6:57, 9:25 & 10:37 in 3rd of 5-1 win vs. VAN (CS-Game 6)

#### On Road:

- Filip Kuba, Marian Gaborik & Wes Walz, 4/10/03 @ 5:33, 9:28 & 9:53 in 2nd of 4-2 win at COL (CQ-Game 1)

FASTEST THREE GOALS AGAINST, TEAM - Ryan Reaves, Vladimir Tarasenko & David Backes, 4/22/15 @ 5:34, 6:59 & 10:06 in 1st of 6-1 loss vs. STL (CQ-Game 4)

#### At Home:

4:32 - Ryan Reaves, Vladimir Tarasenko & David Backes, 4/22/15 @ 5:34, 6:59 & 10:06 in 1st of 6-1 loss vs. STL (CQ-Game 4)

#### On Road:

- Paul Kariya (2) & Stanislav Chistov, 5/14/03 @ 8:20, 5:31 12:16 & 13:51 in 2nd of 4-0 loss at ANA (CF-Game 3)

FASTEST OVERTIME GOAL SCORED BY WILD 1:14 - 4/11/08, Keith Carney, 3-2 win vs. COL (CQ-Game 2)

#### At Home:

1:14 - 4/11/08, Keith Carney, 3-2 win vs. COL (CQ-Game 2)

#### On Road:

- 4/22/03, Andrew Brunette, 3-2 win at COL (CQ-Game 7) 3:25

#### INDIVIDUAL RECORDS

#### GAMES

#### MOST GAMES, CAREER

55 - Mikko Koivu, 2006-18

#### By Defenseman

44 - Jonas Brodin & Jared Spurgeon, 2012-18

#### MOST GAMES, SEASON

18 - Andrew Brunette, Marian Gaborik, Filip Kuba, Willie Mitchell, Richard Park, Nick Schultz, Wes Walz, Sergei Sholtok & Andrei Zyuzin, 2003

#### By Defenseman:

- Filip Kuba, Willie Mitchell, Nick Schultz & Andrei Zyuzin, 2003

#### GOALS

#### MOST GOALS, CAREER

14 - Zach Parise, 2012-18

#### By Defenseman

6 - Marco Scandella, 2012-17 & Jared Spurgeon, 2012-18

#### MOST GOALS, SEASON

9 - Marian Gaborik, 2003

#### By Defenseman:

3 - 2x, last, Jared Spurgeon, 2014

#### MOST GOALS, SERIES

5 - 2x, last, Marian Gaborik & Wes Walz, 2003 Conference Semifinal vs. VAN

#### By Defenseman:

2 - 3x, last, Jared Spurgeon, 2016 Conference Quarterfinal vs. DAL

#### MOST GOALS BY OPPONENT, SERIES

6 - 2x, last, Vladimir Tarasenko, 2015 Conference Quarterfinal vs. STL

#### MOST GOALS, GAME

2 - 13x, last, Jared Spurgeon, 4/24/16 vs. DAL (CQ-Game 6) By Defenseman:

#### 2 - Jared Spurgeon, 4/24/16 vs. DAL (CQ-Game 6) MOST GOALS BY OPPONENT, GAME

#### 3 - Vladimir Tarasenko, 4/18/15 at STL (CQ-Game 2)

MOST GOALS, PERIOD

2 - 4x, last, Jared Spurgeon, 4/24/16 in 3rd of 5-4 loss vs. DAL (CQ-Game 6)

#### MOST GOALS AGAINST, PERIOD

2 - 8x, last, Patrick Sharp, 4/18/16 in 1st of 5-3 win vs. DAL (CQ-Game 3)

#### **ASSISTS**

#### MOST ASSISTS, CAREER

17 - Mikko Koivu, 2006-18 & Zach Parise, 2012-18

#### By Defenseman:

14 - Ryan Suter, 2012-18

#### MOST ASSISTS, SEASON

11 - Sergei Zholtok, 2003

#### By Defenseman:

6 - Ryan Suter, 2014

#### MOST ASSISTS, SERIES

7 - Zach Parise, 2014 Conference Quarterfinal vs. COL

#### By Defenseman - 5x, last, Jared Spurgeon & Ryan Suter, 2016 Conference Quarterfinal vs. DAL

#### MOST ASSISTS, GAME

3 - 2x, last, Kyle Brodziak, 4/30/14 at COL (CQ-Game 7) By Defenseman:

2 - 7x, last, Nick Seeler, 4/15/18 vs. WPG (CQ-Game 3)

#### MOST ASSISTS BY OPPONENT, SERIES

8 - 3x. last, Kevin Shattenkirk, 2015 Conference Quarterfinal vs STI

#### By Defenseman:

Kevin Shattenkirk, 2015 Conference Quarterfinal vs. STL

#### MOST ASSISTS BY OPPONENT. GAME

3 - 6x, last, Jason Spezza, 4/26/16 vs. DAL (CQ-Game 6) By Defenseman:

3 - Kevin Shattenkirk, 4/22/15 vs. STL (CQ-Game 4)

#### MOST ASSISTS PERIOD

3 - Cliff Ronning, 5/07/03 in 3rd of 5-1 win vs. VAN (CS Game 5)

#### MOST ASSISTS AGAINST, PERIOD

2 - 18x, last, Dustin Byfuglien, 4/20/18 in 1st of 5-0 loss at WPG (CQ-Game 5)

#### POINTS

#### MOST POINTS, CAREER

31 - Zach Parise (14g-17a), 2012-18

#### Ry Defenseman 17 - Jared Spurgeon (6g-11a), 2012-18

MOST POINTS, SEASON 17 - Marian Gaborik (9g-8a), 2003

#### Ry Defenseman 8 - Filip Kuba (3g-5a), 2003

#### By Rookie:

#### 7 - Erik Haula (4g-3a), 2014

MOST POINTS. SERIES - Marian Gaborik (5g-6a), 2003 Conference Semifinal vs.

#### By Defenseman

Jared Spurgeon (2g-3a), 2016 Conference Quarterfinal vs. DAL

#### MOST POINTS BY OPPONENT, SERIES

10 - 3x, last, Jamie Benn (4g-6a), 2016 Conference Quarterfinal vs. DAL

#### MOST POINTS, GAME

4 - Zach Parise (2g-2a), 4/28/14 vs. COL (CQ-Game 6)

#### By Defenseman: 2 - 11x, last, Matt Dumba (1g-1a) & Nick Seeler (2a),

#### 4/15/18 vs. WPG (CQ-Game 3) MOST POINTS BY OPPONENT. GAME

#### 4 - 3x, last, Jamie Benn (1g-3a), 4/24/16 vs. DAL (CQ-Game 6)

MOST POINTS, PERIOD 3 - Cliff Ronning (0g-3a), 5/7/03 in 3rd of 5-1 win vs. VAN

#### (CS-Game 6)

MOST POINTS AGAINST, PERIOD 2 - Many times, last, Dustin Byfuglien (2a), 4/20/18 in 1st

#### of 5-0 loss at WPG (CQ-Game 5)

### **STREAKS**

LONGEST GOAL-SCORING STREAK 4 - 2x, last, Mikko Koivu (4g); 4/9-4/15/08

#### LONGEST POINT-SCORING STREAK

LONGEST ASSIST STREAK

#### 4 - Zach Parise (5a), 4/17-4/24/14 - Jason Pominville (4a), 4/21-4/28/14

8 - Marian Gaborik (7g-8a=15pts): 4/21-5/07/03

MOST CONSECUTIVE WINS BY GOALTENDER

#### 3 - Dwayne Roloson, 5/05-5/08/03 Manny Fernandez, 4/19-4/22/03

MOST CONSECUTIVE LOSSES BY GOALTENDER

4 - Devan Dubnyk, 5/1-5/7/15 LONGEST SHUTOUT STREAK BY GOALTENDER

#### 98:09 - Darcy Kuemper, 4/21/14 **PENALTY MINUTES**

Mary Control of the C

MOST PENALTY MINUTES. CAREER

#### 44 - Derek Boogaard MOST PENALTY MINUTES, SEASON

27 - Stephane Veilleux, 2008



### PLAYOFF RECORD BOOK



#### INDIVIDUAL RECORDS

#### MOST PENALTY MINUTES. SERIES

27 - Stephane Veilleux, 2008 Conference Quarterfinal vs. COL

#### MOST PENALTY MINUTES, GAME

25 - Stephane Veilleux, 4/15/08 at COL (CQ-Game 4) By Goaltender:

2 - 3x, last, Niklas Backstrom, 4/15/07 vs. ANA (CQ-Game 3)

#### MOST PENALTY MINUTES BY OPPONENT. SERIES

26 - Steve Ott, 2015 Conference Quarterfinal vs. STL

#### MOST PENALTY MINUTES BY OPPONENT, GAME

20 - Brad May, 4/17/07 vs. ANA (CQ-Game 3)

#### MOST PENALTY MINUTES, PERIOD

19 - Stephane Veilleux, 4/15/08 in 3rd of 5-1 loss at COL (CQ-Game 4)

#### MOST PENALTY MINUTES BY OPPONENT, PERIOD

20 - Brad May, 4/17/07 in 3rd of 4-1 win vs. ANA (CQ-Game 3)

#### **POWER-PLAY GOALS**

#### MOST POWER-PLAY GOALS, CARFER

6 - Zach Parise, 2012-18

#### MOST POWER-PLAY GOALS, SEASON

4 - Marian Gaborik & Andrew Brunette; 2003

#### MOST POWER-PLAY GOALS, SERIES

3 -Marian Gaborik, 2003 Conference Quarterfinal vs. COL

#### MOST POWER-PLAY GOALS AGAINST, SERIES

#### 3 - 3x, last, Adam Oates, 2003 Conference Final vs. ANA

MOST POWER-PLAY GOALS, GAME 2 - 2x, last, Jared Spurgeon, 4/24/16 vs. DAL (CQ-Game 6)

#### MOST POWER-PLAY GOALS AGAINST, GAME

2 - 2x. last. François Beauchemin, 4/13/07 at ANA (CQ-Game 2)

#### MOST POWER-PLAY GOALS, PERIOD

2 - Jared Spurgeon, 4/24/16 in 3rd of 5-4 loss vs. DAL (CQ-Game 6)

#### MOST POWER-PLAY GOALS AGAINST, PERIOD

- 41x, last, Mark Scheifele, 4/20/18 in 3rd of 5-0 loss at WPG (CQ-Game 5)

#### SHORT-HANDED GOALS

#### MOST SHORT-HANDED GOALS, CAREER

2 - Wes Walz, 2003-07

#### MOST SHORT-HANDED GOALS, SEASON

2 - Wes Walz. 2003

#### MOST SHORT-HANDED GOALS, SERIES

1 - 7x, last, Zach Parise, 2015 Conference Quarterfinal vs. STL

#### MOST SHORT-HANDED GOALS BY OPPONENT. SERIES

- 10x, last, Marian Hossa & Jonathan Toews,

#### 2015 Conference Semifinal vs. CHI

#### MOST SHORT-HANDED GOALS, GAME

1 - 7x, last, Zach Parise, 4/26/15 in 4-1 win vs. STL (CQ-Game 6)

#### MOST SHORT-HANDED GOALS BY OPPONENT, GAME

1 - 10x, last, Marian Hossa, 5/7/15 in 4-3 loss vs. CHI (CS-Game 4)

#### MOST SHORT-HANDED GOALS, PERIOD

1 - 7x, last, Zach Parise, 4/26/15 in 1st of 4-1 win vs. STL (CQ-Game 6)

#### MOST SHORT-HANDED GOALS BY OPPONENT, PERIOD

- 10x, last, Marian Hossa, 5/7/15 in 3rd of 4-3 loss vs. CHI (CS-Game 4)

#### **GAME-WINNING GOALS**

#### MOST GAME-WINNING GOALS, CAREER

3 - Nino Niederreiter, 2013-16

#### MOST GAME-WINNING GOALS, SEASON

2 - 3x, last, Mikko Koivu, 2016

#### MOST GAME-WINNING GOALS, SERIES 2 - Mikko Koivu, 2016 Conference Quarterfinal vs. DAL

#### **OVERTIME GOALS**

#### MOST OVERTIME GOALS, CARFER

1 - 8x, last, 2016, Mikko Koivu

#### MOST OVERTIME GOALS, SEASON

1 - 8x, last, 2016, Mikko Koivu

#### MOST OVERTIME GOALS, SERIES

1 - 8x, last, Mikko Koivu, 2016 Conference Quarterfinal vs. DAL

#### SHOTS ON GOAL

#### MOST SHOTS ON GOAL, CAREER

116 - Mikko Koivu, 2006-18

#### By Defenseman:

72 - Ryan Suter, 2012-18

#### MOST SHOTS ON GOAL, SEASON

52 - Marian Gaborik, 2003

#### By Defenseman:

30 - Andrei Zyuzin, 2003

#### MOST SHOTS ON GOAL, GAME

9 - Marian Gaborik, 4/14/08 at COL (CQ-Game 3)

7 - Ryan Suter, 4/16/17 at STL (CQ-Game 3)

#### MOST SHOTS ON GOAL BY OPPONENT, GAME

8 - 4x, last, Patrick Sharp, 5/3/13 at CHI (CQ-Game 2)

OUR STATE. OUR TEAM. OUR ICE. imes 2019-2020 Minnesota wild team guide

#### INDIVIDUAL RECORDS

#### **GAMES PLAYED. GOALTENDER**

MOST GAMES PLAYED BY GOALTENDER, CAREER

#### 26 - Devan Dubnyk, 2014-18 MOST GAMES PLAYED BY GOALTENDER, SEASON

11 - Dwayne Roloson, 2003

#### MOST GAMES PLAYED BY GOALTENDER, SERIES

6 - 5x, last, Devan Dubnyk, 2016 Conference Quarterfinal vs. DAL

#### MINUTES PLAYED

#### MOST MINUTES PLAYED BY GOALTENDER, CAREER

1,499 - Devan Dubnyk, 2014-18

#### MOST MINUTES PLAYED BY GOALTENDER, SEASON

579 - Dwayne Roloson, 2003

#### MOST MINUTES PLAYED BY GOALTENDER, SERIES

367 - Ilya Bryzgalov, 2014 Conference Semifinal vs. CHI

#### MOST MINUTES PLAYED BY GOALTENDER, GAME

88:06 - Manny Fernandez, 5/10/03 vs. ANA (CF-Game 1)

#### **WINS / LOSSES**

#### MOST WINS BY GOALTENDER. CAREER

8 - Devan Dubnyk, 2014-18

### MOST LOSSES BY GOALTENDER, CAREER

18 - Devan Dubnyk, 2014-18

#### MOST WINS BY GOALTENDER, SEASON

5 - Dwayne Roloson, 2003 MOST LOSSES BY GOALTENDER, SEASON

#### 6 - 3x, last, Devan Dubnyk, 2015

MOST WINS BY GOALTENDER. SERIES 4 - 2x, last, Devan Dubnyk, 2015 Conference Quarterfinal vs.

#### MOST LOSSES BY GOALTENDER, SERIES

4 - 8x, last, Devan Dubnyk, 2018 Conference Quarterfinal vs. WPG

#### SAVES

#### MOST SAVES, CAREER

640 - Devan Dubnyk, 2014-18

#### MOST SAVES, SEASON

236 - Devan Dubnyk, 2015

#### MOST SAVES, SERIES

153 - Niklas Backstrom, 2008 Conference Quarterfinal vs. COL

#### MOST SAVES AGAINST, SERIES

211 - Seymon Varlamov, 2014 Conference Quarterfinal vs. COL

#### MOST SAVES, GAME

44 - Niklas Backstrom, 4/14/08 at COL (CQ-Game 3)

#### MOST SAVES, GAME (REGULATION)

43 - 2x, last, Josh Harding, 5/3/13 at CHI (CQ-Game 2)

#### MOST SAVES AGAINST, GAME

51 - Jake Allen, 4/12/17 vs. STL (CQ-Game 1)

#### MOST SAVES AGAINST, GAME (REGULATION)

40 - Jake Allen, 4/16/17 at STL (CQ-Game 3)

#### MOST SAVES, PERIOD

21 - Niklas Backstrom, 4/19/07 in 2nd of 4-1 loss at ANA (CQ-Game 5)

#### MOST SAVES AGAINST, PERIOD

22 - Seymon Varlamov, 4/21/14 in 1st of 1-0 (OT) win vs. COL (CQ-Game 3)

#### **GOALS ALLOWED**

#### MOST GOALS ALLOWED BY GOALTENDER, CAREER

68 - Devan Dubnyk, 2014-18

#### MOST GOALS ALLOWED BY GOALTENDER, SEASON

25 - Dwayne Roloson, 2003

#### MOST GOALS ALLOWED BY GOALTENDER, SERIES

20 - Devan Dubnyk, 2016 Conference Quarterfinal vs. DAL

#### FEWEST GOALS ALLOWED BY GOALTENDER, SERIES

4 - Manny Fernandez, 2003 Conference Final vs. ANA

#### MOST GOALS ALLOWED, GAME

6 - Devan Dubnyk, 4/22/15 vs. STL in 6-1 loss (CQ-Game 4)

#### MOST GOALS ALLOWED, PERIOD

4 - Devan Dubnyk, 4/20/18 in 1st of 5-0 loss at WPG (CQ-Game 5)

#### **GOALS-AGAINST AVERAGE**

#### LOWEST GOALS-AGAINST AVERAGE. CAREER

1.96 - Manny Fernandez, 2003

#### LOWEST GOALS-AGAINST AVERAGE, SEASON

1.86 - Devan Dubnyk, 2017

#### LOWEST GOALS-AGAINST AVERAGE, SERIES 1.37 - Manny Fernandez, 2003 Conference Final vs. ANA **SAVE PERCENTAGE**

HIGHEST SAVE PERCENTAGE, CAREER .929 - Manny Fernandez, 2003

#### HIGHEST SAVE PERCENTAGE, SEASON

.929 - Manny Fernandez; 2003

#### HIGHEST SAVE PERCENTAGE, SERIES

.943 - Manny Fernandez, 2003 Conference Final vs. ANA

#### SHUTOUTS

#### MOST SHUTOUTS. CAREER

2 - Devan Dubnyk, 2014-18

MOST SHUTOUTS, SEASON 1 - 4x, last, Devan Dubnyk, 2017

#### MOST SHUTOUTS, SERIES

1 - 4x, last, Devan Dubnyk, 2017 Conference Quarterfinal vs. STL

A CONTRACTOR OF THE PROPERTY OF THE PARTY OF



# ALL-TIME PLAYOFF SCORING & GOALTENDING

## ALL-TIME PLAYOFF SCORING & GOALTENDING



PLAYER	GP	G	Α	PTS	+/-	PIM	PPG	SHG	GWG	SOG	SH%
Zach Parise	36	14	17	31	-14	22	6	1	1	110	12.7
Mikko Koivu	55	11	17	28	-18	32	3	1	2	116	9.5
Jason Pominville	36	9	14	23	-4	6	2	0	1	96	9.4
Marian Gaborik	29	12	10	22	2	18	5	1	1	95	12.6
Mikael Granlund	39	8	13	21	2	4	1	0	2	91	8.8
Nino Niederreiter	39	8	10	18	-7	24	0	0	3	76	10.5
Jared Spurgeon	44	6	11	17	-7	12	4	0	0	67	9.0
Ryan Suter	39	2	14	16	-18	22	2	0	0	72	2.8
Charlie Coyle	44	7	8	15	-17	18	1	0	2	85	8.2
Wes Walz	23	7	7	14	6	18	0	2	2	38	18.4
Andrew Brunette	18	7	6	13	-3	4	4	0	1	33	21.2
Erik Haula	24	6	7	13	1	2	0	0	1	53	11.3
Sergei Zholtok	18	2	11	13	-7	0	1	0	0	34	5.9
Pierre-Marc Bouchard	21	4	5	9	-1	4	1	0	1	38	10.5
Cliff Ronning	17	2	7	9	-3	4	1	0	0	37	5.4
Marco Scandella	39	6	3	9	-1	6	1	1	0	65	9.2
Jonas Brodin	44	1	7	8	-5	14	0	0	0	32	3.1
Kyle Brodziak	27	3	5	8	-5	8	0	0	0	36	8.3
Matt Dumba	26	3	5	8	-8	14	2	0	1	37	8.1
Pascal Dupuis	16	4	4	8	0	8	2	0	1	36	11.1
Filip Kuba	18	3	5	8	-8	24	3	0	0	21	14.3
Brian Rolston	11	3	5	8	2	12	0	1	0	54	5.6
Jason Zucker	31	4	4	8	-9	6	0	0	1	63	6.3
Pavol Demitra	11	2	5	7	-1	2	1	0	0	24	8.3
Dany Heatley	11	1	5	6	6	4	0	0	0	9	11.1
Richard Park	18	3	3	6	-2	4	0	0	1	26	11.5
Matt Cooke	13	0	5	5	2	12	0	0	0	12	0.0
Matt Cullen	10	1	4	5	-2	4	0	0	0	12	8.3
Darby Hendrickson	17	2	3	5	1	4	0	0	1	22	9.1
Jeremy Stevenson	14	0	5	5	0	12	0	0	0	17	0.0
Justin Fontaine	19	2	2	4	-1	4	0	0	11	21	9.5
Antti Laaksonen	16	1	3	4	-3	4	0	0	0	25	4.0
Willie Mitchell	18	1	3	4	5	14	0	0	0	18	5.6
Clayton Stoner	14	1	3	4	3	26	0	0	0	13	7.7
Thomas Vanek	10	0	4	4	-7	2	0	0	0	19	0.0
Brent Burns	11	0	3	3	1	20	0	0	0	29	0.0
Matt Moulson	10	1	2	3	0	4	0	0	0	21	4.8
Petteri Nummelin	7	1	2	3	0	0	11	0	0	15	6.7
Nate Prosser	25	0	3	3	-6	30	0	0	0	15	0.0
Eric Staal	10	11	2	3	-4	2	0	0	0	26	3.8
Keith Carney	11	1	1	2	3	4	0	0	1	3	33.3
Cal Clutterbuck	5	1	1	2	0	4	0	0	0	11	9.1
Jim Dowd	15	0	2	2	-1	0	0	0	0	24	0.0
Todd Fedoruk	6	11	11	2	-2	16	11	0	0	5	20.0
Kurtis Foster	3	0	2	2	0	0	0	0	0	5	0.0
Jordan Greenway	5	11	1	2	2	0	0	0	0	3	33.3
Jason Marshall	15	1	11	2	-1	16	0	0	1	12	8.3
Nick Schultz	24	0	2	2	2	10	0	0	0	9	0.0
Nick Seeler	5	0	2	2	1	7	0	0	0	5	0.0
Lubomir Sekeras	15	1	1	2	-2	6	1	0	1	13	7.7
Chris Stewart	13	0	2	2	-3	2	0	0	0	11	0.0
Derek Boogaard	10	0	1	1	-1	44	0	0	0	11	0.0
Joel Eriksson Ek	8	0	1	1	0	0	0	0	0	15	0.0
Marcus Foligno	5	1	0	1	-2	16	0	0	0	4	25.0

		CHI THE				44 57	7-71-6	(11/2-2			
PLAYER	GP	G	Α	PTS	+/-	PIM	PPG	SHG	GWG	SOG	SH%
Martin Hanzal	5	1	0	1	-2	0	0	0	0	10	10.0
Kim Johnsson	10	0	1	1	-2	20	0	0	0	16	0.0
David Jones	6	0	1	1	0	0	0	0	0	3	0.0
Cody McCormick	13	1	0	1	1	14	0	0	0	6	16.7
Torrey Mitchell	5	1	0	1	-4	0	0	0	0	8	12.5
Mark Parrish	6	1	0	1	2	0	0	0	0	14	7.1
Chris Porter	6	1	0	1	0	0	0	0	0	4	25.0
Jordan Schroeder	5	1	0	1	-1	0	0	0	0	7	14.3
Devin Setoguchi	5	1	0	1	-2	0	0	0	0	12	8.3
James Sheppard	6	0	1	1	-1	4	0	0	0	4	0.0
Aaron Voros	5	1	0	1	-1	16	0	0	0	10	10.0
Daniel Winnik	5	0	1	1	0	5	0	0	0	6	0.0
Andrei Zyuzin	18	0	1	1	-3	14	0	0	0	30	0.0
Keith Ballard	3	0	0	0	-2	0	0	0	0	2	0.0
Eric Belanger	6	0	0	0	-1	4	0	0	0	9	0.0
Sean Bergenheim	3	0	0	0	-2	0	0	0	0	1	0.0
Brad Bombardir	4	0	0	0	-1	0	0	0	0	1	0.0
Brad Brown	11	0	0	0	-1	16	0	0	0	0	0.0
Ryan Carter	3	0	0	0	-1	10	0	0	0	1	0.0
Zac Dalpe	3	0	0	0	-1	0	0	0	0	0	0.0
Tyler Ennis	1	0	0	0	-1	0	0	0	0	1	0.0
Justin Falk	4	0	0	0	-3	2	0	0	0	0	0.0
Christian Folin	2	0	0	0	-2	2	0	0	0	1	0.0
Matt Foy	1	0	0	0	0	0	0	0	0	0	0.0
Kurtis Gabriel	4	0	0	0	0	0	0	0	0	2	0.0
Tom Gilbert	5	0	0	0	-2	2	0	0	0	0	0.0
Adam Hall	3	0	0	0	0	7	0	0	0	2	0.0
Sean Hill	5	0	0	0	-2	4	0	0	0	1	0.0
Matt Johnson	12	0	0	0	0	25	0	0	0	2	0.0
Zenon Konopka	2	0	0	0	-2	0	0	0	0	2	0.0
Jordan Leopold	9	0	0	0	-3	0	0	0	0	7	0.0
Bill Muckalt	5	0	0	0	-3	0	0	0	0	4	0.0
Ryan Murphy	1	0	0	0	0	0	0	0	0	2	0.0
Benoit Pouliot	1	0	0	0	1	0	0	0	0	2	0.0
Branko Radivojevic	7	0	0	0	-1	2	0	0	0	11	0.0
Kyle Rau	1	0	0	0	-1	0	0	0	0	0	0.0
Erik Reitz	2	0	0	0	-1	0	0	0	0	0	0.0
Mike Rupp	4	0	0	0	-3	12	0	0	0	2	0.0
Chris Simon	2	0	0	0	-1	0	0	0	0	0	0.0
Martin Skoula	11	0	0	0	1	4	0	0	0	8	0.0
Wyatt Smith	4	0	0	0	0	0	0	0	0	2	0.0
Carson Soucy	4	0	0	0	-3	0	0	0	0	2	0.0
Jarret Stoll	4	0	0	0	-1	4	0	0	0	2	0.0
Stephane Veilleux	17	0	0	0	-1	35	0	0	0	24	0.0
Ryan White	3	0	0	0	0	4	0	0	0	2	0.0
Todd White	4	0	0	0	-1	0	0	0	0	6	0.0
GOALTENDER	4	U	GP	W	-1 L	SA	SV	SV%	GA	GAA	MIN
Devan Dubnyk Niklas Backstrom			26	8	18	708	297	0.904	68	2.72	1499
Niklas Backstrom			11	3	8	315	287	0.911	28	2.55	658
Dwayne Roloson			11	5	6	257	232	0.903	25	2.59	578
Ilya Bryzgalov			9	3	6	182	161	0.885	21	2.63	479
Manny Fernandez			9	3	4	253	235	0.929	18	1.96	552
Darcy Kuemper			9	3	1	169	154	0.911	15	2.13	421
Josh Harding			6	1	4	146	134	0.918	12	2.72	265
Alex Stalock	Casa-	234	1	0	0	16	15	0.938	1	1.25	48
The Partie of th	The same of the same of	The same	-	1000000	P2717434	STATE OF THE PERSON	-	LANKS	100000	or named to	



## **ALL-TIME PLAYOFF LEADERS**

### **PLAYOFF FIRSTS**



	GAMES	
1.	Mikko Koivu	55
2.	Jonas Brodin	44
	Jared Spurgeon	44
_	Charlie Coyle	44
5.	Ryan Suter	39
	Mikael Granlund	39
	Nino Niederreiter	39
	Marco Scandella GOALS	39
1.	Zach Parise	14
2.	Marian Gaborik	12
3.	Mikko Koivu	11
4.	Jason Pominville	9
5.	Mikael Granlund	8
	Nino Niederreiter	8
7.	Three Players Tied	7
	ASSISTS	
1.	Mikko Koivu	17
	Zach Parise	17
3.	Ryan Suter	14
_	Jason Pominville	14
5.	Mikael Granlund	13
6.	Jared Spurgeon	11
	Sergei Zholtok	11
1.	POINTS Zach Parise	31
2.	Mikko Koivu	28
3.	Jason Pominville	23
J. 4.	Marian Gaborik	23
5.	Mikael Granlund	21
6.	Nino Niederreiter	18
7.	Jared Spurgeon	17
8.	Ryan Suter	16
	PLUS/MINUS	
1.	Dany Heatley	6
_	Wes Walz	6
3.	Willie Mitchell	5
4.	Keith Carney	3
	Clayton Stoner	3
1.	PENALTY MINUTES  Derek Boogaard	44
2.	Stephane Veilleux	35
3.	Mikko Koivu	32
4.	Nate Prosser	30
5.	Clayton Stoner	26
6.	Matt Johnson	25
7.	Filip Kuba	24
٠.	Nino Niederreiter	24
	POWER-PLAY GOALS	
1.	Zach Parise	6
2.	Marian Gaborik	5
3.	Jared Spurgeon	4
	Andrew Brunette	4
5.	Mikko Koivu	3
	Filip Kuba	3
7.	Matt Dumba	2
	Ryan Suter	2
	Jason Pominville	2
	Pascal Dupuis	2

-	ALL PROPERTY OF THE PARTY OF TH	-
_	SHORT-HANDED GOALS	
1.	Wes Walz	2
2.	Mikko Koivu	1
	Zach Parise	1
	Marian Gaborik	1
	Brian Rolston Marco Scandella	1 1
		1
_	GAME-WINNING GOALS	
1. <b>2</b> .	Nino Niederreiter	3
۷.	Mikko Koivu Charlie Covle	<b>2</b> 2
	Mikael Granlund	2
	Wes Walz	2
6.	15 Players Tied	1
	OVERTIME GOALS	
1.	Mikko Koivu	1
٠.	Jason Zucker	i
	Pierre-Marc Bouchard	1
	Andrew Brunette	1
	Keith Carney	1
	Mikael Granlund	1
	Nino Niederreiter	1
	Richard Park	1
_	SHOTS ON GOAL	
1.	Mikko Koivu	116
2.	Zach Parise	110
3.	Jason Pominville	96
4. 5.	Marian Gaborik Mikael Granlund	95 91
6.	Charlie Coyle	85
	AMES PLAYED (GOALTEND)	
		<u>26</u>
1. 2.	Devan Dubnyk Niklas Backstrom	2 <b>6</b> 11
۷.	Dwayne Roloson	11
4.	Ilya Bryzgalov	9
	Manny Fernandez	9
	Darcy Kuemper	9
7.	Josh Harding	6
8.	Alex Stalock	1
<u>G</u>	<u>ames started (goaltend</u>	ERS)
1.	Devan Dubnyk	26
2.	Niklas Backstrom	11
	Dwayne Roloson	11
4. 5.	Ilya Bryzgalov	8 7
5. 6.	Manny Fernandez Josh Harding	5
0.	Darcy Kuemper	5
_	GOALS-AGAINST AVERAG	
<b>1.</b> 2.	Alex Stalock Manny Fernandez	1.25 1.96
3.	Darcy Kuemper	2.13
4.	Niklas Backstrom	2.15
5.	Dwayne Roloson	2.59
6.	Ilya Bryzgalov	2.63
7.	Devan Dubnyk	2.72
	Josh Harding	2.72

-	or our annual training	male									
	WINS										
1.	Devan Dubnyk	8									
2.	Dwayne Roloson	5									
3.	Niklas Backstrom	3									
	Ilya Bryzgalov	3									
	Manny Fernandez	3									
	Darcy Kuemper	3									
7.	Josh Harding	1									
<del>_</del>	LOSSES Devan Dubnyk	18									
2.	Niklas Backstrom	8									
3.	Ilya Bryzgalov	6									
٥.	Dwayne Roloson	6									
5.	Manny Fernandez	4									
	Josh Harding	4									
7.	Darcy Kuemper	1									
	SAVES										
1.	Devan Dubnyk	640									
2.	Niklas Backstrom	287									
3.	Manny Fernandez	235									
4.	Dwayne Roloson	232									
5.	Ilya Bryzgalov	161									
6.	Darcy Kuemper	154									
7.	Josh Harding	134									
8.	Alex Stalock	15									
_	SHOTS FACED										
1.	Devan Dubnyk	708									
2.	Niklas Backstrom Dwayne Roloson	315 257									
3. 4.	Manny Fernandez	257									
5.	Ilya Bryzgalov	182									
6.	Darcy Kuemper	169									
7.	Josh Harding	146									
8.	Alex Stalock	16									
_	SAVE PERCENTAGE										
1.	Alex Stalock	.938									
2.	Manny Fernandez	.929									
3.	Josh Harding	.918									
4.	Niklas Backstrom	.911									
6.	Darcy Kuemper	.911 <b>.904</b>									
7.	<b>Devan Dubnyk</b> Dwayne Roloson	.903									
8.	Ilya Bryzgalov	.885									
0.	MINUTES PLAYED	.000									
1.	Devan Dubnyk	1,499									
2.	Niklas Backstrom	658									
3.	Dwayne Roloson	578									
4.	Manny Fernandez	552									
5.	Ilya Bryzgalov	479									
6.	Darcy Kuemper	421									
7.	Josh Harding	265									
8.	Alex Stalock	48									
_	SHUTOUTS										
<b>1.</b> 2.	<b>Devan Dubnyk</b> Darcy Kuemper	<b>2</b> 1									
۷.	Ilya Bryzgalov	1									
	τιγα στητεβαίον	1									

		1 100
_	www.	Bitana
_	WINS	
1.	Devan Dubnyk	8
2.	Dwayne Roloson	5
3.	Niklas Backstrom	3
	Ilya Bryzgalov	
	Manny Fernandez Darcy Kuemper	3
7.	Josh Harding	1
٠.	LOSSES	-
1.	Devan Dubnyk	18
2.	Niklas Backstrom	8
3.	Ilya Bryzgalov	6
	Dwayne Roloson	6
5.	Manny Fernandez	4
	Josh Harding	4
7.	Darcy Kuemper	1
_	SAVES	
1.	Devan Dubnyk	640
2.	Niklas Backstrom	287
3.	Manny Fernandez	235
4. 5.	Dwayne Roloson	232 161
э. 6.	Ilya Bryzgalov Darcy Kuemper	154
o. 7.	Josh Harding	134
8.	Alex Stalock	15
٠.	SHOTS FACED	10
1.	Devan Dubnyk	708
2.	Niklas Backstrom	315
3.	Dwayne Roloson	257
4.	Manny Fernandez	253
5.	Ilya Bryzgalov	182
6.	Darcy Kuemper	169
7.	Josh Harding	146
8.	Alex Stalock	16
_	SAVE PERCENTAGE	
1.	Alex Stalock	.938
2. 3.	Manny Fernandez Josh Harding	.929 .918
ა. 4.	Niklas Backstrom	.911
٠.	Darcy Kuemper	.911
6.	Devan Dubnyk	.904
7.	Dwayne Roloson	.903
8.	Ilya Bryzgalov	.885
	MINUTES PLAYED	
1.	Devan Dubnyk	1,499
2.	Niklas Backstrom	658
3.	Dwayne Roloson	578
4.	Manny Fernandez	552
5.	Ilya Bryzgalov	479
6.	Darcy Kuemper	421
7. <b>8.</b>	Josh Harding Alex Stalock	265 <b>48</b>
0.		40
1	SHUTOUTS Dayon Dubnyk	2
<b>1.</b> 2.	<b>Devan Dubnyk</b> Darcy Kuemper	1
۷.	Ilva Rrizgalov	1

The state of the s	FIRST CAME
	FIRST GAME
8	Home: vs. COL, 4/14/03
5 3	Road: at COL, 4/10/03
3	FIRST WIN
3	Home: vs. COL (3-2 OT), 04/21/03
3	Road: at COL (4-2), 4/10/03
1	FIRST OT WIN
	Home: vs. COL (3-2 OT), 4/21/03 Road: at COL (3-2 OT), 4/22/03
18	FIRST OT LOSS
8	
6 6	Home: vs. VAN (3-2 OT), 5/2/03 Road: at VAN (4-3 OT), 4/25/03
4	FIRST LOSS
4	
1	Home: vs. COL (3-0), 4/14/03 Road: at COL (3-2), 4/12/03
	FIRST SHUTOUT FOR
640	
287	Home: vs. COL (1-0 OT), 4/21/14 Road: None
235	FIRST SHUTOUT AGAIN
232	Home: vs. COL (3-0, Roy), 4/14/03
161 154	Road: at ANA (4-0, Giguere), 5/14/
134	FIRST GOAL
15	Home: Marian Gaborik, 17:20 of 3rd
	vs. COL (3-1 loss), 4/16/03
708	Road: Filip Kuba, 5:33 of 2nd per.,
315	COL (4-2 win), 4/10/03
257	FIRST ASSISTS
253	Home: Cliff Ronning, Sergei Zholtok
182 169	of 3rd per., vs. COL (3-1 loss
146	Road: Andrew Brunette, Sergei Zho
16	of 2nd per., at COL (4-2 win)
	<u> </u>
.938	Home: Richard Park, 4:22 of OT, vs
.929	(3-2 OT win), 4/21/03 Road: Wes Walz, 9:53 of 2nd, at CO
.918	win), 4/10/03
.911	FIRST OT GOAL
.911 <b>.904</b>	Home: Richard Park, 4:22 of OT, vs
. <b>904</b> .903	(3-2 OT win), 4/21/03
.885	Road: Andrew Brunette, 3:25 of OT
	Colorado (3-2 OT win), 4/22
1,499	
658	

### Home: Marian Gaborik, 17:20 of 3rd per., vs.

COL (3-1 loss), 4/16/03 (4-2 win), 4/10/03

#### FIRST SHORT-HANDED GOAL

win). 4/26/15

#### FIRST EMPTY-NET GOAL

ome: vs. VAN (3-2 OT), 5/2/03 oad: at VAN (4-3 OT), 4/25/03 **FIRST LOSS** 

#### FIRST SHUTOUT FOR

#### FIRST SHUTOUT AGAINST

ome: vs. COL (3-0, Rov), 4/14/03 oad: at ANA (4-0, Giguere), 5/14/03

#### FIRST GOAL

ome: Marian Gaborik, 17:20 of 3rd per., vs. COL (3-1 loss), 4/16/03 ad: Filip Kuba, 5:33 of 2nd per., at COL (4-2 win), 4/10/03

#### **FIRST ASSISTS**

me: Cliff Ronning, Sergei Zholtok, 17:20 of 3rd per., vs. COL (3-1 loss), 4/16/03 ad: Andrew Brunette, Sergei Zholtok, 5:33 of 2nd per., at COL (4-2 win), 4/10/03

#### FIRST GAME-WINNING GOAL

me: Richard Park, 4:22 of OT, vs. COL (3-2 OT win), 4/21/03 ad: Wes Walz, 9:53 of 2nd, at COL (4-2 win), 4/10/03

#### FIRST OT GOAL

ome: Richard Park, 4:22 of OT, vs. COL (3-2 OT win), 4/21/03

win), 4/21/03

4/10/03

4/14/03

4/12/03

ad: Andrew Brunette, 3:25 of OT, at Colorado (3-2 OT win), 4/22/03

FIRST WIN

FIRST LOSS

Home: Dwayne Roloson, vs. COL (3-0 loss),

Road: Dwayne Roloson, at COL (3-2 loss),

#### FIRST POWER-PLAY GOAL

Road: Filip Kuba, 5:33 of 2nd per., at COL

Home: Zach Parise, 7:14 of 1st, vs. STL (4-1

Road: Wes Walz. 8:09 of 1st. at COL (3-2 loss), 4/12/03

Home: Jason Pominville, 18:34 of 3rd vs. COL (5-2 win), 4/28/14 Road: Mikael Granlund, 18:47 of 3rd, at STL

(4-2 win), 4/16/15

#### FIRST PENALTY SHOT

Home: None Road: None

#### FIRST PENALTY SHOT AGAINST

Home: Rvan Smyth, missed, 17:33 of 3rd vs. COL (3-2 OT loss), 4/9/08 Road: None

#### FIRST PENALTY

Home: Jason Marshall (cross check), 7:32 of 1st vs. COL (3-0 loss), 4/14/03 Road: Andrew Brunette (hooking), 2:54 of 2nd, at COL (4-2 win), 4/10/03

### FIRST MINOR PENALTY

Home: Jason Marshall (cross check), 7:32 of 1st. vs. COL (3-0 loss), 4/14/03 Road: Andrew Brunette (hooking), 2:54 of 2nd. at COL (4-2 win), 4/10/03

#### FIRST MAJOR PENALTY

Home: Matt Johnson (fighting), 0:07 of 1st, vs. VAN(3-2 loss), 4/29/03 Road: Brent Burns (fighting), 11:38 of 1st. vs. ANA (3-2 loss), 4/13/07

#### FIRST MISCONDUCT PENALTY

Home: Clayton Stoner & Nate Prosser, 20:00 of 3rd, vs. COL (5-2 win), 4/28/14 Road: Willie Mitchell, Brad Brown & Matt

Johnson, 20:00 of 3rd per., at Vancouver (3-2 win), 4/27/03

#### FIRST PP ATTEMPT

Home: 10:02 of 1st. vs. COL. 4/14/03 Road: 4:38 of 2nd. at COL. 4/10/03

### FIRST PENALTY KILL

Home: 13:42 of 1st, vs. COL, 4/14/03 Road: 2:54 of 2nd, at COL, 4/10/03

#### FIRST TWO-GOAL GAME

Home: Richard Park, vs. COL, 4/21/03 Road: Wes Walz, at VAN, 4/25/03

#### FIRST HAT TRICK

Home: None

#### Road: None

FIRST TWO-ASSIST GAME Home: Marian Gaborik (2a), vs. COL (3-2 OT win), 4/21/03

Road: Darby Hendrickson (2a), at COL (3-2 loss) 4/12/03

#### FIRST THREE-ASSIST GAME

Home: Cliff Ronning (3a), vs. VAN (5-1 win), 5/7/03

Road: None

#### FIRST TWO-POINT GAME

Home: Marian Gaborik (1g-2a); Richard Park (2g-0a), vs. COL, 4/21/03 Road: Andrew Brunette (1g-1a), at COL

#### FIRST THREE-POINT GAME

Home: Marian Gaborik (1g-2a), vs. COL 4/21/03

Road: Andrew Brunette (1g-2a), at COL. 4/22/03

(4-2 win), 4/10/03

#### FIRST FOUR-POINT GAME

Home: Zach Parise (2g-2a), vs. COL. 4/28/14

Road: None

### GOALTENDING

#### FIRST SHUTOUT

Home: Manny Fernandez, vs. COL (3-2 OT Home: Darcy Kuemper, vs. COL (1-0 OT win), 4/21/14

Road: Dwayne Roloson, at COL (4-2 win), Road: Devan Dubnyk, at STL (2-0 win), 4/19/17

#### FIRST PENALTY SHOT FACED

Home: Niklas Backstrom, vs. Ryan Smyth (COL) miss (3-2 OT loss) 4/9/08

Road: None

#### FIRST POINT

A A STATE OF THE PARTY OF THE P

Road: Niklas Backstrom, at ANA, 4/19/07

### **FIRST PENALTY**

Home: Dwayne Roloson (tripping), 8:35 of 1st, vs. ANA (2-0 loss), 5/12/03

Road: Dwayne Roloson (roughing), 20:00 of 2nd. at VAN (7-2 win). 5/5/03



FULFILLMENT, PROMOTIONS & PRINTING



pointbsolutions.com





### **NHL DIRECTORY**

## **ALL-TIME RECORD vs. OPPONENTS**





**GARY BETTMAN** 



#### NHL MONTREAL



WILLIAM DALY

GARY BETTMAN	TM	WILLIAM DALY
NHL NEW YORK	NHL MONTREAL	NHL TORONTO
1185 Avenue of the Americas, 15th Floor	1800 McGill College Avenue, Suite 2600	50 Bay Street, 11th Floor Toronto, Ontario M5J 2X8
New York, NY 10036	Montreal, Quebec H3A 3J6	Phone: 416.359.7900
Phone: 212.789.2000 Fax: 212.789.2020	Phone: 514.841.9220	Fax: 416.981.2779
2019-2	020 NATIONAL HOCKEY LEAGUE DIRE	CTORY
EXECUTIVE		
		,
	erations	
		•
COMMUNICATIONS  Evacutive Vice President		Caru Maaghar
		, ,
		•
, ·		
•		
STATISTICS & INFORMATION		
NHL Stats and Information		(@PR_NHL)
Vice President		Benny Ercolani
Vice President		Russ Levine
Senior Manager		Trevor Bjergso
Manager		Brendon Crossman
Manager		Scott Rodgers
		Mitch Donais
<b>EVENT COMMUNICATIONS &amp; PLAYER DEVELO</b>		
		,
•		-
Coordinator		
		Emily Campbell

			0	VERAI	.L						HOME							AWAY			
OPP	GP	W	L	OT	GF	GA	PTS	GP	W	L	OT	GF	GA	PTS	GP	W	L	OT	GF	GA	PTS
ANA	65	29	30	6	150	154	64	32	15	12	5	74	69	35	33	14	18	1	76	85	29
ARI	65	33	24	8	165	156	74	32	16	11	5	86	74	37	33	17	13	3	79	82	37
BOS	24	14	7	3	59	50	31	12	6	3	3	25	24	15	12	8	4	0	34	26	16
BUF	24	13	8	3	73	55	29	12	4	6	2	32	31	10	12	9	2	1	41	24	19
CAR	26	12	8	6	73	73	30	15	9	3	3	52	45	21	11	3	5	3	21	28	9
CGY	92	39	39	14	207	205	92	46	23	15	8	110	95	54	46	16	24	6	97	110	38
СНІ	75	42	28	5	201	195	89	38	23	12	3	105	97	49	37	19	16	2	96	98	40
CBJ	58	27	22	9	137	140	63	30	18	7	5	81	67	41	28	9	15	4	56	73	22
COL	102	51	40	11	260	272	113	51	28	18	5	135	131	61	51	23	22	6	125	141	52
DAL	75	30	32	13	188	219	73	36	20	11	5	102	79	45	39	10	21	8	86	140	28
DET	59	19	28	12	143	186	50	29	10	10	9	72	75	29	30	9	18	3	71	111	21
EDM	91	52	29	10	240	205	114	45	27	15	3	123	99	57	46	25	14	7	117	106	57
FLA	25	17	5	3	79	46	37	12	10	0	2	42	14	22	13	7	5	1	37	32	15
LA	65	31	19	15	153	159	77	33	17	8	8	77	76	42	32	14	11	7	76	83	35
MTL	23	14	6	3	72	59	31	11	8	2	1	40	28	17	12	6	4	2	32	31	14
NJ	24	7	9	8	67	75	22	12	4	4	4	38	35	16	12	3	5	4	29	40	10
NSH	75	33	31	11	199	202	77	38	20	13	5	121	104	45	37	13	18	6	78	98	32
NYI	26	14	10	2	82	74	30	13	8	3	2	45	40	18	13	6	7	0	37	34	12
NYR	26	12	13	1	77	74	25	14	7	6	1	43	39	15	12	5	7	0	34	35	10
OTT	23	10	9	4	62	69	24	12	5	5	2	33	36	12	11	5	4	2	29	33	12
PHI	25	8	15	2	48	74	18	11	4	5	2	24	30	10	14	4	10	0	24	44	8
PIT	25	13	11	1	72	63	27	12	6	5	1	33	29	13	13	7	6	0	39	34	14
SJ	65	28	30	7	150	177	63	32	16	12	4	75	80	36	33	12	18	3	75	97	27
STL	74	35	25	14	187	176	84	38	22	10	6	108	80	50	36	13	15	8	79	96	34
TB	26	16	7	3	71	55	35	13	11	2	0	44	27	22	13	5	5	3	27	28	13
TOR	22	12	10	0	50	53	24	10	7	3	0	24	17	14	12	5	7	0	26	36	10
VAN	91	40	36	15	242	242	95	46	23	17	6	133	113	52	45	17	19	9	109	129	43
VGK	6	5	0	1	21	11	11	3	2	0	1	10	5	5	3	3	0	0	11	6	6
WAS	24	10	12	2	51	63	22	12	7	4	1	32	32	15	12	3	8	1	19	31	7
WPG	41	23	13	5	118	107	51	21	13	5	3	59	42	29	20	10	8	2	59	65	22



### **ANAHEIM DUCKS**

### **ARIZONA COYOTES**



#### TEAM INFORMATION

Home Ice (Cap., Built)	Honda Center (17,174, 1993)
Mailing Address	2695 E. Katella Ave.
	Anaheim, CA 92806
Telephone	
Website	anaheimducks.com
Twitter	@AnaheimDucks
Founded	1993-94
Stanley Cup Titles	2007
Colors	Black, Gold, Orange and Silver

#### **DIRFCTORY**

Owners	Henry & Susan Samuel
Chief Executive Officer	Michael Schulmar
Executive Vice President/General Manager	Bob Murra
Head Coach	Dallas Eakins
Assistant Coach	Marty Wilford
Assistant Coach	Mark Morrison
Assistant Coach	Rich Prestor
Goaltending Consultant	Sudarshan Mahara

#### WILD vs. ANAHEIM DUCKS

2018-19 Wild Record: 1-2-0 (0-2-0 at Xcel Energy Center, 1-0-0 at Anaheim) All-Time Wild Record: 29-30-6 (15-12-5 at Xcel Energy Center, 14-18-1 at Anaheim)

		Sco	ring	g By	Pe	riod	Sh	ots l	By F	Period	Po	wer	Pena	Ities/	Game-Wir	ning		Goalt	ender	
Date	Opp.	1	2	3	OT	F	1	2	3	OT T	Pl	ays	Min	utes	Goal			(Saves-S	Shots)	Attn.
	MIN	1	2	2	_	5	19	14	10	- 43	(	)-4	3.	-9	Zucker (2)			Stalock (2	20-21)	
11/9	ANA	0	1	0	-	1	5	9	7	- 21	1	-2	4-	13				Gibson (3	38-43)	16,464
	ANA	3	0	0	-	3	13	2	8	- 23	(	)-4	4-	-8	Henrique (	(1)		Gibson (3	37-37)	
1/17	MIN	0	0	0	_	0	10	12	15	- 37	(	)-4	4-	-8			STALOCK (5-8)	; Dubnyk (1	15-15)	*18,907
	ANA	0	1	3	-	4	6	11	7	- 24	1	-3	3-	-6				Miller (3	31-31)	
2/19	MIN	0	0	0	-	0	8	12	11	- 31	(	)-3	4-	-8				Dubnyk (2	20-23)	*18,533
		Sco	ring	g By	Pe	riod	Sh	ots I	By F	Period	Po	wer	Pena	lties/					Goa	altenders
TOTAL	.S	1	2	3	OT	F	1	2	3	OT T	Play	ıs (%)	Min	utes				(Recor	rd, Savı	es-Shots)
	ANA	3	2	3	_	8	24	22	22	- 68	2-9	(22.2)	11-	-27		G	ibson (1-1-0, 7	5-80); Mille	er (1-0-	0, 31-31)
	MIN	1	2	2	_	5	37	38	36	- 111	0-11	(0.00)	11-	-25		Dub	nyk (0-1-0, 35-	38); Staloc	k (1-1-	0, 25-29)

#### SERIES NOTES

2018-19: Minnesota went 1-2-0 in three season meetings against Anaheim...The Wild took the first game with a 5-1 victory at Honda Center (11/9) and fell in the last two games at Xcel Energy Center, 3-0 (1/17) and 4-0 (2/19)...RW Mikael Granlund (2-1=3) and LW Jason Zucker (1-2=3) led the team with three points each...D Jonas Brodin (1-1=2) and D Jared Spurgeon (0-2=2) tallied two points apiece...LW Jordan Greenway netted a goal...G Alex Stalock went 1-1-0 with a 3.53 GAA and a .862 SV% in two starts...G Devan Dubnyk went 0-1-0 with a 1.63 GAA and a .921 SV% in two games (one start)...D Brandon Montour led the Ducks with three assists...C Adam Henrique (1-1=2), D Hampus Lindholm (1-1=2) and C Devin Shore (0-2=2) collected two points each...G John Gibson went 1-1-0 with a 2.50 GAA, a .938 SV% and one shutout in two starts...G Ryan Miller recorded the win, stopping all 31 shots faced in the final season meeting.

WILD LEADERS: C Mikko Koivu leads the Wild with 28 points (10-18=28) in 44 contests vs. the Ducks...D Ryan Suter has 20 points (3-17=20) in 46 matches...C Eric Staal owns 16 points (7-9=16) in 26 games...LW Zach Parise has 15 points (7-8=15) in 26 contests.

WILD GOALIES: Dubnyk is 7-9-2 with a 2.04 GAA, a .924 SV% and one shutout in 20 games (18 starts) against Anaheim...Stalock is 1-1-0 with a 3.08 GAA and a .860 SV% in four games (two starts).

**DUCKS LEADERS:** C **Ryan Kesler** leads the Ducks with 38 points (26-12=38) in 62 games against the Wild...C **Ryan Getzlaf** has 35 points (8-27=35) in 45 matches...Henrique owns 16 points (7-9=16) in 15 contests.

**DUCKS GOALIES:** Gibson is 5-2-1 with a 1.80 GAA, a .948 SV% and two shutouts in nine career starts vs. Minnesota...Miller is 8-7-0 with a 3.16 GAA, a .897 SV% and two shutouts in 15 career starts...G **Anthony Stolarz** earned the win in his sole career start (with PHI), stopping 35-of-39 shots (2/12/19).

CONNECTIONS: Wild Assistant General Manager Tom Kurvers tallied seven points (4-3=7) in 22 games for Anaheim during the 1994-95 season...Wild Head Coach Bruce Boudreau served as the Ducks Head Coach in parts of five seasons (2011-16), compiling a record of 208-104-40 (.647), including four straight Pacific Division titles (2012-16)...Wild Assistant Coach Bob Woods served as an assistant coach on Boudreau's staff with Anaheim for two seasons (2012-14)...RW J.T. Brown recorded three points (1-2=3) and 12 PIM in 23 games with the Ducks (2017-18).

FAST FACTS: Minnesota is 7-7-0 in its last 14 contests at Honda Center, seven of those games have been decided by one goal...The Wild has earned points in nine of its last 17 games played at Xcel Energy Center (7-8-2)...Minnesota was swept by Anaheim in the 2003 Western Conference Final and lost 4-1 in the 2007 Western Conference Quarterfinal.

		2019-2020	) MATCI	HUPS		
11/5 12/10	Honda Center Xcel Energy Center	9:00 P.M. 7:00 P.M.	Sun.	3/8	Honda Center	8:00 P.M.
			11/5 Honda Center 9:00 P.M.	11/5 Honda Center 9:00 P.M. Sun.		11/5 Honda Center 9:00 P.M. Sun. 3/8 Honda Center

#### **TEAM INFORMATION**

Home Ice (Cap., Built)	Gila River Arena (17,125, 2003)
Mailing Address	9400 W. Maryland Avenue
	Glendale, AZ 85305
Telephone	
Website	arizonacoyotes.com
Twitter	@ArizonaCoyotes
Founded	1979-80 (Relocated from Winnipeg in 1996)
Stanley Cup Titles	None
Colors	Black, Brick Red and Desert Sand

#### DIRECTORY

Owner, Chairman and Governor	Alex Meruelo
President & CEO	Ahron Cohen
President of Hockey Ops/General Manager	John Chayka
Head Coach	Rick Tocchet
Assistant Coach	John MacLean
Assistant Coach	Phil Housley
Goaltending Coach	Corey Schwab

#### WILD vs. ARIZONA COYOTES

2018-19 Wild Record: 1-2-0 (1-1-0 at Xcel Energy Center, 0-1-0 at Arizona)

All-Time Wild Record: 33-24-8 (16-11-5 at Xcel Energy Center, 17-13-3 at Arizona)

		Sco	ring	χBy	/ Pei	riod	Sh	ots I	3y P	eriod	Po	wer	Penal	ties/	Game-	Winning		Goaltender	
Date	Opp.	1	2	3	OT	F	1	2	3	OT T	PI	ays	Minu	ıtes	Goal			(Saves-Shots)	Attn.
	ARI	1	0	0	_	1	12	12	8	- 32	1	-3	3-	6			K	uemper (26-28)	
10/16	MIN	0	1	1	_	2	8	10	10	- 28	0	-2	4-	8	Staal (	1)		Dubnyk (31-32)	*18,795
	ARI	1	0	3	-	4	6	1	7	- 14	0	-1	2-	4	Archiba	ald (1)	Raanta (17	-20); HILL (5-5)	
11/27	MIN	1	2	0	_	3	12	8	5	- 25	1	-2	1-	2				Dubnyk (10-14)	*18,706
	MIN	0	0	0	-	0	11	12	16	- 39	0	-3	3-	6				Dubnyk (19-21)	
3/31	ARI	1	1	2	_	4	8	7	8	- 23	0	-3	3-	6	Galche	nyuk (4)	K	uemper (39-39)	*17,431
		Sco	ring	g By	Pe	riod	Sh	ots I	Ву Р	eriod	Po	wer	Penal	ties/				Goa	altenders
TOTALS	S	1	2	3	OT	F	1	2	3	OT T	Play	s (%)	Minu	ıtes				(Record, Sav	es-Shots)
	ARI	3	1	5	-	9	26	20	23	- 69	1-7	(14.3)	8-1	16			Hill (0-1-0, 5-5)	; Kuemper (1-1-0	0, 65-67);
																		Raant	a (17-20)
	MIN	1	3	1	_	5	31	30	31	- 92	1-7	(14.3)	8-1	16				Dubny	k (60-67)

#### **SERIES NOTES**

2018-19: The Wild went 1-2-0 in three season meetings against the Coyotes earning a 2-1 victory in its first game (10/16) at Xcel Energy Center, falling 4-3 in the second game in Saint Paul (11/27) and dropping the third game, 4-0, at Gila River Arena (3/31)... D Jared Spurgeon led Minnesota with four assists... D Ryan Suter (1-2-2) and LW Jason Zucker (1-1=2) notched two points each... G Devan Dubnyk went 1-2-0 with a 2.39 GAA and a 8.95 SV% in three starts...RW Josh Archibald led Arizona with six points (4-2=6) in three games...LW Lawson Crouse tallied three points (1-2=3)...RW Vinnie Hinostroza (1-1=2) and D Jordan Desterle (0-2=2) had two points apiece...G Darcy Kuemper went 1-1-0 with a 1.01 GAA, 970 SV% and one shutout in two starts...G Antti Raanta started the second game, allowing three goals on 20 shots through two periods...G Adin Hill earned the win in the second meeting, stopping all five shots faced in relief.

WILD LEADERS: C Mikko Koivu leads Minnesota with 33 points (8-25=33) in 41 games against Arizona...C Eric Staal owns 20 points (14-6=20) in 23 contests...LW Zach Parise has 19 points (11-8=19) in 23 matches...D Rvan Suter owns 17 points (4-13=17) in 46 games.

WILD GOALIES: Dubnyk is 7-8-4 with a 2.76 GAA and .907 SV% in 20 games (19 starts) vs. the Coyotes...G Alex Stalock is 1-1-0 with a 2.75 GAA and a .879 SV% in two games (one start).

COYOTES LEADERS: D Alex Goligoski leads Arizona with 18 points (5-13=18) in 36 games against Minnesota... C Brad Richardson owns 17 points (7-10=17) in 38 matches... RW Phil Kessel has 16 points (5-11=16) in 18 games... C Carl Soderberg owns 14 points (7-7=14) in 22 contests.

COYOTES GOALIES: Raanta is 4-3-0 with a 2.82 GAA and a .896 SV% in nine career games (eight starts) vs. the Wild...Kuemper is 1-1-0 with a 1.01 GAA, a .970 SV% and one shutout in two games.

**CONNECTIONS:** Dubnyk went 9-5-2 with a 2.72 GAA, .916 SV% and one shutout in 19 games (16 starts) with Arizona during the 2014-15 season before being acquired by the Wild on Jan. 14, 2015... Coyotes Assistant Coach **Phil Housley** is a native of South Saint Paul... Kuemper was selected by the Wild in the sixth round (161st overall) of the 2009 HNL Entry Draft and backstopped 102 games (89 starts), posting a 41-34-14 record with a 2.60 GAA, a .910 SV% and seven shutouts in five seasons (2012-17)... Goligoski (Grand Rapids) and Stepan (Hastings) are Minnesota natives... Kessel played one season for the University of Minnesota (2005-06).

FAST FACTS: The Wild is 13-4-3 in its last 20 meetings against Arizona, including a 12-game point streak (9-0-3, 1/9/14-2/8/18) — the longest point streak in franchise history vs. an NHL opponent...Minnesota is 5-1-2 in the last eight games played at Xcel Energy Center...The Wild is 10-4-1 in the last 15 games at Arizona, including 7-2-1 in the last 10 contests.

			2019-2020				
Sat.	11/9	Gila River Arena	7:00 P.M.	Thur.	12/19	Gila River Arena	8:30 P.M.
Thur.	11/14	Xcel Energy Center	7:00 P.M.				



### **BOSTON BRUINS**

### **BUFFALO SABRES**



#### TEAM INFORMATION

Home Ice (Cap., Built)	TD Garden (17,565, 1995)
Mailing Address	100 Legends Way
	Boston, MA 02114
Telephone	Boston, MA 02114 617.624.1900
	bostonbruins.com
Twitter	@NHLBruins
Founded	1924-25
Stanley Cup Titles6;	1 <mark>9</mark> 29, 1939, 1941, 19 <mark>70</mark> , 1972, 2011
Colors	Gold, Black and White

#### *DIRFCTORY*

Jeremy M. Jacobs
Charlie Jacobs
Cam Neely
Don Sweeney
Bruce Cassidy
Joe Sacco
Jay Pandolfo
Kevin Dean
Bob Essensa

#### **WILD vs. BOSTON BRUINS**

2018-19 Wild Record: 0-2-0 (0-1-0 at Xcel Energy Center, 0-1-0 at Boston) All-Time Wild Record: 14-7-3 (6-3-3 at Xcel Energy Center, 8-4-0 at Boston)

Date	Орр.	Sco 1	ring 2	3 By	Pe OT	riod F	Sh 1	ots 2	•	Period OT T		Power Plays	Penalties/ Minutes	Game- Goal	Winning		Goaltender (Saves-Shots)	Attn.
	MIN	0	0	0	_	0	6	12	6	- 24		0-3	2-4				Stalock (23-27)	
1/8	BOS	3	1	0	_	4	15	5	7	- 27		2-2	3-6	Heinen	(2)		Rask (24-24)	*17,565
	BOS	0	1	2	_	3	8	18	9	- 35		0-2	2-4				Halak (26-26)	
4/4	MIN	0	0	0	_	0	9	9	8	- 26		0-1	3-6	Nordst	rom (3)		Stalock (32-34)	*19,074
		Sco	ring	g By	Pe	riod	Sh	ots	By F	eriod		Power	Penalties/			TM	Go:	altenders
TOTAL	S	1	2	3	OT	F	1	2	3	OT T	PI	ays (%)	Minutes				(Record, Sav	es-Shots)
-	BOS	3	2	2	_	7	23	23	16	- 62	2.	-4 (50.0)	5-10			Halak (1-0-0	), 26-26); Rask (1-0	-0, 24-24)
	MIN	0	0	0	_	0	15	21	14	-50	0-	-4 (0.00)	5-10				Stalock (0-2	-0, 55-61)

#### **SERIES NOTES**

2018-19: Minnesota fell in its two season meetings against Boston, 4-0, at TD Garden (1/8) and 3-0 at Xcel Energy Center (4/4)...G Alex Stalock went 0-2-0 with a 3.01 GAA and a .902 SV% in two starts...C Patrice Bergeron (1-2=3) and LW Brad Marchand (1-2=3) led the Bruins with three points each... UN Jake DeBrusk (1-1=2), D Torey Krug (0-2=2) and D John Moore (0-2=2) tallied two assists apiece...G Tuukka Rask made all 24 saves in the first meeting...G Jaroslav Halak stopped all 26 shots faced in the second meeting.

WILD LEADERS: C Eric Staal leads the Wild with 36 points (16-20=36) in 49 contests against Boston...LW Zach Parise has 20 points (8-12=20) in 34 games...D Ryan Suter owns 11 points (2-9=11) in 18 matches.

WILD GOALIES: G Devan Dubnyk is 2-6-0 with a 3.69 GAA, .893 SV% and two shutouts in eight career starts vs. the Bruins...Stalock is 0-2-1 with a 2.42 GAA and a .918 SV% in four games (three starts).

**BRUINS LEADERS:** RW **David Backes** leads the Bruins with 23 points (12-11=23) in 41 matches against Minnesota... Bergeron has 14 points (4-10=14) in 17 contests... Marchand owns nine points (4-5=9) in 12 games... **D Zdeno Chara** owns nine points (1-8=9) in 20 matches.

BRUINS GOALIES: Rask is 5-3-1 with a 1.75 GAA, a .940 SV% and one shutout in nine career starts vs. the Wild...Halak is 4-3-4 with a 2.21 GAA, a .923 SV% and two shutouts in 13 starts.

CONNECTIONS: Minnesota Wild General Manager Bill Guerin skated in 142 games with Boston, collecting 129 points (69-60=129) and 213 PIM in two seasons (2000-02)...LW Ryan Donato was selected by Boston in the second round (56th overall) of the 2014 NHL Entry Draft and collected 18 points (11-7=18) in 46 games with the Bruins in parts of two seasons (2017-19)...LW Jordan Greenway skated in 112 games with Boston University, totaling 92 points (28-64=92) in three seasons (2015-18)...Backes is a native of Minneapolis and played three seasons thinnesota State Mankato (2003-06)...C Charlie Coyle registered 242 points (91-151=242) in 479 games with the Wild in seven seasons (2012-19)...D Steven Kampfer appeared in 13 games with the Wild (2011-12)...C Karson Kuhlman hails from Esko and played four seasons at the University of Minnesota-Duluth (2014-18).

FAST FACTS: The Bruins are 6-for-70 (8.6%) on the power play and the Wild is 18-for-85 (21.2%) with the man advantage in the lifetime series...Minnesota is 4-5-2 in its last 11 meetings against Boston after posting a 10-2-1 record in the first 13 all-time meetings against the Bruins...The Wild won six straight games at TD Garden (11/18/00-1/6/11), tied for its second-longest road winning streak vs. an NHL opponent in franchise history.

		2019-2020	MATC	HUPS		
11/23	TD Garden	6:00 P.M.	Sat.	2/1	Xcel Energy Center	7:00 P.M.
	11/23	11/23 TD Garden			2019-2020 MATCHUPS 11/23 TD Garden 6:00 P.M. Sat. 2/1	

#### TEAM INFORMATION

Home Ice (Cap., Built)	KeyBank Center (19,070, 1996)
	One Seymour H. Knox III Plaza,
	Buffalo, NY 14203
Telephone	Buffalo, NY 14203 716.855.4100
Website	sabres.com
Twitter	@BuffaloSabres
Founded	1970-71
Stanley Cup Titles	None
Colors	Navy, Blue, Gold and Silver

#### DIRECTORY

Owner	Terry Pegula
Owner/President	Kim Pegula
General Manager	Jason Botterill
Head Coach	Ralph Krueger
Assistant Coach	Don Granato
Assistant Coach	Steve Smith
Assistant/Goaltending Coach	Mike Bales
Assistant/Goaltending Coach	Mike Bales

#### **WILD vs. BUFFALO SABRES**

2018-19 Wild Record: 0-1-1 (0-1-0 at Xcel Energy Center, 0-0-1 at Buffalo) All-Time Wild Record: 13-8-3 (4-6-2 at Xcel Energy Center, 9-2-1 at Buffalo)

Date	Орр.	Sco 1	ring 2	g By 3	Pe OT	riod F	Sh 1		•	Peri OT			ower lays	//	nalties/ nutes	Game-Winnin Goal	ng	Goaltender (Saves-Shots)	Attn.
	BUF	1	0	2	-	3	9	11	9	-	29	در سمي	0-1		3-6	Pominville (2	)	Ullmark (37-39)	
11/17	MIN	2	0	0	_	2	18	12	9	7	39		1-3		1-2			Dubnyk (26-29)	*18,947
	MIN	0	3	1	0	4	10	19	13	3	45		0-3		2-4		The	Dubnyk (35-39)	
2/5	BUF	1	2	1	0	5	11	11	12	5	39		2-2		3-6		TM	Ullmark (41-45)	16,847
		Sco	ring	g By	Pe	riod	Sh	ots	By I	Peri	od	P	ower	Per	alties/			Go	altenders
TOTAL	S	1	2	3	OT	F	1	2	3	OT	T	Pla	ys (%)	Mi	nutes			(Record, Sav	es-Shots)
	BUF	2	2	3	0	8	20	22	21	5	68	2-3	(66.7)	(	5-12			Ullmark (2-0-	0, 78-84)
	MIN	2	3	1	0	6	28	31	22	3	84	1-6	(16.7)		3-6			Dubnyk (0-1-	1, 61-68)

#### **SERIES NOTES**

2018-19: Minnesota went 0-1-1 in two season meetings against Buffalo...The Wild fell in the first game, 3-2, at Xcel Energy Center (11/17) and earned a point in the second game with a 5-4 shootout loss at KeyBank Center (2/5)...C Luke Kunin (0-2=2), LW Zach Parise (2-0=2), D Jared Spurgeon (2-0=2) and D Ryan Suter (0-2=2) each led the team with two points...G Devan Dubnyk went 0-1-1 with a 3.42 GAA and a .897 SV% in two starts...C Jack Eichel led the Sabres with four assists...D Rasmus Dahlin (2-1=3) and D Jake McCabe (1-2=3) each tallied three points...G Linus Ullmark went 2-0-0 with a 2.88 GAA and a .929 SV% in two meetings.

WILD LEADERS: C Eric Staal leads Minnesota with 45 points (15-30=45) in 49 games against Buffalo...Parise owns 23 points (11-12=23) in 34 contests...C Mikko Koivu has 16 points (4-12=16) in 17 games...Suter owns 15 points (2-13=15) in 17 matches...RW Mats Zuccarello has 15 points (5-10=15) in 21 contests.

WILD GOALIES: Dubnyk is 5-3-1 with a 2.21 GAA, a .925 SV% and two shutouts in nine starts vs. the Sabres...G Alex Stalock recorded the loss in his sole career action, stooping 13-of-15 shots (10/25/14).

SABRES LEADERS: LW Marcus Johansson leads Buffalo with 11 points (3-8=11) in 12 career games against Minnesota...RW Kyle Okposo has 10 points (3-7=10) in 18 contests...C Jeff Skinner owns eight points (3-5=8) in 13 matches...LW Vladimir Sobotka has eight points (3-5=8) in 20 games.

SABRES GOALIES: G Carter Hutton is 2-3-1 with a 4.01 GAA, a .879 SV% and one shutout in six career games vs. the Wild (five starts)...Ullmark is 3-0-0 with a 2.59 GAA and a .930 SV% in three starts.

CONNECTIONS: Wild Assistant General Manager Tom Kurvers totaled 23 points (6-17=23) in 55 games with the Sabres (1986-87)...Wild Assistant Coach Bob Woods served as an Assistant Coach for Buffalo (2016-17)...LW Marcus Foligno is a Buffalo native who spent six seasons with the Sabres, tallying 116 points (49-67=116) and 334 PIM in 347 games (2011-17)...He was drafted by Buffalo in the fourth round (104th overall) of the 2009 NHL Entry Draft...C Johan Larsson was drafted by Minnesota in the second round (56th overall) of the 2010 NHL Entry Draft, skating in one game with the Wild (2/17/13 vs. DET) before being acquired by the Sabres (4/3/13)...C Casey Mittelstadt is an Eden Prairie native and recorded 30 points (11-19=30) in 34 games at the University of Minnesota (2017-18)...Okposo is from St. Paul and played one season at the University of Minnesota (2006-07)...D Marco Scandella was selected by Minnesota in the second round (55th overall) of the 2008 NHL Entry Draft and collected 89 points (27-62=89) in 373 contests during seven seasons with the Wild (2010-17).

FAST FACTS: Dubnyk became the first goalie in franchise history to earn a shutout victory in his Wild debut (1/15/15)...Minnesota's 7-0 win at Buffalo (1/15/15) is the largest margin of victory in franchise history...The Wild is 10-4-3 in its last 17 games against the Sabres, outscoring Buffalo 60-39 in those games, including a Wild shootout goal.

			2019-2020	MATC	HUPS		
Tue.	11/19	KeyBank Center	6:00 P.M.	Sat.	3/28	Xcel Energy Center	7:00 P.M.



### **CALGARY FLAMES**

### **CAROLINA HURRICANES**



#### TEAM INFORMATION

Home Ice (Cap., Built)	Scotiabank Saddledome (19,289, 1983)
Mailing Address	555 Saddledome Rise SE
	Calgary, Alberta T2P 3B9
Telephone	
Website	calgaryflames.com
Twitter	@NHLFlames
Founded	1972-73 (Relocated from Atlanta in 1980)
Stanley Cup Titles	
Colors	Red, White, Black and Gold

#### DIRECTORY

DIII 2010111	
Chairman	
Vice-Chairman	Ken King
President	John Bean
General Manager	Brad Treliving
Head Coach	Bill Peters
Associate Coach	Geoff Ward
Assistant Coach	Ryan Huska
Assistant Coach	Martin Gelinas
Goaltending Coach	Jordan Sigalet
_	

#### **WILD vs. CALGARY FLAMES**

2018-19 Wild Record: 1-2-0 (0-1-0 at Xcel Energy Center, 1-1-0 at Calgary)
All-Time Wild Record: 39-39-14 (23-15-8 at Xcel Energy Center, 16-24-6 at Calgary)

Date	Opp.	Sco 1	ring 2		Per OT		Sh 1			Period OT T		ower lavs	Penalti Minute		Game-Wii Goal	nning		-	oaltender ves-Shots)	Attn.
	MIN	0	0	0	_	0	11	14	6	- 31	/	0-5	3-6					Stalo	ck (18-20)	
12/6	CGY	0	1	1	_	2	8	9	3	- 20		0-2	8-27	1	Lindholm	(5)		Smi	th (31-31)	17,690
	CGY	1	0	1	_	2	6	14	6	- 26		0-3	7-23	}	Tkachuk (	1)		Rittio	ch (34-35)	
12/15	MIN	0	1	0	_	1	12	9	14	- 35		0-4	6-21					Dubn	yk (24-26)	*18,882
	MIN	1	0	3	_	4	5	7	11	- 23		0-2	3-6		Suter (2)			Dubn	yk (35-37)	
3/2	CGY	0	1	1	_	2	14	14	9	- 37		0-3	2-12	)				Smi	th (19-23)	*19,289
		Sco	ring	g By	Pe	riod	Sh	ots l	By I	Period	P	ower	Penalti	es/					Go	altenders
TOTAL	S	1	2	3	OT	F	1	2	3	OT T	Pla	ys (%)	Minute	es				(Re	ecord, Sav	es-Shots)
	CGY	1	2	3	_	6	28	37	18	- 83	0-8	(0.00)	17-62	2			Smith (	1-1-0, 50	-54); Rittic	h (34-35)
	MIN	1	1	3	_	5	28	30	31	- 89	0-11	(0.00)	12-33	3		Dubnyl	k (1-1-0,	59-63); St	alock (0-1-	0, 18-20)

#### **SERIES NOTES**

2018-19: Minnesota went 1-2-0 in three season meetings against Calgary...The Wild fell in the first contest, 2-0, at Scotiabank Saddledome (12/6) and dropped the second, 2-1, at Xcel Energy Center (12/15) before earning at 4-2 win in the third contest in Calgary (3/2)...LW Jordan Greenway led the team with three points (1-2-3)...D Ryan Suter tallied two points (1-1=2)...LW Ryan Donato and C Eric Staal each netted a goal...G Alex Stalock stopped 18-of-20 shots in the first game...G Devan Dubnyk went 1-1-0 with a 2.04 GAA and a .937 SV% in two starts...D Mark Giordano led the Flames with four points (1-3=4)...LW Johnny Gaudreau collected three assists...C Elias Lindholm scored two goals...G Mike Smith went 1-1-0 with a 2.01 GAA, a .926 SV% and one shutout in two starts...G David Rittich stopped 34-of-35 shots in the second meeting.

WILD LEADERS: C Mikko Koivu leads the Wild with 36 points (13-23=36) in 63 games vs. Calgary...Suter owns 25 points (5-20=25) in 51 matches... LW Zach Parise owns 21 points (13-8=21) in 23 contests...D Jared Spurgeon has 12 points (5-7=12) in 31 games...Staal owns 11 points (5-6=11) in 21 matches.

WILD GOALIES: Dubnyk is 12-8-4 with a 2.21 GAA, .924 SV% and two shutouts in 27 games (26 starts) against the Flames...Stalock is 3-3-3 with a 2.43 GAA and a .903 SV% in 10 games (eight starts).

FLAMES LEADERS: Giordano leads the Flames with 22 points (7-15=22) in 45 games vs. Minnesota...Gaudreau has 12 points (2-10=12) in 14 contests...C Mikael Backlund owns 11 points (5-6=11) in 30 matches...C Sean Monahan has 10 points (5-5=10) in 18 games...D TJ Brodie owns 10 points (1-9=10) in 26 contests...RW Michael Frolik has 10 points (5-5=10) in 28 matches.

FLAMES GOALIES: G Cam Talbot is 6-6-1 with a 2.40 GAA and a .923 SV% in 13 career starts against the Wild...Rittich earned the win, making 34 saves in his sole career start vs. Minnesota (12/15/18).

CONNECTIONS: Wild Assistant Coach Dean Evason totaled 14 points (7-7=14) in 67 games in one season with the Flames (1995-96)

FAST FACTS: Minnesota is 14-7-3 in its last 24 games against Calgary, including an eight-game point streak (7-0-1, 11/5/13-3/24/16)...The Wild owns points in 23 of its last 32 games in Saint Paul (17-9-6) and is 13-6-2 in its last 21 games at the Saddledome after starting 3-18-4...Minnesota's 39 all-time wins against Calgary are the fifth-most against any NHL franchise.

			2019-2020	) MATCI	HUPS		
Mon. Sun.	12/23 1/5	Xcel Energy Center Xcel Energy Center	4:00 P.M. 6:00 P.M.	Thur.	1/9	Scotiabank Saddledome	8:00 P.M.

#### TEAM INFORMATION

Home Ice (Cap., Built)	PNC Arena (18,680, 1999)
Mailing Address	1400 Edwards Mill Road
	Raleigh, NC 27607
Telephone	
Website	carolinahurricanes.com
Twitter	@NHLCanes
Founded	1979-80 (Relocated from Hartford in 1997)
Stanley Cup Titles	2006
Colors	Red, White, Black and Silver

#### DIRECTORY

Owner/ Governor	Tom Dundon
Owner/ Alt. Governor	Peter Karmanos, Jr.
President & General Manager	Don Waddell
Head Coach	Rod Brind'Amour
Assistant Coach	Jeff Daniels
Assistant Coach	Dean Chynoweth
Goaltending Coach	Jason Muzzatti

#### **WILD vs. CAROLINA HURRICANES**

2018-19 Wild Record: 0-1-1 (0-0-1 at Xcel Energy Center, 0-1-0 at Carolina)

All-Time Wild Record: 12-8-6 (9-3-3 at Xcel Energy Center, 3-5-3 at Carolina)

Date	Орр.	Sco 1	ring 2	3 By	Pe OT	riod F	Sh 1	ots 2	By I	Peri OT			ower Plays		alties/ nutes		Game-Winning Goal		Goalte (Saves-Sl		Attn.
	CAR	1	1	2	1	5	20	16	18	3	57		1-9	7-	-14	F	Aho (2)		McElhinney (19	-23)	
10/13	MIN	1	0	3	0	4	5	4	14	0	23		2-5	11	-22				Dubnyk (52	-57)	*18,715
	MIN	0	1	0	_	1	7	11	7	_	25		1-4	3	3-6				Dubnyk (28	-33)	
3/23	CAR	0	2	3	_	5	11	13	9	_	33		0-2	5-	-12	F	Pesce (2)		Mrazek (24	-25)	16,751
		Sco	ring	g By	Pe	riod	Sh	ots	Ву	Peri	iod	Р	ower	Pena	alties/					Go	altenders
TOTALS	S	1	2	3	OT	F	1	2	3	OT	T	Pla	ys (%)	Min	ıutes				(Record	, Sav	es-Shots)
	CAR	1	3	5	1	10	31	29	27	3	90	1-1	11 (9.1)	12	2-26			McElhi	nney (1-0-0, 19-23)	; Mraz	ek (24-25)
	MIN	1	1	3	0	5	12	15	21	0	48	3-9	(33.3)	14	1-28				Dubny	k (0-1	-1, 80-90)

#### **SERIES NOTES**

2018-19: Minnesota earned a point in its first season meeting against Carolina with a 5-4 overtime loss at Xcel Energy Center (10/13) and fell in its second season meeting, 5-1, at PNC Arena (3/23)...D Jared Spurgeon led the Wild with three points (1-2=3)...LW Zach Parise tallied two assists...C Eric Staal and LW Jason Zucker each netted a goal...G Devan Dubnyk went 0-1-1 with a 4.88 GAA and a .889 SV% in two starts...C Sebastian Aho (2-3=5) and LW Teuvo Teravainen (1-4=5) each led the Hurricanes with five points...RW Justin Williams collected four points (1-3=4)...D Justin Faulk (0-3=3), D Brett Pesce (2-1=3) and C Jordan Staal (2-1=3) owned three points apiece...G Curtis McElhinney made 19 saves in the first game...G Petr Mrazek stopped 24-of-25 shots in the second game.

WILD LEADERS: Parise leads Minnesota with 31 points (18-13=31) in 33 contests against Carolina...RW Mats Zuccarello has 29 points (7-22=29) in 31 games...C Mikko Koivu owns 16 points (2-14=16) in 18 matches...Spurgeon has 12 points (1-11=12) in 12 contests...D Ryan Suter owns 11 assists in 19 games.

WILD GOALIES: Dubnyk is 7-3-1 with a 3.07 GAA and a .909 SV% in 12 games (11 starts) vs. the Hurricanes...G Alex Stalock is 0-1-2 with a 3.52 GAA and a .901 SV% in three starts

HURRICANES LEADERS: Aho leads Carolina with eight points (2-6=8) in six contests against Minnesota...J. Staal has seven points (4-3=7) in 18 games... Faulk owns six points (1-5=6) in 12 matches... Teravainen has six points (2-4=6) in 14 contests.

HURRICANES GOALIES: G James Reimer is 4-4-0 with a 2.19 GAA, a .933 SV% and two shutouts in nine career games (eight starts) vs. the Wild...Marzek is 2-2-0 with a 2.48 GAA and a .917 SV% in four starts.

CONNECTIONS: E. Staal was drafted by Carolina in the first round (2nd overall) of the 2003 NHL Entry Draft and collected 775 points (322-453=775) and 678 PIM in 909 games in 12 seasons (2003-16)... He ranks first on the Hurricanes all-time list in SHG (16) and shots on goal (3,033), is second in goals, PPG (105), GWG (47), assists and points and ranks third in games played... He is also the older brother of J. Staal... C Victor Rask was selected by the Hurricanes in the second round (42nd overall) of the 2011 NHL Entry Draft and registered 163 points (63-100=163) in 339 games in five seasons (2014-19)...Faulk is a native of South St. Paul...LW Erik Haula was selected by Minnesota in the seventh round (182nd overall) of the 2009 NHL Entry Draft...He collected 89 points (42-47=89) in 266 games with the Wild in four seasons (2013-17)...RW Nino Niederreiter recorded 228 points (110-118=228), including 16 GWG in 434 games with the Wild in six seasons (2013-19).

FAST FACTS: Minnesota has earned points in 14 of its last 18 games against Carolina (10-4-4)...The Wild is on a six-game point streak against the Hurricanes at Xcel Energy Center (5-0-1) and is 8-2-1 in its last 11 games, scoring three-plus goals in all of those contests...Minnesota is 3-2-3 in its last eight games at PNC Arena, including four contests decided in a shootout.

2019-2020 MATCHUPS													
1	Sat.	11/16	Xcel Energy Center	1:00 P.M.	Sat.	12/7	PNC Arena	6:00 P.M.					



### CHICAGO BLACKHAWKS

### **COLORADO AVALANCHE**



#### TEAM INFORMATION

Home Ice (Cap., Built)	
Mailing Address	
	Chicago, IL 60612
Telephone	
Website	chicagoblackhawks.com
Twitter	@NHLBlackhawks
Founded	1926-27
Stanley Cup Titles	6; 1 <mark>934, 1938, 1961, 2010,</mark> 2013, 2015
Colors	Red. White and Black

#### DIRECTORY

Chairman	W. Rockwell "Rocky" Wirtz
President & CEO	John F. McDonough
Senior V.P./General Manager	Stan Bowman
Head Coach	Jeremy Colliton
Assistant Coach	Sheldon Brookbank
Assistant Coach	Tomas Mitell
Assistant Coach	Marc Crawford
Goaltending Coach	Jimmy Waite

#### WILD vs. CHICAGO BLACKHAWKS

2018-19 Wild Record: 1-2-1 (1-0-1 at Xcel Energy Center, 0-2-0 at Chicago)

All-Time Wild Record: 42-28-5 (23-12-3 at Xcel Energy Center, 19-16-2 at Chicago)

AII-II	IIIIG V	riiu	Nσ	UUI	u.	72-	20-0	/ (2	J-	12-0	a	LAGGI LIIG	igy ocilici	, 13-10-2 at 6	ilicago)		
		Sco				riod			•	Perio		Power	Penalties/	Game-Winning		Goaltender	
Date	Opp.	1	2	3	OT	F	_ 1	2	3	OT	T	Plays	Minutes	Goal		(Saves-Shots)	Attn.
	CHI	2	0	1	0	3	11	9	8	2 3	30	1-5	2-4			Ward (42-46)	
10/11	MIN	0	2	1	1	4	16	12	15	3 4	16	0-2	5-10	Zucker (1)	(R)	Dubnyk (27-30)	*18,652
	MIN	0	1	0	_	1	11	15	14	_ 4	10	1-3	3-6			Stalock (25-27)	
11/18	CHI	2	0	1	_	3	16	7	5	- 2	28	1-3	3-6	Saad (1)		Crawford (39-40)	*21,373
	MIN	1	0	1	_	2	15	16	17	_ 4	18	0-3	4-8		DUBNYK (7	-10); Stalock (8-9)	
12/27	CHI	1	2	2	_	5	4	11	5	- 2	20	2-4	3-6	Kane (4)		Delia (46-48)	*21,735
	CHI	0	2	1	1	4	8	14	7	2 3	31	2-5	5-13	Gustafsson (3)		Delia (28-31)	
2/2	MIN	1	0	2	0	3	8	11	12	0 3	31	1-4	6-15			Stalock (27-31)	*19,114
		Sco	ring	g By	Pei	riod	Sh	ots	Ву	Perio	d	Power	Penalties/			Goa	altenders
TOTAL	S	1	2	3	OT	F	1	2	3	OT	T	Plays (%)	Minutes			(Record, Sav	es-Shots)
	CHI	5	4	5	1	15	39	41	25	4 1	09	6-17 (35.3)	13-29	Crav	vford (1-0-0,	39-40); Delia (2-0-0	), 74-79);
																Ward (0-0-	1, 42-46)
	MIN	2	3	4	1	10	50	54	58	3 1	65	2-12 (16.7)	18-39	Dub	nyk (1-1-0, 34	1-40); Stalock (0-1-	1, 60-67)

#### **SERIES NOTES**

2018-19: Minnesota went 1-2-1 in four season meetings against Chicago... The Wild earned a 4-3 overtime victory in the first meeting at Xcel Energy Center (10/11), dropped the second meeting, 3-1, at United Center (11/18), fell, 5-2, in the third meeting in Chicago (12/27) and earned a point in the fourth meeting with a 4-3 overtime loss in Saint Paul (2/2)... LIV Zach Parise (2-3-5), C Eric Staal (2/3-5) and D Ryan Suter (1-4-5) led Minnesota with five points each... LIV Jason Zucker collected four points (3-1=4)... G Devan Dubnyk went 1-1-0 with a 4.15 GAA and a .850 SV% in two starts... G Alex Stalock went 0-1-1 with a 2.74 GAA and a .896 SV% in three games (two starts)... C Jonathan Toews led Chicago with eight points (2-6-8)... LIV Alex DeBrincat (3-4-7) and RW Patrick Kane (3-4-7) tallied seven points apiece... G Cam Ward made 42 saves in the first contest... G Corey Crawford stopped 39-of-40 shots in the second... G Collin Delia went 2-0-0 with a 2.47 GAA and a .937 SV% in two starts.

WILD LEADERS: Suter owns 41 points (7-34=41) in 75 games against Chicago, his highest point total against any team... C Mikko Koivu has 38 points (8-30=38) in 56 matches... Staal owns 21 points (6-15=21) in 26 contests... Zucker has 13 points (8-5=13) in 27 games.

WILD GOALIES: Dubnyk is 14-9-0 with a 2.77 GAA, a .919 SV% and two shutouts in 26 games (25 starts) vs. the Blackhawks...Stalock is 1-2-1 with a 2.60 GAA and a .918 SV% in five games (four starts).

**BLACKHAWKS LEADERS:** Toews owns 47 points (16-31=47) in 45 career games against Minnesota...Kane has 46 points (21-25=46) in 49 contests...D **Duncan Keith** owns 23 points (5-18=23) in 54 matches...LW **Brandon Saad** has 14 points (7-7=14) in 26 games.

**BLACKHAWKS GOALIES:** Crawford is 13-9-2 with a 2.28 GAA, a .926 SV% and one shutout in 25 games (24 starts) vs. the Wild...G **Robin Lehner** is 2-2-1 with a 2.50 GAA, a .909 SV% and one shutout in five games (four starts).

**CONNECTIONS:** Minnesota Head Coach **Bruce Boudreau** skated in seven games with Chicago during the 1985-86 season...Wild Goaltending Coach **Bob Mason** appeared in 41 games for the Blackhawks in 1987-88...RW **Ryan Hartman** was selected by Chicago in the first round (30th overall) of the 2013 NHL Entry Draft and collected 57 points (27-30=57) in 141 games over four seasons (2014-18).

FAST FACTS: Minnesota's 42 all-time wins against Chicago are its third-most wins against any NHL opponent...The Wild is 12-6-2 in its last 20 games against the Blackhawks...Minnesota is 6-2-2 in the last 10 games played at Xcel Energy Center and 6-4-0 in the last 10 games at United Center... Minnesota is 18-12-3 in its last 33 games against Chicago with 16 of the contests being decided by one goal and five going to a shootout...During the 2015-16 season, the Wild became the first NHL team to win every game in a season series of at least five contests against Chicago since the Boston Bruins went 8-0-0 in 1938-39...Minnesota won nine straight games against Chicago (1/29/06-1/11/08), tying the franchise record for longest win streak against an NHL opponent.

	2019-2020 MATCHUPS												
Sun.	12/15	United Center	6:00 P.M.	Tue.	3/17	Xcel Energy Center	7:00 P.M.						
Tue.	2/4	Xcel Energy Center	7:00 P.M.	Thur.	3/19	United Center	7:30 P.M.						

#### TEAM INFORMATION

Home Ice (Cap., Built)	Pepsi Center (17,809, 1999)
Mailing Address	1000 Chopper Circle
	Denver, CO 80204
Telephone	303.405.1100
Website	coloradoavalanche.com
Twitter	@Avalanche
Founded	1979-80 (Relocated from Quebec in 1995)
Stanley Cup Titles	2; 1996, 2001
Colors	Burgundy, Silver, Blue and Black

#### DIRECTORY

Owner	E. Stanley Kroenke
President & Governor	Josh Kroenke
EVP/General Manager/Alt. Governor	Joe Sakic
Head Coach	Jared Bednar
Assistant Coach	Nolan Pratt
Assistant Coach	Ray Bennett
Goaltending Coach	Jussi Parkkila
Goaltending Coach	

#### WILD vs. COLORADO AVALANCHE

2018-19 Wild Record: 2-2-0 (1-1-0 at Xcel Energy Center, 1-1-0 at Colorado) All-Time Wild Record: 51-40-11 (28-18-5 at Xcel Energy Center, 23-22-6 at Colorado)

_		Sco								Period	Power	Penalti			
Date	Opp.	1_	2	3	OT	F	1	2	3	OT T	Plays	Minute	es Goal	(Saves-Shots)	Attn.
	MIN	1	0	0	-	1	5	8	8	- 21	0-3 (0.00	) 5-10		Dubnyk (36-38)	
10/4	COL	1	1	2	_	4	14	18	8	- 40	1-3 (33.3	) 5-10	MacKinnon (1)	Varlamov (20-21)	*18,086
	COL	1	0	1	-	2	8	15	9	- 32	0-6 (0.00	) 5-10		Varlamov (25-27)	
10/27	MIN	0	1	2	-	3	4	13	11	- 28	1-5 (20.0	) 6-12	Brodin (1)	Dubnyk (30-32)	*19,093
	MIN	2	2	1	-	5	12	8	8	- 28	2-6 (33.3	) 2-4	Staal (4)	Dubnyk (20-22)	
1/23	COL	2	0	0	-	2	11	6	5	- 22	1-2 (50.0	) 5-12		Grubauer (23-28)	17,310
	COL	1	1	1	-	3	9	15	14	- 38	0-3 (0.00	) 5-13	Jost (3)	Grubauer (36-37)	
3/19	MIN	0	1	0	-	1	11	12	14	- 37	1-3 (33.3	) 5-13	}	Dubnyk (35-37)	*18,785
		Sco	ring	Ву	Pe	riod	Sh	ots	By I	Period	Power	Penalti	es/	Go	altenders
TOTALS	S	1	2	3	OT	F	1	2	3	OT T	Plays (%	) Minute	es	(Record, Sav	es-Shots)
	COL	5	2	4	_	11	42	54	36	- 132	2-14 (14.3	3) 20-4	5 Gruba	uer (1-1-0, 59-65); Varlamov (1-1-	-0, 45-48)
	MIN	3	4	3	_	10	32	41	41	- 114	4-17 (23.5	5) 18-39	9	Dubnyk (2-2-0,	121-129)

#### **SERIES NOTES**

2018-19: The Wild went 2-2-0 in four season meetings against the Avalanche...Minnesota opened the season against Colorado with a 4-1 loss at Pepsi Center (10/4), earned a 3-2 victory in the second meeting at Xcel Energy Center (10/27), won the third meeting, 5-2, in Colorado (1/23) and fell in the final meeting, 3-1, in Saint Paul (3/19)...C Eric Staal led the team with five points (3-2=5)...LW Zach Parise (2-1=3) and D Ryan Suter (1-2=3) tallied three points apiece...G Devan Dubnyk went 2-2-0 with a 2.02 GAA and a .938 SV% in four starts...RW Mikko Rantanen led Colorado with four points (1-3=4)...D lan Cole (1-1=2), LW Gabriel Landeskog (1-1=2), C Nathan MacKinnon (1-1=2) and C Colin Wilson (0-2=2) netted two points apiece...G Semyon Varlamov went 1-1-0 with a 1.53 GAA and a .938 SV% in two starts...G Philipp Grubauer went 1-1-0 with a 3.00 GAA and a .908 SV% in two starts.

WILD LEADERS: C Mikko Koivu leads the Wild with 47 points (18-29=47) in 70 games against Colorado...Parise owns 36 points (16-20=36) in 36 contests...Suter has 33 points (3-30=33) in 61 matches...Staal owns 16 points (6-10=16) in 26 games.

WILD GOALIES: Dubnyk is 18-13-1 with a 2.38 GAA, a .924 SV% and four shutouts in 34 career starts vs. the Avalanche — his most wins and shutouts against an NHL team...G Alex Stalock is 3-2-0 with a 2.08 GAA and a .913 SV% in seven games (four starts).

**AVALANCHE LEADERS:** Landeskog leads the Avalanche with 25 points (12-13-25) in 36 matches against Minnesota...MacKinnon has 21 points (9-12-21) in 26 games... Rantanen has 16 points (5-11-16) in 14 contests...Wilson owns 15 points (4-11-15) in 36 matches.

AVALANCHE GOALIES: Grubauer is 2-1-0 with a 2.67 GAA and a .919 SV% in three career starts vs. the Wild.

CONNECTIONS: Wild Assistant Coach Darby Hendrickson skated in 20 games with Colorado in 2003-04...LW Jason Zucker played two seasons at the University of Denver (2010-12)...D Erik Johnson hails from Bloomington.

FAST FACTS: Minnesota has 113 points and 51 wins against Colorado all-time, its second-most points and wins against any franchise...The Wild is 14-8-1 against the Avalanche in the last 23 matches, including six shutout victories...Minnesota has outscored Colorado, 63-54, and has outshot the Avalanche, 743-644 in those 23 games, including a Wild shootout goal...The Wild's three shutouts against Colorado during the 2014-15 campaign marked the second time in franchise history Minnesota has recorded at least three shutouts against the same opponent in a single season (2006-07 vs. Edmonton)...Minnesota defeated Colorado in seven games in the 2014 and 2003 Western Conference Quarterfinals...The Avalanche won the 2008 Western Conference Quarterfinal series in six games.

	2019-2020 MATCHUPS											
Sat.	10/5	Pepsi Center	8:00 P.M.	Sun.	2/9	Xcel Energy Center	6:30 P.M.					
Thur.	11/21	Xcel Energy Center	7:00 P.M.	Mon.	3/23	Xcel Energy Center	7:00 P.M.					
Fri.	12/27	Pepsi Center	7:00 P.M.									

The second of the second second



### **COLUMBUS BLUE JACKETS**

### **DALLAS STARS**



#### TEAM INFORMATION

Home Ice (Cap., Built)	Nationwide Arena (18,144, 2000)
Mailing Address	
_	Columbus, OH 43215
Telephone	614.246.4625
Website	bluejackets.com
Twitter	@BlueJacketsNHL
Founded	2000-01
Stanley Cup Titles	None
Colors	

#### DIRECTORY

Majority Owner/Governor	John P. McConnell
President/Alt. Governor	Mike Priest
General Manager/Alt. Governor	Jarmo Kekalainen
Head Coach	John Tortorella
Assistant Coach	Brad Larsen
Assistant Coach	Kenny McCudden
Assistant Coach	Brad Shaw
Goaltending Coach	Manny Legace

#### WILD vs. COLUMBUS BLUE JACKETS

2018-19 Wild Record: 1-1-0 (1-0-0 at Xcel Energy Center, 0-1-0 at Columbus)

All-Time Wild Record: 27-22-9 (18-7-5 at Xcel Energy Center, 9-15-4 at Columbus)

									_			<i>B</i> )			-,	
		Sco				riod	Sh		•	Period	Power	Penalties/	Game-Winn	ning	Goaltender	
Date	Opp.	- 1	2	3	OT	F	- 1	2	3	OT T	Plays	Minutes	Goal		(Saves-Shots)	Attn.
	MIN	1	1	0	_	2	7	10	8	- 25	0-1	2-4		TIVI	Dubnyk (25-29)	
11/29	CBJ	1	3	0	_	4	10	13	6	- 29	1-2	1-2	Nash (1)		Bobrovsky (23-25)	15,210
	CBJ	0	1	0	-	1	8	6	6	- 20	1-4	4-8			Bobrovsky (29-31)	
1/19	MIN	2	0	0	-	2	12	15	4	- 31	0-4	4-8	Parise (4)		Dubnyk (19-20)	*19,054
		Sco	ring	g By	Pe	riod	Sh	ots	By I	Period	Power	Penalties/			Go	altenders
TOTAL	S	1	2	3	OT	F	1	2	3	OT T	Plays (%)	Minutes			(Record, Sav	es-Shots)
	CBJ	1	4	0	_	5	18	19	12	- 49	2-6 (33.3)	5-10			Bobrovsky (1-	1-0, 52-56)
	MIN	3	1	0	-	4	19	25	12	- 56	0-5 (0.00)	6-12			Dubnyk (1-	1-0, 44-49)

#### **SERIES NOTES**

2018-19: Minnesota fell in the first season meeting, 4-2, against Columbus at Nationwide Arena (11/29) and earned a 2-1 victory in the second season meeting at Xcel Energy Center (1/19)... LW Zach Parise (2-0=2) and C Eric Staal (0-2=2) led the Wild with two points apiece...G Devan Dubnyk went 1-1-0 with a 2.54 GAA and a .898 SV% in two starts...C Pierre-Luc Dubois led the Blue Jackets with three assists...D Seth Jones (0-2=2) and C Riley Nash (1-1=2) registered two points apiece...G Sergei Bobrovsky went 1-1-0 with a 2.03 GAA and a .929 SV% in two starts.

WILD LEADERS: C Mikko Koivu leads the Wild with 30 points (8-22=30) in 38 contests vs. Columbus...D Ryan Suter has 30 points (2-28=30) in 57 games...Parise owns 15 points (11-4=15) in 18 matches...Staal has 15 points (6-9=15) in 25 games.

WILD GOALIES: Dubnyk is 11-7-3 with a 2.37 GAA, a .920 SV% and two shutouts in 22 games (20 starts) against the Blue Jackets...G Alex Stalock is 2-0-0 with a 2.51 GAA and a .915 SV% in three games (two starts).

BLUE JACKETS LEADERS: C Gustav Nyquist leads the Blue Jackets with 15 points (6-9=15) in 15 games vs. Minnesota...C Brandon Dubinsky has 12 points (3-9=12) in 20 matches...LW Nick Foligno owns 10 points (4-6=10) in 18 contests...RW Cam Atkinson has eight points (6-2=8) in 14 games.

BLUE JACKETS GOALIES: G Joonas Korpisalo and G Elvis Merzlikins have not faced the Wild.

CONNECTIONS: Wild's LW Marcus Foligno is the younger brother of Blue Jackets N. Foligno.

FAST FACTS: Minnesota has earned points in nine of its last 15 meetings against Columbus (6-6-3)...The Wild is 5-5-1 in its last 11 games at Nationwide Arena and owns a 8-4-4 record in the last 16 games at Xcel Energy Center...The Wild (12-game win streak) and the Blue Jackets (14-game win streak) season meeting on Dec. 31, 2016, marked the first time two teams faced each other while holding win streaks of at least 12 games in the history of the NHL, NBA, MLB, NFL, MLS and WNBA...Nick Foligno and Mikael Granlund scored goals two seconds apart (19:44 & 19:46) in the third period (1/5/16), to tie the NHL record for the fastest two goals in NHL history (Ken Liseman & Doug Gilmour, 12/19/87).

	2019-2020 MATCHUPS									
Tue.	2/25	Xcel Energy Center	7:00 P.M.	Fri.	2/28	Nationwide Arena	6:00 P.M.			

#### TEAM INFORMATION

Home Ice (Cap., Built).	
Mailing Address	2601 Avenue of the Stars
	Frisco, Texas 75034
Telephone	
Website	dallasstars.com
Twitter	@DallasStars
Founded	1967-68 (Relocated from Minnesota in 1993)
Stanley Cup Titles	
Colors	

#### DIRECTORY

Tom Gaglardi
Jim Lites
Jim Nill
Jim Montgomery
Rick Bowness
Todd Nelson
John Stevens
Jeff Reese

#### **WILD vs. DALLAS STARS**

2018-19 Wild Record: 1-3-1 (0-1-1 at Xcel Energy Center, 1-2-0 at Dallas)
All-Time Wild Record: 30-32-13 (20-11-5 at Xcel Energy Center, 10-21-8 at Dallas)

		Scoring By Period	Shots By Period	Power	Penalties/	Game-Winning	Goaltender	
Date	Opp.	1 2 3 OT F	1 2 3 OT T	Plays	Minutes	Goal	(Saves-Shots)	Attn.
	MIN	0 0 3 - 3	8 13 15 - 36	0-2	3-6		Bishop (27-30)	
10/19	DAL	0 0 1 - 1	6 24 4 - 34	0-3	2-4	Suter (1)	Stalock (24-26)	18,346
	DAL	0 0 1 1 2	8 8 9 2 27	0-4	5-21	Radulov (2)	Bishop (30-31)	
12/22	MIN	0 0 1 0 1	9 8 13 1 31	0-3	5-13		Dubnyk (25-27)	*19,074
	MIN	0 1 0 - 1	5 7 10 - 22	1-2	1-2	TM	Dubnyk (29-31)	
2/1	DAL	0 1 2 - 3	11 14 7 - 32	0-1	1-4	Seguin (4)	Bishop (21-22)	18,124
	DAL	0 3 1 - 4	9 11 11 - 31	0-1	1-2	Hintz (3)	BISHOP (7-7); Khudobin (14-15)	
3/14	MIN	0 1 0 - 1	7 5 10 - 22	1-1	1-2		Dubnyk (27-30)	*18,919
	MIN	0 0 0 - 0	7 5 12 - 24	0-2	5-13		Stalock (41-44)	
4/6	DAL	0 0 3 - 3	14 20 10 - 55	1-3	4-11	Seguin (8)	Bishop (24-24)	*18,532
		Scoring By Period	Shots By Period	Power	Penalties/		Goa	altenders
TOTAL	S	1 2 3 OT F	1 2 3 OT T	Plays (%)	Minutes		(Record, Save	es-Shots)
	DAL	0 4 8 1 13	48 77 41 2 168	1-12 (8.3)	13-42	Bishop	(4-1-0, 115-119); Khudobin (0-0-	0, 14-15)
	MIN	0 2 4 0 6	36 38 60 1 135	2-10 (20.0)	15-36	Dubny	/k (1-2-1, 114-122); Stalock (0-1-	0, 41-44)

#### **SERIES NOTES**

2018-19: Minnesota went 1-3-1 in five season meetings against Dallas...The Wild earned a 3-1 victory in the first game at American Airlines Center (10/19), recorded a point in a 2-1 overtime loss in the second game at Xeel Energy Center (12/22), fell, 3-1, in the third game in Dallas (2/1), dropped the fourth game, 4-1 in Saint Paul (3/14) and loss the final game, 3-0, in Texas (4/6)...C Eric Staal (0-3=3) and LW Jason Zucker (2-1=3) led the Wild with three points each...D Brad Hunt (1-1=2), LW Zach Parise (1-1=2) and D Ryan Suter (1-1=2) had two points each...G Devan Dubnyk went 1-2-1 with a 1.98 GAA and a .934 SV% in four starts...G Alex Stalock stopped 41-of-44 shots in the final meeting...C Tyler Seguin led the Stars with six points (4-2=6)...RW Alexander Radulov tallied four points (2-2=4)...LW Jamie Benn (1-2=3), D Mirro Heiskanen (0-3=3) and D John Klingberg (0-3=3) had three points apiece...G Ben Bishop went 4-1-0 with a 0.89 GAA, a .966 SV% and one shutout in five starts...G Anton Khudobin stopped 14-of-15 shots in relief during the fourth meeting.

WILD LEADERS: C Mikko Koivu leads Minnesota with 34 points (13-21=34) in 47 contests against Dallas...Parise has 31 points (15-16=31) in 33 games...Suter has 23 points (5-18=23) in 56 matches...Staal owns 22 points (12-10=22) in 28 contests.

WILD GOALIES: Dubnyk is 8-10-3 with a 2.68 GAA, a .913 SV% and one shutout in 22 games (20 starts) vs. the Stars...Stalock is 4-4-0 with a 3.09 GAA and a .906 SV% in eight starts.

STARS LEADERS: RW Corey Perry leads Dallas with 39 points (20-19=39) in 45 contests against Minnesota...Seguin owns 35 points (14-21=35) in 29 games...Benn has 35 points (14-21=35) in 40 matches...C Joe Pavelski owns 33 points (17-16=33) in 41 contests...Klingberg has 17 points (5-12=17) in 22 games...C Andrew Cogliano owns 16 points (6-10=16) in 52 matches.

STARS GOALIES: Bishop is 6-4-0 with a 1.48 GAA, a .945 SV% and one shutout in 11 games (10 starts) vs. the Wild...Khudobin is 1-2-0 with a 2.83 GAA and a .891 SV% in four games (three starts).

CONNECTIONS: Minnesota General Manager Bill Guerin recorded 159 points (72-87=159) and 337 PIM in 216 games with Dallas...Wild Assistant Coach Dean Evason skated in two seasons with the Stars totaling 59 points (19-40=59) and 114 PIM in 127 games (1993-95)...D Greg Pateryn collected 16 points (1-15=16), 56 PIM and 180 hits in parts of two seasons with Dallas (2016-18)...RW Mats Zuccarello tallied three points (1-2=3) in two regular season games and added 11 points (4-7=11) in 3 playoff games last season (2018-19)...C Martin Hanzal tallied 13 points (4-9=13) in 20 games with Minnesota during the 2016-17 season...Khudobin was selected by Minnesota in the seventh round (206th overall) of the 2004 NHL Entry Draft and went 4-1-0 with a 1.39 GAA, a .955 SV% and one shutout in six games with the Wild and made his NHL debut with Minnesota (2/4/10).

FAST FACTS: Minnesota is 12-7-5 in its last 24 games against Dallas...The Wild is 9-3-3 in the last 15 games against the Stars at Xcel Energy Center...Minnesota has points in eight of the last 13 games at American Airlines Center (6-5-2)...Minnesota was defeated by Dallas in six games in its 2016 Western Conference Quarterfinal series.

2019-2020 MATCHUPS										
Tue.	10/29	American Airlines Center	7:30 P.M.	Sat.	1/18	Xcel Energy Center	8:00 P.M.			
Sun.	12/1	Xcel Energy Center	2:00 P.M.	Fri.	2/7	American Airlines Center	7:30 P.M.			

A STATE OF THE PARTY OF THE PAR



### **DETROIT RED WINGS**

## **EDMONTON OILERS**



#### TEAM INFORMATION

Home Ice (Cap., Built)	Little Caesars Arena (19,515, 2017)
Mailing Address	2525 Woodward Avenue
	Detroit, MI 48201
Telephone	
Website	detroitredwings.com
Twitter	@DetroitRedWings
Founded	1926-27
Stanley Cup Titles	11; 1936, 1937, 1943, 1950, 1952, 1954
	1955, 1997, 1998, 2002, 2008
Colors	Red and White

#### DIRECTORY

President & CEO	Christopher Ilitch
Executive V.P. & General Manager	Steve Yzerman
Head Coach	Jeff Blashill
Assistant Coach	Dan Bylsma
Assistant Coach	Doug Houda
Assistant Coach	Adam Nightingale
Goaltending Coach	Jeff Salajko
	•

#### WILD vs. DETROIT RED WINGS

2018-19 Wild Record: 1-1-0 (0-1-0 at Xcel Energy Center, 1-0-0 at Detroit)

All-Time Wild Record: 19-28-12 (10-10-9 at Xcel Energy Center, 9-18-3 at Detroit)

Date	Орр.	Sco 1			Pe OT		Sh 1		By Period 3 OT T	Power Plays	Penalties/ Minutes	Game-Win Goal	ning Goaltender (Saves-Shots) Attn.
	DET	1	2	2	_	5	8	21	8 - 37	0-4	3-6		Howard (16-18)
1/12	MIN	1	1	0	_	2	- 11	2	5 - 18	1-3	4-8	Vanek (1)	Dubnyk (32-37) *19,087
	MIN	2	1	0	-	3	16	9	10 - 35	1-3	2-4	Staal (5)	Dubnyk (26-28)
2/22	DET	0	1	1	_	2	9	8	11 - 28	1-2	3-6		Bernier (32-35) *19,515
TOTAL	ç	Sco 1			Pe OT		Sh 1	ots 2	By Period 3 OT T	Power Plavs (%)	Penalties/ Minutes		Goaltenders (Record, Saves-Shots)
IOIAL	DET		2	2	- 01	<u>.</u>	17	29		1-6 (16.7)	6-12		Bernier (0-1-0, 32-35): Howard (1-0-0, 16-18)
	MIN	1	2	J N	_	7	27		10 00	2-6 (33.3)	6-12		Dubnyk (1-1-0, 52-55); Howard (1-0-0, 16-16)
	IVITIN	3		U	_	J		11	10 - 55	2-0 (33.3)	0-12		Dubliyk (1-1-0, 56-65)

#### **SERIES NOTES**

2018-19: Minnesota split the season series against Detroit with a 5-2 loss at Xcel Energy Center (1/12) and a 3-2 win at Little Caesars Arena (2/22)...
RW Luke Kunin led the Wild with three points (2-1=3)...LW Zach Parise (0-2=2) and LW Jason Zucker (0-2=2) each tallied two points...G Devan Dubnyk
went 1-1-0 with a 3.51 GAA and a .892 SV% in two starts...C Dylan Larkin led the Red Wings with five assists...LW Tyler Bertuzzi netted four goals...D
Filip Hronek tallied three assists...G Jimmy Howard made 16 saves in the first game...G Jonathan Bernier stopped 32-of-35 shots in the second game.

WILD LEADERS: D Ryan Suter paces the Wild with 30 points (4-26=30) in 62 games against Detroit...C Mikko Koivu has 25 points (9-16=25) in 35 contests...Parise owns 22 points (12-10=22) in 19 matches...C Eric Staal has 17 points (5-12=17) in 25 games.

WILD GOALIES: Dubnyk is 6-4-4 with a 2.77 GAA and a .907 SV% in 15 career starts vs. the Red Wings...G Alex Stalock has not faced Detroit

**RED WINGS LEADERS:** C Valtteri Filppula leads the Red Wings with 19 points (5-14=19) in 38 games against Detroit...D **Trevor Daley** owns 15 points (4-11=15) in 48 contests...D **Mike Green** has 11 points (4-7=11) in 17 matches.

RED WINGS GOALIES: Howard is 15-4-3 with a 2.19 GAA, a .909 SV% and one shutout in 22 career starts vs. the Wild... Bernier is 4-5-4 with a 1.85 GAA, a .934 SV% and three shutouts in 13 games (12 starts)... G Calvin Pickard is 2-3-0 with a 2.75 GAA, a .919 SV% and one shutout in five career games (four starts)...

FAST FACTS: Minnesota is 7-4-3 in its last 14 games against Detroit with eight of those games decided by one goal... The Wild has earned a point in five of its last seven games in Detroit (3-2-2)... Minnesota has earned a point in 13 of the last 16 meetings at Xcel Energy Center (7-3-6).

	2019-2020 MATCHUPS										
Wed.	1/22	Xcel Energy Center	7:00 P.M.	Thur.	2/27	Little Caesars Arena	6:30 P.M.				

#### TEAM INFORMATION

Home Ice (Cap., Built)	Rogers Place (18,347, 2016)
Mailing Address	10214 - 104 Ave. NW, #300
	Edmonton, Alberta T5J 0H6
Telephone	
Website	edmontonoilers.c <mark>om</mark>
Twitter	@EdmontonOil <mark>ers</mark>
Founded	1979-80
Stanley Cup Titles	5; 1984, 1985, 1987, 1988, 1990
Colors Midni	ght Blue, White, Metallic Copper, Red

#### DIRECTORY

Owner & Governor	Daryl A. Katz
Chairman, OEG & Alt. Gov	Bob Nicholson
Vice Chair OEG	Wayne Gretzky
Vice Chair OEG/Alt. Gov	Kevin Lowe
President, Hockey Ops & General I	ManagerKen Holland
Head Coach	Dave Tippett
Associate Coach	Jim Playfair
Assistant Coach	Glen Gulutzan
Assistant Coach	Brian Wiseman
Goaltending Coach	Dustin Schwartz, Sylvain Rodrigue

#### WILD vs. EDMONTON OILERS

2018-19 Wild Record: 1-2-0 (0-1-0 at Xcel Energy Center, 1-1-0 at Edmonton)

All-Time Wild Record: 52-29-10 (27-15-3 at Xcel Energy Center, 25-14-7 at Edmonton)

		Sco	ing I	By Pe	riod	Sho	ots B	y Per	iod	Powe	er	Penalties/	Game	-Winning	Goaltender	
Date	Opp.	1	2 :	3 OT	F	1	2	3 OT	T	Play	S	Minutes	Goal		(Saves-Shots)	Attn.
	MIN	1	2	1 –	4	14	5	9 -	28	3-3		5-10	Granlı	und (2)	Stalock (34-37)	
10/30	EDM	1	2 (	) –	3	22	10	5 –	37	0-5		3-6			Talbot (24-28)	*18,347
	MIN	1	0 :	1 –	2	9	14	10 –	33	0-2		1-2			DUBNYK (3-6); Stalock (22-26)	
12/7	EDM	3	0 4	1 –	7	13	9	10 –	32	0-1		2-4	McDa	vid (3)	Talbot (31-33)	*18,347
	EDM	1	1 2	2 –	4	8	5	10 –	23	1-3		2-4	Rattie	(1)	Talbot (35-36)	
2/7	MIN	0	0 :	1 –	1	6	15	15 –	36	0-2		3-6			Dubnyk (19-23)	*18,904
		Sco	ing I	Зу Ре	riod	Sho	ots B	y Per	iod	Powe	er	Penalties/	1		Go:	altenders
TOTAL	S	1	2 :	3 OT	F	1	2	3 OT	T	Plays	(%)	Minutes			(Record, Sav	es-Shots)
	EDM	5	3 (	ŝ –	14	43	24 2	25 –	92	1-9 (1	1.1)	7-14			Talbot (2-1-	0, 90-97)
	MIN	2	2 3	3 –	7	29	34 3	34 –	97	3-7 (42	2.9)	9-18		Dul	bnyk (0-2-0, 22-28); Stalock (1-0-	0, 56-63)

#### **SERIES NOTES**

2018-19: Minnesota went 1-2-0 in three meetings against Edmonton...The Wild split both games played at Rogers Place, with a 4-3 win (10/30) and a 7-2 loss (12/7) before falling 4-1 in the third game, 4-1, at Xcel Energy Center (2/7)...C Eric Staal (1-2=3) and RW Nino Niederreiter (1-2=3) led the Wild with three points each...LW Zach Parise (1-1=2) and D Ryan Suter (0-2=2) tallied two points apiece...G Alex Stalock went 1-0-0 with a 3.77 GAA and a .889 SV% in two games (one start)...G Devan Dubnyk went 0-2-0 with a 5.33 GAA and a .786 SV% in two starts...C Connor McDavid led the Oilers with seven points (2-5=7)...C Leon Draisait totaled six points (4-2=6)...C Ryan Nugent-Hopkins had four points (1-3=4)...G Cam Talbot went 2-1-0 with a 2.36 GAA and a .928 SV% in three starts.

WILD LEADERS: C Mikko Koivu leads the Wild with 46 points (7-39=46) in 63 games against Edmonton...Suter has 22 points (5-17=22) in 49 matches... Staal has 21 points (5-16=21) in 21 contests...Parise has 16 points (9-7=16) in 25 games.

WILD GOALIES: Dubnyk is 9-4-0 stopping 288-of-309 shots faced for a 1.71 GAA, a .932 SV% and two shutouts in 13 career starts vs. the Oilers...Stalock is 3-2-0 with a 2.58 GAA and a .914 SV% in six games (five starts).

OILERS LEADERS: C Sam Gagner leads the Oilers with 17 points (3-14=17) in 40 games against Minnesota... Nugent-Hopkins has 16 points (7-9=16) in 24 contests...McDavid owns 14 points (6-8=14) in 12 matches... LW James Neal has 14 points (8-6=14) in 27 games.

OILERS GOALIES: G Mike Smith is 6-12-2 with a 2.27 GAA, a .917 SV% and three shutouts in 21 games (19 starts) vs. the Wild...G Mikko Koskinen has not faced Minnesota.

**CONNECTIONS:** Minnesota General Manager **Bill Guerin** collected 161 points (79-82=161) and 354 PIM in 211 games with Edmonton in parts of four seasons (1997-01)... Dubnyk was selected 14th overall by the Oilers in the 2004 NHL Entry Draft and recorded a 61-76-21 record with a 2.88 GAA, .910 SV% and eight shutouts in 171 career games (157 starts) with Edmonton (2009-14)... D **Jared Spurgeon** is an Edmonton native.

FAST FACTS: The Wild's 114 points, 25 road wins and 52 wins overall vs. Edmonton are the most against any franchise...Its 27 victories at Xcel Energy Center are its second-most against any franchise...The Wild is 15-7-1 in the last 23 games against the Oilers...Minnesota is 14-3-0 in its last 17 games in Edmonton, including an eight-game win streak (2/21/13-1/31/17) — the longest road win streak in team history...Minnesota is 23-6-1 in the last 30 games against Edmonton at Xcel Energy Center (since 2/25/07)...The Wild won 17 straight games against the Oilers in Saint Paul (2/25/07-10/13/11) — the longest home win streak against an NHL opponent in franchise history.

Tue.	10/22	Xcel Energy Center	7:00 P.M.	Fri.	2/21	Rogers Place	8:00 P.M.
Thur.	12/12	Xcel Energy Center	7:00 P.M.				



### **FLORIDA PANTHERS**

### **LOS ANGELES KINGS**



#### TEAM INFORMATION

Home Ice (Cap., Built)	BB&T Center (19,512, 1998)									
Mailing Address										
	Sunrise, FL 33323									
Telephone	954.835.7000									
Website	floridapanthers.com									
Twitter	@FlaPanthers									
Founded	1993-94									
Stanley Cup Titles	None									
Colors										

#### DIRECTORY

Chairman, Owner & Governor	Vincent J. Viola
Vice Chairman, Partner & Alt. Gov	Douglas A. Cifu
President & CEO	Matthew Caldwell
President of Hockey Ops./General Manager	Dale Tallon
Head Coach	Joel Quenneville
Assistant Coach	Mike Kitchen
Assistant Coach	Andrew Brunette
Assistant Coach	Derek MacKenzie
Goaltending Coach	Robb Tallas

#### **WILD vs. FLORIDA PANTHERS**

2018-19 Wild Record: 1-1-0 (1-0-0 at Xcel Energy Center, 0-1-0 at Florida) All-Time Wild Record: 17-5-3 (10-0-2 at Xcel Energy Center, 7-5-1 at Florida)

												, , , , , ,		•			
		Sco	ring	g By	/ Pe	riod	Sho	Shots By Per			Power	Penalties/	Game-Winning	Goaltender	Goaltender		
Date	Opp.	1	2	3	OT	F	1	2	3 0	TT	Plays	Minutes	Goal	(Saves-Shots)	Attn.		
	FLA	1	0	0	_	1	13	11	7 -	- 31	0-2	1-2		Reimer (21-26)			
12/13	MIN	1	2	2	-	5	8	9	9 -	- 26	0-0	3-6	Niederreiter (1)	Dubnyk (30-31)	*18,714		
	MIN	0	2	0	-	2	7	9	11 -	- 27	0-3	5-13		DUBNYK (4-7); Stalock (19-22)			
3/8	FLA	3	2	1	-	6	7	9	13 -	- 29	1-3	5-13	Weegar (1)	Montembeault (25-27)	12,388		
		Sco	ring	g By	/ Pe	riod	Sho	ots I	By Pe	riod	Power	Penalties/		Goa	altenders		
TOTALS	3	1	2	3	OT	F	1	2	3 0	ΤT	Plays (%)	Minutes		(Record, Sav	es-Shots)		
	FLA	4	2	1	-	7	20	20	20 -	- 60	1-5 (20.0)	8-19	Reime	er (0-1-0, 21-26); Montembeault (1-0	-0, 25-27)		
	MIN	1	4	2	-	7	15	18	20 -	- 53	0-3 (0.00)	6-15		Dubnyk (1-1-0, 34-38); Stalock (0-0	-0, 19-22)		

#### **SERIES NOTES**

2018-19: Minnesota split its season series against Florida with a 5-1 victory in the first contest at Xcel Energy Center (12/13) and fell 6-2 in the second contest at BB&T Center (3/8)... RW Nino Niederreiter (2-1=3) and D Ryan Suter (0-3=3) led the Wild three points each... D Jonas Brodin (1-1=2), RW J.T. Brown (1-1=2), LW Zach Parise (1-1=2) and D Jared Spurgeon (0-2=2) tallied two points apiece... G Devan Dubnyk went 1-1-0 with a 3.00 GAA and a 8.95 SV% in two starts... G Alex Stalock made 19 saves in relief during the second meeting... C Aleksander Barkov led the Panthers with five assists... LW Jonathan Huberdeau tallied four points (1-3=4)... RW Evgenii Dadonov (0-3=3) and D MacKenzie Weegar (2-1=3) each recorded three points... G James Reimer made 21 saves in the first contest... G Sam Montembeault stopped 25-of-27 shots in the second contest.

WILD LEADERS: C Eric Staal leads the Wild with 53 points (23-30=53) in 72 games against Florida...Parise owns 26 points (13-13=26) in 35 contests... RW Mats Zuccarello has 23 points (12-11=23) in 21 matches...C Mikko Koivu has 17 points (5-12=17) in 16 games...Suter has 15 points (2-13=15) in 21 contests.

WILD GOALIES: Dubnyk is 9-2-0 with a 1.64 GAA and a .937 SV% in 11 career games (10 starts) vs. the Panthers...G Alex Stalock is 2-1-0 with a 2.21 GAA, a .929 SV% and one shutout in four games (three starts).

PANTHERS LEADERS: Barkov leads the Panthers with 13 points (2-11=13) in 12 matches against Minnesota...D Keith Yandle owns 13 points (2-11=13) in 35 games...Huberdeau has nine points (5-4=9) in 10 contests...D Anton Stralman owns nine points (2-7=9) in 17 games.

PANTHERS GOALIES: G Sergei Bobrovsky is 9-3-1 with a 1.82 GAA, a .937 SV% and one shutout in 13 career starts vs. the Wild...Montembeault earned the win in his sole career action, stopping 25-of-27 shots (3/8/19).

**CONNECTIONS:** Panthers Assistant Coach Andrew Brunette recorded 321 points (119-202=321) in 489 games with the Wild during six seasons (2001-04, 2008-11)... He also spent five seasons in Minnesota's hockey operations department (2014-19) as an Assistant Coach, Hockey Operations Advisor, Assistant General Manager and Director of Player Personnel...D **Ethan Prow** hails from Sauk Rapids and skated four seasons at St. Cloud State University (2012-16).

FAST FACTS: Florida is one of two NHL teams (Vegas) that has not earned a regulation win at Xcel Energy Center...Minnesota is 10-0-1 in its last 11 games in Saint Paul (11/29/01-12/13/18) — its longest active home point streak against an NHL team — including a seven-game home win streak (3/29/12-12/13/18)...The Wild's 17 career wins against the Panthers are its third-most wins against an Eastern Conference opponent.

	2019-2020 MATCHUPS												
Tue.	12/3	BB&T Center	6:00 P.M.	Mon.	1/20	Xcel Energy Center	7:00 P.M.						

#### TEAM INFORMATION

Home Ice (Cap., Built)	STAPLES Center (18,230, 1999)
Office Mailing Address	555 N. Nash St.
_	El Segundo, CA 90245
Telephone	310.535.4500
Website	
Twitter	@LAKings
Founded	1967-68
Stanley Cup Titles	2; 2012, 2014
Colors	Black, White and Silver

#### DIRECTORY

Owner	Philip F. Anschutz
Owner	Edward P. Roski, Jr.
President, Alt. Gov	Luc Robitaille
Vice President & General Manage	erRob Blake
Head Coach	Todd McLellan
Assistant Coach	Trent Yawney
Assistant Coach	Marco Sturm
Goaltending Coach	Bill Ranford

#### **WILD vs. LOS ANGELES KINGS**

2018-19 Wild Record: 3-0-0 (2-0-0 at Xcel Energy Center, 1-0-0 at Los Angeles)

All-Time Wild Record: 31-19-15 (17-8-8 at Xcel Energy Center, 14-11-7 at Los Angeles)

Орр.	Scor 1	- <b>-</b> -			Sh 1		,						Game-Winni Goal	ng	Goaltender (Saves-Shots)	Attn.
LA	0	0 1	. –	1	7	9	8 -	- 24	0-	-4	6-15	5			Campbell (22-24)	
MIN	1	1 2	. –	4	7	8	11 -	- 26	0-	-4	6-15	5	Brodin (1)		Dubnyk (23-24)	*18,778
MIN	1	1 1	_	3	11	5	8 -	- 24	1.	-3	3-6		Parise (1)		Dubnyk (27-28)	
LA	1	0 0	- (	1	14	8	6 -	- 28	0-	-3	3-6				Campbell (21-23)	17,621
LA	0	1 1	. 0	2	8	12	11	2 33	0-	-1	2-4				Quick (40-42)	
MIN	0	1 1	. 0	3	14	14	9	5 42	0-	-2	1-2				Stalock (31-33)	*19,017
	Scor	ing B	y Pe	riod	Sh	ots I	Ву Р	eriod	Pov	ver	Penalti	ies/			Go	altenders
;	1	23	OT	F	1	2	3 (	T T	Plays	(%)	Minut	es			(Record, Sav	es-Shots)
LA	1	1 2	0	4	29	29	25	2 85	0-8 (	0.00)	11-2	5	(	Campbell (0-2	-0, 43-47); Quick (0-0-	-1, 40-42)
MIN	2	3 4	0	10	32	27	28	5 92	1-9 (	11.1)	10-2	3	Dubnyk (2-0-0, 50-52); Stalock (1-0-0, 31-33)			
	LA MIN MIN LA LA MIN	Opp.         1           LA         0           MIN         1           MIN         1           LA         1           LA         0           MIN         0           Scori           1           LA         1	Opp.         1         2         3           LA         0         0         1           MIN         1         1         2           MIN         1         1         1           LA         1         0         0           LA         0         1         1           MIN         0         1         1           Scoring B           1         2         3           LA         1         1         2	Opp.         1         2         3         0 T           LA         0         0         1         -           MIN         1         1         1         -           MIN         1         1         1         -           LA         1         0         0         -           LA         0         1         1         0           Scoring By Pe           1         2         3         0T           LA         1         1         2         0	IA	Opp.         1         2         3         0T         F         1           LA         0         0         1         -         1         7           MIN         1         1         2         -         4         7           MIN         1         1         1         -         3         11           LA         1         0         0         -         1         14           LA         0         1         1         0         2         8           MIN         0         1         1         0         3         1           Scoring By Period         1         2         3         0T         F         1           LA         1         1         2         0         4         29	Opp.         1         2         3         0T         F         1         2           LA         0         0         1         -         1         7         9           MIN         1         1         2         -         4         7         8           MIN         1         1         1         -         3         11         5           LA         1         0         0         -         1         14         8           LA         0         1         1         0         2         8         12           MIN         0         1         1         0         3         14         14           Scoring By Period         Shots           1         2         3         0T         F         1         2           LA         1         1         2         0         4         29         29         29	Opp.         1         2         3         0T         F         1         2         3         0         F         1         2         3         0         E         1         2         3         0         0         1         1         1         2         3         0         1         1         1         2         3         1         1         5         8         1         1         1         2         3         1         1         8         6         1         1         8         6         1         1         8         6         1         1         8         6         1         1         8         6         1         1         8         9         1         1         4 <td>Opp.         1         2         3         0T         F         1         2         3         0T         T           LA         0         0         1         -         1         7         9         8         -         24           MIN         1         1         2         -         4         7         8         11         -         26           MIN         1         1         1         -         3         11         5         8         -         24           LA         0         1         1         0         2         8         12         11         2         33           MIN         0         1         1         0         3         14         14         9         5         42           Scoring By Period           1         2         3         0T         T         1         2         3         0T         T           LA         1         1         2         0         4         29         29         25         2         8         5</td> <td>Opp.         1         2         3         0T         F         1         2         3         0T         T         Pla           LA         0         0         1         -         1         7         9         8         -         24         0           MIN         1         1         2         -         4         7         8         11         -         26         0           MIN         1         1         1         -         3         11         5         8         -         24         1           LA         0         1         1         0         2         8         12         11         2         33         0           MIN         0         1         1         0         2         8         12         11         2         33         0           MIN         0         1         1         0         3         14         14         9         5         42         0           Scoring By Period         1         2         3         0T         T         Plays           LA         1         1         2         4</td> <td>Opp.         1         2         3         0T         F         1         2         3         0T         T         Plays           LA         0         0         1         -         1         7         9         8         -         24         0-4         MMIN         1         1         2         -         4         7         8         11         -         26         0-4         MIN         1         1         1         3         11         5         8         -         24         1-3         1         1         8         6         -         28         0-3         1         1         1         1         0         0         1         1         8         6         -         28         0-3         0-1         0         0         1         1         0         2         8         12         11         2         33         0-1         0         0         0         1         1         1         1         1         0         0         1         1         1         1         1         0         0         1         1         1         1         0         0         1</td> <td>Opp.         Scoring By Period 1         Shots By Period 1         Period 2         Power Plays         Penalth Minut           LA         0         0         1         -         1         7         9         8         -         24         0-4         6-1!           MIN         1         1         2         4         7         8         11         -         26         0-4         6-1!           MIN         1         1         1         3         11         5         8         -         24         1-3         3-6           LA         1         0         0         1         1         4         8         6         -28         0-3         3-6           LA         0         1         1         0         2         8         12         11         2         33         0-1         2-4           MIN         0         1         1         0         3         14         14         9         5         42         0-2         1-2           Scoring By Period 1         2         3         0T         T         Power Plays (%)         Minut           LA         1         &lt;</td> <td>Opp.         Scoring By Period 1         Shots By Period 1         Power Plays         Power Plays         Penalties/Minutes           LA         0         0         1         -         1         2         3         0T         T         Plays         Minutes           MMN         1         1         2         -         4         7         8         11         -         26         0-4         6-15           MIN         1         1         1         3         11         5         8         -24         1-3         3-6           LA         1         0         0         1         1         4         8         6         -         28         0-3         3-6           LA         0         1         1         0         2         8         12         11         2         33         0-1         2-4           MIN         0         1         1         0         3         14         14         9         5         42         0-2         1-2         1-2           Scoring By Period 1         2         3         0T         T         Plays         9         Plays         Minutes</td> <td>  Scoring By Period   Shots By Period   Power Plays   Minutes   Game-Winni    </td> <td>  Scoring By Period   Shots By Period   Power Penalties   Game-Winning    </td> <td>Scoring By Period         Shots By Period         Power Plays         Game-Winning Goaltender (Saves-Shots)           LA         0         0         1         2         3         0T         F         9         8         - 24         0-4         6-15         Brodin (1)         Campbell (22-24)           MIN         1         1         2         4         7         8         1         - 26         0-4         6-15         Brodin (1)         Dubnyk (23-24)           MIN         1         1         1         3         11         5         8         - 24         1-3         3-6         Parise (1)         Dubnyk (27-28)           LA         1         0         0         1         1         2         8         12         1         2         3-3-6         Parise (1)         Dubnyk (27-28)           LA         0         1         1         0         2         8         12         1         2         3         0-1         2-4         Quick (40-42)         Quick (40-42)           MIN         1         1         0         3         14         4         5         4         0-2         1-2         4</td>	Opp.         1         2         3         0T         F         1         2         3         0T         T           LA         0         0         1         -         1         7         9         8         -         24           MIN         1         1         2         -         4         7         8         11         -         26           MIN         1         1         1         -         3         11         5         8         -         24           LA         0         1         1         0         2         8         12         11         2         33           MIN         0         1         1         0         3         14         14         9         5         42           Scoring By Period           1         2         3         0T         T         1         2         3         0T         T           LA         1         1         2         0         4         29         29         25         2         8         5	Opp.         1         2         3         0T         F         1         2         3         0T         T         Pla           LA         0         0         1         -         1         7         9         8         -         24         0           MIN         1         1         2         -         4         7         8         11         -         26         0           MIN         1         1         1         -         3         11         5         8         -         24         1           LA         0         1         1         0         2         8         12         11         2         33         0           MIN         0         1         1         0         2         8         12         11         2         33         0           MIN         0         1         1         0         3         14         14         9         5         42         0           Scoring By Period         1         2         3         0T         T         Plays           LA         1         1         2         4	Opp.         1         2         3         0T         F         1         2         3         0T         T         Plays           LA         0         0         1         -         1         7         9         8         -         24         0-4         MMIN         1         1         2         -         4         7         8         11         -         26         0-4         MIN         1         1         1         3         11         5         8         -         24         1-3         1         1         8         6         -         28         0-3         1         1         1         1         0         0         1         1         8         6         -         28         0-3         0-1         0         0         1         1         0         2         8         12         11         2         33         0-1         0         0         0         1         1         1         1         1         0         0         1         1         1         1         1         0         0         1         1         1         1         0         0         1	Opp.         Scoring By Period 1         Shots By Period 1         Period 2         Power Plays         Penalth Minut           LA         0         0         1         -         1         7         9         8         -         24         0-4         6-1!           MIN         1         1         2         4         7         8         11         -         26         0-4         6-1!           MIN         1         1         1         3         11         5         8         -         24         1-3         3-6           LA         1         0         0         1         1         4         8         6         -28         0-3         3-6           LA         0         1         1         0         2         8         12         11         2         33         0-1         2-4           MIN         0         1         1         0         3         14         14         9         5         42         0-2         1-2           Scoring By Period 1         2         3         0T         T         Power Plays (%)         Minut           LA         1         <	Opp.         Scoring By Period 1         Shots By Period 1         Power Plays         Power Plays         Penalties/Minutes           LA         0         0         1         -         1         2         3         0T         T         Plays         Minutes           MMN         1         1         2         -         4         7         8         11         -         26         0-4         6-15           MIN         1         1         1         3         11         5         8         -24         1-3         3-6           LA         1         0         0         1         1         4         8         6         -         28         0-3         3-6           LA         0         1         1         0         2         8         12         11         2         33         0-1         2-4           MIN         0         1         1         0         3         14         14         9         5         42         0-2         1-2         1-2           Scoring By Period 1         2         3         0T         T         Plays         9         Plays         Minutes	Scoring By Period   Shots By Period   Power Plays   Minutes   Game-Winni	Scoring By Period   Shots By Period   Power Penalties   Game-Winning	Scoring By Period         Shots By Period         Power Plays         Game-Winning Goaltender (Saves-Shots)           LA         0         0         1         2         3         0T         F         9         8         - 24         0-4         6-15         Brodin (1)         Campbell (22-24)           MIN         1         1         2         4         7         8         1         - 26         0-4         6-15         Brodin (1)         Dubnyk (23-24)           MIN         1         1         1         3         11         5         8         - 24         1-3         3-6         Parise (1)         Dubnyk (27-28)           LA         1         0         0         1         1         2         8         12         1         2         3-3-6         Parise (1)         Dubnyk (27-28)           LA         0         1         1         0         2         8         12         1         2         3         0-1         2-4         Quick (40-42)         Quick (40-42)           MIN         1         1         0         3         14         4         5         4         0-2         1-2         4

#### **SERIES NOTES**

2018-19: Minnesota swept its season series against Los Angeles with a 4-1 victory in the first contest at XCel Energy Center (10/25), a 3-1 win in the second contest at STAPLES Center (11/8) and a 3-2 shootout win in Saint Paul (1/15)...C Mikko Koivu led the Wild with four points (1-3=4)...LW Zach Parise (1-2=3) and D Ryan Suter (0-3=3) had three points apiece...G Devan Dubnyk went 2-0-0 with a 1.00 GAA and a .962 SV% in two starts...G Alex Stalock stopped 31-of-33 shots in the third meeting... C Jeff Carter, LW Kyle Clifford, LW Ilya Kovalchuk and D Jake Muzzin each scored a goal for the Kings...G Jack Campbell went 0-2-0 with a 2.05 GAA and a .915 SV% in two starts... G Jonathan Quick made 40 saves in the third meeting.

WILD LEADERS: Koivu leads Minnesota with 41 points (12-29=41) in 42 games against Los Angeles... Suter owns 25 points (1-24=25) in 46 contests... Parise has 19 points (7-12=19) in 26 matches... C Eric Staal owns 12 points (6-6=12) in 22 games.

WILD GOALIES: Dubnyk is 9-5-2 with a 2.33 GAA and a .926 SV% in 17 games (16 starts) vs. the Kings...G Alex Stalock is 1-2-1 with a 2.67 GAA and a .902 SV% in five games (four starts).

KINGS LEADERS: C Anze Kopitar leads the Kings with 34 points (11-23=34) in 45 matches against Minnesota...RW Dustin Brown has 26 points (12-14=26) in 47 games...Carter owns 22 points (11-11=22) in 30 contests...D Drew Doughty owns 21 points (3-18=21) in 36 matches.

KINGS GOALIES: Quick is 13-7-5 with a 2.53 GAA and a .901 SV% in 25 career starts vs. the Wild...Campbell is 0-2-0 with a 2.05 GAA and a .915 SV% in

CONNECTIONS: Los Angeles Head Coach Todd McLellan coached the Wild's prospects in Cleveland (2000-01) and Houston (2001-05)...D Derek Forbort hails from Duluth...C Blake Lizotte is a Lindstrom native and played two seasons at St. Cloud State University (2017-19).

FAST FACTS: Minnesota is 8-1-4 in the last 13 games against Los Angeles and 16-7-5 in its last 28 games against the Kings with 13 of those games decided in extra sessions... Minnesota is 16-4-5 in the last 25 contests played at Xcel Energy Center, including an active seven-game point streak since March 28, 2015 (6-0-1)... The Wild owns points in seven of its last nine games at STAPLES Center (4-2-3).

	2019-2020 MATCHUPS												
Sat. Tue.	10/26 11/12	Xcel Energy Center STAPLES Center	7:00 P.M. 9:30 P.M.	Sat.	3/7	STAPLES Center	3:00 P.M.						



### **MONTREAL CANADIENS**

### **NASHVILLE PREDATORS**



#### TEAM INFORMATION

	Bell Centre (21,302, 1996)
Mailing Address	1909 Avenue des Canadiens-de-Montreal
_	Montreal, Quebec H3B 5E8
Telephone	514.932.2582
	canadiens.com
Twitter	@CanadiensMTL
Founded	1909-10
Stanley Cup Titles	24; 1916, 1924, 1930, 1931, 1944, 1946,
1953, 1956	, 1957, <mark>1958, 1959, 1960</mark> , 1965, 1966, 1968,
1969, 197	1, 197 <mark>3, 1976, 1977</mark> , 1978, 1979, 1986, 1993
Colors	Red, White and Blue

#### **DIRFCTORY**

Owner, President and CEO		Geoff Molson
<b>Executive Vice President/General</b>	Manager	Marc Bergevin
Head Coach		Claude Julien
Associate Coach		Kirk Muller
Assistant Coach		Dominique Ducharme
Assistant Coach		Luke Richardson
Goaltending Coach		Stephane Waite

#### **WILD vs. MONTREAL CANADIENS**

2018-19 Wild Record: 2-0-0 (1-0-0 at Xcel Energy Center, 1-0-0 at Montreal)

All-Time Wild Record: 14-6-3 (8-2-1 at Xcel Energy Center, 6-4-2 at Montreal)

		Sco	oring	g By	Pe	riod	Sh	ots	By I	Period	Power	Penalties/	Game-Winning		
Date	Opp.	1	2	3	OT	F	1	2	3	OT T	Plays	Minutes	Goal	(Saves-Shots)	Attn.
	MTL	0	0	1	-	1	6	14	10	- 30	0-1	7-33		NIEMI (16-23); Price (9-9)	
12/11	MIN	1	4	2	_	7	9	8	15	- 32	4-4	3-17	Dumba (1)	Dubnyk (29-30)	*18,681
	MIN	0	0	1	-	1	9	5	11	- 25	0-3	7-25	Granlund (4)	Dubnyk (32-32)	
1/7	MTL	0	0	0	_	0	11	11	10	- 32	0-3	6-26		Price (24-25)	20,601
		Sco	ring	g By	Pe	riod	Sh	ots	By I	Period	Power	Penalties/		Go:	altenders
TOTAL	S	1	2	3	OT	F	1	2	3	OT T	Plays (%)	Minutes		(Record, Sav	es-Shots)
	MTL	0	0	1	_	1	17	25	20	- 62	0-4 (0.00)	13-59		Niemi (0-1-0, 16-23); Price (0-1-	0, 33-34)
	MIN	1	4	3	-	8	18	13	26	- 57	4-7 (57.1)	10-42		Dubnyk (2-0-	0, 61-62)

#### **SERIES NOTES**

2018-19: The Wild earned a 7-1 victory in its first season meeting against the Canadiens at Xcel Energy Center (12/11) and a 1-0 shutout win in the second meeting at Bell Centre (1/7)...RW Mikael Granlund led Minnesota with four points (1-3-4)...LW Zach Parise recorded three points (1-2-3)...D Matt Dumba (2-0-2), D Jared Spurgeon (1-1=2) and D Ryan Suter (0-2=2) tallied two points apiece...G Devan Dubnyk went 2-0-0 with a 0.50 GAA, a .984 SV% and one shutout in two starts...D Jeff Petry scored the lone goal for Montreal...G Antti Niemi recorded the loss in the first game, stopping 16-of-23 shots...G Carey Price went 0-1-0 with a 0.84 GAA and a .971 SV% in two games.

WILD LEADERS: C Eric Staal leads Minnesota with 44 points (22-22=44) in 48 games against Montreal...Parise has 28 points (15-13=28) in 34 contests... LW Marcus Foligno owns 12 points (5-7=12) in 26 contests... Suter has 11 points (2-9=11) in 17 games.

WILD GOALIES: Dubnyk is 9-1-1 with a 1.90 GAA, a .939 SV% and two shutouts in 11 career starts vs. the Canadiens...G Alex Stalock earned a shutout win in his sole career action, stopping all 20 shots faced (3/2/15).

CANADIENS LEADERS: D Shea Weber leads Montreal with 25 points (6-19=25) in 45 games against Minnesota...RW Brendan Gallagher owns six points (4-2=6) in nine contests...RW Joel Armia has six points (3-3=6) in 10 matches.

CANADIENS GOALIES: Price is 4-7-0 with a 2.96 GAA and a .893 SV% in 12 games (11 starts) vs. the Wild...G Keith Kinkaid is 1-0-0 with a 5.10 GAA and a .842 SV% in three games (two starts)...G Charlie Lindgren stopped 32-of-34 shots to earn the loss in his sole career action (11/9/17).

CONNECTIONS: Minnesota Wild Assistant General Manager Tom Kurvers was selected by Montreal in the seventh round (145th overall) of the 1981 NHL Entry Draft and collected 75 points (17-58=75) and 66 PIM in 138 games with the Canadiens in parts of three seasons (1984-1987)...Wild Amateur Scout Guy Lapointe helped the Canadiens win six Stanley Cups and his jersey (#5) was retired by Montreal on Nov. 18, 2014...D Greg Pateryn totaled 13 points (2-11=13) and 53 PIM in 82 games with Montreal (2012-2017)...D Christan Folin skated in 118 games with Minnesota, collecting 23 points (4-19=23) and 50 PIM in four seasons (2013-17)...Lindgren hails from Lakeville and played three seasons at St. Cloud State University (2013-16)...D Mike Reilly collected 18 points (4-14=18) in 84 games with Minnesota (2015-18) and played three seasons at the University of Minnesota (2012-15).

FAST FACTS: Minnesota is on a nine-game win streak against Montreal (12/3/14-1/7/19), outscoring the Canadiens, 36-10...The current nine-game win streak ties the franchise record for longest winning streak vs. a NHL opponent....Minnesota has won each of the last six games played at Xcel Energy Center (11/1/13-12/11/18) and the last four games played at Bell Centre (3/12/16-1/7/19).

	2019-2020 MATCHUPS													
Thur.	10/17	Bell Centre	6:00 P.M.	Sun.	10/20	Xcel Energy Center	4:00 P.M.							

#### TEAM INFORMATION

Home Ice (Cap., Built)	Bridgestone Arena (17,159, 1996)
Mailing Address	501 Broadway
	Nashville, TN 37203
Telephone	615.770.2000
Website	nashvillepredators.com/
Twitter	@PredsNHL
Founded	1998-99
Stanley Cup Titles	None None
Colors	Navy Blue. Predators Gold and White

#### DIRECTORY

,	Herbert Fritch
	David Poile
	Peter Laviolette
	Kevin McCarthy
Assistant Coach	 Dan Lambert
Assistant Coach	Dan Muse
Goaltending Coach	Ben Vanderklok

Dubnyk (0-1-1, 39-44); Stalock (0-1-1, 65-70)

#### WILD vs. NASHVILLE PREDATORS

2018-19 Wild Record: 0-2-2 (0-1-1 at Xcel Energy Center, 0-1-1 at Nashville)

All-Time Wild Record: 33-31-11 (20-13-5 at Xcel Energy Center, 13-18-6 at Nashville)

35 44 39 1 119 1-13 (7.7)

		Sco	ring	g By	/ Pe	riod	Sh	ots l	By I	Period	Po	wer	Pena	lties/	Game-	Winning	g		Goalt	tender	
Date	Opp.	1	2	3	OT	F	1	2	3	OT T	PI	lays	Minu	utes	Goal				(Saves-	Shots)	Attn.
	MIN	1	1	0	_	2	9	11	11	- 31	1	L-4	4-	11					Stalock (2	24-27)	
10/15	NSH	1	2	1	_	4	11	10	7	- 28	1	1-3	5-	13	Forsber	g (1)			Rinne (2	29-31)	*17,165
	NSH	1	0	1	0	3	8	18	14	3 43	C	)-2	2-	-4					Saros (2	24-26)	
3/3	MIN	0	2	0	0	2	9	14	3	0 26	0	)-2	2-	-4				:	Stalock (4	41-43)	*18,885
	MIN	1	1	2	0	4	12	6	14	1 33	C	)-4	1-	-2					Dubnyk (2	21-25)	
3/5	NSH	1	1	2	0	5	9	8	8	0 25	1	-1	4-	-8					Rinne (2	29-33)	*17,668
	NSH	1	0	0	-	1	7	7	5	- 19	C	)-3	6-	15					Saros (2	29-29)	
3/25	MIN	0	0	0	_	0	5	13	11	- 29	0	)-3	6-	15					Dubnyk (1	18-19)	*18,833
		Sco	ring	g By	/ Pe	riod	Sh	ots	Ву I	Period	Po	wer	Pena								altenders
TOTAL	S	1	2	3	OT	F	1	2	3	OT T	Play	ıs (%)	Minu	utes					(Reco	rd, Savı	es-Shots)
	NSH	4	3	4	0	13	35	43	34	3 115	2-9	(22.2)	17-	-40			Rinne (2-0	0-0, 58-	64); Saro	s (2-0-	0, 53-55)

#### **SERIES NOTES**

2018-19: Minnesota went 0-2-2 in four season meetings against Nashville...The Wild fell in its first meeting, 4-2, at Bridgestone Arena (10/15), earned a point in its second meeting with a 3-2 shootout loss at Xcel Energy Center (3/3), collected another point in its third meeting, with a 5-4 shootout loss in Nashville (3/5) and dropped the fourth meeting, 1-0, in Saint Paul (3/25)...LW Zach Parise led the team with three assists...LW Kevin Fiala (2-0=2), C Mikko Koivu (1-1=2) and C Eric Staal (0-2=2) had two points apiece...G Alex Stalock went 0-1-1 with 2.44 GAA and a .929 SV% in two starts...G Devan Dubnyk went 0-1-1 with a 2.46 GAA and a .886 SV% in two starts...RW Viktor Arvidsson (1-2=3), C Rocco Grimaldi (0-3=3), C Ryan Johansen (1-2=3) and D P.K. Subban (0-3=3) led the Predators with three points each...G Pekka Rinne went 2-0-0 with a 2.88 GAA and a .906 SV% in two starts...G Juuse Saros went 2-0-0 with a 0.96 GAA and a .964 SV% in two starts.

WILD LEADERS: Koivu leads the Wild with 43 points (9-34=43) in 48 matches vs. Nashville...Parise has 24 points (13-11=24) in 30 games...Staal owns 21 points (8-13=21) in 27 contests...D Ryan Suter has 18 points (2-16=18) in 31 matches.

WILD GOALIES: Dubnyk is 13-7-4 with a 2.16 GAA, a .928 SV% and two shutouts in 25 games (24 starts) against the Predators...Stalock is 0-4-1 with a 2.80 GAA and a .918 SV% in five starts.

PREDATORS LEADERS: C Matt Duchene leads the Predators with 21 points (7-14=21) in 43 contests vs. Minnesota...D Dan Hamhuis has 20 points (6-14=20) in 53 games...Johansen owns 18 points (5-13=18) in 26 matches...LW Filip Forsberg has 15 points (11-4=15) in 23 games...D Roman Josi owns 15 points (9-6=15) in 31 matches...RW Craig Smith owns 15 points (8-7=15) in 35 contests.

PREDATORS GOALIES: Rinne is 18-12-4 with a 2.45 GAA, a .913 SV% and four shutouts in 35 games (33 starts) against the Wild...Saros is 3-0-0 with a 0.65 GAA, a .976 SV% and two shutouts in three starts.

CONNECTIONS: Dubnyk went 0-1-1 with a 4.35 GAA and a .850 SV% in two starts with Nashville (2013-14)...RW Ryan Hartman recorded 26 points (13-13=26) in 85 games in parts of two seasons with the Predators (2017-19)...D Brad Hunt skated in three games with Nashville during the 2016-17 campaign...LW Kevin Fiala was selected by the Predators in the first round (11th overall) of the 2014 NHL Entry Draft and collected 97 points (45-52=97) in 204 games in five seasons (2014-19)...Suter was selected seventh overall by Nashville in the 2003 NHL Entry Draft and scored 238 points (38-200=238) and 396 PIM in 542 games before signing with the Wild as a free agent (7/4/12)...Suter ranks sixth on Nashville's all-time list in assists and in plus/minus rating (plus-43), seventh in games played and is T-12th in points...RW Mikael Granlund tallied 317 points (93-224=317) in 461 games during seven seasons (2012-19) with Minnesota after being selected by the Wild in the first round (ninth overall) of the 2010 NHL Entry Draft.

FAST FACTS: The Wild has points in nine of its last 14 games against the Predators (6-5-3)... Minnesota is 8-5-2 in its last 15 games at Xcel Energy Center.

	2019-2020 MATCHUPS												
Thur.	10/3	Bridgestone Arena	7:00 P.M.	Sun.	3/15	Xcel Energy Center	6:30 P.M.						
Thur. Tue.	10/24 3/3	Bridgestone Arena Xcel Energy Center	7:00 P.M. 7:00 P.M.	Sat.	4/4	Bridgestone Arena	7:00 P.M.						



### **NEW JERSEY DEVILS**

### **NEW YORK ISLANDERS**



#### TEAM INFORMATION

Home Ice (Cap., Built).	Prudential Center (16,514, 2007)
Mailing Address	25 Lafayette Street
	Newark, NJ 07102
Telephone	
Website	newjerseydevils.com
Twitter	@NJDevils
Founded	1974-75 (Relocated from Colorado in 1982)
Stanley Cup Titles	3; 1995 <mark>, 2000, 2003</mark>
Colors	Red, Black and White

#### **DIRFCTORY**

DILLUTUIT	
	Josh Harris
Owner/Vice Chairman/ Alt. Govern	or David Blitzer
CEO & Alt. Governor	Scott O'Neil
General Manager	Ray Shero
Head Coach	John Hynes
Assistant Coach	Alain Nasreddine
Assistant Coach	Rick Kowalsky
Assistant Coach	Mike Grier
Goaltending Coach	Roland Melanson

#### **WILD vs. NEW JERSEY DEVILS**

2018-19 Wild Record: 1-0-1 (0-0-1 at Xcel Energy Center, 1-0-0 at New Jersey)
All-Time Wild Record: 7-9-8 (4-4-4 at Xcel Energy Center, 3-5-4 at New Jersey)

								5 W						-,	, ,		
Scoring By Period Shots By Perio								ots	By I	Period	F	Power	Pena	Ities/	Game-Winning	Goaltender	
Date	Opp.	1	2	3	OT	F	1	2	3	OT T		Plays	Min	utes	Goal	(Saves-Shots)	Attn.
	MIN	1	2	1	-	4	12	11	10	- 33		1-3	3-	-9	Eriksson Ek (1)	Dubnyk (16-18)	
2/9	NJ	1	0	1	_	2	7	6	5	- 18		0-2	4-	11		Schneider (29-33)	15,783
	NJ	0	2	2	1	5	7	13	7	1 28		1-4	2-	-4	Hischier (3)Kinkaid (13	3-17); SCHNEIDER (15-15)	
2/15	MIN	2	2	0	0	4	12	9	8	3 32		1-2	4-	-8		Dubnyk (23-28)	*19,041
		Sco	ring	g By	Pe	riod	Sh	ots	By I	Period	F	ower	Pena	lties/		Go	altenders
TOTAL	S	1	2	3	OT	F	1	2	3	OT T	Pla	ays (%)	Min	utes		(Record, Sav	es-Shots)
	NJ	1	2	3	1	7	14	19	12	1 46	1-6	6 (16.7)	6-	15	Kinkaid (0-0-	0, 13-17); Schneider (1-1-	0, 44-48)
	MIN	3	4	1	0	8	24	20	18	3 65	2-	5 (40.0)	7-	17		Dubnyk (1-0-	1, 39-46)

#### **SERIES NOTES**

2018-19: Minnesota won the first season meeting, 4-2, against New Jersey at Prudential Center (2/9) and earned a point in the second season meeting with a 5-4 overtime loss at Xcel Energy Center (2/15)...LW Marcus Foligno (1-2=3) and D Ryan Suter (0-3=3) led the Wild with three points each...C Joel Eriksson Ek (2-0=2), D Brad Hunt (1-1=2) and RW Luke Kunin (1-1=2) tallied two points apiece...G Devan Dubnyk went 1-0-1 with a 3.41 GAA and a .848 SV% in two starts...LW Jesper Bratt led the Devils with three points (1-2=3)...D Will Butcher (1-1=2), C Nico Hischier (1-1=2) and RW Kyle Palmieri (1-1=2) registered two points each...G Cory Schneider went 1-1-0 with a 2.59 GAA and a .917 SV% in two games (one start)...G Keith Kinkaid stopped 13-of-17 shots in relief in the second meeting.

WILD LEADERS: C Eric Staal leads the Wild with 27 points (8-19=27) in 52 matches against the Devils...RW Mats Zuccarello has 20 points (6-14=20) in 27 contests...Suter owns 14 points (1-13=14) in 19 games...C Mikko Koivu has 12 points (2-10=12) in 16 matches...D Jared Spurgeon owns 11 points (3-8=11) in 12 contests.

WILD GOALIES: Dubnyk is 2-1-4 with a 3.52 GAA and a .875 SV% in eight starts vs. New Jersey...G Alex Stalock is 2-1-0 with a 3.01 GAA and a .907 SV% in three starts.

**DEVILS LEADERS:** D **P.K. Subban** leads the Devils with 21 points (8-13=21) in 20 games against the Wild...RW **Wayne Simmonds** has 19 points (7-12=19) in 28 contests...LW **Taylor Hall** owns 15 points (6-9=15) in 22 matches...Palmieri owns 12 points (4-8=12) in 16 games.

DEVILS GOALIES: Schneider is 13-7-0 with a 2.35 GAA and a .915 SV% in 21 games (19 starts) vs. Minnesota...G MacKenzie Blackwood has not faced the Wild.

CONNECTIONS: Wild General Manager Bill Guerin was selected by New Jersey in the first round (fifth overall) in the 1989 NHL Entry Draft...He collected 214 points (108–106–214) in 380 career games in seven seasons (1991–98), winning the Stanley Cup with the Devils in 1995...Minnesota Assistant General Manager Tom Kurvers skated in 131 games with the Devils, totaling 100 points (21–79–100) and 84 PIM in parts of three seasons (1987–1990)...LW Zach Parise was selected 17th overall by New Jersey in the 2003 NHL Entry Draft and totaled 410 points (194–216–410) in 502 games with the Devils.

FAST FACT: Minnesota is 6-4-4 in its last 14 games against New Jersey, including an active four-game point streak (2-0-2)...Subban became the first defenseman to record a hat trick vs. Minnesota (3/20/11).

	2019-2020 MATCHUPS													
Tue.	11/26	Prudential Center	6:00 P.M.	Thur.	3/26	Xcel Energy Center	7:00 P.M.							

#### **TEAM INFORMATION**

Home Ice (Cap., Built)	Barclays Center (15,795,	2012)
	Nassau Coliseum (13,900,	1971)
Mailing Address	200 Merric	k Ave.
	East Meadow, NY 1	1554
Telephone	516.441	.0070
Website	newyorkislander	s.com
Twitter	@NYIsla	nders
Founded	197	72-73
Stanley Cup Titles	4; 1980, 1981, 1982,	1983
Colors	Royal Blue and O	range

#### DIRECTORY

Owner & Governor	Scott Malkin
Owner & Alt. Governor	Jon Ledecky
Owner & Alt. Governor	Charles B. Wang
President of Hockey Ops./General Manager	Lou Lamoriello
Head Coach	Barry Trotz
Associate Coach	Lane Lambert
Assistant Coach	John Gruden
Assistant Coach	Scott Gomez
Goaltending Coach	Piero Greco

#### **WILD vs. NEW YORK ISLANDERS**

2018-19 Wild Record: 0-1-1 (0-0-1 at Xcel Energy Center, 0-1-0 at New York)

All-Time Wild Record: 14-10-2 (8-3-2 at Xcel Energy Center, 6-7-0 at New York)

		Sco	ring	g By	Per	riod	Sh	ots	By I	Peri	od	Power	Penalties/	Game-Winnin	g	Goaltender	
Date	Opp.	1	2	3	OT	F	1	2	3	OT	T	Plays	Minutes	Goal		(Saves-Shots)	Attn.
	MIN	0	1	0	_	1	9	6	12	_	27	1-3	6-12			Dubnyk (32-34)	
2/10	NYI	1	1	0	_	2	15	10	9	-	34	1-6	3-6	Toews (2)		Greiss (26-27)	13,825
	NYI	1	1	0	1	3	9	3	7	1	20	1-2	6-12	Nelson (3)		Greiss (32-34)	
3/17	MIN	1	0	1	0	2	4	16	14	0	34	2-6	2-4		(R)	Stalock (17-20)	*18,696
		Sco	ring	g By	Per	riod	Sh	ots	By I	Peri	od	Power	Penalties/			Goa	altenders
TOTAL	.S	1	2	3	OT	F	1	2	3	OT	T	Plays (%)	Minutes			(Record, Save	es-Shots)
	NYI	2	2	0	1	5	24	13	16	1	54	2-8 (25.0)	9-18			Greiss (2-0-	0, 58-61)
	MIN	1	1	1	0	3	13	22	26	0	61	3-9 (33.3)	8-16	Dı	ubnyk (0-1-0,	32-34); Stalock (0-0-	1, 17-20)

#### **SERIES NOTES**

2018-19: Minnesota fell in its first season meeting against New York, 2-1, at Barclays Center (2/10) and earned a point in its second season meeting with a 3-2 overtime loss at Xoel Energy Center (3/17)... LW Ryan Donato (0-2=2) and LW Zach Parise (1-1=2) each led the Wild with two points... G Devan Dubnyk made 32 saves in the first contest... G Alex Stalock stopped 17-of-20 shots in the second contest... C Mathew Barzal (0-2=2), C Brock Nelson (1-1=2) and D Devon Toews led the Islanders with two points apiece... G Thomas Greiss went 2-0-0 with a 1.49 GAA and a .951 SV% in two starts.

WILD LEADERS: C Eric Staal leads the Wild with 50 points (24-26=50) in 52 contests vs. the Islanders...Parise owns 47 points (21-26=47) – his most against any NHL team – in 52 games...RW Mats Zuccarello has 15 points (4-11=15) in 31 matches...C Mikko Koivu owns 14 points (3-11=14) in 15 contests...D Ryan Suter has 10 points (1-9=10) in 18 games.

WILD GOALIES: Dubnyk is 5-5-0 with a 3.07 GAA and a .909 SV% in 10 career starts against New York...Stalock is 0-2-2 with a 2.99 GAA and a .899 SV% in four games (three starts).

ISLANDERS LEADERS: C Jordan Eberle leads the Islanders with 22 points (7-15=22) in 30 games vs. the Wild...LW Andrew Ladd has 19 points (5-14=19) in 33 matches...D Nick Leddy owns 13 points (3-10=13) in 25 contests...RW Josh Bailey has 11 points (2-9=11) in 17 games.

ISLANDERS GOALIES: Greiss is 5-3-0 with a 2.51 GAA and a .917 SV% in eight career starts against Minnesota...G Semyon Varlamov is 12-13-1 with a 2.28 GAA, a .927 SV% and one shutout in 27 games (26 starts).

**CONNECTIONS:** Minnesota General Manager **Bill Guerin** tallied 80 points (39-41=80) and 128 PIM in 142 games with the Islanders in two seasons (2007-09)...Wild Assistant General Manager **Tom Kurvers** recorded 134 points (26-108=134) and 115 PIM in 192 games with New York in three seasons (1991-94)...Wild Assistant Coach **Darby Hendrickson** skated in 16 games with the Islanders in 1995-96...**D Jared Spurgeon** was drafted by New York in the sixth round of the 2008 NHL Entry Draft (156th overall)...RW **Cal Clutterbuck** was selected by Minnesota in the third round of the 2006 NHL Entry Draft (72nd overall) and collected 110 points and 1,457 hits in 346 contests with the Wild (2007-13)...Leddy is a native of Eden Prairie and was selected by the Wild in the first round (16th overall) of the 2009 NHL Entry Draft...LW **Anders Lee** hails from Edina and Nelson is from Warroad.

FAST FACTS: The Wild is 6-4-1 in its last 11 matches against the Islanders, outscoring New York 30-16 in the six wins...Thirteen of the 26 all-time meetings with the Islanders have been decided by one goal (7-4-2), including eight of the 13 matches at Xcel Energy Center (5-1-2).

2019-2020 MATCHUPS												
Sun.	12/29	Xcel Energy Center	5:00 P.M.	Tue.	3/31	Nassau Coliseum	6:00 P.M.					



### **NEW YORK RANGERS**

### **OTTAWA SENATORS**



#### TEAM INFORMATION

Home Ice (Cap., Built)	Madison Square Garden (18,006, 1968)
Mailing Address	2 Pennsylvania Plaza, 14th Floor
	New York, NY 10121
	212.465.6486
Website	newyorkrangers.com
Twitter	@NYRangers
Founded	1926-27
Stanley Cup Titles	4; 1928, 1933, 1940, 1994
Colors	Rlue Red and White

#### **DIRFCTORY**

DITIEUTUTT	
Executive Chairman	James L. Dolan
President	John Davidson
General Manager	Jeff Gorton
Head Coach	David Quinn
Assistant Coach	Greg Brown
Assistant Coach	David Oliver
Assistant Coach	Lindy Ruff
Assistant Coach/Goaltending Coach	Benoit Allaire

#### **WILD vs. NEW YORK RANGERS**

2018-19 Wild Record: 2-0-0 (1-0-0 at Xcel Energy Center, 1-0-0 at New York) All-Time Wild Record: 12-13-1 (7-6-1 at Xcel Energy Center, 5-7-0 at New York)

Орр.	Sco 1					Sh 1	ots 2	By Period 3 OT T	Power Plays	Penalties/ Minutes	Game-Winning Goal		Goaltender (Saves-Shots)	Attn.
MIN	1	1	2	_	4	10	13	12 - 35	1-1	2-6	Granlund (5)		Dubnyk (33-34)	
NYR	0	1	0	_	1	8	14	12 - 34	1-3	1-2			Lundqvist (31-34)	17,271
NYR	1	0	1	_	2	11	6	11 - 28	0-2	4-8		B	Lundqvist (41-45)	
MIN	2	1	2	_	5	18	13	15 - 46	1-3	3-6	Staal (6)	U	Dubnyk (26-28)	*18,844
	Sco	ring	g By	Pe	riod	Sh	ots	By Period	Power	Penalties/			Goa	altenders
	1	2	3	OT	F	1	2	3 OT T	Plays (%)	Minutes			(Record, Sav	es-Shots)
NYR	1	1	1	_	3	19	20	23 - 62	1-5 (20.0)	5-10			Lundqvist (0-2-	0, 72-79)
MIN	3	2	4	-	9	28	26	27 - 81	2-4 (50.0)	5-12			Dubnyk (2-0-	0, 59-62)
	MIN NYR NYR MIN	Opp.         1           MIN         1           NYR         0           NYR         1           MIN         2           Sco           1           NYR         1	Opp.         1         2           MIN         1         1           NYR         0         1           NYR         1         0           MIN         2         1           Scoring           1         2           NYR         1         1	Opp.         1         2         3           MIN         1         1         2           NYR         0         1         0           NYR         1         0         1           MIN         2         1         2           Scoring By 1         2         3           NYR         1         1         1	Opp.         1         2         3         OT           MIN         1         1         2         -           NYR         0         1         0         -           NYR         1         0         1         -           MIN         2         1         2         -           Scoring By Pe 1         2         3         0T           NYR         1         1         1         -	MIN 1 1 2 - 4 NYR 0 1 0 - 1 NYR 1 0 1 - 2 MIN 2 1 2 - 2 MIN 2 1 2 - 5  Scoring By Period 1 2 3 0T F NYR 1 1 1 - 3	Opp.         1         2         3         0T         F         1           MIN         1         1         2         -         4         10           NYR         0         1         0         -         1         8           NYR         1         0         1         -         2         1           MIN         2         1         2         -         5         1           Scoring By Period 12         Sh           1         2         3         0T         F         1           NYR         1         1         1         -         3         19	Opp.         1         2         3         OT         F         1         2           MIN         1         1         2         -         4         10         13           NYR         0         1         0         -         1         8         14           NYR         1         0         1         -         2         11         6           MIN         2         1         2         -         5         18         13           Social By Period Stots         1         2         3         0T         F         1         2           NYR         1         1         1         -         3         19         20	Opp.         1         2         3         0T         F         1         2         3         0T         T           MIN         1         1         2         -         4         10         13         12         -         35           NYR         0         1         0         -         1         8         14         12         -         34           NYR         1         0         1         -         2         18         13         15         -         46           Scoring By Period           1         2         3         0T         T         1         2         3         0T         T           NYR         1         1         1         -         3         19         20         23         -         62	Scoring By Period   Shots By Period   Power   Plays	Scoring By Period   Shots By Period   Power Plays   Penalties	Scoring By Period   Shots By Period   Power Plays   Minutes   Game-Winning	Scoring By Period   Shots By Period   Power Plays   Minutes   Game-Winning Goal	Scoring By Period   Shots By Period   Power   Penalties   Game-Winning   Goaltender (Saves-Shots)

#### SERIES NOTES

2018-19: Minnesota won both of its season meetings against New York, 4-1 at Madison Square Garden (2/21) and 5-2 at Xcel Energy Center (3/16)... LW Ryan Donato led the Wild with four points (2-2-4)...LW Zach Parise (1-2-3) and C Eric Staal (1-2-3) owned three points each... G Devan Dubnyk went 2-0-0 with a 1.50 GAA and a .952 SV% in two starts...RW Pavel Buchnevich (2-0-2) and D Tony DeAngelo (0-2-2) led the Rangers with two points apiece... G Henrik Lundqvist went 0-2-0 with a 3.56 GAA and a. 913 SV% in two starts.

WILD LEADERS: Parise leads the Wild with 42 points (17-25=42) in 54 contests vs. the Rangers... Staal has 37 points (14-23=37) in 52 matches... C Victor Rask owns nine points (4-5=9) in 17 games.

WILD GOALIES: Dubnyk is 5-3-0 with a 2.14 GAA and a .925 SV% in eight starts against New York...G Alex Stalock earned the loss in his sole career action, stopping 25-of-29 shots (10/19/14).

RANGERS LEADERS: LW Artemi Panarin leads New York with 12 points (4-8=12) in 13 games vs. the Wild...D Jacob Trouba owns eight points (2-6=8) in 22 contests...D Brendan Smith has seven points (2-5=7) in 11 matches...LW Chris Kreider has six points (4-2=6) in 11 games...C Mika Zibanejad owns six points (4-2=6) in 12 contests.

RANGERS GOALIES: Lundqvist is 6-7-0 with a 3.25 GAA and a .885 SV% in 14 games (13 starts) against Minnesota...G Alexandar Georgiev earned the loss in his first career action against the Wild, making 33 saves (2/23/18).

CONNECTIONS: Staal skated in 20 games with New York during the 2015-16 campaign, totaling six points (3-3=6) and is the older brother of Rangers D Marc Staal...RW Mats Zuccarello skated in 509 games with New York, recording 352 points (113-239=352) in nine seasons (2010-19)...Rangers Hockey Consultant Doug Risebrough served as the Wild's General Manager from 2000-09...D Brady Skjei (Lakeville) is a Minnesota native and played three seasons at the University of Minnesota (2012-15).

FAST FACTS: Minnesota is on a four-game win streak against New York...The Wild is 7-4-0 in its last 11 games against the Rangers in Saint Paul, with six of those games decided by one goal...Minnesota has scored 22 goals in its five wins at Madison Square Garden and 12 goals in its seven losses.

			2019-2020	MATC	HUPS		
Mon.	11/25	Madison Square Garden	6:00 P.M.	Thur.	2/13	Xcel Energy Center	7:00 P.M.

#### **TEAM INFORMATION**

Home Ice (Cap., Built)	Canadian Tire Centre (18,646, 1996)
Mailing Address	1000 Palladium Drive
	Ottawa, Ontario K2V 1A5
Telephone	613.5 <mark>99.0100</mark>
Website	ottawasenators.com
Twitter	@Senators
Founded	1992-93
Stanley Cup Titles	None
Colors	Red, Gold, White and Black

#### DIRECTORY

Owner, Governor & Chairman	Eugene Melnyk
General Manager	Pierre Dorion
Head Coach	DJ Smith
Associate Coach	Jack Capuano
Assistant Coach	Davis Payne
Assistant Coach	Bob Jones
Goaltending Coach	Pierre Groulx

#### **WILD vs. OTTAWA SENATORS**

2018-19 Wild Record: 2-0-0 (1-0-0 at Xcel Energy Center, 1-0-0 at Ottawa)

All-Time Wild Record: 10-9-4 (5-5-2 at Xcel Energy Center, 5-4-2 at Ottawa)

Date	Орр.	Sco 1			Peri OT		Shot 1 2		,	eriod T T		Power Plays		nalties/ inutes	Game- Goal	Winnin	g		(	Goaltende Saves-Shots	-	Attn.
	OTT	0	1	3	_	4	4 1	0 1	3 -	- 27	1	0-4		4-8		-3			And	erson (28-33	)	
11/21	MIN	2	2	2	_	6	15 1	1	8 -	- 34		2-4		5-10	Staal (	2)	D	ubnyk (22	2-26); \$	STALOCK (1-1	) *19	9,035
	MIN	0	3	1	_	4	8 1	3	5 -	- 26		0-3		2-4	Parise	(3)		•	Dı	ubnyk (24-27	)	
1/5	0TT	1	1	1	_	3	15 4		8 -	- 27		0-2		3-6		-	TM		Ni	ilsson (22-26	) 14	4,124
		Sco	ring	g By	Peri	od	Shot	s B	у Ре	eriod		Power	Per	nalties/						G	oalter	nders
TOTALS	S	1	2	3	OT	F	1 2	2	3 0	ΤT	P	ays (%)	M	inutes						(Record, Sa	ves-S	hots)
	0TT	1	2	4	_	7	19 1	4 2	21 -	- 54	0-	6 (0.00)		7-14		And	erso	n (0-1-0,	28-33)	; Nilsson (0-	1-0, 22	2-26)
	MIN	2	5	3	- 1	10	23 2	4 1	3 -	- 60	2-	7 (28.6)		7-14			Dub	nyk (1-0-	0, 46-5	53); Stalock (	1-0-0,	, 1-1)

#### **SERIES NOTES**

2018-19: Minnesota won both season meetings against Ottawa, 6-4, at Xcel Energy Center (11/21) and, 4-3, at Canadian Tire Centre (1/5)...RW Mikael Granlund (0-4=4) and LW Zach Parise (1-3=4) led the Wild with four points each...LW Jordan Greenway (2-1=3) and C Eric Staal (2-1=3) tallied three points apiece...G Devan Dubnyk went 1-0-0 with a 3.73 GAA and a .868 SV% in two starts...G Alex Stalock earned the win, making one save in relief in the first meeting...LW Zach Smith led the Senators with three assists...D Christian Jaros recorded two points (1-1=2)...G Craig Anderson stopped 28-of-33 shots in the first game...G Anders Milsson made 22 saves in the second game.

WILD LEADERS: Staal leads the Wild with 47 points (19-28=47) in 49 matches vs. the Senators...Parise owns 30 points (10-20=30) in 31 contests...RW Mats Zuccarello has 13 points (5-8=13) in 15 matches...D Ryan Suter owns 13 points (4-9=13) in 18 games.

WILD GOALIES: Dubnyk is 3-1-1 with a 2.69 GAA and a .896 SV% in seven games (six starts) against Ottawa...Stalock is 5-1-1 with a 2.44 GAA and a .918 SV% in seven games (six starts).

SENATORS LEADERS: RW Bobby Ryan leads the Senators with 26 points (11-15=26) in 31 games vs. the Wild...LW Mikkel Boedker owns 14 points (6-8=14) in 29 contests...C Artem Anisimov has eight points (3-5=8) in 25 matches.

SENATORS GOALIES: Anderson is 6-10-3 with a 3.09 GAA, a .897 SV% and one shutout in 20 games (19 starts) against Minnesota...Nilsson is 1-5-0 with a 3.36 GAA and a .876 SV% in six games...G Joev Daccord has not faced the Wild.

CONNECTIONS: RW Tyler Ennis collected 22 points (8-14=22) in 73 games with Minnesota during the 2017-18 season

**FAST FACTS:** Minnesota has earned points in 10 of its last 13 contests against Ottawa (8-3-2) dating back to Oct. 11, 2011, including a 4-1-2 record in its last seven games at Canadian Tire Centre...The Wild has won four of its last five meetings at Xcel Energy Center (4-1-0).

		201	19-2020 M	ATCH	UPS		
Mon. 10	'14 Canadi	an Tire Centre 1	2:00 P.M. F	Fri. 1	11/29	Xcel Energy Center	3:00 P.M.



### PHILADELPHIA FLYERS

### PITTSBURGH PENGUINS



#### TEAM INFORMATION

Home Ice (Cap., Built)	Wells Fargo Center (19,306, 1996)
Mailing Address	3601 South Broad Street
	Philadelphia, PA 19148
Telephone	
Website	philadelphiaflyers.com
Twitter	@NHLFlyers
Founded	1967-68
Stanley Cup Titles	2; 1974, 1975
Colors	Orange, Black and White

#### DIRECTORY

Chairman & CEO	Dave Scott
President	Valerie Camillo
President of Hockey Ops. & General Manager	Chuck Fletcher
Head Coach	Alain Vigneault
Assistant Coach	Michel Therrien
Assistant Coach	lan Laperriere
Assistant Coach	Mike Yeo
Goaltending Coach	Kim Dillabaugh

#### WILD vs. PHILADELPHIA FLYERS

2018-19 Wild Record: 0-2-0 (0-1-0 at Xcel Energy Center, 0-1-0 at Philadelphia) All-Time Wild Record: 8-15-2 (4-5-2 at Xcel Energy Center, 4-10-0 at Philadelphia)

		Scn	rinc	r Rv	Pe	riod	Sh	nts	Rv I	Period	Power	Penalties/	Game-Winning	Goaltender	
Date	Opp.	1	2	, ,	OT				•	OT T	Plays	Minutes	Goal	(Saves-Shots)	Attn.
	MIN	2	1	1	(-1	4	12	12	14	- 38	1-3	6-12	DUBN	YK (15-20); Stalock (5-6)	
1/14	PHI	2	3	2	Ł	7	14	6	7	- 27	1-5 R	4-8	Simmonds (2)	Hart (34-38)	19,123
	PHI	1	2	2	-	5	7	11	8	- 26	2-4	5-12	van Riemsdyk (2)	Stolarz (35-39)	
2/21	MIN	3	0	1	_	4	13	11	15	- 39	1-6	4-8		Dubnyk (21-26)	*18,607
		Sco	ring	g By	Pe	riod	Sh	ots	Ву	Period	Power	Penalties/		Goa	altenders
TOTAL	S	1	2	3	OT	F	1	2	3	OT T	Plays (%)	Minutes		(Record, Sav	es-Shots)
	PHI	3	5	4	_	12	21	17	15	- 53	3-9 (33.3)	9-20	Hart (1-	-0-0, 34-38); Stolarz (1-0-	0, 35-39)
	MIN	5	1	2	_	8	25	23	29	- 77	2-9 (22.2)	10-20	Dubnyk (	(0-2-0; 36-46); Stalock (0-	-0-0, 5-6)

#### **SERIES NOTES**

2018-19: The Wild fell in the first season meeting against the Flyers, 7-4, at Wells Fargo Center (1/14) and dropped the second season meeting, 5-4, at Xcel Energy Center (2/12)...D Jared Spurgeon led the Wild with three points (1-2=3)...C Joel Eriksson Ek (1-1=2), LW Marcus Foligno (1-1=2), RV Luke Kunin (2-0=2), LW Zach Parise (1-1=2), C Eric Staal (0-2=2) and D Ryan Suter (1-1=2) tallied two points each...G Devan Dubnyk went 0-2-0 with a 6.07 GAA and a .783 SV% in two starts...G Alex Stalock made five saves in relief in the first contest... LW James van Riemsdyk led the Flyers with five goals...G Claude Giroux (1-3=4) and C Nolan Patrick (2-2=4) recorded four points each...G Carter Hart stopped 34-of-38 shots in the first game...G Anthony Stolarz made 35 saves in the second game.

WILD LEADERS: Staal leads the Wild with 43 points (18-25=43) in 54 games vs. the Flyers...Parise has 41 points (21-20=41) in 47 contests...RW Mats Zuccarello owns 16 points (4-12=16) in 26 matches.

WILD GOALIES: Dubnyk is 4-7-1 with a 2.67 GAA, a .915 SV% and three shutouts in 12 career starts against Philadelphia...Stalock is 2-0-0 with a 2.65 GAA and a .881 SV% in four games (two starts).

FLYERS LEADERS: RW Jakub Voracek leads the Flyers with 19 points (3-16=19) in 23 contests vs. the Wild...D Matt Niskanen has 14 points (5-9=14) in 26 games...Giroux owns 10 points (4-6=10) in 15 matches.

FLYERS GOALIES: G Brian Elliott is 9-4-0 with a 1.91 GAA, a .921 SV% and two shutouts in 15 games (13 starts) against Minnesota...Hart earned the win in his first career action, making 34 saves (1/14/19).

CONNECTIONS: RW Ryan Hartman skated in 19 games with Philadelphia during the 2018-19 season...Flyers Executive Vice President & General Manager Chuck Fletcher served nine seasons as the Wild's General Manager (2009-18)...Flyers Vice President & Assistant General Manager Brent Flahr served as Wild Assistant General Manager (2009-18) before joining Philadelphia this season...Flyers Assistant Coach Mike Yeo served as Wild Head Coach for parts of five seasons (2011-16)...D Justin Braun hails from Minneapolis...RW Kurtis Gabriel was selected by Minnesota in the third round (81st overall) of the 2013 NHL Entry Draft and recorded one assist in 16 games with the Wild (2015-17)...Niskanen is a Virginia native and skated two seasons at University of Minnesota Duluth (2005-07)...RW Tyler Pittick hails from Minneapolis and played one season with Minnesota State Mankato (2009-10).

FAST FACTS: Minnesota has posted back-to-back shutouts twice against Philadelphia (last, 11/11-11/14/17)... First time was Feb. 10-12, 2003, which also marked the first back-to-back shutouts in team history... The Wild has shutout the Flyers five times in the 25 all-time meetings — tied for its most shutouts against an Eastern Conference team... Philadelphia has shutout Minnesota once (3/15/01).

	2019-2020 MATCHUPS									
Sat.	12/14	Xcel Energy Center	6:00 P.M.	Sat.	3/14	Wells Fargo Center	12:00 P.M.			

#### **TEAM INFORMATION**

Home Ice (Cap., Built)	PPG Paints Are	na (18	3,387, 2010)
Mailing Address		1001	Fifth Avenue
	Pit	tsburg	h, PA 15219
Telephone		41	12.642.1300
Website	pittsb	urghpe	enguins.com
Twitter			@penguins
Founded			1967-68
Stanley Cup Titles	5; 1991, 1992,	2009,	2016, 2017
Colors	Bla	ck, Gol	d and White

#### DIRECTORY

Co-Owner/Chairman	Mario Lemieux
CEO/President	David Morehouse
EVP & General Manager	Jim Rutherford
Head Coach	Mike Sullivan
Assistant Coach	Sergei Gonchar
Assistant Coach	Jacques Martin
Assistant Coach	Mark Recchi
Goaltending Coach	Mike Buckley

#### **WILD vs. PITTSBURGH PENGUINS**

2018-19 Wild Record: 0-2-0 (0-1-0 at Xcel Energy Center, 0-1-0 at Pittsburgh) All-Time Wild Record: 13-11-1 (6-5-1 at Xcel Energy Center, 7-6-0 at Pittsburgh)

s) Attn.
o, attii.
7)
1) *18.435
3)
2) *19,163
Goaltenders
aves-Shots)
-0-0, 71-74)
-2-0, 64-69)
3: 3: 3: 2-

#### **SERIES NOTES**

2018-19: Minnesota lost both season meetings against Pittsburgh, 2-1, at PPG Paints Arena (12/20) and, 3-2, at Xcel Energy Center (12/31)...C Charlie Coyle (0-2=2) and C Mikko Koivu (1-1=2) led the Wild with two points apiece...G Devan Dubnyk went 0-2-0 with a 2.55 GAA and a .928 SV% in two starts...RW Phil Kessel led the Penguins with three points (1-2=3)...C Sidney Crosby (1-1=2), RW Bryan Rust (2-0=2) and LW Jake Guentzel (0-2=2) each tallied two points...G Casey DeSmith went 2-0-0 with a 1.50 GAA and a .959 SV% in two starts.

WILD LEADERS: C Eric Staal leads the Wild with 54 points (23-31=54) in 55 games vs. the Penguins...LW Zach Parise has 40 points (17-23=40) in 52 contests...RW Mats Zuccarello owns 20 points (6-14=20) in 29 matches...Koivu owns 11 points (5-6=11) in 19 games...D Ryan Suter has nine points (1-8=9) in 17 contests.

WILD GOALIES: Dubnyk is 5-7-0 with a 2.87 GAA and a .914 SV% in 12 career starts against Pittsburgh...G Alex Stalock is 0-0-1 with a 2.64 GAA and a .907 SV% in three games (one start).

PENGUINS LEADERS: Crosby leads the Penguins with 21 points (6-15=21) in 17 games vs. the Wild...C Evgeni Malkin owns 16 points (7-9=16) in 14 matches...D Jack Johnson has 16 points (4-12=16) in 32 contests...RW Patric Hornqvist owns 12 points (6-6=12) in 26 games.

**PENGUINS GOALIES:** G Matt Murray is 1-1-0 with a 1.51 GAA and a .945 SV% in two career starts against Minnesota...DeSmith is 3-0-0 with a 2.00 GAA and a .940 SV% in three starts...G Tristan Jarry has not faced the Wild.

CONNECTIONS: Minnesota General Manager Bill Guerin totaled 57 points (26-31=57) in 95 games with Pittsburgh in two seasons (2008-10), winning the Stanley Cup in 2009...Guerin then spent eight seasons in the Penguins front office (2011-19), including five seasons (2014-19) as Assistant General Manager where he won two more Stanley Cups (2016, 2017)...C Nick Bjugstad is a native of Minnesota (2010-12)...Crosby played at Shattuck St. Mary's (2002-03)...Guentzel played high school hockey at Hill-Murray.

FAST FACTS: Minnesota's season sweep vs. Pittsburgh in 2016-17 was the first time the Wild swept the Penguins in a season series since 2009-10.

	2019-2020 MATCHUPS										
Sat.	10/12	Xcel Energy Center	7:30 P.M.	Tue.	1/14	PPG Paints Arena	6:00 P.M.				



### **SAN JOSE SHARKS**

### ST. LOUIS BLUES



#### TEAM INFORMATION

Home Ice (Cap., Built)	SAP Center at San Jose (17,562, 1993)
Mailing Address	525 West Santa Clara St.
	San Jose, CA 95113
Telephone	
Website	sjsharks.com
Twitter	@SanJoseSharks
Founded	1991-92
Stanley Cup Titles	None
Colors	Deep Pacific Teal, Burnt Orange and Black

#### DIRECTORY

General Manager	
Head Coach	Peter DeBoer
Assistant Coach	Steve Spott
Assistant Coach	Rob Zettler
Assistant Coach	Dave Barr
Assistant Coach/Goaltending Coach	Johan Hedberg

#### **WILD vs. SAN JOSE SHARKS**

2018-19 Wild Record: 0-3-0 (0-2-0 at Xcel Energy Center, 0-1-0 at San Jose)
All-Time Wild Record: 28-30-7 (16-12-4 at Xcel Energy Center, 12-18-3 at San Jose)

		Sco	ring	g By	Pe	riod	Sh	ots	By P	eriod	P	ower	Per	nalties/	Game-Winning	(	Goaltender	
Date	Opp.	1	2	3	OT	F	1	2	á	OT T	F	Plays	M	inutes	Goal	(Sa	ves-Shots)	Attn.
	MIN	0	1	2	_	3	8	11	7	- 26		1-3		0-0		Dubr	nyk (18-22)	
11/6	SJ	1	2	1	_	4	2	12	8	- 22	-/	0-0		3-6	Goodrow (1)	Jon	ies (23-26)	15,853
	SJ	0	2	2	-	4	5	12	8	- 25	7/	0-1	V	1-5	Couture (3)	Jon	es (26-26)	
12/18	MIN	0	0	0	_	0	8	8	10	- 26		0-0		2-7		Dubr	ryk (21-24)	*18,870
	SJ	0	1	2	-	3	11	8	10	- 29		0-2		3-6	Goodrow (3)	Jon	ies (24-24)	
3/11	MIN	0	0	0	-	0	11	6	7	- 24		0-3		2-4		Dubr	ıyk (26-29)	*18,907
		Sco	ring	, Ву	Pe	riod	Sh	ots	Ву Р	eriod	P	ower	Per	nalties/			Go	altenders
TOTAL	S	1	2	3	OT	F	1	2	3	OT T	Pla	ys (%)	M	inutes		(R	ecord, Sav	es-Shots)
	SJ	1	5	5	-	11	18	32	26	- 76	0-3	(0.00)		7-17			Jones (3-0-	-0, 73-76)
	MIN	0	1	2	_	3	27	25	24	- 76	1-6	(16.7)		4-11		D	ubnyk (0-3-	-0, 65-75)

#### **SERIES NOTES**

2018-19: Minnesota lost all three meetings against San Jose, falling 4-3 at SAP Center at San Jose (11/6), 4-0 at Xcel Energy Center (12/18) and 3-0 at Xcel Energy Center (3/11)...C Mikko Koivu led the Wild with two assists...D Matt Dumba, LW Zach Parise and D Jared Spurgeon each scored a goal...G Devan Dubnyk went 0-3-0 with a 3.37 GAA and a .867 SV% in three starts...C Logan Couture (3-0=3), RW Barclay Goodrow (2-1=3), C Tomas Hertl (1-2=3) and LW Marcus Sorensen (1-2=3) led the Sharks with three points each...G Martin Jones went 3-0-0 with a 1.00 GAA, a .961 SV% and two shutouts in three starts.

WILD LEADERS: Koivu leads Minnesota with 22 points (10-12=22) in 43 matches vs. the Sharks...D Ryan Suter owns 22 points (2-20=22) in 47 contests...C Eric Staal has 21 points (13-8=21) in 22 career games... LW Zach Parise owns 20 points (9-11=20) in 24 games.

WILD GOALIES: Dubnyk is 10-11-2 with a 2.95 GAA and a .904 SV% in 23 career starts against San Jose...G Alex Stalock is 1-0-0 with a 2.84 GAA and a .912 SV% in one career start (12/10/17).

SHARKS LEADERS: D Erik Karlsson leads San Jose with 19 points (5-14=19) in 14 contests vs. the Wild...D Brent Burns has 18 points (5-13=18) in 25 games...Couture owns 18 points (10-8=18) in 29 matches...LW Evander Kane has 11 points (6-5=11) in 18 contests.

SHARKS GOALIES: Jones is 5-5-2 with a 2.42 GAA, a .910 SV% and three shutouts in 13 games (12 starts) against Minnesota...G Aaron Dell made four saves in relief in his only career action vs. the Wild (4/7/18).

CONNECTIONS: Minnesota General Manager Bill Guerin skated in 16 games with San Jose during the 2006-07 season... Wild Assistant Coach Dean Evason collected 57 points (23-34=57) and 231 PIM in 158 contests with the Sharks over two seasons (1991-93)... Stalock was selected by the Sharks in the fourth round (112th overall) of the 2005 NHL Entry Draft... He went 24-19-7 with a 2.37 GAA, a. 911 SV% and four shutouts in 62 games (46 starts) in five seasons (2010-16)... Sharks Assistant Coach Dave Barr served as an Assistant Coach for the Wild for two seasons (2009-11)... C Johnny Brodzinksi was born in Ham Lake and played two seasons at Blaine High School (2009-11)... Burns was drafted by Minnesota in the first round (20th overall) of the 2003 NHL Entry Draft and tallied 183 points (55-128=183) and 325 PIM in 453 games (2003-11) with the Wild.

FAST FACTS: Minnesota is 13-9-2 in its last 24 games vs. San Jose, including a six-game win streak (1/5/17-4/7/18)...The Wild is 10-3-1 in its last 14 contests against the Sharks at Xcel Energy Center...Minnesota has won four of the last six games played at SAP Center (4-2-0).

	2019-2020 MATCHUPS										
Thur. Sat.	11/7 2/15	SAP Center at San Jose Xcel Energy Center	9:30 P.M. 4:00 P.M.	Thur.	3/5	SAP Center at San Jose	9:30 P.M.				

#### TEAM INFORMATION

Home Ice (Cap., Built)	Enterprise Center (18,400, 1994)
Mailing Address	1401 Clark Avenue at Brett Hull Way
	St. Louis, MO 63103
Telephone	314.622.2500
Website	stlouisblues.com
Twitter	@StLouisBlues
Founded	1967-68
Stanley Cup Titles	2019
Colors	White, Navy, Blue and Gold

#### DIRECTORY

Chairman/Governor	Tom Stillman
President of Hockey Ops/GM/Alt. Governor	Doug Armstrong
President & CEO of Business Ops/ Alt. Gov	Chris Zimmerman
Head Coach	Craig Berube
Assistant Coach	Mike Van Ryn
Assistant Coach	Steve Ott
Assistant Coach	Marc Savard
Goaltending Coach	David Alexander

#### **WILD vs. ST. LOUIS BLUES**

2018-19 Wild Record: 3-1-0 (1-1-0 at Xcel Energy Center, 2-0-0 at St. Louis) All-Time Wild Record: 35-25-14 (22-10-6 at Xcel Energy Center, 13-15-8 at St. Louis)

		Scoring By Period														Period	Power		Penalties/	Game-Winning	Goaltender	
Date	Opp.	1	2	3	OT	F	1	2	3	OT T	Plays		Minutes	Goal	(Saves-Shots)	Attn.						
	MIN	3	1	1	_	5	13	20	12	- 45	0-4		2-4	Seeler (1)	Dubnyk (15-16)							
11/3	STL	1	0	0	_	1	5	4	7	- 16	1-1		5-10		Allen (40-45)	17,767						
	MIN	0	2	1	-	3	8	6	4	- 18	0-2	7	3-6	Granlund (3) Dubnyk (29-31)								
11/11	STL	1	1	0	-	2	9	10	12	- 31	0-2		3-6		Johnson (15-18)	16,735						
	STL	2	2	0	-	4	11	14	5	- 30	2-6		T 5-10	Tarasenko (4)	Binnington (31-31)							
2/17	MIN	0	0	0	-	0	5	9	17	- 31	0-5		5-12		Stalock (26-30)	*19,102						
	STL	0	0	1	0	1	5	13	10	0 28	1-2		3-6		Allen (33-35)							
2/24	MIN	0	1	0	1	2	8	13	13	1 35	0-3		2-4	Donato (1)	Dubnyk (27-28)	*18,645						
		Sco	ring	g By	Pe	riod	Sh	ots	By F	Period	Power		Penalties/		Goa	altenders						
TOTAL	S	1	2	3	OT	F	1	2	3	OT T	Plays (%)		Minutes		(Record, Sav	es-Shots)						
	STL	4	3	1	0	8	30	41	34	0 105	4-11 (36.4)		16-32	Allen (0-	-1-1, 73-80); Binnington (1-0-0	), 31-31);						
															Johnson (0-1-	0, 15-18)						
	MIN	3	4	2	1	10	34	48	46	1 129	0-14 (0.00)		12-26	Dubny	k (3-0-0, 71-75); Stalock (0-1-	0, 26-30)						
OFDI	בט אוכ	TEC	,																			

#### **SERIES NOTES**

2018-19: Minnesota went 3-1-0 in four season meetings against St. Louis...The Wild won 5-1 (11/3) and 3-2 (11/11) at Enterprise Center, suffered a 4-0 loss (2/17) and won 2-1 in overtime (2/24) at Xcel Energy Center...D Jonas Brodin (0-3=3), LW Jordan Greenway (0-3=3) and D Nick Seeler (1-2=3) led the Wild with three points each...G Devan Dubnyk went 3-0-0 with a 1.32 GAA and a .947 SV% in three starts...G Alex Stalock made 26 saves in their meeting...RW Vladimir Tarasenko led St. Louis with five points (1-4=5)...C Ryan O'Reilly (2-2=4) and D Alex Pietrangelo (2-2=4) tallied four points each...G Jake Allen went 0-1-1 with a 3.43 GAA and a .913 SV% in two starts...G Chad Johnson made 15 saves in the second meeting...G Jordan Binnington stopped all 31 shots faced in the third meeting.

WILD LEADERS: C Mikko Koivu leads the Wild with 36 points (12-24=36) in 52 games against St. Louis...D Ryan Suter owns 36 points (5-31=36) in 71 matches...C Eric Staal has 22 points (12-10=22) in 27 contests...LW Zach Parise owns 20 points (11-9=20) in 31 games...LW Jason Zucker has 16 points (4-12=16) in 20 matches.

WILD GOALIES: Dubnyk is 12-13-2 with a 2.96 GAA and a .901 SV% in 27 career starts vs. the Blues...G Alex Stalock is 0-1-1 with a 4.11 GAA and a .840 SV% in four games (one start).

**BLUES LEADERS:** LW **Alexander Steen** leads the Blues with 27 points (6-21=27) in 38 contests against Minnesota... Tarasenko has 25 points (11-14=25) in 26 games... LW **David Perron** owns 23 points (9-14=23) in 31 matches... LW **Jaden Schwartz** owns 20 points (10-10=20) in 26 contests... Pietrangelo has 19 points (5-14=19) in 37 games.

**BLUES GOALIES:** Allen is 7-4-2 with a 2.58 GAA and a .908 SV% in 17 games (14 starts) vs. the Wild...Binnington stopped all 31 shots faced in his first career action against Minnesota (2/17/19).

**CONNECTIONS:** Wild General Manager **Bill Guerin** registered 47 points (28-19=47) in 61 contests with the Blues during the 2006-07 season...D **Brad Hunt** collected five points (1-4=5) in nine games with St. Louis (2016-17)...RW **Luke Kunin** hails from Chesterfield.

FAST FACTS: The Wild has points in 16 of its last 23 contests against the Blues (13-7-3)...Minnesota is 7-7-4 in the last 18 games in St. Louis, including six extra session contests, while posting points in 10 of its last 13 games in Saint Paul (8-3-2)...The Wild topped the Blues in the 2015 Western Conference Quarterfinal, clinching the series with a Game 6 win in Saint Paul — marking the first time in franchise history Minnesota won a playoff series on home ice...

The Blues defeated the Wild in the 2017 Western Conference Quarterfinal.

Wed.	10/30	Enterprise Center	7:00 P.M.	Sun.	2/23	Xcel Energy Center	6:30 P.M.
Sat.	11/2	Xcel Energy Center	7:00 P.M.	Sun.	3/29	Enterprise Center	6:00 P.M.



### TAMPA BAY LIGHTNING

### TORONTO MAPLE LEAFS

Blue and White



#### TEAM INFORMATION

Home Ice (Cap., Built)	Amalie Arena (19,092, 1996)
Mailing Address	401 Channelside Drive
	Tampa, FL 33602
Telephone	813.301.6500
Website	tampabaylightning.com
Twitter	@TBLightning
Founded	1992-93
Stanley Cup Titles	
Colors	Black, White, Blue and Silver

#### DIRECTORY

Owner, Chairman and Governor	Jeff Vinik
Chief Executive Officer	Steve Griggs
Vice President & General Manager, Alt. Gov	Julien Brisebois
Head Coach	Jon Cooper
Assistant Coach	Todd Richards
Assistant Coach	
Assistant Coach	Derek Lalonde
Goaltending Coach	Frantz Jean

#### WILD vs. TAMPA BAY LIGHTNING

2018-19 Wild Record: 2-0-0 (1-0-0 at Xcel Energy Center, 1-0-0 at Tampa Bay) All-Time Wild Record: 16-7-3 (11-2-0 at Xcel Energy Center, 5-5-3 at Tampa Bay)

Date	Орр.	Sco 1			Pe OT	riod F	Sh 1	ots 2		Perio OT		Power Plays	Penalties/ Minutes	Game-Winning Goal	The	Goaltender (Saves-Shots)	Attn.
	TB	3	0	1	0	4	16	8	4	3	31	1-5	3-6		TIVI	Vasilevskiy (29-34)	
10/20	MIN	1	1	2	1	5	9	13	11	1	34	0-2	6-12	Granlund (1)		Stalock (27-31)	*19,080
	MIN	1	0	2	_	3	10	6	14	- 1	30	0-4	2-4	Zucker (5)		Dubnyk (25-25)	
3/7	TB	0	0	0	_	0	11	9	5	-	25	0-2	4-8			Vasilevskiy (27-29)	*19,092
			ring	( By	/ Pe	riod	St	ots	Ву	Perio	od	Power	Penalties/			Go:	altenders
TOTAL	S	1	2	3	OT	F	1	2	3	OT	T	Plays (%)	Minutes			(Record, Sav	es-Shots)
	TB	3	0	1	0	4	27	17	9	3	56	1-7 (14.3)	7-14			Vasilevskiy (0-1-	1, 56-63)
	MIN	2	1	4	1	8	19	19	25	1	64	0-6 (0.00)	8-16		Dubnyk	(1-0-0, 25-25); Staloc	k (27-31)

#### **SERIES NOTES**

2018-19: Minnesota defeated Tampa Bay in both meetings with a 5-4 overtime win at Xcel Energy Center (10/20) and a 3-0 shutout at Tampa (3/7)...LW Jason Zucker led Minnesota with four goals including his second career hat trick in the second meeting...LW Ryan Donato tallied two assists...G Alex Stalock stopped 27-of-31 shots in the first meeting...G Devan Dubnyk stopped all 25 shots faced in the second contest...C Yanni Gourde led the Lightning with two points (1-1=2)...G Andrei Vasilevskiy went 0-1-1 with a 3.44 GAA and a .889 SV% in two starts.

WILD LEADERS: C Eric Staal leads the Wild with 73 points (33-40=73) in 73 matches vs. the Lightning – his 33 goals are the most against any NHL team... LW Zach Parise owns 27 points (14-13=27) in 34 games...C Mikko Koivu has 12 points (4-8=12) in 18 contests...RW Mats Zuccarello owns 11 points (5-6=11) in 19 matches.

WILD GOALIES: Dubnyk is 4-2-1 with a 1.65 GAA, a .937 SV% and two shutouts in eight games (seven starts) against Tampa Bay...Stalock is 1-2-0 with a 3.31 GAA and a .877 SV% in three career starts.

LIGHTNING LEADERS: D Kevin Shattenkirk leads the Lightning with 18 points (4-14=18) in 30 career games vs. the Wild...D Ryan McDonagh owns 13 points (3-10=13) in 12 contests...C Steven Stamkos has 10 points (4-6=10) in 15 contests...RW Nikita Kucherov owns seven points (2-5=7) in 11 games.

**LIGHTNING GOALIES:** Vasilevskiy is 3-2-2 with a 2.09 GAA, a .932 SV% and one shutout in seven career starts against Minnesota...G **Louis Domingue** is 1-1-0 with a 2.44 GAA and a .917 SV% in two starts...G **Curtis McElhinney** is 3-1-1 with a 2.56 GAA, a .897 SV% and one shutout in five starts.

CONNECTIONS: Minnesota Wild Assistant General Manager Tom Kurvers spent 10 seasons with the Lightning as Senior Advisor to the General Manager and Assistant General Manager (2008-18)...RW J.T. Brown spent parts of six seasons with Tampa Bay, totaling 61 points (19-42-61) and 180 PIM in 286 games (2011-18)...Lightning CEO Steve Griggs spent eight years as Vice President of Sales and Service for the Wild...Tampa Bay Assistant General Manager Stacy Roest played two seasons with Minnesota (2000-02)...Lightning Assistant Coach Todd Richards served as Wild Head Coach for two seasons (2009-11)...Tampa Bay Assistant Coach Derek Lalonde served as the lowa Wild Head Coach for two seasons (2016-18)...McDonagh hails from St. Paul.

FAST FACTS: Minnesota has earned points in eight of its last 11 games against Tampa Bay (7-3-1) and owns a seven-game win streak in Saint Paul, dating back to Nov. 28, 2011 — tied for the longest active win-streak on home ice against an NHL opponent...The Wild earned its first-ever franchise win, 6-5, against Tampa Bay at Xcel Energy Center (10/18/00).

			2019-2020	MATC	HUPS		
Thur.	12/5	Amalie Arena	6:00 P.M.	Thur.	1/16	Xcel Energy Center	7:00 P.M.

#### **TEAM INFORMATION**

Home Ice (Cap., Built)	Scotiabank Arena (18,819, 1999)
Mailing Address	50 Bay Street, Suite 500
	Toronto, Ontario M5J 2L2
Telephone	
Website	mapleleafs.com
Twitter	@MapleLeafs
Founded	1917-18
Stanley Cup Titles 13; 1918	, 1922, 1932, 1942, 1945, 1947, 1948,
	1949, 1951, 1962, 1963, 1964, 1967

#### DIRECTORY

Chairman, NHL Governor	Larry Tanenbaum
President & Alt. Governor	Brendan Shanahan
General Manager	Kyle Dubas
Head Coach	Mike Babcock
Assistant Coach	Paul MacFarland
Assistant Coach	Dave Hakstol
	Andrew Brewer
Goaltending Coach	Steve Briere

#### WILD vs. TORONTO MAPLE LEAFS

2018-19 Wild Record: 1-1-0 (0-1-0 at Xcel Energy Center, 1-0-0 at Toronto) All-Time Wild Record: 12-10-0 (7-3-0 at Xcel Energy Center, 5-7-0 at Toronto)

Scoring By Period				By Period Shots By Period					Power Penalties/		/	Game-Winning		Goaltender			
Date	Opp.	1	2	3	OT	F	1	2	3 OT T		Plays	Minutes		Goal		(Saves-Shots)	Attn.
	TOR	2	1	2	_	5	8	7	8 - 23	}	1-1	3-6		Kadri (3)		Andersen (38-41)	
12/1	MIN	1	1	1	_	3	11	12	18 - 41	l	0-3	1-2				Dubnyk (18-22)	*19,107
	MIN	1	2	1	_	4	19	11	4 - 34	1	0-1	5-10		Parise (2)		Dubnyk (38-41)	
1/3	TOR	2	1	0	_	3	10	12	19 - 41	1	0-4	2-4				Hutchinson (30-34)	*19,244
		Sco	ring	Ву	Peri	iod	Sh	ots I	By Period		Power	Penalties	/	TM		Go:	altenders
TOTAL	S	1	2	3	OT	F	1	2	3 OT T	F	Plays (%)	Minutes				(Record, Sav	es-Shots)
	TOR	4	2	2	_	8	18	19	27 - 64	1 1	l-5 (20.0)	5-10	O Andersen (1-0-0, 38-41); Hutchinson (0-1-0, 3				0, 30-34)
	MIN	2	3	2	_	7	30	23	22 - 75	5 (	0.00)	6-12				Dubnyk (1-1-	0, 56-63)

#### **SERIES NOTES**

2018-19: The Wild split the season series with the Maple Leafs, losing 5-3 at Xcel Energy Center (12/1) and winning 4-3 at Scotiabank Arena (1/3)...D Jared Spurgeon led Minnesota with three points (1-2=3)...LW Jordan Greenway (1-1=2) and LW Zach Parise (1-1=2) recorded two points each...G Devan Dubnyk went 1-1-0 with a 3.54 GAA and a .889 SV% in two starts...RW Mitchell Marner led Toronto with four points (2-2=4)...D Travis Dermott (0-2=2), LW Zach Hyman (2-0=2), C Auston Matthews (1-1=2) and C John Tavares (0-2=2) tallied two points each...G Frederik Andersen made 38 saves in the first meeting...G Michael Hutchinson made 30 saves in the second contest.

WILD LEADERS: C Eric Staal leads the Wild with 51 points (24-27=51) in 47 games against Toronto...RW Mats Zuccarello owns 22 points (10-12=22) in 18 contests...LW Zach Parise has 22 points (12-10=22) in 34 matches...C Mikko Koivu owns 11 points (4-7=11) in 17 contests...LW Marcus Foligno owns 11 points (3-8=11) in 26 games.

WILD GOALIES: Dubnyk is 6-3-1 with a 2.72 GAA, a .910 SV% and one shutout in 11 games (10 starts) vs. the Maple Leafs...G Alex Stalock earned a 28-save shutout in his only career action against Toronto (12/14/17).

MAPLE LEAFS LEADERS: C Jason Spezza leads the Maple Leafs with 15 points (5-10=15) in 30 career games against Minnesota... Tavares owns 14 points (6-8=16) in 15 matches... D Tyson Barrie has 14 points (4-10=14) in 28 contests.

MAPLE LEAFS GOALIES: Andersen is 4-3-0 with a 2.61 GAA and a .913 SV% in seven career starts vs. the Wild...Hutchinson is 4-5-1 with a 2.60 GAA and a .908 SV% in 11 games (seven starts).

CONNECTIONS: Minnesota Assistant GM Tom Kurvers collected 55 points (15-40=55) and 37 PIM in 89 contests with the Maple Leafs in parts of two seasons (1989-1991)... Wild Head Coach Bruce Boudreau was drafted in the third round (42nd overall) by Toronto in the 1975 NHL Entry Draft...He skated in 134 games with the Maple Leafs, collecting 69 points (27-42=69) over six seasons (1976-82)...Wild dassistant Coach Darby Hendrickson was selected by Toronto in the 1990 NHL Entry Draft and skated in 233 games with the Maple Leafs (1994-99)...D Greg Pateryn was selected in the fifth round (128th overall) of the 2008 NHL Entry Draft by the Maple Leafs...RW Pontus Aberg recorded six points (1-5=6) in 22 games with Minnesota last season...D Justin Holl hails from Tonka Bay and skated in four seasons with the University of Minnesota (2010-14).

FAST FACTS: Minnesota is 9-2-0 in its last 11 games against Toronto, including a seven-game win streak (11/13/13-12/7/16)...The Wild has scored one goal or less in seven of its 10 all-time losses to the Maple Leafs...In its 11 wins, Minnesota has outscored Toronto, 38-17, including a Wild shootout goal.

			2019-2020	) MATC	HUPS		
Tue.	10/15	Scotiabank Arena	6:00 P.M.	Tue.	12/31	Xcel Energy Center	5:00 P.M.

---



### **VANCOUVER CANUCKS**

### **VEGAS GOLDEN KNIGHTS**



#### TEAM INFORMATION

Home Ice (Cap., Built)	Rogers Arena (18,870, 1995)
Mailing Address	
	Vancouver, BC V6B 0N8
Telephone	604.899.4600
Website	
Twitter	@VanCanucks
Founded	1970-71
Stanley Cup Titles	None
Colors	Blue, White and Green

#### DIRECTORY

Chairman and Governor	Francesco Aquilini
General Manager	Jim Benning
Head Coach	Travis Green
Assistant Coach	Nolan Baumgartner
Assistant Coach	Newell Brown
Assistant Coach	Doug Jarvis
Assistant Coach	Manny Malhotra
Goaltending Coach	lan Clark

#### WILD vs. VANCOUVER CANUCKS

2018-19 Wild Record: 2-1-0 (1-0-0 at Xcel Energy Center, 1-1-0 at Vancouver)
All-Time Wild Record: 40-36-15 (23-17-6 at Xcel Energy Center, 17-19-9 at Vancouver)

								# 7					6, 11		,
Date	Орр.	Sco 1			Pe OT	riod F	Sh 1		,	Period OT T		Power Plays	Penalties/ Minutes	Game-Winning Goal	Goaltender (Saves-Shots) Attn.
	MIN	1	1	0	_	2	7	15	17	- 39	1	1-5	5-10		Dubnyk (26-30)
10/29	VAN	1	2	2	_	5	14	11	6	- 31		1-4	5-12	Pettersson (1)	Markstrom (37-39) 16,546
	VAN	0	1	1	_	2	11	8	8	- 27		1-6	2-4		Bachman (23-29)
11/15	MIN	2	3	1	_	6	10	12	7	- 29		2-2	6-12	Niederreiter (1)	R Dubnyk (25-27) *19,014
	MIN	1	2	0	_	3	7	16	5	- 28		3-3	3-6	Zucker (3)	Dubnyk (29-31)
12/4	VAN	1	1	0	_	2	6	11	14	- 31		0-3	3-6		Nilsson (25-28) 17,122
		Sco				riod	Sh			Period		Power	Penalties/		Goaltenders
TOTALS	S	- 1	2	3	OT	F	- 1	2	3	OT T	- 1	Plays (%)	Minutes		(Record, Saves-Shots)
	VAN	2	4	3	-	9	31	30	28	- 89	2	2-13 (15.4)	10-22	Markstrom	n (1-0-0, 37-39); Bachman (0-1-0, 23-29); Nilsson (0-1-0, 25-28)
	MIN	4	6	1	_	11	24	43	29	- 96	6	5-10 (60.0)	14-28		Dubnyk (2-1-0, 80-88)

#### **SERIES NOTES**

2018-19: Minnesota went 2-1-0 in three season meetings against Vancouver...The Wild lost the first game, 5-2, at Rogers Arena (10/29), earned a 6-2 victory in the second game at Xcel Energy Center (11/15) and claimed a 3-2 road win in the third game (12/4)...D Ryan Suter led the Wild with four points (2-2=4)...D Matt Dumba (1-2=3), C Mikko Koivu (1-2=3), C Eric Staal (1-2=3) and LW Jason Zucker (2-1=3) tallied three points each...G Devan Dubnyk went 2-1-0 with a 2.69 GAA and a .909 SV% in three starts...C Elias Pettersson led the Canucks with three points (2-1=3)...RW Brock Boeser (0-2=2), C Bo Horvat (1-1=2) and D Troy Stecher (0-2=2) recorded two points each...G Jacob Markstrom stopped 37-of-39 shots in the first game...G Richard Bachman made 23 saves in the second game...G Anders Nilsson made 27 saves in the third meeting.

WILD LEADERS: Koivu leads Minnesota with 46 points (13-33=46) in 61 games against Vancouver...Suter owns 24 points (6-18=24) in 50 matches... LW Zach Parise has 16 points (11-5=16) in 24 contests...D Jared Spurgeon owns 16 points (3-13=16) in 31 games...Staal has 15 points (5-10=15) in 22 matches.

WILD GOALIES: Dubnyk is 13-10-4 with a 2.51 GAA, .919 SV% and three shutouts in 29 games (26 starts) vs. the Canucks...G Alex Stalock is 0-1-0 with a 1.99 GAA and a .929 SV% in two games (one start).

CANUCKS LEADERS: LW Loui Eriksson leads Vancouver with 36 points (16-20=36) in 39 games against Minnesota...D Alexander Edler owns 22 points (4-18=22) in 45 contests...C Brandon Sutter owns 15 points (11-4=15) in 17 matches.

CANUCKS GOALIES: Markstrom is 2-1-0 with a 2.66 GAA and a .911 SV% in four games (three starts) vs. the Wild...Bachman is 2-1-0 with a 3.79 GAA and a .857 SV% in four games (two starts)...G Thatcher Demko has not faced Minnesota.

**CONNECTIONS:** Minnesota Wild Assistant GM **Tom Kurvers** recorded 27 points (4-23=27) in 32 games with Vancouver (1990-91)...Wild Assistant Coach **Darby Hendrickson** skated in 27 games with the Canucks (1998-99)...Goaltending Coach **Bob Mason** appeared in six games with Vancouver in 1990-91... Boeser is a Burnsville native.

FAST FACTS: Minnesota is 12-7-1 in its last 20 games against the Canucks, including a 7-3-0 mark in its last 10 games in Vancouver...The Wild is 11-7-1 in the last 19 games played in Saint Paul... Minnesota's 95 points vs. the Canucks are its third-most against any NHL franchise.

	2019-2020 MATCHUPS											
Sun. Thur.	1/12 2/6	Xcel Energy Center Xcel Energy Center	3:00 P.M. 7:00 P.M.	Wed.	2/19	Rogers Arena	9:30 P.M.					

#### TEAM INFORMATION

Home Ice (Cap., Built)	T-Mobile Arena (17,367, 2016)
Mailing Address	1550 S. Pavilion Center Drive
	Las Vegas, NV 89135
Telephone	
Website	vegasgoldenknights.com
Twitter	@GoldenKnights
Founded	2017-18
Stanley Cup Titles	None
Colors	Steel Gray, Black, Gold, Red

#### DIRECTORY

Chairman, CEO & Governor	Bill Foley
President of Hockey Ops./Alt. Gov	George McPhee
General Manager	Kelly McCrimmon
Head Coach	Gerard Gallant
Assistant Coach	Mike Kelly
Assistant Coach	Ryan Craig
Assistant Coach	Ryan McGill
Goaltending Coach	David Prior

#### WILD vs. VEGAS GOLDEN KNIGHTS

2018-19 Wild Record: 2-0-1 (0-0-1 at Xcel Energy Center, 2-0-0 at Vegas) All-Time Wild Record: 5-0-1 (2-0-1 at Xcel Energy Center, 3-0-0 at Vegas)

							٠,-	_				, -	,		-,
Date	Орр.	Sco 1	ring 2		Per OT		Sh 1	ots I 2	,	Period OT T	Powe Plays		Penalties/ Minutes	Game-Win Goal	ning Goaltender (Saves-Shots) Attn.
	VGK	0	0	1	0	2	9	16	13	4 42	0-3		3-9		Fleury (29-30)
10/6	MIN	1	0	0	0	1	5	8	14	3 30	0-2		4-11		Dubnyk (41-42) *19,077
	MIN	0	2	2	-	4	6	8	8	- 22	0-2		5-10	Coyle (2)	Dubnyk (30-32)
1/21	VGK	1	1	0	_	2	5	19	8	- 32	1-5		2-4		Fleury (18-21) *18,328
	MIN	2	1	0	_	3	12	15	5	- 32	2-4		2-4	Fiala (2)	Dubnyk (35-37)
3/29	VGK	0	1	1	_	2	10	16	11	- 37	0-2		4-8		Subban (29-32) *18,492
		Sco	ring	g By	Per	iod	Sh	ots I	By F	Period	Powe	r	Penalties/		Goaltenders
TOTAL	S	1	2	3	OT	F	1	2	3	OT T	Plays (	%)	Minutes		(Record, Saves-Shots)
	VGK	1	2	2	-	6	24	51	32	4 111	1-10 (10	0.0)	9-21		Fleury (1-1-0, 47-51); Subban (0-1-0, 29-32)
	MIN	3	3	2	_	8	23	31	27	3 84	2-8 (25	.0)	11-25	TM	Dubnyk (2-0-1, 106-111)

#### **SERIES NOTES**

2018-19: Minnesota went 2-0-1 in three season meetings against Vegas...The Wild earned a point with a 2-1 shootout loss in the first contest at Xcel Energy Center (10/6) and won both meetings at T-Mobile Arena, 4-2 (1/21) and 3-2 (3/29)...C Eric Staal led Minnesota with four points (2-2=4)...D Nick Seeler (0-2=2), D Jared Spurgeon (0-2=2) and LW Jason Zucker (0-2=2) recorded two points each...G Devan Dubnyk went 2-0-1 with a 1.62 GAA and a .955 SV% in three starts...D Colin Miller led the Golden Knights with four assists...LW Max Pacioretty (2-1=3) and C Paul Stastny (2-1=3) recorded three points each...G Marc-Andre Fleury was 1-1-0 with a 1.95 GAA and a .922 SV% in two starts...G Malcom Subban made 29 saves in the third meeting.

WILD LEADERS: Staal leads the Wild with 10 points (6-4=10) in six career contests against Vegas...RW Kevin Fiala owns six points (3-3=6) in seven contests...D Matt Dumba has five points (2-3=5) in four matches...D Jonas Brodin (1-4=5) and Zucker (1-4=5) own five points each in six games.

WILD GOALIES: Dubnyk is 4-0-1 with a 1.77 GAA and a .946 SV% in five career starts vs. the Golden Knights...G Alex Stalock earned the win in his only career action making 26 saves (3/16/18).

**GOLDEN KNIGHTS LEADERS:** Stastny leads the Golden Knights with 41 points (16-25=41) in 65 games against Minnesota...Pacioretty owns 12 points (8-4=12) in 14 contests...RW **Mark Stone** has seven points (1-6=7) in 10 matches...C **Cody Eakin** owns seven points (3-4=7) in 26 games.

GOLDEN KNIGHTS GOALIES: Fleury is 3-9-0 with a 3.29 GAA and a .888 SV% in 12 starts vs. the Wild... Subban is 0-4-0 with a 3.80 GAA and a .886 SV% in four starts... G Garret Sparks is 0-1-0 with a 2.07 GAA and a .909 SV% in one start (3/3/16).

CONNECTIONS: D Brad Hunt collected 25 points (5-20=25) in 58 games with the Golden Knights in parts of two seasons (2017-19)... Zucker is from Las Vegas...D Nate Schmidt hails from St. Cloud and played at the University of Minnesota (2010-13)...D Jimmy Schuldt is from Minnetonka and played four seasons at St. Cloud State University (2015-19)...RW Alex Tuch was drafted 18th overall by the Wild in the 2014 NHL Entry Draft and made his NHL debut with Minnesota, skating in six games during the 2016-17 season.

FAST FACTS: Minnesota is one of two NHL teams that has not suffered a regulation loss against Vegas (St. Louis)...Zucker is the only player raised in Nevada to play in the NHL

Tue.	12/17	T-Mobile Arena	9:00 P.M.	Thur.	3/12	Xcel Energy Center	7:00 P.M.
Tue.	2/11	Xcel Energy Center	7:00 P.M.				



### **WASHINGTON CAPITALS**

### **WINNIPEG JETS**



#### TEAM INFORMATION

Home Ice (Cap., Built)	Capital One Arena (18,506, 1997)
Mailing Address	627 N. Glebe Rd, Suite 850
	Arlington, VA 22203
Telephone	
Website	washingtoncaps.com
Twitter	@WashCaps
Founded	1974-75
Stanley Cup Titles	2018
Colors	Red. White, Blue

#### DIRECTORY

Chairman, Majority Owner & CEO	Ted Leonsis
Vice Chairman and President, COO	Dick Patrick
Senior V.P. & General Manager	Brian MacLellan
Head Coach	Todd Reirden
Assistant Coach	Scott Arniel
Assistant Coach	Reid Cashman
Assistant Coach	Blaine Forsythe
Goaltending Coach	Scott Murray

#### **WILD vs. WASHINGTON CAPITALS**

2018-19 Wild Record: 1-1-0 (0-1-0 at Xcel Energy Center, 1-0-0 at Washington) All-Time Wild Record: 10-12-2 (7-4-1 at Xcel Energy Center, 3-8-1 at Washington)

Date	Opp.	Sco 1		g By 3		riod F	Sh 1			eriod DT T	Pow Pla		Penalti Minut		Game-Wir Goal	nning			Goalte (Saves-Sl		Attn.
	WSH	2	1	2	_	5	12	15	6	- 33	0-2		8-19	)	Burakovsk	v (1)		(	Copley (26	i-28)	
11/13	MIN	0	1	1	_	2	6	8	14	- 28	1-0	Ĝ	4-11			, ,			ubnyk (28		*19,101
	MIN	1	0	1	-	2	6	15	6	- 27	0-1	1	4-8		Kunin (1)			D	ubnyk (21	-22)	
3/22	WSH	0	1	0	_	1	6	9	7	- 22	0-3	3	2-4						Holtby (25	-27)	*18,506
		Sco	ring	g By	/ Pe	riod	Sh	ots I	Зу Р	eriod	Pow	er	Penalti	es/						Go	altenders
TOTAL	S	1	2	3	OT	F	1	2	3 (	DT T	Plays	(%)	Minut	es	R				(Record	, Sav	es-Shots)
	WSH	2	2	2	-	6	18	24	13	- 55	0-5 (0	.00)	10-2	3			Copley (0-	-1-0, 26	-28); Holtb	y (1-0	)-0, 25-27)
	MIN	1	1	2	-	4	12	23	20	- 55	1-7 (1	4.3)	8-19						Dubny	k (1-1	-0, 49-55)

#### SERIES NOTES

2018-19: Minnesota split its season series against Washington, losing 5-2 at Xcel Energy Center (11/13) and winning 2-1 at Capital One Arena (3/22)...C Mikko Koivu (1-1=2) and LW Ryan Donato (0-2=2) led the Wild with two points each...G Devan Dubnyk went 1-1-0 with a 3.00 GAA and a .891 SV% in two starts... D Dmitty Orlov led the Capitals with three points (2-1=3)...C Lars Eller (0-2=2) and RW TJ. Oshie (1-1=2) tallied two points each...G Pheonix Copley made 26 saves in the first meeting...G Braden Holtby made 23 saves in the second meeting.

WILD LEADERS: C Eric Staal leads Minnesota with 74 points (30-44=74) in 78 contests against Washington – his most points vs. any NHL team...LW Zach Parise owns 25 points (8-17=25) in 34 games...Koivu has 14 points (3-11=14) in 17 matches...D Ryan Suter owns 12 points (5-7=12) in 18 contests.

WILD GOALIES: Dubnyk is 3-6-1 with a 3.53 GAA and a .878 SV% in 10 career starts vs. the Capitals...G Alex Stalock made 40 saves in a 3-1 loss in his only career action (11/18/17).

CAPITALS LEADERS: LW Alex Ovechkin leads Washington with 26 points (15-11=26) in 16 games against Minnesota...Oshie has 23 points (11-12=23) in 29 contests...C Nicklas Backstrom owns 19 points (2-17=19) in 16 matches.

CAPITALS GOALIES: Holtby is 8-3-0 with a 2.27 GAA, .922 SV% and one shutout in 11 starts vs. the Wild...Copley earned the win in his first career action, stopping 26-of-28 shots (11/13/18).

CONNECTIONS: Minnesota Head Coach Bruce Boudreau served as the Capitals Head Coach for parts of five seasons (2007-11), compiling a 201-88-40 (.672) record, winning the Southeast Division four times and the 2008 Jack Adams Award...Wild Assistant Coach Dean Evason was drafted by the Capitals in the fifth round (89th overall) of the 1982 NHL Entry Draft and recorded seven points (3-4=7) in 17 games (1983-85)...He also served as an Assistant Coach Worth Washington for seven seasons (2005-12)...Wild Assistant Coach Bob Woods was as an Assistant Coach for the Capitals for three seasons (2009-12)...Goaltending Coach Bob Mason went 35-29-7 in 76 games for the Capitals in five seasons (1983-87, 1989-90)...C Travis Boyd is a Hopkins native and played four seasons at the University of Minnesota (2011-15)...C Nic Dowd played four seasons at St. Cloud State University (2010-14)...D Nick Jensen was born in Saint Paul and played two seasons at Rogers High School (2006-08) and three seasons at St. Cloud State University (2010-13)... Oshie played high school hockey in Warroad.

FAST FACTS: Seven of Minnesota's 12 games played at Washington have been decided by one goal (3-3-1)...The Wild's win on March 22, 2019, ended an eight-game winless streak (0-7-1) vs. the Capitals...Ovechkin netted three PPG on March 28, 2017, the most ever by a Wild opponent.

	2019-2020 MATCHUPS											
Sun.	3/1	Xcel Energy Center	7:00 P.M.	Thur.	4/2	Capital One Arena	6:00 P.M.					

#### TEAM INFORMATION

Home Ice (Cap., Built)	Bell MTS Place (15,294, 2004)
Mailing Address	345 Graham Ave.
	Winnipeg, Manitoba R3C 5S6
Telephone	204.987.7825
Website	winnipegjets.com
Twitter	@NHLJets
Founded	
Stanley Cup Titles	None
Colors	Navy Blue, Royal Blue, Silver and White

#### DIRECTORY

Executive Chairman	Mark Chipman
Executive V.P. and COO	John Olfert
Executive V.P. and General Manager	Kevin Cheveldayoff
Head Coach	Paul Maurice
Associate Coach	Jamie Kompon
Assistant Coach	Charlie Huddy
Assistant Coach	Todd Woodcroft
Goaltending Coach	Wade Flaherty

#### WILD vs. WINNIPEG JETS

2018-19 Wild Record: 5-0-0 (3-0-0 at Xcel Energy Center, 2-0-0 at Winnipeg)
All-Time Wild Record: 23-13-5 (13-5-3 at Xcel Energy Center, 10-8-2 at Winnipeg)

		Sco					Sh			Period		ower		alties/	Game-W	inni	ng				ender	
Date	Opp.	1	2	3	OT	F	1	2	3	OT T	P	lays	Min	iutes	Goal					(Saves-	Shots)	Attn.
	WPG	1	1	0	_	2	15	7	6	- 28		1-4	8-	-16					Helle	ebuyck (3	35-38)	
11/23	MIN	0	0	4	_	4	11	12	16	- 39	(	0-6	6-	-12	Staal (3)		TM		S	talock (2	26-28)	*19,116
	MIN	1	1	1	-	3	11	7	7	- 25		0-0	3	1-6	Coyle (1)				D	)ubnyk (2	26-27)	
12/29	WPG	0	0	1	_	1	6	10	11	- 27		1-2	1	-2					Helle	ebuyck (2	22-25)	*15,321
	WPG	0	1	1	-	2	6	9	13	- 28	(	)-4	2	2-4					Helle	ebuyck (1	19-22)	
1/10	MIN	1	2	0	_	3	10	12	0	- 22		1-2	4	-8	Zucker (4	1)				)ubnyk (2		*19,072
	MIN	0	1	2	-	3	12	14	14	- 40	2	2-2	4	-8	Eriksson	Ek (	(2)		D	)ubnyk (3	30-32)	
2/26	WPG	1	1	0	_	2	13	10	9	- 32		1-4	2	2-4					Helle	ebuyck (3	37-40)	*15,321
	WPG	0	1	0	-	1	11	9	13	- 33	(	)-2	2	2-4					(	Comrie (2	23-28)	
4/2	MIN	3	1	1	-	5	9	8	11	- 28	(	)-2	2	2-4	Parise (5	)			D	)ubnyk (3	32-33)	*18,590
		Sco	ring	g By	Pei	riod	Sh	ots E	By F	Period	Po	ower	Pena	alties/							Goa	altenders
TOTAL	S	1	2	3	OT	F	1	2	3	OT T	Pla	ys (%)	Min	ıutes						(Recor	d, Savo	es-Shots)
	WPG	2	4	2	_	8	51	45	52	- 148	3-16	(18.8)	15	-30	Co	mri	e (0-1-	0, 23-38	3); Hell	ebuyck (	0-4-0,	113-124)
	MIN	5	5	8	_	18	53	53	48	- 154	3-12	(25.0)	19	1-38			Dul	onyk (4-	0-0, 1	14-120);	Staloc	k (26-28)

#### **SERIES NOTES**

2018-19: Minnesota swept the season series earning a 4-2 victory at Xcel Energy Center (11/23), a 3-1 win at Bell MTS Place (12/29), a 3-2 win in Saint Paul (1/10), a 3-2 victory in Winnipeg (2/26) and a 5-1 home win in the final meeting (4/2)...LW Zach Parise led the Wild with seven points (3-4=7)...C Eric Staal (1-3=4) and LW Jason Zucker (3-1=3) recorded four points each...D Jonas Brodin and D Jared Spurgeon tallied three assists each...G Alex Stalock stopped 26-of-28 shots in the first contest...G Devan Dubnyk went 4-0-0 with a 1.50 GAA and a .950 SV8 in four starts...RW Patrik Laine led the Jets with four points (3-1=4)...RW Blake Wheeler tallied three assists...LW Kyle Connor (0-2=2), C Bryan Little (0-2=2) and C Mark Scheifele (2-0=2) notched two points each...G Connor Hellebuyck went 0-4-0 with a 2.80 GAA and a .911 SV% in four starts...G Eric Comrie made 23 saves in the last meeting.

WILD LEADERS: Staal leads Minnesota with 66 points (27-39=66) in 77 matches against Winnipeg...Parise owns 42 points (20-22=42) in 47 games...C Mikko Koivu has 24 points (7-17=24) in 34 contests...Zucker owns 13 points (7-6=13) in 21 matches.

WILD GOALIES: Dubnyk is 12-8-1 with a 2.50 GAA and a .915 SV% in 21 games (19 starts) vs. the Jets...Stalock is 4-2-0 with a 1.98 GAA, a .916 SV% and two shutouts in eight games (six starts).

JETS LEADERS: D Dustin Byfuglien leads Winnipeg with 33 points (8-25=33) in 42 games against Minnesota...Wheeler has 29 points (11-18=29) in 35 matchups...Little owns 21 points (9-12=21) in 31 contests...C Mathieu Perreault has 19 points (8-11=19) in 25 games...Scheifele owns 18 points (6-12=18) in 26 matches.

JETS GOALIES: Hellebuyck is 5-6-0 with a 2.60 GAA, a .911 SV% and one shutout in 14 games (13 starts) vs. the Wild...G Laurent Brossoit stopped 15-of-16 shots in relief in his sole career action against Minnesota (1/31/17)...Comrie stopped 23-of-28 shots in his first career start vs. the Wild (4/2/19).

**CONNECTIONS:** Jets Assistant Coach **Todd Woodcroft** served as Minnesota's Video Coach for five seasons (2000-05)...**D Anthony Bitetto** skated in 18 games with the Wild last season...Byfuglien is a native of Roseau...**D Neal Pionk** played two seasons at Hermantown High School (2011-13) and two seasons at the University of Minnesota Duluth (2015-17)...Wheeler hails from Plymouth and played at the University of Minnesota (2005-08).

FAST FACTS: The Wild's sweep of the Jets last season marked the third time in franchise history Minnesota swept a season series of more than four games vs. an opponent: 5-0-0 vs. Chicago in 2015-16 and 6-0-0 vs. Edmonton in 2010-11...Minnesota has earned points in 20 of its last 30 games against Winnipeg (17-10-3)...Minnesota is 7-6-1 in its last 14 games at Bell MTS Place and is 6-1-0 in its last seven games at Xcel Energy Center...The Wild fell, 4-1, in its first-ever postseason meeting against the Jets in the 2018 Western Conference Quarterfinal.

2019-2020 MATCHUPS								
Thur.	10/10	Bell MTS Place	7:00 P.M.	Sat.	1/4	Xcel Energy Center	1:00 P.M.	
Sat.	12/21	Xcel Energy Center	1:00 P.M.	Fri.	3/20	Bell MTS Place	7:00 P.M.	



## NHL CRITICAL DATES

## 2019-20 NHL OFFICIALS



SEPTE	SEPTEMBER						
5	Rookie camps open						
12	Training camps open						
15	Preseason schedule begins						
15-0ct.	5 NHL Celebrates National Hispanic Heritage						
17	NHL Board of Governors Meeting (New York, NY)						
18	2019 Kraft Hockeyville Canada: Montreal Canadiens vs. Florida Panthers (K.C. Irving Regional Centre, Bathurst, N.B.) - Winning community: Renous, N.B.						
26	2019 Kraft Hockeyville™ USA: Detroit Red Wings vs. St. Louis Blues (Calumet Colosseum, Calumet, Mich.)						
29	NHL Global Series Challenge™: Chicago Blackhawks vs. Eisbären Berlin (Mercedes-Benz Arena, Berlin, Germany)						
30	NHL Global Series Challenge™: Philadelphia Flyers vs. Lausanne HC						

	(Vaudoise Arena, Lausanne, Switzerland)
OCTO	BER
1	Opening day playing rosters set (5 p.m. ET)
2	Opening night of 2019-20 NHL regular season (4 games)
2	St. Louis Blues raise Stanley Cup banner (vs. Washington Capitals)
4	2019 NHL Global Series™: Chicago Blackhawks vs. Philadelphia Flyers (O2 Arena, Prague, Czech Republic)
5	Buffalo Sabres Home Opener for 50th Anniversary Season at KeyBank Center (vs. New Jersey Devils)
9	Vancouver Canucks Home Opener for 50th Anniversary Season at Rogers Arena (vs. Los Angeles Kings)
21	NHL Alumni Awards Gala $-$ Honorees: TBA (Scotiabank Centre, Toronto, Ont.)
26	2019 Tim Hortons NHL Heritage Classic™: Calgary Flames at

1-30	Hockey Fights Cancer Awareness Month
8 & 9	2019 NHL Global Series™: Buffalo Sabres vs. Tampa Bay Lightning (Ericsson Globe, Stockholm, Sweden)
15	Hockey Hall of Fame Game: Boston Bruins at Toronto Maple Leafs
18	Hockey Hall of Fame Induction Ceremony (Toronto, Ont.): Inductees: Guy Carbonneau, Vaclav Nedomansky, Hayley Wickenheiser and Sergei Zubov (Player category); Jim Rutherford, Jerry York (Builder category); Frank Brown, Jim Hughson (Media honorees).
19	NHL General Managers' Meeting (NHL Toronto Office, Toronto, Ont.)
26	NHL Founders Day (1917)
29	2019 NHL Thanksgiving Showdown™: New York Rangers at Boston Bruins

Winnipeg Jets (Mosaic Stadium, Regina, SK)

DECEME	DECEMBER						
1	Signing deadline for Group 2 free agents (5 p.m. ET)						
9-10	NHL Board of Governors Meeting (Pebble Beach, Calif.)						
12	U.S. Hockey Hall of Fame Induction (Inductees: Gary Bettman, Brian Gionta, Neal Henderson, Tim Thomas & Krissy Wendell) and Celebration of Lester Patrick (Recipient: TBA) (Location: Washington, D.C.)						
19	102nd Anniversary of League's first games played						
19-27	Holiday roster freeze in effect: For all players on an NHL active roster, injured reserve, or with non-roster and injured non-roster status as of midnight (local time) Dec. 19, a roster freeze shall apply through midnight (local time) Dec. 27, with respect to waivers, trades and loans, subject to the exceptions provided for in CBA Article 16.5 (d).						
24-26	Holiday break (no scheduled practices – dressing rooms closed)						
26-Jan. 5	IIHF World Junior Championship (Ostrava/Trinec, Czech Republic)						


264

Total Contract	The state of the s
JANUAR\	1
1	2020 Bridgestone NHL Winter Classic®: Nashville Predators a
	Dallas Stars (The Cotton Bowl, Dallas, Tex.)
Week of 13th	n NHL Central Scouting Mid-Season Rankings release
16	${\it CHL/NHL\ Top\ Prospects\ Game\ (FirstOntario\ Centre,\ Hamilton,\ Ont.)}$
20	USA Hockey's annual All-American Prospects Game (USA Hockey Arena, Plymouth, Mich.)
23-26	NHL All-Star Break (no games played)
23-25	No scheduled practices — dressing rooms closed
24	2020 NHL All-Star Skills Competition™ (Enterprise Center, St. Louis Mo.)
25	2020 Honda NHL All-Star Game (Enterprise Center, St. Louis, Mo.)
26-27	2020 AHL All-Star Classic (Citizens Business Bank Arena, Ontario Calif.)
27	NHL regular season resumes
FEBRUAR	RY .
1-29	NHL Celebrates Black History Month
8	Hockey Day in Canada (all 7 Canadian NHL Clubs in action)
8	20th Annual Scotiabank Hockey Day in Canada (Host: Yellowknife NT)
15	2020 NHL Stadium Series <sup>TM</sup> : Los Angeles Kings at Colorado Avalanche (U.S. Air Force Academy's Falcon Stadium, Colorado Springs, Colo.)
16	Hockey Day in America
16-23	Hockey Week Across America (USA Hockey)
24	2020 NHL Trade Deadline (3 p.m. ET)
MARCH	
1-31	NHL Celebrates Gender Equality Month
2-4	NHL General Managers' Meeting (Boca Raton, Fla.)
27-29	NCAA Men's Ice Hockey Regionals
APRIL	
1-30	NHL Celebrates Earth Month
4	Last day of 2019-20 regular season (15 games)
•	NHL Central Scouting Final Rankings release
8	Stanley Cup Playoffs begin
9-11	NCAA Frozen Four (Little Caesars Arena, Detroit, Mich.)
16-26	IIHF Under-18 World Championship (Ann Arbor/Plymouth, Mich.)
TBD	2020 NHL Draft Lottery
MAY	
8-24	IIHF World Championship (Zurich/Lausanne, Switzerland)
22-31	2020 CHL Memorial Cup (Prospera Place, Kelowna, B.C.)
JUNE	
1-30	NHL Celebrates Pride Month
1-6	
- 0	2020 NHL Scouting Combine (Buffalo, N.Y.)
13 17	Last possible day for 2020 Stanley Cup Final
26-27	2020 NHL Awards <sup>™</sup> (Las Vegas, Nev.) 2020 NHL Draft <sup>™</sup> (Bell Centre, Montreal, Que.)
	2020 the Draft (Doll Collete, Molitical, Que.)
JULY 1	Froe agency begins (12 n.m. FT)
5	Free agency begins (12 p.m. ET)
	Deadline for player-elected salary arbitration notification (5 p.m. ET)
6 20 Aug 4	Deadline for club-elected salary arbitration notification (5 p.m. ET)
20-Aug. 4	Salary arbitration hearings held

Deadline for salary arbitration decisions to be rendered

REFEREE	S	LINESMEN			
NAME	NUMBER	NAME	NUMBER		
Anderson, Reid*	49	Alphonso, Shandor	52		
Blandina, Brandon*	39	Amell, Derek	7!		
Brenk, Jacob	26	Baker, Tyson*	88		
Charron, Francis	6	Barton, Steve	59		
Chmielewski, Tom	18	Berg, Devin	8		
Dunning, Mitch*	43	Brisebois, David	9(		
Dwyer, Gord	19	Cherrey, Scott	50		
Furlatt, Eric	27	Cormier, Michel	70		
Halkidis, Beaudry*	48	Daisy, Ryan	8		
Hanson, Trevor	14	Devorski, Greg	54		
Hebert, Ghislain	22	Driscoll, Scott	68		
Hebert, Jean	15	Flemington, Kyle*	55		
Joannette, Marc	25	Fournier, Julien*	56		
Kelly, Dan*	45	Galloway, Ryan	8:		
Kozari, Steve	40	Gawryletz, Brandon	64		
Lambert, Pierre	37	Gawryletz, Travis	6		
L'Ecuyer, Frederick	17	Gibbons, Ryan	58		
Lee, Chris	28	Gibbs, Darren	61		
Luxmore, Thomas John	21	Knorr, Trent	6;		
MacDougall, Peter	38	Kovachik, Brad	7		
Markovic, Michael*	47	Mach, Brian	78		
McCauley, Wes	4	MacPherson, Matt	8:		
McIsaac, Jon	2	Marguis, Jesse*	81		
Meier, Brad	34	Miller, Steve	8!		
Morton, Dean	36	Mills, Bevan	5;		
Nicholson, Kendrick	30	Murchison, Kiel	79		
O'Donnell, Conor*	39	Murphy, Brian	93		
O'Halloran, Dan	13	Murray, Jonny	9!		
O'Rourke, Dan	9	Nagy, Kory	97		
Peel, Tim	20	Nansen, Derek	7(		
Pochmara, Brian	16	Pancich, Bryan	9,		
Pollock, Kevin	33	Racicot, Pierre	6		
Rank, Garrett	7	Rody, Vaughan	7:		
Rehman, Kyle	10	Sericolo, Anthony	84		
Rooney, Chris	5	Shewchyk, Mark	9;		
Schlenker, Chris	3	Smith, Andrew	5:		
Schrader, Brandon*	46	Suchanek, Libor	61		
Skilliter, Graham	24	Tobias, James	6		
South, Furman*	44	Toomey, Travis*	9(		
St-Laurent, Francois	8	loomey, mavis	31		
St. Pierre, Justin	o 12				
St. Pierre, Justin Sutherland, Kelly	12				
Sutherland, Kelly Syvret, Corey*	42				
SAMIEL POLEA.	42				

<sup>\*</sup>Minor league official







## MEDIA POLICIES AND PROCEDURES

### **MEDIA RELATIONS TEAM**



#### MEDIA RESOURCES

WILD.COM/PRESSBOX: The Minnesota Wild media website wild.com/pressbox provides media access to the latest team news including press releases, game notes, postgame multimedia and game day statistics. Media can also use the site to request single-game credentials.

**TWITTER:** Follow @mnwildPR on Twitter to get the latest news and notes from the team including practice times, player interviews and other valuable media information from the official Wild Public Relations Twitter account.

#### MINNESOTA WILD WIRELESS INFORMATION:

Wireless access is available throughout Xcel Energy Center by connecting to the **WildMedia network**. Please enter **WildMedia** for the password when instructed.

ACCESS: The Minnesota Wild organization and Communications department strives to make its players, coaches, management and other personnel available in a timely and responsible fashion to all accredited members of the media.

**CREDENTIALS:** Press seating at Wild home games at Xcel Energy Center is available to accredited media in the Al Shaver Press Box located on the south side of the Xcel Energy Center's press level. Single-game credentials must be requested by 12 p.m. the day before a game and by 12 p.m. on Friday for weekend games. Requests should be made by the media outlet's Sports Director/ Editor by clicking on the REQUEST CREDENTIALS link located at wild.com/pressbox. Once approved, single-game credentials may be picked up 2.5 hours before game time at the Media Entrance located inside Gate 1. at the southeast entrance of the Xcel Energy Center on Kellogg Boulevard. The elevator to the pressroom and pressbox is located in the southwest corner of the Xcel Energy Center near Section 107. Due to limited press box seating, approved credential requests will be seated on an asavailable basis. Those persons holding full-season Wild or NHL Team Management credentials MUST enter through Gate 1.

DAY-OF-GAME INTERVIEWS: After completion of the morning skate, which typically begins at approximately 10 a.m. (for a 7 p.m. start), is the best time to interview players and coaches on a game day. Following practice, the Wild typically makes players available to media first followed by Head Coach Bruce Boudreau. Requests to interview a player upon his arrival to Xcel Energy Center for the game will be accommodated upon the player's approval and should be requested at the morning skate. If the team is not practicing, the request should be made to the Wild, or visiting team public relations department, no later than 10 a.m. on the day of game. The Wild Communications department cannot guarantee access to players or coaches if no practice is scheduled. Interviews that need advance preparation or special accommodation by a Wild player or staff member, such as live television and radio interviews should be made by contacting the Wild Communications department no later than 10 a.m. on the day of the game.

LOCKER ROOMS: NHL locker rooms close 90 minutes before game time. Requests for interviews to take place before the locker rooms are closed will be accommodated only upon prior approval by both the player and coach. The rooms will re-open five minutes after the game and remain open for 30 minutes. The officials' locker room is off limits to the media. Should a comment or interpretation from the game's referee or NHL supervisor be needed, contact a member of the Wild Communications department and a pool reporter may be assigned.

LOCKER ROOM GUIDELINES: The NHL prohibits media from using cell phones in locker room areas, including taking calls, photos and other cellular activity including Tweeting. Cell phones can only be used by media to record audio (not video).

PHOTOGRAPHERS: Only those photographers on assignment will be allowed access to designated photography locations at rink level and in overhead positions. Xcel Energy Center workspaces are accessible to local dailies and wire service photographers. Two photography positions are reserved for Wild team photographers. Additional photography positions are determined on a first-come, first-served basis; however, in cases of increased photographer attendance, positions will be assigned by team photographer, Bruce Kluckhohn. In all cases, photographers should check in with Bruce Kluckhohn in the pressroom before the start of warmups. Because of very limited photography locations, it is not possible to accommodate freelance photographers.

PRESS DINING ROOM: Media possessing season credentials or those granted single-game credentials are invited to have a meal before each game in the press dining room, located on the lower level (Xcel Energy Center's south side). The Minnesota Wild charge media \$13 to eat in the press dining room. The room opens two-and-one-half hours before game time. Dining room usage is limited to those presenting valid Wild credentials or NHL Team Management passes. It is impossible to accommodate family members, friends, guests or others. Any abuse of dining room privileges may cause forfeiture of a media pass. Refreshments are also available in the press box during the game.

**TELEVISION COVERAGE:** All television stations are prohibited by the National Hockey League from shooting and distributing game footage of any contest that is being broadcast from Xcel Energy Center by the Minnesota Wild, the visiting team or network television. Requests for special features and the like should be directed to the Wild Communications department.

MEDIA PARKING: The Wild Communications department will issue full-season parking cards to media expected to attend the majority of home games throughout the 2019-20 season. All other parking requests will be handled on a per-game basis and are subject to availability. Media parking is available in the RiverCentre Parking Ramp for practices and game day skates by showing a parking attendant your Minnesota Wild media credential and/or your company issued media identification. A Wild media credential and/or company issued media identification will not allow you access to the parking ramp for games. The ramp has two entrances: on Kellogg Boulevard and on Exchange Street, which can be accessed via Eagle Street (at the Kellogg and West Seventh intersection). To enter the arena, media should take the West elevator to Skyway Level and enter the arena at the skyway entrance to Gate 1. An alternate option is to cross Kellogg Blvd, and enter through the main entrance at Gate 1.

### **AARON SICKMAN**

#### DIRECTOR OF MEDIA RELATIONS

Aaron Sickman is in his 21st year with the Minnesota Wild. He started as an intern with the organization in June of 1998 and has held a number of positions in the club's communications and broadcasting department including Manager of Corporate Communications and Internet Services, Communications Manager, Manager of Media Relations and Team Services and Director of Media Relations.

His responsibilities include facilitating interview requests for players and hockey operations personnel, overseeing the distribution of all team information and working closely with the organization's digital content department and rights holders FOX Sports North and KFAN. Sickman is also responsible for coordinating logistics with the players featured on Becoming Wild presented by Toyota. During his tenure with the Wild, the team has been named the recipient of the Dick Dillman Award, given to the NHL's top Public Relations by the Professional Hockey Writers Association, in 2005-06 and 2016-17.

Born in the Twin Cities, he attended John Marshall High School in Rochester, Minn., and graduated from Gustavus Adolphus College with a double major in Organizational Management and Geography. Sickman also earned a Master's in Sport Management from the University of Massachusetts Amherst and served as the media relations intern for the NFL's Miami Dolphins in 1997.

He and his wife, Kari, have two sons, Evan and Tate. The family resides in Rosemount.



asickman@wild.com

### MEGAN **KOGUT**

#### MEDIA RELATIONS SPECIALIST

Megan Kogut is in her eighth season in the Wild media relations department and second as Media Relations Specialist. Her responsibilities include serving as the team contact for road games and NHL events, fulfilling credential requests, compiling game notes, press box set up, maintaining statistical resources and creating and distributing weekly releases. She also works closely with the organization's creative services department creating, writing and updating the team's publications.

Kogut spent 2012 with the Minnesota Twins as the Baseball Communications Intern. Her duties included compiling daily press clippings, statistical packages, minor league reports and games notes, in addition to assisting with the team's publications. She also previously worked in minor league baseball with the Buffalo Bisons as a public relations intern during the 2010 season.

Born in Texas, Kogut grew up in Eagan, Minn. and attended Eagan High School before graduating from James Madison University in Harrisonburg, Va. She owns a bachelor's degree in communications studies with a concentration in public relations and a minor in sports communications.



mkogut@wild.com

## EMILY YANG

#### **PUBLICIST**

A CONTRACTOR OF THE PARTY OF TH

Emily Yang is in her second season in the Wild media relations department. Her responsibilities include working closely with the organization's marketing department to handle daily media relations operations for the brand as well as distributing all information about brand and business initiatives.

Prior to joining the Wild, Yang worked in a variety of public relations and social media roles for Twin Cities-based agency Lola Red/Lola Pro and Mall of America.

A Twin Cities native, she attended Tartan High School in Oakdale, Minn., and graduated from the University of St. Thomas with a bachelor's degree in business with a concentration in business communications.

She and her husband, Nick, reside in Saint Paul.



emily.yang@wild.com



## **TELEVISION INFORMATION**

## **TELEVISION ANNOUNCERS**





FOX Sports North—the area's leading supplier of regional sports programming—and the Minnesota Wild's exclusive cable television partner since its inaugural season. The regional sports network enters its 20th consecutive year as the team's local television home and will telecast 70 regular season Wild games during the 2019-20 campaign. All games televised on FOX Sports North will also be streamed live on FOX Sports GO, available to customers of participating pay-TV providers.

The FOX Sports North telecasts feature play-by-play by Anthony LaPanta (@AnthonyLapanta) with color analysts Ryan Carter (@Ryan\_Carter22), Mike Greenlay (@pulledgoalie), Lou Nanne (@NanneLou) and Wes Walz (@walz3737). In addition to live game coverage, FOX Sports North airs a half-hour show titled "Wild Live" before and after the games featuring hosts Tom Hanneman and Audra Martin with analysis from Tom Chorske, Ben Clymer, Greenlay and Walz.

FOX Sports North reaches more than 2.5 million homes throughout Minnesota, Wisconsin, Iowa and North and South Dakota and telecasts nearly 2,600 hours of locally produced, Emmy award winning programming per year. The regional sports network is also the exclusive local television partner of the Minnesota Twins, Timberwolves and partner to a number of local collegiate hockey associations. In the case of a conflict, the Wild may have their game telecast moved to FOX Sports PLUS, an auxiliary channel made available by most cable and satellite providers.



### **KEVIN GORG**

#### ANALYST/SIDELINE REPORTER

Kevin Gorg is an analyst and sideline reporter for FOX Sports North.

Gorg attended the University of St. Thomas where he studied teaching/coaching and minored in sports broadcasting. He served as the head hockey coach at Burnsville High School from 1993-95, head coach for Mounds View High School from 1995-98 and was the head coach for the University of St. Thomas Women's hockey team from 1998-2007 before he started reporting for FOX Sports North in 2006.

Gorg is a Burnsville, Minn., native and played goalie for 1985 State Champion Burnsville High School hockey team. He went on to play collegiately at the University of St. Thomas and for a USHL team in Des Moines, Iowa. He is the father of three girls, Katarina, Madelynn and Annika, and in his spare time he loves to go to the movies, listen to Journey and follows horse racing.

### **ANTHONY LAPANTA**

#### TELEVISION PLAY-BY-PLAY ANNOUNCER

Anthony LaPanta is in his eighth season as play-by-play announcer for the Wild on the club's exclusive broadcast partner FOX Sports North.

A graduate of Totino-Grace High School and St. John's University (Collegeville, Minn.), LaPanta has covered the Twin Cities sports scene since 1991. The native of New Brighton, Minn., has hosted the pregame and postgame shows on FOX Sports North for the Twins, Wild and Timberwolves nightly since 2004 and called the television play-by-play for the University of Minnesota men's hockey team for two seasons before joining the Wild's broadcast team. He has also served as a play-by-play announcer for the Minnesota Twins and Minnesota Timberwolves on a fill-in basis, and handled the play-by-play duties for High School Hockey Night on FOX Sports North.



Before joining FOX Sports North, he was the television voice of the St. Paul Saints for 10 seasons and was the radio play-by-play announcer for the Twins in 1999.

LaPanta has won five regional Emmy Awards (three for play-by-play and two for sports anchor/host) and was involved in the development of the Hockey Day Minnesota concept.

LaPanta and his wife, Margo, have four children, and reside in Shoreview, Minn., where he has been very active in the hockey community. He spent many years coaching youth athletics in Mounds View, and is entering his 13th season as an assistant high school football coach at Totino-Grace.

### RYAN **Carter**

### **TELEVISION & STUDIO ANALYST**

Ryan Carter re-joined the Wild organization in September of 2018, and serves as a color analyst and studio analyst for Wild games on FOX Sports North. He also works closely with the team's web and digital content, community relations and marketing departments as a media and content advisor to help provide unique and creative content.

Carter also serves as an ambassador for the Wild's "Faceoff for Fitness" school assembly program. The educational initiative emphasizes physical fitness, nutrition and healthy lifestyle choices to students throughout Minneapolis and Saint Paul.

The White Bear Lake, Minn., native totaled 93 points (41-52=93), 444 PIM and 691 hits in 473 career NHL games during nine seasons with Anaheim, Carolina, Florida, New Jersey and Minnesota (2007-16). He recorded 25 points (10-15=25) and 103 PIM in 113 contests during two seasons with the Wild (2014-16). The left-shot winger appeared in 46 career Stanley Cup Playoff matches and won a Stanley Cup with the Anaheim Ducks in 2007. Carter played in 18 games with the lowa Wild in 2016-17 after undergoing surgery to repair a torn labrum in his right shoulder. He announced his retirement as a player in September of 2017.

The former forward played two seasons at Minnesota State University Mankato (2004-06) and helped White Bear Lake High School reach the 2001 state high school hockey tournament. He graduated from Minnesota State University Mankato in May of 2018 with a bachelor's degree in interdisciplinary studies.

The same of the sa

He and his wife, Erin, have three daughters, Maggie, Natalie and Lily.



### **TELEVISION ANNOUNCERS**

### RADIO INFORMATION





### MIKE GREENLAY

### **TELEVISION & STUDIO ANALYST**

Mike Greenlay is in his 18th year as the Minnesota Wild's Television Analyst and Studio Host. The former goalie, who was named to the television analyst position on Aug. 13, 2002, brings a unique perspective to the broadcast booth and provides in-depth analysis of the game both on and off the ice.

Prior to joining the Wild, Greenlay served as radio analyst for the Mighty Ducks of Anaheim for two seasons (1999-2001). He began his broadcast career with the Houston Aeros in 1995 serving as the team's radio and television color analyst for FOX Sports Southwest. Greenlay was the radio analyst for the Nashville Predators during its inaugural 1998-99 season, while also working

as a television analyst for several networks. He spent three years as the television analyst for the Orlando Solar Bears on the Sunshine Network and the Central Collegiate Hockey Association on FOX Sports Detroit (1996-99). Greenlay also served as television analyst for the International Hockey League's Game of the Week (1995-99) and Turner Cup Finals (1995-99, 2001).

He played professional hockey for six seasons (1989-95) as a goaltender for several NHL organizations including the Edmonton Oilers, the Philadelphia Flyers and the Tampa Bay Lightning. Greenlay was a member of the 1988 Lake Superior State hockey team that won the NCAA Championship. He also was a part of the Atlanta Knights 1994 IHL Turner Cup Championship team.

Born in Brazil to Canadian parents, Greenlay was raised in Calgary, Alta., and holds an undergraduate degree in E-Commerce from the University of Phoenix and a Masters degree in Project Management. Greenlay and his wife, Amy, have a daughter, Halston, and a son, Landon. The family resides in Woodbury.



#### TELEVISION & STUDIO ANALYST

Wes Walz re-joined the Minnesota Wild organization in October of 2011, and serves as a color analyst and studio analyst for Wild games on FOX Sports North. He also serves as the Director of the Wes Walz Minnesota Wild Hockey School.

Following his retirement as a player, Walz served as an assistant coach with the Tampa Bay Lightning for two seasons (2008-10), head coach of the East Ridge High School girls' hockey team for two seasons (2012-14) and head coach of the East Ridge High School boys' team for three seasons (2014-17).

He skated in 607 career NHL games in parts of 13 seasons with Boston, Philadelphia, Calgary, Detroit and Minnesota (1989-07) collecting 260 points (109-151=260) and 343 penalty minutes (PIM). Walz was selected by Boston in the third round of the 1989 NHL Entry Draft (57th overall) and made his NHL debut on Feb. 18, 1990 with the Bruins. He recorded his first NHL goal and assist in his second career contest on Feb. 20, 1990 against the Flames in his hometown of Calgary. Walz split time between the AHL and NHL for the next six seasons before playing in Switzerland for four seasons (1996-00).

He was an inaugural member of the Minnesota Wild signing with the team as a free agent on June 28, 2000. Walz recorded 182 points (82-100=182) and 272 PIM in 438 games with the Wild before retiring on Dec. 1, 2007. He still owns the franchise record for most shorthanded goals in a career with 14. Walz set NHL expansion team records with seven shorthanded goals and nine shorthanded points during the 2000-01 season and was a key contributor on the team that advanced to the 2003 Western Conference Finals ranking tied for second in playoff goals (seven) and scoring (13). He was a finalist for the Frank J. Selke Trophy as the NHL's best defensive forward in 2002-03. Walz served as team captain in December 2000 and March/April 2006, and was a permanent alternate captain in each of his last two seasons with the team.

He and his wife, Kerry-Anne, have four children, Brehna, Kelvin, Jaedyn and Wrexyn



KFAN FM 100.3 is the official flagship home of the Minnesota Wild. Since the 2011-12 NHL season, KFAN has broadcast all Wild preseason, regular season and Stanley Cup Playoff games on the State of Hockey's top-rated sports talk station. Bob Kurtz (play-by-play), Tom Reid (analyst) and Kevin Falness (studio host) capture all of the action and suspense. Coverage begins with a 15-minute pre-game show. Conflicting games are moved to KOOL 108 FM. Additional Wild-related programming on KFAN features the "Wild Weekly" show and "Wild Fanline," which airs after select Wild games.

iHeart Radio reaches more than 2.5 million listeners every week over the air, via the Internet and through iheartradio.com.



The Minnesota Wild is committed to growing the sport of hockey throughout the state of Minnesota and upper Midwest as part of the Minnesota Wild Radio Network. Through a partnership with Skyview Networks, more than 50 radio affiliates — the largest in the NHL — will broadcast Wild hockey games to thousands of Minnesota fans.

As one of America's most dynamic broadcast solutions companies, Skyview Networks is a broadcast technology and national network sales solutions company that provides services to 100-plus professional and collegiate sports organizations, ABC Radio, CBS News Radio, Local Radio Networks and two state news networks.

Founded in 1995, Skyview focuses on providing best-in-class services that include satellite distribution, full network automation, inventory management systems and network audio sales. For more information, visit skyviewnetworks.com.

The state of the s



### **RADIO INFORMATION**

## **RADIO ANNOUNCERS**







#### RADIO AFFILIATES (AS OF AUGUST 27, 2019)

-	
MINNESOTA	
Aitkin	KKIN 930 AN
Albert Lea	KATE 1450 AN
Alexandria	KULO 94.3 FN
Austin	KAUS 1480 AN
Bemidji	KBUN 104.5 FM/1450 AN
Benson	KSCR 93.5 FN
Brainerd	KUAL 103.5 FN
Crookston	KROX 1260 AN
Detroit Lakes	KDLM 93.1FM/1340 AN
Duluth	WDSM 710 AN
Ely	WELY 1450 AN
Eveleth	KRBT 1340 AN
Fairmont	KSUM 1370 AN
Fosston	KKCQ 1480 AN
	KMGK 107.1 FN
Grand Rapids	KOZY 1320 AN
Hastings	KDWA 97.7 FM/1460 AN
Hibbing	WMFG 1240 AN

Hutchinson	KDUZ 1260 AM
International Falls	KGHS 1230 AM
Mankato	KMKO 95.7 FM
Marshall	KNSG 107.5 FM
Mpls/St. Paul	KFAN 100.3 FM
Montevideo	KDMA 93.9 FM
New Ulm	KNUJ 97.3 FM/860 AM
	KYMN 95.1 FM/1080 AM
Red Wing	KCUE 98.9 FM/1250 AM
Rochester	KRCH 101.7 FM
Roseau	KRWB 1410 AM
St. Cloud	KXSS 1390 AM
Thief River Falls	KKAQ 1460 AM
Verndale	KSKK 1070 AM
Walker	KAKK 1570 AM
Warroad	KRWB 102.9 FM
Waseca	KOWZ 1170 AM
Winona	KWNO 1230 AM
Worthington	KWOA 730 AM

### NORTH DAKOTA

Fargo	. KNFL 740 AM/KFGO 790 AM	N
Grand Forks	KKXL 1440 AN	N

#### **SOUTH DAKOTA**

Sioux Falls	. KWSN	1230	AM
Vermillion	KVTK	1570	AM
Yankton	KVTK	101.5	FM

#### WISCONSIN



### **KEVIN FALNESS**

### **EXECUTIVE PRODUCER/STUDIO HOST**

Kevin Falness is in his 20th year as the Executive Producer and Studio Host of Minnesota Wild Radio broadcasts on the club's flagship station KFAN radio and across the Minnesota Wild Radio Network. He is the host of the team's pre- and post-game shows, and keeps fans up to date on all the late-breaking hockey news and scores around the NHL between periods from the Audi quattro Club in the Xcel Energy Center. It serves as the starting point for each and every radio broadcast for the Minnesota Wild Radio Network.

Falness is a graduate of St. Louis Park High School and Brown Institute, and spent six years in Denver working in sports radio at KKFN before joining the Minnesota Wild.

Besides hearing him on the radio broadcasts, you can also catch Falness providing updates both for the team's official Web site, wild.com and the official Minnesota Wild PONDcast. He also devotes much time to Wild radio affiliates, building the largest network in the NHL.

He and his wife. Melissa, have three sons. Brayden, Bennett and Beckett, The family lives in St. Louis Park.

### **BOB KURTZ**

#### RADIO PLAY-BY-PLAY ANNOUNCER

Bob Kurtz is in his 20th year behind the radio play-by-play microphone of the Minnesota Wild. He, along with radio analyst and former NHL defenseman, Tom Reid, can be heard on KFAN Radio (100.3 FM), the official flagship station of Minnesota Wild hockey, and the extensive radio network which blankets the State of Hockey. In addition to calling Wild games, Kurtz and Reid were previously paired on Minnesota North Star telecasts and have worked side by side on University of Minnesota and Michigan State hockey broadcasts, as well.

The Detroit, Mich., native spent 11 years (1989-2000) working with New England Sports Network (NESN) in Boston, Mass., prior to joining the Wild for its inaugural season. He was the network's play-by-play voice of the Boston Red Sox and also broadcast an array of sports including Boston

Bruins hockey, Boston University hockey, the Hockey East Game of the Week and the American Hockey League

Kurtz has strong Minnesota ties having served as the lead television announcer for the Minnesota North Stars for seven seasons on KMSP (1979-84) and KXLI (1987-88). He also performed play-by-play duties for the Minnesota Twins on KMSP from 1979 to 1986 and on KSTP radio in 2011.

A graduate of Michigan State University, Kurtz returned to his alma mater to call Spartans hockey, football, baseball and basketball from 1974 to 1979. He has also done freelance play-by-play assignments with The Baseball Network (1994-95) and WIR Radio in Detroit.

He and his wife, Lorri, reside in Saint Paul. They have two sons, Paul and Dan (Gina) and twin grandsons Colt and Max.

### TOM REII

#### RADIO ANALYST

Tom Reid is in his 20th year with the Minnesota Wild and his 18th season as the club's radio analyst, after serving as television analyst for the club's first two seasons. Reid and Bob Kurtz work together as the voices of Wild hockey on the club's official flagship station KFAN radio (100.3 FM), and the extensive radio network which blankets the State of Hockey. In addition to their work with the wild, the pair served as television broadcast partners with the North Stars beginning in 1980.

The former NHL defenseman joined the organization on Aug. 10, 2000, and spent his first two years as television analyst sharing his hockey knowledge with millions of hockey fans across Minnesota.



Reid spent 11 years playing in the NHL with the Chicago Blackhawks (1967-69) and the Minnesota North Stars (1969-78). In 701 games, the defenseman tallied 130 points (17-113=130) and 654 penalty minutes (PIM). He added 14 points (1-13=14) and 49 PIM in 43 career Stanley Cup Playoff games. Reid is the only NHL player to score a penalty shot on Hall of Fame goal-tender Ken Dryden of the Montreal Canadiens.

Following his playing career, Reid spent the next 12 years as a television/radio analyst for the North Stars. Prior to his coming on board with the Wild, he served as the television analyst for University of Minnesota Golden Gopher hockey telecasts and was a television analyst for the Minnesota State High School Hockey Tournament.

The Fort Erie, Ont., native has been very active in community service projects since moving to Minnesota more than 30 years ago. Reid is presently involved with Minnesota's children's wish granting organization "Wishes & More". He was a co-founder of the Minnesota chapter of the Make-A-Wish foundation in 1982, and served as the organization's volunteer Vice President for 16 years.

Reid was on the initial board of directors for the NHL Alumni Association and served as the president of the Minnesota NHL Alumni chapter from 1998 to 2010. Reid is also the owner of Tom Reid's Hockey City Pub in downtown Saint Paul.

He and his wife, Patty, reside in Inver Grove Heights. They have a daughter, Rebecca, who resides in the Twin Cities.



## 2019-2020 SCHEDULE

OCTOBER 2019								
SUN	MON	TUE	WED	THU	FRI	SAT		
		1	2	3 NBCSN @NSH 7:00	4	5		
6	7	8	9	10 FSN @WPG 7:00	11	12 FSN PIT 7:30		
13	14 FSN @OTT 12:00	15 FSN @TOR 6:00	16	17 FSN @MTL 6:00	18	19		
20 FSN MTL 4:00	21	22 FSN EDM 7:00	23	24 FSN @NSH 7:00	25	26 LA 7:00		
27	28	29 FSN @DAL 7:30	30 NBCSN @STL 7:00	31				

JANUARY 2020							
SUN	MON	TUE	WED	THU	FRI	SAT	
			1	2	3	4 FSN WPG 1:00	
5 FSN CGY 6:00	6	7	8	9 FSN+ @CGY 8:00	10	11	
12 FSN VAN 3:00	13	14 MBCSN @ PIT 6:00	15	16 NBCSN TB 7:00	17	18 FSM DAL 8:00	
19	20 FSN+ FLA 7:00	21	22 NBCSN DET 7:00	23	24	25 2020 NHL All-Star game St. Louis, MO	
26	27	28	29	30	31		

NOVEMBER 2019								
SUN	MON	TUE	WED	THU	FRI	SAT		
					1	2 FSN STL 7:00		
3	4	5 FSN @ANA 9:00	6	7	8	9 FSN @ARI 7:00		
10	11	12 FSN @LA 9:30	13	14 ARI 7:00	15	16 CAR 1:00		
17	18	19 FSN @BUF 6:00	20	21 COL 7:00	22	23 FSN @BOS 6:00		
24	25 FSN+ @NYR 6:00	26 FSN @NJ 6:00	27	28	29 FSN OTT 3:00	30		

FEBRUARY 2020								
SUN	MON	TUE	WED	THU	FRI	SAT		
						1 BOS 7:00		
2	3	4 NBCSN CHI 7:00	5	6 FSN VAN 7:00	7 PSN @DAL 7:30	8		
9 NBCSN COL 6:30	10	11 VGK 7:00	12	13 FSN NYR 7:00	14	15 FSN SJ 4:00		
16	17	18	19 FSN @VAN 9:30	20	21 FSN+ @EDM 8:00	22		
23 NBCSN STL 6:30	24	25 CBJ 7:00	26	27 FSN @ DET 6:30	28 CBJ 6:00	29		

DECEMBER 2019								
SUN	MON	TUE	WED	THU	FRI	SAT		
DAL 2:00	2	3 FSN @FLA 6:00	4	5 ESN @TB 6:00	6	7		
8	9	10 FSN ANA 7:00	11	12 FSN EDM 7:00	13	14 FSN PHI 6:00		
15 FSN @CHI 6:00	16	17 FSN @VGK 9:00	18	19 FSN @ARI 8:30	20	21 FSN WPG 1:00		
22	23 CGY 4:00	24	25	26	27 MBCSN @COL 7:00	28		
29 FSN NYI 5:00	30	31 FSN TOR 5:00						

MARCH 2020								
SUN	MON	TUE	WED	THU	FRI	SAT		
1 WSH 7:00	2	3 FSN+ NSH 7:00	4	5 FSN @SJ 9:30	6	7		
8 FSN @ANA 8:00	9	10	11	12 VGK 7:00	13	14 FSN @ PHI 12:00		
15 NSH 6:30	16	17 CHI 7:00	18	19 ESN @CHI 7:30	20 FSN @WPG 7:00	21		
22	23 COL 7:00	24	25	26 FSN+ NJ 7:00	27	28 BUF 7:00		
29 NBCSN @STL 6:00	30	31 FSN @NYI 6:00						

	HO	M	E
1	GA	M	E

ROAD Game

ALL TIMES CENTRAL. GAME DATES & TIMES SUBJECT TO CHANGE. FOR THE LATEST GAME INFORMATION. VISIT WILD.COM.

APRIL 2020								
SUN	MON	TUE	WED	THU	FRI	SAT		
			1	2 FSN+ @WSH 6:00	3	4 FSN @NSH 7:00		





Stream Wild games live on your mobile device with the FOX Sports GO app. Download the app and take FOX Sports North and Wild hockey with you wherever you go.



All Minnesota Wild games are available on KFAN 100.3 FM. Any preempted contests will be heard on KOOL 108 FM or KTLK 1130 AM.